

1983 NEBRASKA FOOTBALL SCHEDULE

		HOUGH FIRMERED	THE TOO THINKING DOLLER	CLL
Date		Opponent	Site	Kickoff
Aug.	29	Penn State	East Rutherford, N.J.	9:00 p.m. (EDT)
Sept.	10	Wyoming	Lincoln	1:30 p.m. (CDT)
Sept.	17	Minnesota	Minneapolis	7:00 p.m. (CDT)
Sept.	24	UCLA	Lincoln	1:30 p.m. (CDT)
Oct.	1	Syracuse	Lincoln	1:30 p.m. (CDT)
Oct.	8	Oklahoma State	Stillwater	1:30 p.m. (CDT)
Oct.	15	Missouri	Columbia	1:30 p.m. (CDT)
Oct.	22	Colorado (Homecoming)	Lincoln	1:30 p.m. (CDT)
Oct.	29	Kansas State	Manhattan	1:30 p.m. (CDT)
Nov.	5	Iowa State	Lincoln	1:30 p.m. (CST)
Nov.	12	Kansas	Lincoln	1:30 p.m. (CST)
Nov.	26	Oklahoma	Norman	2:45 p.m. (CST)

1983 NII FRESHMAN FOOTBALL SCHEDULE

		TOOD TIE TAKE	ATTITUDE OCCUPANTO	LILI
Sept.	9	Ellsworth JC	Lincoln	1:30 p.m. (CDT)
Sept.	23	Nebraska-Omaha JV	Lincoln	1:30 p.m. (CDT)
Oct.	7	Northern Iowa JV	Cedar Falls	1:30 p.m. (CDT)
Oct.	21	Waldorf JC	Lincoln	1:30 p.m. (CDT)
Oct.	28	Kansas State JV	Manhattan	1:00 p.m. (CDT)

1982 NEBRASKA FOOTBALL RESULTS

(12-1-0, 7-0-0 in Big Eight, 1st place)

Date	Opponent	Site	Score	Attendance
Sept. 11	Iowa	Lincoln	W. 42-7	76,013
Sept. 18	New Mexico State	Lincoln	W, 68-0	76,141
Sept. 25	Penn State	University Park	L. 27-24	85,304
Oct. 2	Auburn	Auburn	W. 41-7	73,900
Oct. 9	Colorado	Boulder	W. 40-14	53,022
Oct. 16	Kansas State	Lincoln	W. 42-13	76,268
Oct. 23	Missouri	Lincoln	W. 23-19	76,406
Oct. 30	Kansas	Lawrence	W. 52-0	50,190
Nov. 6	Oklahoma State	Lincoln	W. 48-10	76,387
Nov. 13	Iowa State	Ames	W. 48-10	52,887
Nov. 26	Oklahoma	Lincoln	W. 28-24	76,398
Dec. 4	Hawaii	Honolulu	W. 37-16	46,876
Jan. 1	LSU (Orange Bowl)	Miami	W, 21-20	54,407

UNIVERSITY OF NEBRASKA GENERAL INFORMATION

Location: Lincoln, Neb. 68588

Population: 180,000 Founded: 1869

Enrollment: 25,102 (1982-83)

Stadium: Memorial (1923)

Capacity: 73,650

Playing surface: AstroTurf

Nickname: Cornhuskers

Colors: Scarlet and Cream

Conference: Big Eight

Chancellor: Dr. M. A. Massengale

President: Dr. Ronald W. Roskens

Institutional Representative: Dr. James P. O'Hanlon

Athletic Director: Bob Devaney

Head Coach: Tom Osborne

Assistant Coaches: George Darlington, Cletus Fischer, Gene Huey, Charlie McBride, John Melton, Milt Tenopir, Bob Thornton, Frank Solich, Jack

Pierce.

Sports Information Director: Don Bryant

Office phone: 402-472-2263

Home phone: 402-423-6563 Assistant SID: Tom Simons

Home phone: 402-489-8313

Publications Coordinator: Chuck Pool

Home phone: 402-476-8477

ON THE COVER: A painting of Husker All-America I-back Mike Rozier done in acrylics by artist Kim Johnston of Bellevue, Neb.

The University of Nebraska-Lincoln does not discriminate in any of its employment practices or programs involving student participation.

UNIVERSITY ADMINISTRATION

Board of Regents

Kermit Hansen, Omaha
Nancy Hoch, Nebraska City
Robert Koefoot, M.D., Grand Island
James H. Moylan, Omaha
John W. Payne, Kearney
Margaret Robinson, Norfolk
President
Dr. Ronald W. Roskens

Ed Schwartzkopf, Lincoln Robert G. Simmons Jr., Scottsbluff Student Regents Matthew B Wallace, UNL Verlin Jansen, UNMC Ray Mandery, UNO Chancellor Dr. Martin A. Massengale

NEBRASKA ATHLETIC STAFF

Institutional Representative Dr. James P. O'Hanlon
Administrative Staff
Athletic Director Bob Devaney, Alma College, '39
Asst. Athletic Director/Devaney Sports Center Director Jim Ross, Eastern
Michigan, '39
Asst. Athletic Director/Sports Information Director Don Bryant, Nebraska, '52
Asst. Athletic Director/Women's Director Dr. June Davis, Manitoba, '69
Business Manager Gary L. Fouraker, Nebraska, '73
Ticket Manager Helen Ruth Wagner, Nebraska
Asst. Sports Information Director Tom Simons, Nebraska, '82
Publications Coordinator/SID Assistant Chuck Pool, Nebraska, '80
Academic Counselor Dr. Ursula Walsh, Rosary College, '58
Strength Coach Boyd Epley, Nebraska, '70
Asst. Strength Coach Mike Arthur, Nebraska, '77
FOOTBALL STAFF
Head Football Coach/Asst. Athletic Director Tom Osborne, Hastings, '59
Defensive Coordinator/Line
Assistant/Off. Line & Kickers
Assistant/Linebackers John Melton, Wyoming, '51
Assistant/Def. Ends
Assistant/Receivers Gene Huey, Wyoming, '69
Assistant/Off. Line Milt Tenopir, Sterling, '61
Assistant/Off. Backs Frank Solich, Nebraska, '66
Assistant/Secondary Bob Thornton, Nebraska, '73
Assistant/Recruiting Jack Pierce, Huron, '67
Grad. Assistant/Freshmen Dan Young, Kearney St., '62
Admin. Asst./On-campus Recruiting Coord Steve Pederson, Nebraska, '80
MEDICAL STAFF
Athletic Medicine Director Dr. Samuel Fuenning, Nebraska, '45
Team Physician Dr. Pat Clare, Nebraska, '62
Team Physician Consultant Dr. Paul Goetowski, Creighton, '44
Head Trainer/Physical Therapist George Sullivan, RPT, Nebraska, '51
Asst. Trainer/Physical Therapist Jerry Weber, RPT, Nebraska, '74
Asst. Trainer/Physical Therapist. Roland E. 'Duke' LaRue, RPT, Buena Vista, '50
Assistant Trainer Jack Nickolite, Nebraska, '81
MAINTENANCE STAFF
Grounds Director
Equipment Director Glen Abbott
Assistant Equipment Director

PRESS, RADIO, TV INFORMATION

The 1983 Nebraska Football Media Guide was written, compiled and edited by assistant at the director and sports information director Don Bryant, assistant sports information director Tom Simons and publications coordinator/sports information assistant Chuck Pool.

All requests for press, radio, television and photography information or space in the Memorial Stadium press box should be directed to Don Bryant, 116 South Stadium, University of Nebraska, Lincoln, Nebraska 68588. Further information on the NU media services and policies is available on pages 2-4 of the Media Guide. An index to the guide is on pages 309-310.

PRESS BOX CREDENTIALS & SERVICES

The University of Nebraska Press Box is located on the West side of Memorial Stadium and features an outstanding view of the game, and complete services such as elevator, pre-game and post-game information, statistics, play-by-play, food and refreshments. Telephones may be installed at each seat for reporters desiring to file by phone, telecopier or Video Display Terminal (VDT). Telecopier Service at a reasonable cost is available. Writers wishing to utilize Telecopier Service should request it when they request credentials. The service will cost \$35 per game, \$25 (check payable to the University of Nebraska), and \$10 (cash) to the operator.

When writing for credentials, please inform the NU Sports Information Office how you will file the game story.

As a general rule, working space in the Nebraska Press Box is allotted on the following basis: (1) daily newspaper writers covering for Sunday publication; (2) sports editors of Nebraska daily newspapers; (3) radio personnel for an originating broadcast; (4) official school daily, one seat and/or one sideline only; (5) approved special coverage; (6) press and TV working photographers. Weekly press representatives and non-broadcasting radio representatives cannot be accommodated in the press box because of space limitations. Free-lance and amateur photographers are not eligible for media credentials.

Visiting newsmen may get tickets at the South Stadium Press Will-Call Window. No credentials will be mailed. All special requests should be directed to Don Bryant. Sports Information Director, 116 Memorial Stadium, University of Nebraska, Lincoln, Nebraska 68588. Phone: 402/472-2263.

Photographers must secure arm bands in the Press Box before games. Cutline writers or equipment carriers are not permitted on the sidelines, per Big Eight rules. Photographers and those with credentials other than Press Box seat assignments will not be admitted to the press box except for lunch and arm bands and may not gather in the Press Box at halftime or during the second half.

PRESS TICKET WILL-CALL, ELEVATOR LOCATION

Press, radio and TV credentials will be left at Will-Call.

Tickets for will-call will be left at the Stadium Will-Call window in the Memorial Stadium Office Bldg. at the south end of the stadium.

Memorial Stadium press box elevators are located just south of West Stadium middle or main entrance. You must show your press box credentials in order to board the elevators.

If there is a ticket problem, ask the elevator ticket guard to phone Don Bryant, Tom Simons, or Chuck Pool in the press box.

All persons with press credentials of any type should enter the gate marked "PRESS" on the West side. If it is necessary to leave and return, use the same gate and get stamped. No one will be admitted with a torn ticket only.

BIG EIGHT SIDELINE CONTROL POLICIES FOR 1983

The Big Eight Conference maintains a strict sideline control policy in an effort to keep the playing area as clear of people as possible.

All Sideline photographers must have arm bands. Arm bands can be picked up in the press box prior to game time, providing photographers have made prior arrangements.

The 1983 Big Eight sideline control policy:

- (1) Only those photographers on assignment, including student and freelance photographers, are given credentials. Each student publication shall be limited to one press and/or one sideline photo pass.
- (2) Only those papers with Sunday and/or daily editions are eligible for sideline passes. (Special requests shall be submitted to the sports information director for his review but such requests, if honored, will be limited to one photo pass.)
- (3) Cutline writers, equipment carriers, and/or other so-called "assistants" will not be allowed on the sideline.
- (4) Photographers must display their credentials (credential and arm band) at all times. If not, they will be asked to leave the stadium.
- (5) University personnel are to be deployed on the sidelines to insure that all credentials are properly displayed and to watch for any abuse of privileges by photographers. Those possessing coaches' sideline (bench) badges must remain inside the team bench area (between the 25-yard lines).
- (6) Photographers may not enter the bench area (between the 25-yard lines) at any time.

PHOTO DAY

Nebraska's annual Photo Day will be held Sunday, Aug. 7, at 1 p.m. on the Memorial Stadium Astro Turf.

The time schedule:

11:00 a.m.—Press Lunch (Stadium Lounge)

1:00 p.m.—Squad pictures and mug shots

1:45 p.m.—Individual pictures and interviews

The Cornhuskers will commence two-a-day practices on Aug. 8.

PRESS PARKING

Press parking is located at 10th and T Streets in front of the South Memorial Stadium Office Building. No car will be admitted to the Press Lot after 12:15 p.m. because of traffic congestion. No cars will be admitted without a Press Parking Pass.

NEBRASKA LOCKER ROOM POLICY

The University of Nebraska post-game policies conform to NCAA and Big Eight Conference efforts to assist the news media in coverage of Cornhusker football.

In 1983, the following rules will apply (no change from 1982):

—Coach Tom Osborne and Husker players will be available for interviews 10 minutes after they enter the locker room.

—No cameras—television or still—will be permitted in the dressing, shower and toilet areas. Post game pictures and TV interviews will be available in

the First Floor Lounge of the South Stadium building.

—No members of the opposite sex are permitted in the dressing, shower and toilet areas of University of Nebraska locker rooms. News media members of the opposite sex will be admitted to all other areas of post-game activity, and players and coaches will be made available upon request.

—No children are permitted in the post-game interview areas and the locker

room.

—Parents and official visitors to the locker room will be admitted approximately 30 minutes after the team arrives in the locker room after a game.

—Media admittance to the South Stadium Building and the locker room and interview areas will be by game credentials only.



NOTE TO SPORTSWRITERS AND SPORTSCASTERS

The best time to reach Nebraska Head Coach Tom Osborne is from 7:30 a.m. to 8:00 a.m. or 11:30 a.m. to noon on weekdays. The football office phone number is 402-472-3116.

1983 Preview

"LONG" SEASON IN STORE FOR HUSKERS

By DON BRYANT

Anyway you slice it, 1983 is going to be a long football season for the Nebraska Cornhuskers. Hopefully, it won't be a bad season, but it certainly will be a long one.

Tom Osborne will gather his flock on Aug. 6 and the final game—the Oklahoma Shootout, of course—is set for Nov. 26. Since the Huskers have gone a-bowling annually since 1969, the odds would indicate they'll be in action well into December and, possibly, January, if they successfully defend the Big Eight championship they've won the past two years. Thus, a long season is in store.

The reason for the early start is Penn State, the only team to beat the Huskers (27-24) in 1982 as the Nittany lions roared to the national championship. These two national rivals will hook up to open the 1983 season, meeting at Giants Stadium in the New Jersey Meadowlands complex on Monday night, Aug. 29.

It should be a dandy lid-lifter for the college season, reminiscent of the old College All-Star game. Two of the nation's top three coaches—Nebraska's Tom Osborne and Penn State's Joe Paterno—will lead teams that are expected to again contest for the national title, despite losing some key stars from the 1982 campaign.

paign.

Penn State, of course, will be minus Curt Warner and Todd Blackledge, the go-guys of the No. 1 1982 team. Nebraska will be without Mr. Everything, Dave Rimington, and the rest of the offensive line with the exception of All-America candidate Dean Steinkuhler at guard. Osborne is concerned, too, about the departure of his three top linebackers, his top three tight ends, his top split end and two outstanding defensive linemen.

There's a mighty bright side to Osborne's situation, however, and therein lies

the root of optimism that prevails in the Cornhusker camp.

"We'll have a good team, possibly a very good team," Osborne has said more than once during the summer. "We have a lot of fine players back and some very promising young players, but we won't know how good we can be until things get rolling in the fall. We do know we will miss a lot of players from the 1982 team who did an outstanding job for several years."

Last year Nebraska led the nation in most offensive categories, but particularly in rushing, total offense and scoring. A whale of a lot of the fire power returns, but a whopping number of the hole-openers must be replaced if the Huskers are to

approach 1982 dimensions.

Osborne doesn't back off from bragging about his backfield talent, calling it the best material he's had during his 11 impressive years as Nebraska's head coach. Turner Gill returns at quarterback after racing away with All-Big Eight honors the past two years. I-back Mike Rozier shattered the Nebraska single-season rushing record last fall—in the first nine games, that is—enroute to consensus All-America recognition. His 1,689 yards ranked No. 4 in the nation and he's the top rusher returning among 1982 Heisman Trophy vote-getters. Irving Fryar, rated by many experts as the top receiver in the nation, returns at wingback, the spot where he's starred for the past two years.

Fullback Mark Schellen, a power runner with blazing speed, makes the No. 1 backfield appear formidable, indeed, and the depth picture is bright, too. Nate Mason, a two-year letterman, and Craig Sundberg, a one-year letterman who sparkled in the spring, will keep Gill hustling. Jeff Smith, who had a sensational sophomore season in 1982 when he posted a 10.2 average and gained 569 yards, makes

I-back a solid position. A pair of talented sophomores, Paul Miles and Doug DuBose, could also enter the picture.

Shane Swanson and Jim Thompson both lettered at wingback in 1982, so Fryar can have capable relief, and letterman Tim Brungardt and soph Tom Rathman are

solid fullback performers.

Up front, Osborne and Co., are rebuilding and the spring films show progress was made on replacing Randy Theiss, Mike Mandelko and Jeff Kwapick in the line. Steinkuhler, who led the grading in 1982, no longer is in the shadow of upperclass superstars, and senior Scott Raridon has lettered twice while playing very well as an alternate. That makes the right side solid, and the left side has lettermen John Sherlock at tackle and Harry Grimminger at guard, and the depth is good with lettermen Mark Behning and Anthony Thomas still very much in the picture.

How about center? With Rimington gone—along with two Outland Trophies and the 1982 Lombardi Award—the hole looked big. But Osborne shifted alternate tackle Mark Traynowicz, who starred in relief against LSU in the Orange Bowl, to center and the hole doesn't look quite so big. Maybe that's because Traynowicz is 6-6 and 260 pounds with fine mobility and a heap of aggressiveness. Letterman

Brad Muehling is also on hand.

Tight end remains a question mark, with only letterman Monte Engebritson boasting back-up experience. Three lettermen line up at split end, Ricky Simmons, Scott Kimball and Scott Schoettger.

With the backfield talent available, the Husker offense again could be impressive, once the spring rebuilding job jells in the fall. There is explosive potential, to

say the least.

Defensively, only four starters return—right tackle Rob Stuckey (as in cookie), end Bill Weber, cornerback Dave Burke and safety Bret Clark. The Husker Black Shirts will have speed and quickness, perhaps better than in 1982, but they won't have quite the size and strength of past units.

Still, the defense looked solid in the spring and fall seasoning could bring it up

to par with Nebraska's usual sturdy tradition.

There will be lettermen at all starting spots. Dave Ridder, Scott Strasburger, Eric Buchanan and Weber are all in the chase at defensive end. Mike Keeler and Doug Herrmann are veteran tackles, along with Stuckey, and lettermen Mike Tranmer and Ken Graeber lead the pack at middle guard.

There may be a few new faces at linebacker for the Huskers, but talent is not short. Mike Knox was devasting in the Orange Bowl and will take two letters into his junior year. Mark Daum also lettered as a sophomore in 1982 and had a good

spring, but sophs will provide the reserves.

The secondary could be potent, but reserve depth must be developed in fall camp and early season to offset any injury problems that may develop. Neil Harris at left cornerback and Mike McCashland at monster, along with Burke and Clark.

all have logged starting experience and playing time together.

Kicking may be the greenest area of the Husker game in 1983. Grant Campbell handled the punting the past two years, while Kevin Seibel did the place-kicking for the past four years, and both have departed. Newcomers Dan Wingard and Tom Demmell appear to be the top punting candidates along with junior college transfer Scott Livingston, while Dave Schneider and Mark Hagerman will handle the kicking.

Like preceding years, Nebraska again expects to be in the race for the Big Eight title and the national championship. But there's still a lot of work to do before Osborne gets all the pieces fitted together.

Tom sums it up best when he muses, "All I'm really sure of right now is that it

definitely will be a long season!"

TOM OSBORNE SAYS:

OVERALL PROSPECTS—"We felt after spring practice that we were somewhat encouraged by our football team. The main thing that we are most concerned about is the fact that we have only eight starters returning and even though we may have some great individual players we will have inexperience at a great number of

positions going into the game back at the Meadow-

lands."

OFFENSIVE PROSPECTS—"Our main concerns were tight end, since we graduated the top three tight ends from last year's team, and center where we lost the top two from last year's team. Monte Engebritson made some progress at tight end and appears to be an adequate player. We moved Mark Traynowicz from tackle to center and Mark had a pretty good spring. Our offensive line is not where it was a year ago in terms of knowledge and finesse, but the players are big and strong and I think they will make progress. We have some great running backs, so we are encouraged about the offense."

OFFENSIVE ALL-AMERICANS—Mike Rozier is the

best running back we've had at Nebraska during the 20 years since I've been around Nebraska football. We feel we have a great receiver in Irving Fryar, who also returns punts and kickoffs. Turner Gill is an outstanding quarterback and our offensive right guard, Dean Steinkuhler, is probably one of the best offensive lineman we've ever had here. We feel that all four of these are legitimate All-America-type players.

DEFENSIVE PROSPECTS—"Our main (spring) concern centered around the loss of three of our top four linebackers . . . Mike Knox who did play some a year ago, had a good spring . . . Mark Daum, who was our fifth linebacker a year ago, player pretty well . . . We're still a little bit concerned about depth at that position. We are also concerned about the loss of Toby Williams and Jeff Merrell in the interior of our defensive line, and we feel we'll be thin in that area. The secondary should be better than it was a year ago because we have three of the top four players back. We also have out top three defensive ends returning, so we feel that we could be decent on defense.

KICKING GAME PROSPECTS—"Our kicking game is a real concern because we lost our punter and our placekicker, and we're still struggling in that department.

SUMMATION—"Overall we think we have a chance to be good, but we have more uncertainity than we did a year ago simply because of the fact that instead of having 14, 15 or 16 returning starters, we have only eight . . . But we do have some quality players among those eight people."



Rodgers, Rimington on All-Time Team

1971 Huskers Named Best College Team Ever By Sporting News

Nebraska's 1971 national championship football team has been named the best

college football team of all time.

The Sporting News asked a select panel of coaches to rate the best teams in history and Coach Bob Devaney's 1971 team was the runaway winner, finishing 33 points ahead of the runner-up 1956 Oklahoma Sooner team.

Nebraska'a 1971 team was listed on 16 of the 19 ballots and the Huskers were

listed No. 1 on six of the 16 ballots.

The Sporting News also selected an all-time college football team and two Cornhuskers made the lineup, center Dave Rimington and wingback Johnny Rodgers. Rimington, now a Cincinnati Bengal after being drafted in the first round of the NFL draft, is the most honored college lineman in history and the only player ever to win two consecutive Outland Trophies. He also won the Lombardi Trophy and received almost every other honor available to college linemen, including Big Eight Player-of-the-Year, Big Eight Athlete-of-the-Year, NCAA Top Five, Academic All-American, All-American and many others.

Rodgers, winner of the 1972 Heisman Trophy, was a two-time All-American and sparked back-to-back national championship teams. He established numerous Big Eight and NCAA receiving and kick-returning records that still stand, then went on to a pro career with the Montreal Alouettes and the San Diego Chargers.

The Sporting News' all-time college football teams:

1. 1971 Nebraska 2. 1956 Oklahoma 3. 1972 USC

4. 1979 Alabama 5. 1945 Army

6. 1969 Texas7. 1966 Notre Dame

8. 1967 USC 9. 1944 Army

10. 1976 Pittsburgh

11. 1968 Ohio State

12. 1959 Syracuse 13. 1947 Michigan 14. 1955 Oklahoma

15. 1966 Michigan State 16. 1965 Michigan State

17. 1975 Oklahoma18. 1969 Penn State19. 1946 Notre Dame20. 1952 Michigan State

Members of the all-time Sporting News college football team are:

Offense: Roger Staubach, Navy, quarterback; O. J. Simpson, USC, running back; Earl Campbell, Texas, running back; Johnny Rodgers, Nebraska, wide receiver; Lynn Swann, USC, wide receiver; Ken MacAfee, Notre Dame, tight end; Dave Rimington, Nebraska, lineman; John Hannah, Alabama, lineman; Dan Dierdorf, Michigan, lineman; Ron Yary, USC, lineman; Harry Smith, USC, lineman.

Defense: Randy White, Maryland, lineman; Bronko Nagurski, Minnesota, lineman; Hugh Green, Pittsburgh, lineman; Leo Nomellini, Minnesota, lineman; Dick Butkus, Illinois, linebacker; Tommy Nobis, Texas, linebacker; Lee Roy Jordan, Alabama, linebacker; Tommy Casanova, LSU, back; George Webster, Michigan State, back; Jake Scott, Georgia, back; Willie Buchanon, San Diego State, back.

Nebraska's 1971 team, pepped by the 1970 national championship, posted a second consecutive undefeated season, winding up 13-0-0 for a repeat national title.

Highlight of the 1971 season, of course, was the "Game of the Century" at Norman, Oklahoma, where the Cornhuskers outlasted the Sooners, 35-31, in a

contest most experts already have labeled the best game in college history. After a trip to Hawaii for their 12th victory, the Huskers faced a second "national championship" game against Alabama in the Orange Bowl. Nebraska erased any doubts about being No. 1 blasting Paul (Bear) Bryant's Crimson Tide, 38-6, and boosting the Husker streak without a defeat to 32.

Starters on the 1971 Nebraska team were: Offense—Woody Cox, split end; Daryl White, left tackle (Al Austin replaced White in the Oklahoma game because of injury); Dick Rupert, left guard; Doug Dumler, center; Keith Wortman, right guard; Carl Johnson, right tackle; Jerry List, tight end; Jerry Tagge, quarterback; Jeff Kinney, I-Back; Johnny Rodgers, wingback; Bill Olds, fullback. Defense—John Adkins, left end; Larry Jacobson, left tackle (Outland Trophy); Rich Glover, middle guard; Bill Janssen, right tackle; Willie Harper, right end; Bob Terrio, linebacker; Jim Branch, linebacker; Dave Mason, monster; Joe Blahak, left cornerback; Jim Anderson, right cornerback; Bill Kosch, safety.

Tagge and Anderson, both former teammates at Green Bay West High School in Wisconsin, were the co-captains of the 1971 team. Bob Devaney's assistant coaches were Mike Corgan, offensive backs; Cletus Fischer, offensive line; Monte Kiffin, defensive line; John Meltn, linebackers; Tom Osborne, receivers; Warren Powers, defensive backs; Carl Selmer, offensive line; Bill (Thunder) Thornton, defensive ends; Jim Ross, head freshman coach; and Jim Walden, assistant freshman coach.



Alabama, Huskers Top Winners:

NEBRASKA'S 21-YEAR PERFORMANCE RATED BEST IN THE NATION

By DON BRYANT

When it comes to consistent performance over the past 21 years, no school in the nation can match the excellence of the Nebraska Cornhuskers.

Thanks to the computer age, the recapitulation of college football performances from 1962 through 1982 is possible. And the results show clearly that Nebraska, under Bob Devaney and Tom Osborne, has been the national statistical pace-setter.

While Nebraska ranks second to Alabama in won-loss percentage over the past 21 years, the Cornhuskers join the Crimson Tide and Southern California as the only three teams to boast winning seasons each of those years.

More impressive, perhaps, is the fact the Nebraska unquestionably was the national "balance" leader with the best overall ranking in both offensive and

defensive categories used to measure college football performance.

Over the past 21 years, Nebraska ranks No. 1 in scoring offense (30.46), No. 2 in total offense (407.66), No. 2 in rushing offense (262.00) and 27th in passing offense (145.66). Defensively, Nebraska ranks No. 1 in total defense (237.77), No. 2 in scoring defense (11.46), No. 2 in pass defense (108.82) and No. 9 in rushing defense (128.94). The Cornhuskers also rank No. 1 in scoring margin over opponents with a 19.0 average.

While the NCAA doesn't rank pass defense by yards-per-attempt, the Huskers were the best from 1962 through 1982 in that category, too, with a 5.34 mark. They were first, also, in completion percentage allowed (.429) and first in total defense,

based on yards-per-play, with a mark of 3.70.

Meanwhile, the Husker offense wasn't loafing, either. The Nebraska passing attack rates high in efficiency, ranking No. 6 in yards per attempt (7.33) and No. 5

in completion percentage (.526).

While all this was being produced by the Cornhuskers during the past 21 years, more than 8.5 million fans watched the action at Memorial Stadium, ranking Nebraska No. 3 in average attendance behind Michigan and Ohio State. The Huskers drew 8,547,586 in 127 games for an average of 67,304. Michigan led with 11,398,270 for 86,351, while Ohio State drew 10,762,508 for an average of 85,417.

Nebraska has another No. 1 claim, although it must share the honor of most bowl game victories with Alabama. Both teams have won 11 during the past 21 years, with the Tide posting a 11-9-1 mark and Nebraska a 11-7-0 record. Alabama went a-bowling all 21 years, while Nebraska and Texas tied for second with 18 post-season appearances.

Among the other interesting highlights of the 21-year statistical study:

—Nebraska ranked last in team net punting (30.50). It can be noted, however, that Pen State was next to last (31.79) and Ohio State was third from last (32.03), while Michigan, Oklahoma, USC, BYU, Pitt, Washington, Arizona State, Alabama, LSU and Arkansas were all in the Bottom 20 of this category. All of which indicates that winning teams have less field to punt into and have to kick the ball higher and shorter.

-Nebraska ranked No. 5 in punt return offense (10.09), trailing Auburn

(10.63), Oklahoma (10.51), Utah State (10.23) and Penn State (10.17).

—Nebraska ranked No. 4 in punt return defense (7.18), trailing Miami of Ohio (6.02), Missouri (7.13), North Carolina (7.13).

Nebraska ranked 30th in kickoff return average (19.78).

- -Nebraska ranked 23rd in fewest turnovers lost (2.67 per game).
- —Nebraska ranked 26th in most turnovers gained (3.04 per game).

-Nebraska ranked 16th in turnover margin (0.37).

And, finally, Nebraska and Notre Dame tied for third in posting the most shutouts (40), trailing Michigan with 42 and Alabama with 41. On the other side of the coin, the Huskers were shut out only four times in 21 years and five teams bettered that mark with three each.

ATTENDANCE RANKINGS (1962-1982)

Note: During the past 21 years only 11 schools have averaged over 60,000 fans per game. The following ranking is by per-game average.

Rank	School	Home Games	Total Attendance	Average
1	Michigan	132	11,398,270	86,351
2	Ohio State	126	10,762,508	85,417
3	NEBRASKA	127	8,547,586	67,304
4	Louisiana State	138	9,274,810	67,209
5	Michigan State	116	7,743,300	66,753
6	Tennessee	137	9,006,702	65,742
7	Wisconsin	125	8,019,911	64,159
8	Oklahoma	124	7,891,458	63,641
9	Texas	122	7,708,336	63,183
10	Southern California	115	7,035,158	61,175
11	Purdue	113	6,866,894	60,769

TOP TEAMS OF PAST TWO DECADES (1962 Through 1982)

Note: A total of 22 Division I-A teams had a winning percentage of .600 or better during the past 21 years, 1962 through 1982. The following ranking includes bowl games. However, the regular-season rankings would show the Top 10 to include, in order, Alabama, Nebraska, Penn State, USC, Texas, Ohio State, Oklahoma, Michigan, Arizona State and Notre Dame. Schools are listed in order of winning percentage (all games), with their bowl records also separate.

	Regular Se	ason Rec	ord				Bowl I	Record	
Rank	School	Won	Lost	Tie	Pct.	Won	Lost	Tie	Pct.
1	Alabama	201	39	3	.830	11	9	1	.550
2	NEBRASKA	196	44	4	.811	11	7	0	.610
3	Southern California	186	43	9	,800	10	4	0	.710
4	Penn State	189	48	1	796	10	5	1	.660
5	Texas	183	50	4	.781	9	9	0	.500
6	Ohio State	171	48	4	.776	.5	8	0	.380
7	Oklahoma	181	52	5	.771	9	5	1	.600
8	Arizona State	174	56	1	.755	7	1	0	.880
9	Notre Dame	166	55	6	.744	6	3	0	.670
10	Michigan	167	58	5	.737	3	8	0	.270
11	Arkansas	169	60	7	.731	6	6	1	.500
12	Miami (Ohio)	155	60	7	.714	3	1	0	,750
13	Georgia	158	68	10	.691	5	.9	0	.360
14	Louisiana State	153	75	9	.665	7	7	0	.500
15	Tennessee	149	80	8	.646	7	6	0	.540
16	Houston	144	79	8	.641	6	3	1	.650
17	UCLA	140	77	11	.638	3	2	1	.580
18	Auburn	139	86	5	.615	5	5	0	.500
19	Missouri	138	-88	7	.607	7	3	.0	.700
20	Rutgers	131	85	1	.606	0	1	0	.000
21	Florida	138	90	6	.603	4	7	0	.360
22	Brigham Young	139	92	2	.601	2	5	0	.400

FUTURE NEBRASKA FOOTBALL SCHEDULES

1984

Sept. 8-Wyoming in Lincoln 15-Minnesota in Lincoln

22-UCLA at Pasadena 29-Syracuse at Syracuse

Oct. 6-Oklahoma State in Lincoln (Homecoming) Oct.

13-Missouri in Lincoln 20-Colorado at Boulder

27-Kansas State in Lincoln

3-Iowa State at Ames Nov 10-Kansas at Lawrence 17-Oklahoma in Lincoln

1985

Sept. 14-Florida State in Lincoln

21-Illinois in Lincoln 28-Oregon in Lincoln

Oct. 5-New Mexico in Lincoln

12-Oklahoma State at Stillwater 19-Missouri at Columbia

26-Colorado in Lincoln (Homecoming)

Nov. 2-Kansas State at Manhattan 9-Iowa State in Lincoln

> 16-Kansas in Lincoln 23-Oklahoma at Norman

1986

Sept. 13-Florida State in Lincoln

20-Illinois at Champaign 27-Oregon in Lincoln

4-South Carolina at Columbia

11-Oklahoma State in Lincoln (Homecoming) Oct.

18-Missouri in Lincoln 25-Colorado in Boulder

1-Kansas State in Lincoln Nov.

8-Iowa State in Ames

15-Kansas in Lawrence

22-Oklahoma in Lincoln

1987

Sept. 12-UCLA in Lincoln

19-Utah State in Lincoln 26-Arizona State at Tempe

3-South Carolina in Lincoln Oct

10-Kansas at Lawrence

17-Oklahoma State at Stillwater

24-Kansas State in Lincoln (Homecoming)

31-Missouri at Columbia

7-Oklahoma in Lincoln 14-Colorado at Boulder

21-Iowa State in Lincoln

1988

Sept. 10-UCLA at Los Angeles

17-Utah State in Lincoln 24-Arizona State in Lincoln

1-Nevada-Las Vegas in Lincoln

8-Kansas in Lincoln (Homecoming)

15-Oklahoma State in Lincoln 22-Kansas State at Manhattan

29-Missouri in Lincoln

Nov 5-Oklahoma at Norman

12-Colorado in Lincoln

19-lowa State at Ames

1989

Sept. 9-Tulane in Lincoln

16-Utah in Lincoln

23-Minnesota at Minneapolis

30-Oregon State in Lincoln

7-Kansas State in Lincoln

14-Missouri at Columbia

21-Oklahoma State at Stillwater

28-Iowa State in Lincoln (Homecoming)

Nov.

Oct.

11-Kansas in Lincoln

4-Colorado at Boulder 18-Oklahoma in Lincoln

1990

8-Tulane at New Orleans Sept.

> 15-Baylor in Lincoln 22-Minnesota in Lincoln

29-Oregon State in Lincoln

6-Kansas State at Manhattan

13-Missouri in Lincoln

20-Oklahoma State in Lincoln

27-Iowa State at Ames

3-Colorado in Lincoln Nov.

10-Kansas at Lawrence

17-Oklahoma at Norman

1991

Sept. 7-Texas at Austin


17-Arkansas in Lincoln

21-Washington in Lincoln

28-Arizona State at Tempe

Eight schedule to be

determined



Offense '83

30

MIKE ROZIER

I-BACK
Heisman Trophy
Candidate
Consensus
All-American
Big Eight Offensive
Player-of-Year
Two-time All-Big Eight



Senior . . . 22 . . . 5-11 . . . 210 . . . Camden, N.J. . . . 2L

Nebraska's leading Heisman Trophy candidate since Johnny Rodgers won it in 1972, Rozier heads into his senior season virtually certain to become the Huskers' all-time leading rusher and the school's first two-time All-America running back . . . As a junior in 1982, Rozier rushed 242 times for a school-record 1,689 yards and 15 touchdowns and ended up as the nation's No. 4 rusher with a per-game average of 140.8 yards . . . Rozier's yardage broke the 32-year-old Nebraska record of 1,342 yards set by Bobby Reynolds in a nine-game season in 1950, and he broke the record with a 251-yard (itself four yards short of the school's single-game record), four touchdown effort in the season's ninth game (vs. Oklahoma State) . . . During the year, he shot from 22nd to second on Nebraska's career rushing chart and, with 2,632 career yards, he needs just 183 to break I.M. Hipp's record of 2,814 set from 1977-79 . . . He also ranked 14th in the nation and led the Big Eight in scoring in 1982 at 8.5 points per game and ranked eighth nationally in all-purpose running at 149.2 yards per game . . . For all that, he was named a first-team All American by United Press International, Kodak, the Football Writers Association of America and the Football News, All-Big Eight for the second time by the Associated Press, United Press International and the Omaha World-Herald, was named Big Eight Player-of-the-Year by AP and Big Eight Offensive Player-of-the-Year by UPI and was 10th in Heisman Trophy balloting . . . Strong as a bull and quick as a

cobra, Rozier was twice named the conference's offensive player-of-the-week, first against Missouri, then against Oklahoma State . . . Despite his outstanding day against OSU, the Missouri game may have been his best-ever . . . Not expected to start because of a painful hip pointer suffered the previous week vs. Kansas State, he came off the bench when substitute Roger Craig re-injured a sprained ankle and backup Jeff Smith bruised a hand to rush for 139 yards on 17 carries and lead the Huskers to a 23-19 come-from-behind win over the Tigers on regional television ... Capped his junior year with a superlative performance in the 21-20 Orange Bowl win over Louisiana State as he led all rushers with 118 yards on 26 attempts and caught three passes for 28 yards, including an 11-yard TD from Turner Gill that started the Huskers on their road back from a 17-7 second-half deficit . . . Topped 100 yards nine times in 12 games and 200 yards three times in 1982 . . . Ranks as the Big Eight's No. 7 career rusher and his 1982 season was the third-bestever behind the 1,877 yards gained by Oklahoma State's Ernest Anderson, also in 1982, and the 1,762 gained by Heisman Trophy-winner Billy Sims of Oklahoma in 1978 . . . As a sophomore transfer from Coffeeville (Kan.) Junior College in 1981, Rozier exploded on the Nebraska and Big Eight scene, and teamed with Roger Craig in the most-deadly I-back combination in college football that season . . . Rozier backed Craig up during Nebraska's first four games in 1981, then got his first start vs. Colorado, Oct. 10, and responded with a 95-yard, two-touchdown day on only 11 carries . . . He and Craig alternated starts and series the rest of the way. with Rozier finishing the year with 943 yards (fifth in the Big Eight) and five TDs on 151 attempts for a 6.2-yard average . . . The solidly-built scatback (he bench presses 325 pounds) averaged 104.4 yards per game in Nebraska's last seven contests and was named All-Big Eight by both wire services and by the Omaha World-Herald . . . He was also tabbed the Big Eight's offensive newcomer-of-the-year by AP and was runnerup to Kansas State freshman defensive tackle Reggie Singletary in UPI balloting for Big Eight newcomer-of-the-year . . . Also an AP honorablemention All-American . . . He and Craig combined to rush for 2,003 yards and 11 TDs in 1981, despite the fact they were never in a game at the same time, and both were over 100 yards in the 37-14 win over Oklahoma-Rozier with 105, Craig with 102 . . . The Oklahoma game was Rozier's fourth 100-yard-plus day . . . The others were a 19-carry, 102-yard performance vs. Oklahoma State, a nine-carry, 153-yard, one-TD day vs. Kansas State, and a career-best 22-carry, 179-yard, one-TD day vs. Kansas . . . Against K-State, he had a 93-yard TD run, the third-longest in Nebraska history (trailing only 94-yard gallops by Craig Johnson vs. Kansas in 1979 and by Roger Craig vs. Florida State earlier in 1981), and he turned in a 93-yard kickoff return vs. Oklahoma State, Nebraska's first kickoff-return TD since Heisman Trophy winner Johnny Rodgers returned one 98 yards vs. Texas A&M in 1972 . . . Rozier's 32.4-yard average on five kickoff returns would have led the nation, but he didn't have the requisite 1.2 returns per game . . . Had a fine performance vs. national champion Clemson in the Orange Bowl, rushing 15 times for 75 yards. returning three kickoffs 78 yards, and catching the Tigers completely by surprise on a 25-yard TD pass to wingback Anthony Steels which gave Nebraska its only lead in the game, 7-3, midway in the first quarter . . . One of Huskers' fastest running backs with a 4.54-second electronic timing at 40 yards, he competed as a sprinter for the NU indoor track team in 1982. . . One of the most-highly-recruited players in the nation in 1979-80, he was originally scheduled to enroll at Nebraska in the fall of 1980, but went to Coffeeville instead, where he starred for Coach Dick Foster . . . Recreation major . . . Younger brother, Guy, is a defensive back for the Huskers . . . Born March 1, 1961 (March 1, ironically, is Statehood Day in Nebraska) . . . Son of Garrison and Beatrice Rozier.

12

TURNER GILL

QUARTERBACK Two-time All-Big Eight All-America Candidate



Senior . . . 21 . . . 6-1 . . . 190 . . . Fort Worth, Texas . . . 2L

The most-exciting, if not simply the best all-around quarterback ever to play at Nebraska, Gill is a solid All-America candidate in 1983 after deciding to turn down a professional baseball contract (after announcing the decision, he was drafted in the 17th round by the New York Yankees, but did not sign) . . . That May decision allows him to return to NU for the 1983 football season and the 1984 baseball season-after which he'll make the decision to purse one sport or the other as a professional . . . As a junior, Gill was coming off serious nerve damage suffered in his lower right leg in the Iowa State football game late in the 1981 season, but responded with a football season that saw him earn consensus All-Big Eight honors by completing 90 of 166 passes (54.2 percent) for 1,182 yards and 11 touchdowns with just three interceptions (1.8 percent), and rush for 497 yards and four TDs on 101 attempts; and a baseball season that saw him earn honorable-mention All-Big Eight honors as a shortstop after hitting .284 and rank second on the Husker team in hits (48) and triples (five) after three years away from the sport . . . Named the outstanding back in the Orange Bowl when he completed 13 of 22 passes for 184 yards and a TD (but with two rare interceptions), and rushed for 37 yards and a TD to lead the Huskers to a 21-20 come-from-behind win over Louisiana State . . . Named the Big Eight's Offensive Player-of-the-Week twice in 1982 in back-to-back performances vs. Penn State and Auburn . . . In the Huskers' only loss in 1982 (and their only loss in the 18 games Gill has started), a 27-24 defeat at Penn State, Sept. 25, Gill was magnificent, as he completed 16 of 34 passes with one interception for 239 yards and two touchdowns, rushed for 52 yards and the Huskers' third TD, and guided three 80-yard touchdown drives despite not being able to call audibles due to the noise created by the 85,304 fans at Penn State's Beaver Stadium . . . The following week at Auburn, he completed 10 of 19 passes with an interception for 162 yards and a touchdown, and rushed 11 times for 50 yards to lead the Huskers' 41-7 rout of a strong Tiger team . . . Two weeks later against Kansas State, he broke Dave Humm's eight-year-old Nebraska and Big Eight single-game completion percentage record of .852 (on 23-of-27 vs. Kansas) by completing 11 of 12 (for 101 yards and a TD) for a .917 percentage . . . A very accurate passer, he's not thrown an interception in a regular season game in his last 72 attempts, or since the second quarter of the 1982 Colorado game (that's 16 short of Jerry Tagge's 1969 school record) . . . Did not start the season finale at Hawaii when he developed cramps in his back during the pre-game warmups, but came in in the second half to spark a 37-point explosion that brought the Huskers from a 10-0 halftime deficit to a 37-16 win over the fired-up Rainbows . . . Nebraska's top threat ever as a running quarterback, his 497 yards last year is the third-best mark ever for a QB and the best in 27 years, and his 786 career yards tie him for the NU position record with Jeff Quinn (1977-80) . . . As a passer, he ranks eighth all-time in yardage with 1,801 yards and his 20 touchdown passes rank fourth . . . Got his first chance to start five games into the 1981 season and has been outstanding ever since . . . Nebraska was 2-2 when he took over, but he guided Huskers to six straight wins before injuring his leg vs. Iowa State and missed finale vs. Oklahoma and Orange Bowl loss to Clemson . . . As starter in 1981, completed 45 of 84 passes (53.6 percent) with three interceptions for 594 yards, nine TDs . . . In first start, rushed six times for 46 yards, completed nine of 14 passes for 178 yards and school-record-tying four TDs in 59-0 win over Colorado to earn Big Eight offensive player-of-week honors ... Nearly won that award twice more as he completed 10 of 14 passes for 141 yards, two TDs, rushed 14 times for 72 yards vs. Kansas State, and completed eight of 10 passes for 89 yards, one TD, rushed 13 times for 42 yards, two TDs vs. Oklahoma State . . . Abilities were first evident when he set a Nebraska freshman team record with 981 total offense yards in 1980-302 rushing on 51 attempts (three TDs), 679 passing on 34 of 52 for 65.4 percent (eight TDs) . . . One of the most-highly-recruited prep prospects in 1979-80, he was an all-state, all-county and all-district quarterback for Coach Merlin Priddy at Fort Worth Arlington Heights High School, and was good enough on the baseball diamond to be selected in the second round of the 1980 free-agent draft by the Chicago White Sox . . . Public relations major . . . Born Aug. 13, 1962 . . . Son of Mr. and Mrs. Turner Gill. Sr.

GILL'S CAREER STATISTICS

		PAS	SINC	,						RU	SHIN	G		
Year	Att.	Comp.	Int.	Pct.	Yds.	LG	TD	Att.	Gain	Loss	Net	Avg.	LG	TD
1980	1	0	0	0.0	0	0	0	4	27	1.	26	6.5	21	0
1981	91	47	4	51.6	619	451	9	76	335	72	263	3.5	30	3
1982	166	90	3	54.2	1,182	581	11	101	582	85	497	4.9	221	4
Totals	258	137	7	53.1	1,801	581	20	181	944	158	786	4.3	30	7

1983 Orange Bowl: Passing 22-13-2, 184 yds., 1 TD; rushing 12-31, 1 TD.

27

IRVING FRYAR

WINGBACK All-America Candidate




Senior . . . 20 . . . 6-0 . . . 200 . . . Mount Holly, N.J. . . . 2L

One of the Huskers' most talented players, Fryar battled a series of injuries in 1982, but still emerged as Nebraska's leading receiver with 24 catches for 346 yards and two touchdowns, and the nation's No. 3 punt returner and repeat Big Eight champ with a 15.4-yard average on 18 returns . . . Ranked fifth in the Big Eight in all-purpose yards (rushing, receiving, punt and kickoff returns) at 99.3 yards-per-game . . . Fleet receiver started the year with 15 catches for 258 yards and two touchdowns in the first three games, then sprained an ankle vs. Auburn in Game 4, bruised a thigh vs. Missouri in Game 6, and injured a shoulder vs. Kansas in Game 7 . . . Over seven-game stretch, he caught just four passes for 24 yards and no touchdowns, but came back in the last two games to catch five passes for 64 yards, rush nine times for 89 yards and a touchdown, return two kickoffs 37 yards and two punts 72 yards (including 70-yard touchdown vs. Hawaii, the third puntreturn TD of his career) . . . Set up the Huskers' go-ahead touchdown in the crucial 28-24 win over Oklahoma by throwing a 37-yard pass to Mitch Krenk after taking a deliberately-bounced lateral from Turner Gill . . . Capped overall outstanding year by leading all receivers in 21-20 Orange Bowl win over Louisiana State with five catches for 84 yards, also rushed twice for 12 yards, returned two punts 14 and 42 yards, one kickoff 18 yards . . . Top receiving games in 1982 were a six-catch, 126-yard, one-touchdown day in the opener vs. Iowa, and a seven-catch, 112-yard, one-touchdown performance in Nebraska's only loss, 27-24 at Penn State . . . Ironically, 19 of his 24 receptions came in games televised by CBS, ABC or ESPN . . .

71

DEAN STEINKUHLER



RIGHT GUARD All-America Candidate

Senior . . . 22 . . . 6-3 . . . 270 . . . Burr. Neb. . . . 2L

As only underclassman on Huskers' outstanding 1982 offensive line that boasted three first-team All-Big Eight picks (center Dave Rimington, tackle Randy Theiss, guard Mike Mandelko), Steinkuhler often didn't get the attention he deserved, but by end of season, was probably Huskers' best offensive lineman behind Rimington—winner of 1982 Outland and Lombardi Trophies . . . Nebraska's fastest lineman ever (offensive or defensive) with a 4.87-second electronic timing at 40 yards ... Coaches say he may be NU's best offensive guard ever ... As only returning starter, figures to be line's leader in 1983 . . . Rare recruit out of eightman football, Steinkuhler (stine-cooler) started at right guard for the 1979 Husker freshmen, redshirted in 1980, lettered as a alternate in 1981 before nailing down starting assignment in 1982 . . . Dedicated worker has lowered his 40-yard time from 5.13 as freshman while increasing bench press from 225 to 350 pounds. adding 30 pounds' body weight . . . One of key figures in 1982 offensive machine that led nation in rushing (394.3 yards-per-game), scoring (43.1 points-per-game). total offense (518.6 yards-per-game) . . . Criminal justice major . . . Five-position performer for Coach Steve Wendell at Sterling Hith School, earned all-conference, Class D all-state honors, named state defensive player-of-year by Lincoln Journal-Star . . . Also lettered in basketball , track . . . Son of Elmer and Maxine Steinkuhler ... Born Jan. 27, 1961, at Syracuse, Neb.

25

MARK SCHELLEN

FULLBACK



Senior . . . 22 . . . 5-10 . . . 225 . . . Waterloo, Neb. . . . 1L

A true rags-to-riches story in Nebraska's 1982 season, Schellen (pronounced shuh-leen) went from a virtual unknown in the spring to become the Huskers' starting fullback by the time the team took the field against Louisiana State in the Orange Bowl . . . Attended Nebraska-Omaha in fall of 1979, rushed 28 times for 160 yards (5.7 average), including a 37-yard touchdown vs. Morningside, caught seven passes for 51 yards in eight appearances for the Maverick varsity that fall . . . Dropped out of UNO after that year, sat out of school in the 1980-81 academic year, then enrolled in Lincoln in the fall of 1981 and walked on with the Huskers in the spring of 1982 . . . During the year he sat out as a transfer, Schellen trimmed 30 pounds of body weight while increasing his bench press from 425 pounds to a Husker team record 475 pounds, upping his vetical jump from 29 inches to a position-record 33, lowering his 40-yard time from 4.90 seconds to 4.56 (now a position-record 4.51) . . . Shares best running-back 40 time with I-back Paul Miles . . . Also has team record for seated shot put (31-11) and offensive player record for power-clean at 346 pounds . . . That strength and quickness helped him rush 27 times for 134 yards, three TDs (including 41-yarder vs. Auburn) in 1982 . . . Top rushing game was vs. Auburn—five attempts for 54 yards . . . Caught two passes for 15 yards . . . In Orange Bowl, rushed five times for 23 yards, scored game's first TD on five-yard run in first quarter . . . Health, physical education, recreation studies major . . . Product of eight-man football at Waterloo High School where he played for Coach Pat Ivers . . . Born Aug. 5, 1961 . . . Son of Gerry and Janith Schellen . . . Married, wife's name is Lynn, he's the father of an infant daughter.

SCHELLEN'S CAREER STATISTICS

				Rec	eiving	iving						
Year	Att.	Gain	Loss	Net	Avg.	LG	TD	No.	Yards	Avg.	LG	TD
1982	27	135	1	134	5.0	411	3	2	15	7.5	10	0

TIGHT ENDS

MONTE ENGEBRITSON . . . 22 . . . 6-1 . . . 220 . . . Senior Hastings, Neb. . . . 2L



Only returning tight end with experience, Engebritson began spring practice as starter and held off all challengers ... Huskers' fourth tight end last year behind seniors Jamie Williams, Mitch Krenk and Dan Hill, Engebritson (ENG-a-BRIT-son) caught one pass for 21 yards vs. New Mexico State) ... One of NU's fastest tight ends ever with 4.75-second electronic 40-yard timing, also one of Huskers' strongest receivers with 315-pound bench press ... Walked on as tight end-defensive end in 1979, did not play for

freshman team, redshirted ... Started at tight end for 1980 frosh, caught five passes for 51 yards, one TD ... Lettered as varsity reserve in 1981, 1982 ... Business administration major ... All-state defensive tackle for Coach Norm Sheets at Hastings High School, also lettered in basketball and track, was decathete in latter ... Married, wife's name is Lori ... Son of Clarence and Elaine Engebritson ... Born Sept. 18, 1960, at Mobridge, S. D.

BRIAN HIEMER . . . 19 . . . 6-4 . . . 210 . . . Sophomore . . . Shelby, Neb. 94



Another former walkon, Hiemer had a meteoric rise in spring practice, going from fourth unit with nine other tight ends listed ahead of him at beginning to earn alternate role behind starter Monte Engebritson after Spring Game ... Played behind Todd Frain at tight end for 1981 freshmen, caught no passes ... Also used as place-kicker that year, was 6-of-6 on PAT's ... Redshirted in 1981 ... Agriculture major ... Born Sept 5, 1963.

TODD FRAIN . . . 21 . . . 6-2 . . . 215 . . . Sophomore . . . Treynor, Iowa



Starter for 1981 freshman team, Frain caught four passes for 75 yards and two TDs, including 47-yarder vs. Wyoming junior varsity . . . Redshirted last season, figures to have good shot at earning playing time in 1983 . . . Contended for starting job all spring, enters fall camp listed No. 3 behind Monte Engebritson, Brian Hiemer . . . Huskers' strongest receiver, has 325-pound bench press . . All-America and all-state tight end for Coach Ken Winkler at Traynor High School, Frain earned total of 15 varsity letters, including

four each in football, track, baseball, three in basketball ... Honorable-mention all-state cager ... Married to former Jody Clawson ... Son of Carolyn Lewis ... Born Jan. 31, 1962, at Council Bluffs, Jowa.



Walked on at Nebraska in 1980, backup tight end behind Monte Engebritson for freshmen that season, caught one pass for seven yards . . . Redshirted in 1981, then was non-lettered reserve in 1982 . . . Improved steadily last spring, enters fall camp listed fourth behind Engebritson, Brain Heimer, Todd Frain, but figures to press for playing time . . . Business administration major . . . Works as life insurance salesman in summer . . . Four-year letterman as tight end, safety, linebacker for Coach Dan Hoesly at Ponca

Public High School . . . Also earned four letters in basketball, three in track . . . All-conference in football, basketball . . . Son of Donley and Donna Bourn . . . Born

June 7, 1962, at Manhattan, Kan.

LEFT TACKLES

JOHN SHERLOCK . . . 22 . . . 260 . . . 260 . . . Senior . . . Omaha, Neb. . . . 1L



Standout alternate behind All-Big Eight Randy Theiss last year, nailed down the starting job at left tackle early last spring . . . One of key figures in Huskers' rebuilt starting offensive line, he's one of team's strongest players with 405-pound bench press, 900-pound hip sled, each figure a significant increase over 1982 . . . 1979 recruit started at guard for frosh that year, redshirted in 1980, non-lettered offensive right tackle in 1981 . . . Mathematics major . . . Fine all-around athlete, Sherlock shared 1979 Nebraska

prep athlete-of-year award with Omaha South High School classmate and former Husker NCAA gymnastics champion and U.S. Olympic Team member Phil Cahoy ... As senior at South, Sherlock was all-state in football for Coach Jack Oholendt, won state titles as heavyweight wrestler, shot putter ... Honored by Hertz as Nebraska's top prep athlete in 1979 ... 1978 National Sports Festival freestyle wrestling champion ... Son of Marlene Sherlock ... Born Feb. 19, 1961.

MARK BEHNING . . . 21 . . . 6-7 . . . 290 . . . Junior Denton, Texas . . . 1L



Biggest player on Husker squad and one of NU's biggest players ever ... Among Nebraska offensive linemen, he's second to All-American guard candidate Dean Steinkuhler in 40-yard time (5.05 seconds electronic, down from 5.44 as freshman), first in vertical jump (30½ inches, a 10-inch increase), agility drill (6.44 seconds), seated shot put (31-10), bench press (445 pounds) ... Bench press in NU position record, second-best ever for Husker, increase from 280 pounds as freshman ... 810 pounds on hip sled also im-

presses . . . 1980 recruit, started at right offensive tackle for 5-0 frosh team that year, redshirted in 1981, lettered as reserve in 1982 . . . Construction management major . . . As senior at Denton High School in 1979, was all-state, all-district, all-area, All-Dallas . . . Named to Super Team of Texas as senior, and to Texas Class AA all-decade team . . . Son of Jerry and Irene Behning . . . Born Sept. 26, 1961 . . . Married to the former Nanette Olsen.

STAN PARKER . . . 19 . . . 6-4 . . . 230 . . . Freshman Bellevue, Neb. 74



Recruited as tight end in 1982, sat out entire season because of knee injury suffered in Nebraska Shrine Bowl in August, awarded hardship year . . . Switched to offensive tackle last spring, made better-than-expected progress . . . Needs to be bigger, stronger to reach potential as interior lineman, but has frame to do it . . . Enters fall camp listed No. 3 at left tackle behind letterman John Sherlock, Mark Behning . . . Business major . . . Prep All-America for Coach Don James at Bellevue East, also lettered three thimes in

track with a discus throw of over 196 feet, twice in wrestling, won 1982 state heavyweight title . . . Nickname is "X.L." (i.e. "extra large") . . . Son of Willie and

Ruth Parker . . . Born March 19, 1964, at Moses Lake, Wash.

LEFT GUARDS

HARRY GRIMMINGER . . . 21 . . . 6-3 . . . 260 . . . Junior Grand Island, Neb. . . . 1L



Backed up 1983 All-America candidate Dean Steinkuhler at right guard in 1982, but played a great deal . . . Switched to right guard last spring, helps give Huskers experienced starting offensive live . . . With Grimminger and Anthony Thomas, left guard is Huskers deepest, most-experienced on offensive line heading into fall camp . . . Started at right guard for undefeated 1980 freshmen, redshirted in 1981 . . . Health, physical education, recreation major . . . All-state performer for Coach Ken Fischer at

Grand Island High School, helped lead Islanders to 1979 state title . . . Son of Sam and Kay Grimminger . . . Born April 11, 1962.

ANTHONY THOMAS . . . 21 . . . 6-2 275 . . . Junior San Francisco, Calif. . . . 1L



Waged spring-long battle with Harry Grimminger for starting job at left guard . . . Enters fall camp No. 2, still figures to get plenty of playing time . . . Thomas and Grimminger make left guard Huskers' deepest, most-experienced on offensive line . . . Started for unbeaten 1980 freshman team, redshirted in 1981, lettered as reserve in 1982 . . . One of Nebraska's strongest players with 420-pound bench press, 850 pounds on hip sled . . . Marketing major . . . Prep All-American, All-Northern California at

Balboa High School where he played both offensive, defensive tackle . . . Lettered in track . . . Born May 25, 1962.

CENTERS

MARK TRAYNOWICZ . . . 20 . . . 6-6 . . . 260 . . . Junior Bellevue, Neb. . . . 1L



In successful spring practice experiment, Traynowicz (TRAY- no-witz) moved from right tackle to center ... Should be more-than-adequate replacement for departed All-American Dave Rimington ... One of the Huskers' fastest offensive linemen, has 5.06-second 40-yard time ... 29½-inch vertical jump also one of best on offensive line ... Started at left takle for unbeaten 1980 freshmen, redshirted in 1981, lettered as alternate behind Jeff Kwapick in 1982 ... Engineering major ... All-state, all-metro (Omaha)

as offensive, defensive tackle for Coach Jerry Van Waart at Bellevue West ... Stockman's 400 Club lineman-of-year, Nebraska heavyweight wrestling champion in 1980 . . . National Honor Society member, captained football, wrestling teams

... Son of Matt and Rose Traynowicz ... Born Nov. 20, 1962.

BRAD MUEHLING . . . 22 . . . 6-0 . . . 220 . . . Senior . . . Lincoln, Neb. . . . 1L 54



Only returning letterman at center ... Slated as alternate behind Mark Traynowicz in 1983 ... Lacks great size, but has fine speed (4.90 seconds for 40 yards), has done 820 pounds on hip sled ... Walked on in 1979, played for freshman team that fall, redshirted in 1980, was non-lettered squadman in 1981 before winning letter as reserve last year ... Architecture major ... All-city, all-state Lincoln Southeast High School for Coach Frank Solich, now Huskers' offensive backfield coach ... Prep teammate of NU quarter-

back Craig Sundberg, defensive end Bill Weber . . . Played in 1979 Nebraska Shrine Bowl . . . Born April 21, 1961.

RIGHT GUARDS

GREG ORTON . . . 21 . . . 6-1 . . . 250 . . . Junior . . . Nebraska City, Neb. 67



Former walkon was solid performer throughout spring practice, enters fall camp listed as backup to All-America candidate Dean Steinkuhler at right guard . . . Walked on at Nebraska in 1980, played as alternate behind Anthony Thomas on freshman team, redshirted in 1981, was non-lettered squadman in 1982 . . . Standout performer for Coach Loyd Maskell at Nebraska City High School . . . Born Aug. 9, 1962.

KEVIN McCORMICK . . . 21 . . . 6-0 . . . 240 . . . Junior . . . Omaha, Neb.



Switched from defensive middle guard to offense in spring, came out of spring practice listed No. 3 at right guard behind returning starter Dean Steinkuhler and Greg Orton . . . Figures to press Orton for second spot . . . Walked on in 1980, but redshirted that year, then started at middle guard for 1981 freshmen . . . Non-lettered squadman in 1982 . . . Business administration major . . . Earned all-state honors while playing both middle guard and offensive guard for Coach Stan Macaitis at Omaha Gross . . . Lettered

twice each in football, wrestling, track, once in swimming . . . Son of Tom and Nancy McCormick . . . Born Nov. 12, 1961, at Honolulu, Hawaii . . . Will celebrate

22nd birthday at Husker-Kansas game this season.

RIGHT TACKLES

SCOTT RARIDON 22 . . . 6-3 280 Senior Mason City, Iowa 2L



Moves into starting lineup after two seasons as key alternate behind All-Big Eight performers on powerful Husker offensive lines . . . Played behind Dan Hurley at right tackle in 1981, behind Randy Theiss on left side in 1982, moved back to right side in spring . . . Scheduled to make first college start vs. Penn State, Aug. 29, but nevertheless has great deal of experience . . . Very strong, has bench press, hip sled bests of 400, 865 pounds, also agile with 30½-inch vertical jump—excellent for someone his size . . .

Played important role in Huskers' 1982 offense which led nation in rushing offense (394.3 yards-per-game), scoring (41.1 points-per-game), total offense (518.6 yards-per-game) . . . Started for 1979 Husker freshmen, then redshirted in 1980 . . . Marketing major . . . Honorable-mention All-American and first-team all-state, all-conference at Mason City High School for Coach Barry Alvarez, former Husker linebacker star who is now an assistant coach at the University of Iowa . . . Helped lead Mason City to 1978 Iowa State title . . . Son of Ronald and Cindy Phelps . . . Born Feb. 22, 1961, at Newton, Iowa.

TIM ROTH . . . 20 . . . 5-11 . . . 260 . . . Sophomore . . . Hermosa Beach, Calif. 65

Started spring practice at center, but moved to tackle early and battled Tom Morrow for alternate spot behind Scott Raridon on right side . . . Walked on at Nebraska from California's Manhattan Beach High School, started at left guard on 1981 freshman team, then redshirted in 1982 . . . Construction management major . . . Born April 23, 1963.

TOM MORROW . . . 21 . . . 6-3 . . . 255 . . . Junior . . . Lincoln. Neb. 77



Former walkon battled Tim Roth most of spring for alternate spot behind Scott Raridon, still figures to have shot at earning playing time . . . Bench presses 350 pounds, does 730 on hip sled, runs 40-yards in 5.24 seconds . . . Played behind Mark Behning at right tackle on 1980 freshman team, redshirted in 1981, was non-lettered squadman on 1982 team . . English major . . . Played for veteran Coach Vince Aldrich at Lincoln Pius X High School . . . Lettered twice each in football (offensive, defensive tackle),

track . . . Son of Thomas and Anne Morrow . . . Born May 19, 1962, in Lincoln.

SPLIT ENDS

RICKY SIMMONS . . . 22 . . . 5-10 . . . 175 . . . Senior Greenville, Texas . . . 2L

7



After year as understudy to NFL draftee Todd Brown, enters senior season as Huskers' No. 1 split end . . . Figures to share playing time on first unit with junior Scott Kimball . . . Had fine year on run-oriented 1982 Husker team, catching eight passes for 156 yards (19.5 average), one for TD of 61 yards vs. New Mexico State . . . Also rushed for 19 yards, returned one kickoff 21 yards . . . One of Nebraska's fastest players with 4.58-second electronic timing at 40 yards . . . As reserve wingback in 1980, rushed 14 times for 48 yards,

averaged 28.0 yards on four kickoff returns (including 77-yarder vs. Kansas), returned one punt 11 yards . . . Started at wingback for 1979 freshmen, caught three passes for 52 yards, rushed 16 times for 113 yards (7.1 average), returned eight kickoffs 240 yards, including 99-yard TD vs. Kansas . . . Saw some varsity playing time as freshman . . . Redshirted in 1981, made switch to split end in spring of 1982 . . . Recreation major . . . All-district, all-greater Dallas for Coach Pittman Keen at Greenville High School . . . Prep teammate of Husker quarterback Nate Mason . . . Son of Clyde and Bertha Simmons . . . Born Jan. 29, 1961, at Tyler, Texas.

SIMMONS' CAREER STATISTICS

		Ru	shing						Rec	eiving			
Year	Att.	Gain	Loss	Net	Avg.	LG	TD	No.	Yards	Avg.	LG	TD	
1979	1	5	0	5	5.0	5	0	None					
1980	14	66	18	48	3.4	27	0	None					
1982	1	19	0	19	19.0	19	0	В	156	19.5	611	1	
Totals		90	18	72	4.5	27	0	В	156	19.5	611	1	

Punt Returns: 1 for 11 in 1980.

Kickoff Returns: 1 for 21 in 1979, 4 for 112 in 1980, 1 for 21 in 1982, 5 for 154 total.

SCOTT KIMBALL . . . 21 . . . 6-0 . . . 185 . . . Junior . . . Camarillo, Calif. . . . 1L



Valuable reserve last season, battled Ricky Simmons for staring job in spring, figures to see plenty of playing time . . . Excellent speed (4.64-second electronic time for 40 yards), also has sure hands . . . Played for 1980 freshman team, caught five passes for 94 yards, including 43-yard TD vs. Triton Junior College, averaged 40.3 yards on six punts . . . Redshirted in 1981 . . . Engineering major . . Outstanding receiver for three years for Coach Ken Wagner at Camarillo High School . . . Son of Everett and Faye Kimball . .

Brother Bobby lettered as split end at Oklahoma in 1977, 1978 . . . Born Dec. 14, 1961.

SCOTT SCHOETTGER ... 21 ... 5-7 ... 155 ... Junior ... Lincoln, Neb. ... 1L



One of smallest Huskers, he's also one of Nebraska's most sure-handed receivers . . . Had fine spring, enters fall camp listed No. 3 behind veterans Ricky Simmons, Scott Kimball, should see playing time . . . Respectable speed, has 4.74-second electronic timing for 40 yards . . . Walked on at NU in 1980, started at split end for unbeaten (5-0) freshman, caught five passes for 70 yards . . . Redshirted in 1981, lettered as reserve in 1982 . . . Business major . . . Standout receiver for Coach Lee Zentic at Lincoln East High

School . . . Born May 28, 1962.

ROD YATES . . . 21 . . . 6-0 . . . 185 . . . Junior Sioux City, Iowa



1962, at Sioux City.

Former walkon enters fall camp listed with Scott Schoettger on the second offensive unit, as the No. 4 split end overall . . . Played as reserve on Huskers' outstanding (5-0) freshman team, caught one pass for seven yards . . . Redshirted in 1981, was unlettered squadman in 1982 . . . Business administration major, works as insurance agent in summer . . . All-city, all-conference, All-Northwest Iowa, all-state split end for Coach Steve Gunther at Sioux City North High School . . . Son of Arthur Yates . . . Born June 2,



QUARTERBACKS

NATE MASON . . . 22 . . . 6-0 . . . 205 . . . Senior

... Greenville, Texas ... 2L

8



With Turner Gill playing baseball, Mason was the Huskers' No. 1 quarterback through spring practice and responded with a fine spring . . . Finished by rushing 10 times for 75 yards, completing two of six passes in a windy Spring Game for 26 yards . . . Enters fall camp listed as the alternate behind Gill and just ahead of Craig Sundberg . . . Gill's backup much of last season, completed six of 16 passes for 69 yards, one TD, rushed 22 times for 82 yards, one TD . . . Started two games early in 1981 season (Florida

State and Penn State), but surgery to remove calcium deposits from an old ankle injury forced him out for the rest of the season . . . Had played in just three games, though, and received extra year due to hardship . . . His 55-yard non-scoring pass to tight end Jamie Williams vs. Penn State was the Huskers' longest in 1981 . . . Lettered as a reserve in 1980 . . . Started for 1979 freshmen, completing 15 of 30 passes with no interceptions for 346 yards, two TDs, rushing 42 times for 144 yards, five TDs, led team in scoring with 30 points . . . Huskers' fastest quarterback with 4.74-second timing at 40 yards . . . Has 31-inch vertical jump . . . Recreation major . . . Teammate of Husker split end started Ricky Simmons at Greenville High School, where he was all-district, all-metro Dallas as quarterback for Coach Pittman Keen, also played strong safety . . . Born Oct. 26, 1960, at Greenville, Texas.

MASON'S	CAREER	STATISTICS
and the same of th		

				Passin	g					F	Rushin	g		
Year	All.	Comp.	Int.	Pct.	Yards	LG	TD	Att.	Gain	Loss	Net	Avg.	LG	TD
1979	None							1	2	0	2	2.0	2	0
1980	5	1	0	.200	14	14	0	23	114	15	99	4.3	13	0
1981	14	5	2	.357	91	55	0	25	101	15	86	3.4	14	1
1982	16	6	0	.375	69	22	1	22	107	25	82	3.7	19	1
Totals	35	12	2	.343	174	55	0	71	324	55	269	3.8	19	2

CRAIG SUNDBERG . . . 21 . . . 6-1 . . . 190 . . . Junior

... Lincoln, Neb. ... 1L



After lettering as a reserve in 1982, Sundberg came on strong at end of spring practice to challenge Nate Mason for alternate's job behind Turner Gill . . . In Spring Game, completed 10 of 11 passes for 104 yards in first half for White team, completed three of six with one interception for 22 yards in second half for Reds . . . Redshirt in 1981 . . . Backed up Gill for 1980 freshmen, still completed 20 of 32 passes (62.5 percent) with one interception for 347 yards, two TDs . . . Business

major . . . Two-time all-state quarterback for Coaches Frank Solich (now NU running backs coach) and Chuck Mizerski at Lincoln Southeast . . . Three-year letterman in basketball, his teams were in the state tournaments in both sports all three years . . . Also lettered in golf and captained 1979 LSE football team . . . Prep grid teammate of NU defensive end Bill Weber, center Brad Muehling . . . Born Aug. 4, 1962 . . . Son of David and Linda Sundberg.

SUNDBERG'S CAREER STATISTICS

Passing: 1982, 2-1-0, 21 yards.

Rushing: 1982, 7-32.

FULLBACKS

TOM RATHMAN . . . 20 . . . 6-0 . . . 220 . . . Sophomore . . . Grand Island, Neb. 26



Originally slated to switch to tight end last spring, Rathman remained at fullback when Doug Wilkening left squad for personal reasons . . . Had fine spring, enters fall camp as alternate behind returning starter Mark Schellen . . . Started at fullback for unbeaten (5-0) 1981 freshmen, rushing 38 times for 235 yards (6.2 average), one TD, also saw some time with varsity, rushed four times for 20 yards . . . Redshirted in 1982 . . . Business education major . . . All-state fullback, linebacker at Grand Island High School for Coach

Ken Fischer . . . Also lettered in basketball, track, was state champion high jumper . . . Born Oct. 7, 1962, at Grand Island . . . Son of Mr. and Mrs. Tom Rathman.

TIM BRUNGARDT . . . 21 . . . 5-11 . . . 210 . . . Senior . . . Norfolk, Neb. . . . 2L 32



Solid, consistent performer last two years as reserve, Brungardt enters senior season listed behind Mark Schellen and Tom Rathman at fullback, but still figures to see plenty of playing time . . . Playing both I-back and fullback, rushed 29 times for 153 yards, no touchdowns in 1981, 25 times for 163 yards, three TDs in 1982 . . . Best career rushing game was 65 yards vs. New Mexico State last year . . . Strong and quick, does 835 pounds on hip sled, runs 40 in 4.76 seconds, Husker agility run in fine 5.97 seconds . . . Walked

on in 1979, played I-back, monster for freshmen, but had no stats . . . Redshirted in 1980 . . . Younger brother, Mike, is reserve defensive end for Huskers . . . Business major . . . Outstanding all-round athlete at Norfolk Catholic High School . . . All-state tailback, linebacker, led Coach Len Moorehead's team to state semifinals in 1978 . . . All-State Tournament, all-conference in basketball, once scored 38 points in game . . . Second in state track meet in 180-yard low hurdles . . . Born Sept. 8, 1961 . . . Son of Gerard and Kay Brungardt . . . Married in April to the former Julie Irwin.

BRUNGARDT'S CAREER STATISTICS

ushing						Rece	iving
Att.	Gain	Loss	Net	Avg.	LG	TD	
29	155	2	153	3.5	13	0	
25	165	4	161	6.4	22t	3	
54	320	6	314	5.8	221	3	
	Att. 29 25	Att. Gain 29 155 25 165 54 320	Att. Gain Loss 29 155 2 25 165 4 54 320 6	Att. Gain Loss Net 29 155 2 153 25 165 4 161	Att. Gain Loss Net Avg. 29 155 2 153 3.5 25 165 4 161 6.4	Att. Gain Loss Net Avg. LG 29 155 2 153 3.5 13 25 165 4 161 6.4 22t	Att. Gain Loss Net Avg. LG TD 29 155 2 153 3.5 13 0 25 165 4 161 6.4 22t 3

Receiving: 1 for 10 yards in 1981.



I-BACKS

JEFF SMITH . . . 21 . . . 5-9 . . . 190 . . . Junior . . . Wichita, Kan. . . . 1L



Small, but durable and very quick, Smith upheld Husker tradition of outstanding No. 3 I-backs in 1983 as he averaged 10.2 yards per carry, picking up 569 yards and scoring seven touchdowns on 56 rushing attempts . . . Huskers' third I-back behind All-American Mike Rozier and Roger Craig, Smith still saw enough playing time to top 60 yards six times in 12 regular-season games . . . He'll be the alternate behind Rozier in 1983 . . . Ranked 12th in the Big eight in rushing last season at 47.4 yards-per-game, his per-

carry average ranked behind only wingback teammate Irving Fryar's 12.2 among conference's top 25 rushers . . . Rushing average was helped by 80-yard touchdown run on his first carry of the season, 68-yard TD vs. New Mexico State . . . Best game of 1982 was seven-carry, 126-yard day vs. NMSU . . . Dangerous kick returner, led Huskers in punt-return average (16.0 on 11, including 65-yard TD vs. Kansas), and in kickoff returns (seven for 147 yards, 21.0 average) . . . Ninth in Big Eight in all-purpose yards (rushing, receiving, punt and kickoff returns) with 892 for 74.3 yards per game, but third on team behind Rozier (149.2), Fryar (99.3) . . . (Rozier, Fryar and Smith totaled 3,675 all-purpose yards in 1982-306.3 per game) ... In Orange Bowl vs. Louisiana State, rushed just twice for four yards, returned one kickoff 31 yards . . . Highly-recruited freshman in 1980 was bothered by injuries and illness that season, but rushed 38 times for 232 yards (6.1 average), four TDs, caught two passes for 79 yards, including 58-yard TD, returned nine kickoffs 309 yards for 34.3 average, one TD for freshmen . . . Saw some playing time with varsity in 1980, rushing four times for 49 yards, then redshirted in 1981 . . . Criminal justice major . . . All-state running back for Coach Dennis Caviler at Wichita State Southeast . . . Born March 22, 1962 . . . Son of Juanita Smith.

	SMI	MITH'S CAREER STATISTICS								
Year	Att.	Gain	Loss	Net	Avg.	LG	TD			
1980	4	49	0	49	12.3	34	0			
1982.,,,,,,,,,,,	56	579	10	569	10.2	801	7			
Totals	60	628	10	618	10.3	801	7			

Punt returns: 11 for 176 yards, 1 TD in 1982. Kickoff returns: 7 for 147 yards in 1982.

1983 Orange Bowl: Rushing 2/4; kickoff returns 1/31.

PAUL MILES . . . 20 . . . 5-9 . . . 195 . . . Sophomore . . . Princeton, N.J. 21



After redshirt year in 1982, Miles figures to be the Huskers' No. 3 I-back this fall behind All-American Mike Rozier and Jeff Smith . . . Huskers' fastest I-back with a 4.51-second electronic timing for 40 yards, also has 34-inch vertical jump, bench presses 350 pounds . . . Plagued by injuries as freshman, carried just 16 times for 61 yards . . . All-American and all-state for Coach Jim Beachell at Princeton High School in 1980 when he rushed for 1,341 yards, 17 touchdowns . . . Gained 1,365 yards, scored 24 TDs as

junior . . . Also lettered in basketball, track, earned all-state honors in 100-, 200-meter dashes . . . Plays the trombone . . . Speech communications major . . . Born July 11, 1963, at Orange, N.J. . . . Son of Alice Miles.

DOUG DuBOSE . . . 5-10 . . . 185 . . . Sophomore . . . Uncasville, Conn. 22

After leading 1982 Husker freshmen in rushing, DuBose enters his sophomore year as the varsity's No. 4 I-back behind All-American Mike Rozier, Jeff Smith, Paul Miles . . . For last year's 5-0 frosh, DuBose carried 46 times for 309 yards (6.7 average), six touchdowns; caught two passes for 12 yards; returned three kickoffs 107 yards (35.6 average), four punts 53 yards (13.3 average) . . . Saw some playing time for varsity, rushed three times for four yards vs. Oklahoma State, but badly injured ankle kept him out of almost all of spring practice . . . All-state performer at Montville High School, rushed 158 times for 1,702 yards (10.8 average), 25 TDs as senior for Coach Edward Oliviera, led state of Connecticut in rushing and scoring . . . Career stats were 3,210 rushing yards, 40 TDs, 277 points . . . Excellent speed with 4.59-second electronic timing at 40 yards, also has 34-inch vertical jump to share lead among running backs with Miles . . . All-state, too, in basketball, baseball . . . Born March 14, 1964, at New London, Conn. . . . Son of Mr. and Mrs. Charles DuBose.

WINGBACKS

SHANE SWANSON . . . 20 . . . 5-9 . . . 195 . . . Junior Hershey, Neb. . . . 1L



Tough, talented player enjoyed fine season as alternate behind Irving Fryar in 1982, figures to do the same in 1983... Huskers' fourth-leading receiver last year with 10 catches for 111 yards—tops among non-starters—also rushed six times for 47 yards... Key performer when Fryar had midseason injury problems, started Colorado, Kansas State games ... Top receiving games was three-catch, 32-yard day vs. Kansas... A true junior (he hasn't redshirted), Swanson started at wingback for unbeaten (5-0) 1981 fresh-

men, caught five passes for 69 yards, rushed three times for 12 yards, returned three kickoffs an average of 18.3 yards . . . Leading receiver in 1983 Spring Game with five catches for 58 yards . . . Good quickness (4.74 seconds at 40 yards) and strength (300-pound bench press, 710 pounds on hip sled) . . . For Coach Tom Greenlee at Hershey High School in 1980, rushed for 1,175 yards, scored 100 points, earned all-state, honorable mention All-America honors . . . Also lettered in basketball, track . . . Has been standout on rodeo circuit . . . Recreation major . . . Born Oct. 4, 1962 . . . Son of Swede and Mardee Swanson.

SWANSON'S CAREER STATISTICS

Rushing								Receiving				
Year	Att.	Gain	Loss	Net	Avg.	LG	TD	No.	Yards	Avg.	LG	TD
1982	6	47	0	47	7.8	16	0	10	111	11.1	22	0



JIM THOMPSON . . . 21 . . . 5-10 . . . 185 . . . Junior Blair, Neb. . . . 1L 39



Husker's third wingback last year behind Irving Fryar and Shane Swanson, heads into junior season in same role, giving NU excellent depth at the position . . . Saw enough playing to letter in 1982, caught one pass—nine-yard touchdown vs. New Mexico State . . . Walked on at Nebraska in 1980, alternated behind Fryar at wingback on that year's 5-0 freshman team, was second to Fryar in pass receptions with 12 for 188 yards, two TDs . . . Also rushed seven times for 30 yards . . . Engineering major . . . Prep

standout at Blair High School . . . Born Aug. 7, 1962.


ROGER LINDSTROM...20...5-10...190...Sophomore ... Oakland, Neb.



Sure-handed receiver enters fall camp listed No. 4 at wingback behind returning lettermen Irving Fryar, Shane Swanson, Jim Thompson... Redshirt in 1982... Alternate behind Swanson on 5-0 1981 freshman team, caught three passes for 59 yards, rushed four times for 25 yards, returned four kickoffs 107 yards (26.8 average)... One of Huskers' strongest receivers with 315-pound bench press... Agriculture economics major... Three-time letterman for Coach Clarence Gorake at Oakland-Craig High School,

earned all-state honors as senior . . . Also lettered four times each in track (state qualifier), wrestling (fourth in state) . . . Two older brothers, Dan and Scott, played football at NU . . . Born May 30, 1963, at Oakland . . . Son of Bob and Marlene Lindstrom.





Defense '83

10

BRET CLARK

SAFETY All-America Candidate




Junior . . . 22 . . . 6-2 . . . 200 . . . Nebraska City, Neb. . . . 1L

Perhaps Nebraska's top returning defender, Clark could be a strong All-America hopeful as a junior . . . Led Husker secondary in tackles in 1982 and ranks as the Black Shirts' top returning tackler after recording 52 (34 unassisted) for last season's 12-1 team . . . Also recovered one fumble, intercepted two passes, tied school record with eight pass breakups . . . Saved top performances for biggest games as his top tackle games came against Oklahoma (nine- six unassisted), Penn State (eight, five unassisted), Missouri (seven, five unassisted) . . . That's 24 tackles, or nearly half his season total in Huskers' three toughest regular-season games in 1982 . . . Played key role in surprising 41-7 romp over strong Auburn team as his defensive adjustment helped shut off Tigers' dangerous running game in second half . . . Football News named him to its sophomore All-America team . . . Excellent speed, his 4.59-second time for 40 yards is easily the best among Husker secondary starters . . . Also has 33-inch vertical jump, good strength—315-pound bench press, 650 pounds on hip sled . . . Starting safety for unbeaten (5-0) freshmen, intercepted two passes, returned them 34 yards . . . Redshirted in 1981 . . . Recreation major . . . All-state performer for Coach Loyd Maskell at Nebraska City High School where he also lettered in basketball . . . Team most-valuable-player in each sport . . . Born Feb. 24, 1961 . . . Son of Kenneth and Alice Clark.

		CLA	RK'S CAF	REER STATIST	TICS			
Year	UT	AT	TT	For Loss	Sacks	FR	INT	PBU
1982	34	18	52	0/0	0/0	1	2	8
1983 Orange Bowl:	2UT. 27	TT: 1 PBU.						

33

DAVE BURKE



RIGHT CORNERBACK

Junior . . . 21 . . . 5-10 . . . 195 . . . Layton, Utah . . . 1L

Converted I-back came on strong at end of 1982 season to earn starting job at right cornerback after sharing time fairly evenly with Neil Harris most of year . . . Started four regular-season games (Auburn, Missouri, Oklahoma State, Hawaii), plus 21-20 Orange Bowl win over Louisiana State . . . Credited with 40 total tackles (26 unassisted, including two for losses of five yards), 23 coming in last four games ... Also broke up four passes, his one interception came in fourth quarter of 23-19 win over Missouri, stopped Tiger drive in Husker territory . . . Had two unassisted tackles vs. LSU, plus a fourth-quarter interception that helped seal Tigers' fate . . . Top tackle game came in Big Eight title game vs. Oklahoma when he came off bench to record 12 stops (six unassisted, one for four-yard loss), knock down one pass in 28-24 NU win . . . Started at I-back for unbeaten (5-0) 1980 freshmen, led team in rushing with 334 yards, four touchdowns on 60 carries (5.6-yard average) ... Redshirted in 1981, then switched to cornerback in spring of 1982 ... Good speed with 4.84-second electronic timing at 40 yards, his 5.49-second time in Husker agility drill is easily best among NU defensive backs . . . Two-time all stater at Layton High School, named Utah's most-valuable-player by Salt Lake City Tribune, Desert News . . . All-region in basketball . . . Criminal justice major . . . Born Nov. 23. 1961 . . . Son of John and Judy Burke.

		BUR	KE'S CAF	REER STATIST	TICS			
Year	UT	AT	TT	For Loss	Sacks	FR	INT	PBU
1982	26	14	40	2/5	0/0	0	1	4
1002 Ossess Paul	a tim a	TT. + DI						

11

NEIL HARRIS

LEFT CORNERBACK



Junior . . . 21 . . . 6-1 . . . 195 . . . Kansas City, Mo. . . . 1L


Harris started eight of 12 games at right cornerback last fall, but shared time farily evenly with Dave Burke . . . Harris was in on 24 total tackles last year (19 unassisted), including one for a loss of two yards, broke up two passes and made one interception—in the end zone vs. Penn State, stopping a Lion drive with 8:08 left in game and setting up touchdown drive that gave Huskers their only lead of game . . . Top tackle game was seven (five unassisted, including the one for a loss) vs. Auburn's wishbone offense . . . Switched to right cornerback in spring, should team with Burke to give Huskers two solid starting cornerbacks in all-junior starting secondary . . . Started at left cornerback for 1980 freshmen, redshirted in 1981 . . . Began spring of 1982 at safety, but switched back to corner when Bret Clark came on strong . . . Language arts major . . . All-state, all-conference quarterback, defensive back at Harmon High School in Kansas City . . . Played in Big Brothers All-Star Game at Arrowhead Stadium and Kansas Shrine Bowl . . . Born Feb. 12, 1962 . . . Son of Mrs. Margaret Harris.

HARRIS' CAREER STATISTICS									
Year	UT	AT	TT	For Loss	Sacks	FR	INT	PBU	
1982	19	5	24	1/2	0/0	0	1	2	

90

SCOTT STRASBURGER

RIGHT END



Junior . . . 20 . . . 6-1 . . . 205 . . . Holdrege, Neb. . . . 1L

Former walkon came on strong at end of 1982 season to earn starting job at right defensive end in 21-20 Orange Bowl win over Louisiana State . . . Spent most of year as capable alternate behind All-Big Eight (UPI) Tony Felici, showed versatility at end of regular season by also playing as Huskers' third linebacker in 4-3 defensive set . . . Recorded 31 total tackles (20 unassisted) in 1982, including six quarterback sacks for 40 yards in losses . . . One of stars in Huskers' 28-24 win over Oklahoma to clinch Big Eight title, Strasburger made five tackles vs. Sooners, but biggest play came in final 30 seconds when he intercepted OU screen pass and returned it 22 yards to Sooner one-yard line-ending final Oklahoma threat . . . Shared team lead in sacks with Felici . . . Had two sacks for 13 yards lost in 40-14 win over Colorado . . . Top tackle games were five each vs. New Mexico State, Oklahoma ... Outstanding student in pre-medicine, Strasburger turned down academic scholarship to Ivy League's Dartmouth College for chance to play football at Nebraska ... Started at right defensive end for unbeaten (5-0) 1981 freshmen, then played so well in spring of 1982 that he was one of few non-redshirted sophomores last fall . . . Fine speed, agility, Strasburger has 4.81-second electronic timing at 40 yards, runs Husker agility drill in 5.94 seconds (best among Husker defensive ends) . . . All-state performer for Coach Chuck Mills at Holdrege High School . . . Younger brother, Matt, is reserve safety for Huskers . . . Born Feb. 14, 1963 . . . Son of Ron and Connie Strasburger.

		STRASB	URGER'S	CAREER STA	TISTICS			
Year	UT	AT	TT	For Loss	Sacks	FR	INT	PBU
1982	20	11	31	0/0	6/40	0	1	0
1983 Orange Bowl:	1 UT. 1	AT. 1 TT:	1 sack.					

75

ROB STUCKEY

RIGHT TACKLE Academic All-Big Eight



Junior . . . 21 . . . 6-3 . . . 250 . . . Lexington, Neb. . . . 1L

After a fine sophomore season, Stuckey enters 1983 as Huskers' mostexperienced defensive lineman, should be prime candidate for post-season honors ... First chance to start came when Doug Herrmann injured his knee in practice week of Penn State game last year, went on to start rest of way, recording 37 tackles (21 unassisted), recovered one fumble . . . Play on field, plus 3.57 grade pointaverage (out of 4.0) in finance helped him become one of seven Huskers on Big Eight all-academic team . . . Top tackle game was seven (four unassisted) in 37-16 win at Hawaii . . . Had one unassisted tackle in 21-20 win over Louisiana State in Orange Bowl . . . 1980 recruit had outstanding season for freshmen that season. then redshirted in 1981 . . . Figured to make strong bid for starting job in spring of 1982, but non-surgical knee injury kept him out of nearly all of spring practice . . . Good strength and speed, bench presses 365 pounds, runs 40-yard dash in 4.94 seconds . . . Also has 30-inch vertical jump . . . All-state, all-conference for Coach Dennis Thorell at Lexington High School, where he also lettered in wrestling . . . Last name rhymes with "cookie" . . . Born March 10, 1962 . . . Son of Harold and Kathy Stuckey.

Year		STUC	STUCKEY'S CAREER STATISTICS							
	UT	AT	TT	For Loss	Sacks	FR	PI	PBU		
1982	21	16	37	0/0	0/0	1	0	0		

1983 Orange Bowl: 1 UT, 1 TT.

87

BILL WEBER

LEFT END Academic All-American Academic All-Big Eight



Junior . . . 21 . . . 6-1 . . . 210 . . . Lincoln, Neb. . . . 2L

Took over as starter at left defensive end after three games last year, went on to have outstanding year . . . Finished year with 40 total tackles (26 unassisted), four for losses of seven yards, two quarterback sacks for 20 yards in losses, one fumble recovery, one pass interception (vs. Oklahoma State, with one-yard return), led defensive linemen with three pass breakups-all in Huskers' 23-19 win over Missouri on ABC regional television . . . Top tackle game was six (three unassisted) in 42-13 win over Kansas State ... Vs. Louisiana State in Orange Bowl, had one unassisted tackle . . . Battled senior Dave Ridder throughout spring practice for starting job-competion that figures to continue throughout season at one of NU's deepest positions . . . Weber combined fine 1982 season with 3.7 grade-pointaverage (out of 4.0) in business administration to become one of seven Huskers named academic All-Big Eight . . . Later named CoSIDA second-team academic All-American . . . Biggest play of 1982 season may have been first-half sack of Colorado quarterback Randy Essington, resulting in fumble to set up field goal . . . As second-year freshman in 1981, Weber backed All-American Jimmy Williams, was in on 14 tackles (eight unassisted, one for loss of three yards), intercepted one pass . . . Touted recruit in 1980, started at right end for freshmen early in season, but injured his knee and was granted extra year on hardship ruling ... All-

Continued Page 247

LEFT ENDS

DAVE RIDDER . . . 22 . . . 6-1 . . . 205 . . . Senior . . . West Point, Neb. . . . 2L



Ridder started Huskers' first three games at left defensive end in 1982, then gave way to academic All-Big Eight Bill Weber ... Ridder, Weber waged close battle for starting job all through spring practice, Ridder enters fall camp with slight edge ... Finished 1982 season with 18 total tackles (14 unassisted) including four for losses totaling 13 yards, recovered one fumble ... Top tackle game was six (four unassisted) vs. national champion Penn State ... As reserve in 1981 (started at right end vs. Florida State), was in

on 26 tackles (15 unassisted), including five for losses of 21 yards . . . Walked on at NU in 1979, was reserve defensive end behind Tony Felici on freshman team, then redshirted in 1980 . . . Strong, his 330-pound bench press is tops among Husker defensive ends . . . Agriculture major . . . All-state, all-conference for Coach Tom Brown at West Point Central Catholic, where he also lettered in basketball, track Has eight brothers, four sisters . . . Born Sept. 26, 1960 . . . Son of Frank and Helen Ridder.

		RIDE	ER'S CAL	REER STATIS	TICS			
Year	UT	AT	TT	For Loss	Sacks	FR	PI	PBU
1981	15	11	26	5/21	0/0	0	0	0
1982	14	4	18	4/13	0/0	0	1	0
Totals	29	15	44	9/34	0/0	0	1	0

LEFT TACKLES

MIKE KEELER 22 6-4 245 Senior Omaha, Neb. . . . 1L 61



Keeler emerged from tight spring battle with veteran Doug Herrmann for No. 1 spot at left defensive tackle . . . After sitting out 1982 season due to major surgery, Keeler came back with fine spring . . . Before surgery, had figured to be alternate behind Toby Williams last season . . . Started at left tackle for 1979 Husker freshmen, redshirted in 1980 . . . Lettered as sophomore reserve in 1981, recorded 10 total tackles (five unassisted), including one quarterback sack for seven-yard loss . . . One of NU's stronger defensive

linemen, he's bench-pressed 375 pounds ... All-state, all-metro for Coach Larry Jacobsen at Omahs Burke High School ... Also lettered in track, wrestling ... Business major ... Born Sept. 21, 1960 ... Son of Maxine Keeler.

		KEEL	ER'S CAL	REER STATIST	FICS			
Year	UT	AT	TT	For Loss	Sacks	FR	PI	PBU
1981	5	5	10	0/0	1/7	0	0	0

DOUG HERRMANN . . . 22 . . . 6-4 . . . 275 . . . Senior Custer, S.D. . . . 2L



Hard-luck player in 1982, Herrmann started Huskers' first two games at right tackle, then inured knee in practice week of Penn State game, underwent arthroscopic surgery, sat out next four games . . . Returned to action for Missouri game, served as "swing" tackle rest of season, playing as alternate behind starters Toby Williams, Rob Stuckey . . . Finished year with nine tackles (six unassisted), one for loss of one yard, one quarterback sack for loss of 11 yards . . . Credited with three unassisted stops in 21-20 Orange

Bowl win over Louisiana State . . . Waged tight spring battle with Mike Keeler for starting job at left defensive tackle, figures to split playing time this fall . . . 1979 recruit started at tight end, also played some I-back for freshmen that season, caught one pass for 50-yard touchdown vs. Kansas State . . . Redshirted in 1980 while switching to defensive tackle, was non-lettered reserve in 1981 . . . Black Hills product was all-state, all-conference for Coach Larry Liutjens at Custer High School, also lettered in basketball (all-state), track . . . Social studies major . . . Born Jan. 1, 1961, at Newcastle, Wyo. . . . Has celebrated last two birthdays at Orange Bowl . . . Son of Paul and Helen Herrmann.

HERRMANN'S	CARFFR	STATISTICS
LIEKWINIMIN 9	CUMPEN	SIMINITES

Year	UT	AT	TT	For Loss	Sacks	FR	INT	PBU
1981	6	2	8	1/5	3/34	0	0	0
1982	6	3	9	1/1	1/11	0	0	0
Totals	12	5	17	2/6	4/45	0	D	0

1982 Orange Bowl: 1 AT, 1 TT. 1983 Orange Bowl: 3 UT, 3 TT.

MIDDLE GUARDS

MIKE TRANMER . . . 22 . . . 5-11 . . . 230 . . . Senior Craig, Neb. . . . 1L



Coming off outstanding spring in which he battled Ken Graeber for No. 1 spot at middle guard. Tranmer enters fall camp as heir-apparent to Jeff Merrell . . . Capped spring by being named Huskers' "lifter-of-year" in vote by teammates . . . In four years at NU, Tranmer has upped his body weight by 20 pounds while lowering his 40-yard time from 5.26 to 4.92 seconds (a position record), increasing his vertical jump from 25 to 30 inches, raising his bench press from 310 to 405 pounds . . . As reserve letterman in 1982, Tranmer

was in on five tackles, one a sack for eight-yard loss . . . Walked on in 1979, played both offensive guard and middle guard for freshmen that season, redshirted in 1980, was non-lettered reserve in 1981 . . . Agriculture economics major . . . Class C all-state performer for Coach Doug Anderson at Lyons High School, was defensive player-of-game in 1979 Nebraska Shrine Bowl . . . Also lettered in track, wrestling in high school . . . Farms with parents in summer . . . Born July 29, 1961, at Omaha . . . Son of Gary and Neva Tranmer.

TRANMER'S CARFER STATIS	TIFE

Year	UT	AT	TT	For Loss	Sacks	FR	PI	PBU
1982	3	2	5	0/0	1/8	0	0	0

KEN GRAEBER . . . 21 . . . 6-2 250 . . . Junior Minneapolis, Minn. . . . 1L 52



Alternate behind Jeff Merrell last year, Graeber battled Mike Tranmer for top job in spring . . . Enters fall camp as alternate, but still has excellent shot at starting job and figures to play a lot in any case . . . Graeber (pronounced gray-ber) was in on 11 tackles in 1982 (six unassisted), one for loss of one yard . . . Top tackle games last year were three against both Iowa and Oklahoma . . . Had two unassisted tackles in 21-20 Orange Bowl win over Louisiana State, one sack for loss of two yards . . . Huskers' strongest

defensive lineman with 425-pound bench press, also has 30½-inch vertical jump, 840-pound hip sled . . . Non-recruited walkon in 1980 started at middle guard for freshman that season, also saw some time with varsity . . . Redshirted in 1981 . . . Engineering major . . . Born Oct. 30, 1961 . . . Son of Jack and Mary Graeber.

		GRAE	BER'S CA	REER STATIS				
Year	UT	AT	TT	For Loss	Sacks	FR	PI	PBU
1980	1	0	1	0/0	0/0	0	0	0
1982	6	5	11	1/1	0/0	0	0	0
Totals	7	5	12	1/1	0/0	0	0	0

KEN SHEAD . . . 20 . . . 6-0 . . . 235 . . . Sophomore . . . Plano, Texas



After fine spring. Shead enters fall as Huskers' No. 3 middle guard behind veterans Mike Tranmer, Ken Graeber ... Promising recruit in 1981, had good year for freshmen that season, then redshirted last year ... Speech communication major ... All-state, all-district, all-metro Dallas for Coach Tom Kinbrough at Plano High School, named defensive player-of-year by Dallas Morning News ... Also lettered in basketball, track ... Born Feb. 10, 1963, at St. Louis, Mo. ... Son of Kenneth W. Shead Sr.

RIGHT TACKLES

JIM SKOW . . . 20 . . . 6-3 . . . 225 . . . Sophomore . . . Omaha, Neb.



After redshirt year in 1982, Skow had good spring in 1983 and gives Huskers excellent depth at right tackle behind returning starter Rob Stuckey . . . 1981 recruit played well for unbeaten (5-0) freshman team that year . . . Good quickness for lineman with 4.98-second timing for 40 yards, also has 30-inch vertical jump, bench presses 375 pounds . . . Business major . . . All-state, all-metro Omaha for Coach Doug Radtke at Omaha Roncalli High School . . . Enjoys hang gliding . . . Born June 29, 1963, at Omaha . . .

Son of Dr. John R. and Joan L. Skow . . . Brother, Jerry plays football at Nebraska-Omaha.

CHRIS SPACHMAN . . . 19 . . . 6-5 . . . 260 . . . Sophomore . . . Kansas City, Mo.



Sophomore enjoyed fine spring, could battle Jim Skow for alternate spot behind Rob Stuckey at right defensive tackle . . . Started at left defensive tackle for unbeaten (5-0) 1982 freshman team . . . Recruitéd out of Kansas City's Bishop Miege High School where he was all-state, all-metro, all-conference for Coach Bob Tavanaro . . Lettered in basketball . . . Name pronounced spock-man , . . Business administration major . . . Born Dec. 25, 1963, at Kansas City . . . Son of Robert and Carol Spachman.

RIGHT ENDS

BRAD SMITH . . . 20 . . . 6-3 . . . 230 . . . Sophomore . . . Franklin, Neb.

Came on strong at end of spring practice, enters fall camp listed No. 2 behind Scott Strasburger at right defensive end . . . Walked on at Nebraska in 1981, but had injured a knee in training camp for Nebraska Shrine Bowl that summer, had surgery in the fall . . . Did not play for freshmen that season, was granted hardship season . . . Started for last year's 5-0 frosh squad at right end . . . Good size to go with fine speed (4.81-second time in 40-yard dash shares best time at defensive end with Strasburger) . . . 31-inch vertical jump . . . Business major . . . All-conference, honorable-mention all-state for Coach Tim Weisman at Franklin High School, earned same honors in basketball . . . Lettered four times each in football, basketball, track . . . Born June 20, 1963, at Topeka, Kan. . . . Son of Henry and Sharon Smith.

SCOTT TUCKER . . . 20 . . . 6-2 . . . 215 . . . Sophomore . . . Lincoln, Neb.

Battled Brad Smith throughout spring for alternate spot behind Scott Strasburger at right defensive end, enters fall camp listed behind Smith on second unit... Walked on at Nebraska in 1981, alternated behind Strasburger at right end behind that year's 5-0 freshman team ... Redshirted in 1982 ... Good athlete, has 31½-inch vertical jump ... Business administration major ... All-city linebacker for Coach Bob Els at Lincoln Northeast High School ... Lettered twice each in football, basketball, once in track ... Born Dec. 25, 1962, in Lincoln ... Son of James and Lois Tucker.



STRONGSIDE LINEBACKERS

MARK DAUM . . . 21 . . . 6-3 . . . 230 . . . Junior . . . Dix, Neb. . . . 1L 51



After outstanding spring, Daum enters fall camp as the starter at strongside linebacker . . . Strong and tough with good size, could become outstanding linebacker in Steve Damkroger mold . . . Lettered as reserve in 1982, was in on four tackles, three unassisted . . Departure of Huskers' top three 1982 linebackers (Damkroger, Steve McWhirter, Brent Evans) opened door for Daum, other young players . . . Walked on in 1980, started for unbeaten (5-0) freshman team that year, then redshirted in 1981 . . . Has added 20

pounds of body weight since his freshman year, now bench presses 340 pounds . . . Agriculture major . . . All-state performer in eight-man football at Dix High School . . . Younger brother Mitch, who played 11-man football at nearby Kimball High School, is slated to start at weakside linebacker this fall for Wyoming—Huskers' opponent in Sept. 10 home opener . . . Born Feb. 26, 1962 . . . Son of Mr. and Mrs. Nick Daum.

TODD PROFFITT ... 19 ... 5-11 ... 235 ... Sophomore ... Hartford, Conn.



One of several young linebackers to have outstanding spring, Proffitt enters fall camp listed No. 2 behind letterman Mark Daum at strongside linebacker . . . Alternate linebacker on unbeaten (5-0) 1981 freshman team, but played a great deal, then redshirted in 1982 . . . During redshirt year, lowered time in Husker agility run from 6.80 seconds to 6.21, upped hip sled performance from 700 pounds to 780 . . . Marketing major . . . All-conference linebacker for Coach Ray Nicolleta at Glastonbury High School . . . Let-

tered three times each in football, basketball . . . Born Nov. 29, 1963, at Hartford . . . Son of Denise Proffitt.

CHAD DAFFER . . . 19 . . . 6-0 . . . 215 . . . Sophomore . . . Nebraska City, Neb. 46



Youngster came on strong at end of spring practice, moved up to No. 3 spot at strongside linebacker behind letterman Mark Daum, Todd Proffitt . . . Standout linebacker on last year's 5-0 freshman team which gave up just 149.6 total offense yards per game (49.6 on the ground), he's a natural sophomore in 1982 . . . Finance major . . . Daffer (pronounced day-fer) was Nebraska Class B defensive player-of-year, consensus all-stater for Coach Loyd Maskell at Nebraska City High School in 1981 . . . Two-time

all-conference selection . . . Born Feb. 7, 1964, in Lincoln . . . Son of Mr. and Mrs. Martin Daffer.

WEAKSIDE LINEBACKERS

MIKE KNOX . . . 20 . . . 6-3 . . . 235 . . . Junior

. . . Castle Rock, Colo. . . . 2L

44



By far the Husker's most-experienced returning line-backer, Knox will be a serious candidate for post-season honors in 1983 . . . Playing as alternate behind senior Steve McWhiter in 1982, recorded 42 total tackles (25 unassisted), including two for losses totaling eight yards . . . Also broke up three passes . . . Top tackle game was eight (four unassisted) in 42-13 win over Kansas State . . . Excellent size for linebacker, he's also Huskers' strongest at position with 375-pound bench press . . . One of rare players

not to compete for freshman team, Knox backed up Steve Damkroger at strongside linebacker as freshman in 1981, recorded 13 tackles (six unassisted), included two for losses of two yards . . . Also recovered a fumble, broke up a pass . . . Only freshman to earn letter with 1981 Big Eight champs . . . Overall athletic abilities evident last winter when he filled in for injured (knee surgery) Husker All-America heavyweight wrestler Gary Albright . . . After two years away from sport—and no collegiate experience—Knox posted 8-4-1 regular-season record, finished third in the Big Eight, qualified for NCAA championships . . . Health, physical education, recreation studies major . . . All-American, all-state as linebacker under Coach Jack Meehan at Douglas County High School, where he also starred as two-time Colorado state heavyweight wrestling champion . . . Born Nov. 21, 1962, at Boulder, Colo. . . . Son of Duane and Kay Knox.

		KN	OX' CAR	EER STATISTI	CS			
Year	UT	AT	TT	For Loss	Sacks	FR	PI	PBU
1981	6	7	13	2/2	0/0	1	0	1
1982	25	17	42	2/8	0/0	0	0	3
Totals	41	24	55	4/100/0	1	0	4	
1092 Orango Baud.	o TIT o	AT						

DAN McCOY . . . 20 . . . 6-0 . . . 205 . . . Sophomore . . . Omaha, Neb. 40

Aggressive, hard-hitting youngster had a fine spring and enters fall camp listed as alternate behind two-year letterman Mike Knox at weakside linebacker... One of Huskers' fastest linebackers with 4.95-second electronic timing at 40 yards, also has fine 30½-inch vertical jump ... Walked on in 1981, started at strongside linebacker for that year's 5-0 freshman team, redshirted in 1982 ... All-state performer for Coach Tom Jaworski at Omaha Creighton Prep High School ... Computer science major ... Born Oct. 15, 1962, he'll celebrate his 21st birthday when Huskers playa at Missouri this fall.



TONY HOLLOWAY . . . 19 . . . 6-2 . . . 200 . . . Sophomore 43

Another of several young linebackers to have fine springs, Holloway figures to give Huskers good depth in 1983 . . . Enters fall camp listed behind two-year letterman Mike Knox, redshirt sophomore Dan McCoy on weak side . . . Started at weakside linebacker for last year's 5-0 freshman team which allowed just 149.6 total offense yards per game (49.6 on the ground) . . . Nebraska's fastest linebacker, has 4.83-second electronic timing at 40 yards, he also has position's best vertical jump—33 inches . . . Engineering major . . . All-state, all-metro Omaha for Coach Jerry Van Waart at Bellevue West High School . . . Born April 21, 1964, in Puerto Rico . . . Son of Wardell and Frances Holloway.

LEFT CORNERBACKS

TODD FISHER . . . 21 . . . 6-0 . . . 190 . . . Sophomore . . . Omaha, Neb.

6



Fisher capped fine spring with outstanding Spring Game, figures to give Huskers excellent depth at cornerback this fall . . . Not only played well defensively in Spring Game, but returned punt 80 yards for touchdown . . . Enters fall camp listed as alternate at left cornerback behind returning starter Neil Harris . . . Good athlete, has 33-inch vertical jump . . . Led unbeaten (5-0) 1981 freshmen in interceptions with two, also returned seven punts an average of 23.7 yards, helped by 83-yard TD vs. Waldorf Junior

College . . . Redshirt in 1982 . . . Pre-medicine major . . . All-state safety, quarter-back for Coach Larry Jacobson at Omaha Burke High School, also named Joe Patrick Athlete-of-Year . . . Won three gold medals at state track meet—880 in 1979, 800 in 1981, two-mile relay in 1978 . . . Born June 29, 1962, at Omaha . . . Son of Dr. and Mrs. Eugene C. Fisher.

BRIAN POKORNY ... 20 ... 5-11 ... 175 ... Sophomore ... Bellwood, Neb.



Former walkon had solid spring performance, enters fall camp listed third at left cornerback behind returning starter Neil Harris, fellow sophomore redshirt Todd Fisher ... Good athlete, his 5.83-second time in Husker agility run is second among defensive backs only to starting right corner Dave Burke ... Reserve cornerback for unbeaten (5-0) 1981 freshmen, redshirted last year ... Business management major ... All-conference running back for Coach Dave McMahon at David City, Neb., Aquinas High School

where he lettered three times in football, four times in track . . . Born May 1, 1963, at David City . . . Son of Lawrence and Jean Pokorny.

RIGHT CORNERBACKS

RICKY GREENE . . . 22 . . . 5-9 . . . 175 . . . Junior Seminole. Texas



Switched from left to right cornerback during spring practice and moved up to No. 2 spot behind returning starter Dave Burke . . . Huskers' fastest defensive back with a 4.58-second electronic timing at 40 yards (.01 ahead of safety Bret Clark), his 34-inch vertical jump equals best among defensive backs . . . Recruited as I-back in 1980. rushed 10 times for 82 yards, one touchdown as reserve for unbeaten freshmen that season . . . Redshirted in 1981, switched to cornerback in spring of 1982, was non-lettered reserve last

year...All-district, All-South Plains at Seminole High School where he earned 14 letters in four different sports...Played in Texas high school all-star football game... Elementary education major... Born Aug. 25, 1961...Son of Lesley and Frances Greene...Full name is Roy Ricky Greene.

BRYAN SIEBLER . . . 19 . . . 6-0 . . . 185 . . . Sophomore . . . Fremont, Neb.



Recruited as wingback last year, Siebler made switch to cornerback in spring and after good progress, could press for playing time this fall . . . Enters fall camp listed No. 3 at right cornerback behind returning starter Dave Burke, junior Ricky Greene . . . Led last year's 5-0 freshman team in receiving with four catches for 81 yards, one TD; rushed 15 times for 91 yards (6.1 average), two TDs, returned three punts 53 yards, two kickoffs 30 yards . . . Engineering major . . . All-conference, all-state, All-Big Eight area for Coach

Jerry Gdowski at Fremont High School where he gained 1,794 yards rushing, 1,113 receiving, scored 24 touchdowns in three years . . . Also lettered three times in track, twice in basketball, was member of National Honor Society, carried perfect 4.0 grade-point average all through high school . . . Born April 10, 1964, at Fremont . . . Son of Alvin and Mary Siebler . . . Name pronounced see-bler.

MONSTERS

MIKE McCASHLAND . . . 22 . . . 6-1 . . . 195 . . . Junior . . . Lincoln, Neb. . . . 1L



After lettering as reserve in 1982 behind seniors Kris Van Norman, Tim Holbrook, McCashland moves into the starting lineup in 1983 following solid spring . . . In on eight tackles last year, seven unassisted . . . In Huskers' all-junior starting secondary, he's only one with no starting experience . . . One of Nebraska' faster defensive backs with 4.71-second electronic timing for 40 yards . . . Walked on at NU in 1980, started at monster for that season's 5-0 freshmen, redshirted in 1981 . . . Criminal Justice major . . . Prep

standout for Coach Lee Zentic at Lincoln East High School . . . Born June 15, 1961 . . . Son of Dick and Pat McCashland . . . Father lettered three times as fullback, center for Huskers from 1956-58.

WADE PRAEUNER . . . 22 . . . 5-11 . . . 200 . . . Senior . . . Battle Creek, Neb. . . . 2L



Senior made switch to monster in spring after lettering last two years as part-time starter and alternate at defensive end ... Still has some rough edges to smooth out, but should give Huskers excellent depth and could press for starting job ... Started first three games last year at left defensive end before giving way to Bill Weber, finished season with 24 total tackles (including 19 unassisted, three for losses of seven yards), recovered fumble in Iowa end zone for touchdown in Huskers' 42-7 opening win over

Hawkeyes . . . Had one unassisted tackle in 21-20 Orange Bowl win over Lousiana State . . . Also began 1981 season as starter at left end, but gave way to first Dave Rider, then Tony Felici, finished year with eight total tackles, all unassisted, one a quarterback sack for seven-yard loss . . . Walked on in 1979, played running back and defensive back for freshman team that year, redshirted in 1980 while moving to defensive end and building himself up physically . . . One of Huskers' strongest defensive backs with marks of 345 pounds bench pressing and 790 pounds on hip sled, also has respectable speed (4.74 seconds for 40 yards) and 32½-inch vertical jump . . . Agriculture major . . . All-conference, honorable-mention all-state for Coach Robert Schnitzler at Battle Creek High School where he was also fine basket-ball player, state track meet qualifier in long, triple jumps, 880-yard relay . . . Born June 29, 1961 . . . Son of Howard and Phyllis Praeuner . . . Married last June 25 to the former Natalie Reynolds of Miami, Fla., whom he met on the 1982 Orange Bowl trip . . . Name pronounced pry-ner.

Year	UT	AT	TT	For Losses	Sacks	FR	PI	PBU
1981	8	0	8	0/0	1/8	0	0	0
1982	19	5	24	3/7	0/0	1	0	0
Totals	27	5	32	3/7	1/8	1	0	O

DAN CASTERLINE . . . 19 . . . 5-10 . . . 205 . . . Sophomore . . . Evergreen, Colo.

Potentially outstanding player for future, Casterline enters sophomore year as Huskers' No. 3 monster behind lettermen Mike McCashland, Wade Praeuner . . . Easily Nebraska's strongest defensive back with 375-pound bench press, has 33-inch vertical jump plus respectable speed at 4.87 seconds for 40 yards . . . Recruited as fullback-defensive back last year, started at monster for 5-0 freshman team, led squad in interceptions with two for 52 yards . . . Health, physical education, recreation studies major . . All-American, two-time all-stater for Coach Bob Beaty at Evergreen High School, played both fullback, linebacker . . . Jefferson County (Denver area) back-of-year . . . Born Jan. 9, 1964, at Denver . . . Son of Paul and Joanne Casterline.



SAFETIES

JOE NAPODANO . . . 19 . . . 5-10 . . . 155 . . . Sophomore . . . Transfer, Pa.



Walkon from Transfer, Pa., was one of spring's success stories, put together four solid weeks in spring and emerged as alternate safety behind returning starter Bret Clark . . . One of Huskers' smallest defenders, he's also one of fastest and quickest with 4.71-second 40-yard time, 5.97-second timing in Husker agility drill, 32-inch vertical jump . . . Reserve safety for 1981 freshman team, redshirted in 1982, then came on strong last spring . . English major . . . Played split back and safety for Coach Frank Amato at Reynolds

High School in Greenville, Pa.... Hobby is collecting boas... Born Dec. 26, 1963, at Youngstown, Ohio... Son of Sam and Ella Jane Napodano... Full name is John Joseph Napodano.

DAN THAYER . . . 19 . . . 6-2 . . . 185 . . . Sophomore Grand Island, Neb. 29



Former walkon enters fall camp listed as Huskers' third safety behind starter Bret Clark, redshirt sophomore Joe Napodano . . . Could press for playing time . . . Alternate safety on last year's 5-0 freshman team . . . Business major . . . All-city, all-conference as halfback, cornerback for Coach Ken Fischer at Grand Island High School . . . Born Nov. 25, 1963, at Grand Island . . . Son of Ernie and Janice Thayer.

PUNTERS

DAN WINGARD . . . 19 . . . 6-1 . . . 200 . . . Sophomore . . . Omaha, Neb. 47



Redshirted in 1982, Wingard emerged from spring practice this year as the Huskers' No. 1 punter, but figures to face stiff challenge from junior college transfer Scott Livingston in fall camp... Had good spring, averaged solid 42.5 yards on four punts (long of 57 yards) in Spring Game... Name pronounced wing-erd... Punted for unbeaten 1981 (5-0) freshman team, averaged 39.0 yards on 13 punts, with a long punt of 70 yards, also saw some time at split end, caught one pass for seven yards... Broadcast journal-

ism major... All-metro and all-state for Coach Dan Young (now Husker freshman coach) at Omaha Westside High School, was named Omaha area B'nai B'rith athlete-of-year as senior... Also lettered twice in basketball, three times in track... Born Oct. 13, 1963, at Cleveland, Ohio.

SCOTT LIVINGSTON . . . 21 . . . 6-2 . . . 200 . . . Junior . . . Lakewood, Calif.

Transfer from Cerritos Junior College in Norwalk, Calif., figures to have good chance to be Huskers' No. 1 punter in 1983 . . . For Coach Frank Mazzotta at Cerritos last year, set school records for best punting average (42.0 yards), longest punt (76), most punts in a season (71) . . . All-league, all-state, honorable mention All-American, team most-valuable player on 3-7 squad . . . All-league, all-city punter for Coach John T. Ford at Lakewood High School, turned down scholarship offer from Southern California to attend Cerritos . . . Born June 1, 1962, at Long Beach, Calif. . . . Son of Max and Claudine Livingston.

TOM DEMMEL . , 19 . . . 6-2 . . . 195 . . . Sophomore . . . Omaha, Neb.

One of three prospects, along with redshirt sophomore Dan Wingard and junior college transfer Scott Livingston, who figures to have a chance to be the Husker punter this fall . . . Walked on last fall and averaged 38.6 yards on 21 punts for the 5-0 freshman team . . . Punt twice in 1983 Spring Game, averaged 33.0 yards . . . Lettered twice as punter, kicker, tight end for Coach Larry Jacobson at Omaha Burke High School . . . Born March 3, 1964, at Minneapolis, Minn. . . . Son of Lester and Emily Demmel.

KICKERS

DAVE SCHNEIDER . . . 20 . . . 5-7 . . . 175 . . . Sophomore . . . Plattsmouth, Neb.

Emerged from spring practice battle as Huskers' top placekicker, but still must establish himself over Mark Hagerman, Dale Klein this fall . . . Walked on at NU in 1981, made 12 of 15 extra-point kicks, two of three field goal attempts for 18 points . . . Redshirted in 1982 . . . In Spring Game, recorded contest's only field goal (30 yards), successful on his only PAT . . . Prepped at Plattsmouth High School . . . Born Dec. 9, 1962 . . . Son of Ron and Jan Schneider,



MARK HAGERMAN . . . 22 . . . 5-10 . . . 190 . . . Senior

9



Senior figures in three-way battle to replace departed Kevin Seibel . . . Emerged from spring practice listed No. 2 behind sophomore Gary Schneider, ahead of Dale Klein . . . Backup for Seibel last year, was one-of-three on PATs . . . Two-of-three on PATs in Spring Game, including one blocked kick . . . Walked on in 1979, made 11 of 13 PATs, one of two field goal attempts for 14 points for freshman team . . . Redshirted in 1980, was non-lettered reserve in 1981, 1982 . . . Health, physical education, recreation stu-

dies major . . . All-state as kicker, quarterback for Coach Rich Rethwisch at Ainsworth High School . . . Two-time all-conference basketball player, state qualifier twice in track in 800-meter run . . . Born March 13, 1961, at Ainsworth . . . Son of Richard and Venita Hagerman . . . Married last June 4 to the former Renee Lindahl.

DALE KLEIN . . . 19 . . . 6-1 . . . 180 . . . Sophmore Seward, Neb.

After fine year with freshman team in 1982, Klein figures in three-way battle with Dave Schneider, Mark Hagerman to replace Kevin Seibel as Huskers' placekicker... Set NU frosh records for most PATs with no misses last year (20, old mark was 11 by King Block in 1973), most field goals made (6, in eight attempts; old record was by Dean Sukup in 1975. Tim Bergkamp in 1976). led team in scoring with 38 points... Longest FG made was 42 yards vs. Morningside... Two-of-two on PATs in 1983 Spring Game... Engineering major... All conference, honorable-mention all-state for Coach Bob Starr at Seward High School where he handled all kicking chores, played split end, defensive back... born Dec. 7, 1963, in Lincoln... Son of Ken and Angie Klein.



1983 NEBRASKA DEPTH CHART

(Pre-Fall Camp)

OFFENSE

- SE 7 Ricky Simmons**, 88 Scott Kimball*, 42 Scott Schoettger*, 91 ROD YATES
- LT 66 John Sherlock*, 73 Mark Behning*, 74 Stan Parker (freshman)
- LG 58 Harry Grimminger*, 53 Anthony Thomas*, 70 BRIAN BLANKENSHIP
- C 57 Mark Traynowicz*, 54 Brad Muehling*
- RG 71 Dean Steinkuhler**, 67 GREG ORTON, 69 KEVIN McCORMICK
- RT 72 Scott Raridon**, 65 TIM ROTH, 77 TOM MORROW
- TE 83 Monte Engebritson**, 94 BRIAN HIEMER, 80 TODD FRAIN, 92 DON BOURN
- QB 12 Turner Gill**, 8 Nate Mason**, 15 Craig Sundberg*
- FB 25 Mark Schellen*, 26 TOM RATHMAN, 32 Tim Brungardt**, 36 Scott Porter
- IB 30 Mike Rozier**, 28 Jeff Smith*, 21 PAUL MILES, 22 DOUG DuBOSE
- WB 27 Irving Fryar**, 17 Shane Swanson*, 39 Jim Thompson*, 23 ROGER LINDSTROM

DEFENSE

- LE 86 Dave Ridder**, 87 BILL WEBER**, 93 GREGG REEVES
- LT 61 Mike Keeler*, 63 Doug Herrmann**, 78 MIKE ZIERKE
- MG 64 Mike Tranmer*, 52 Ken Graeber*, 99 KEN SHEAD
- RT 75 Rob Stuckey*, 96 JIM SKOW, 76 CHRIS SPACHMAN
- RE 90 Scott Strasburger*, 81 Brad Smith, 89 SCOTT TUCKER
- SLB 51 Mark Daum*, 34 TODD PROFFITT, 46 CHAD DAFFER
- WLB 44 Mike Knox**, 40 DAN McCOY, 43 TONY HOLLOWAY
- LCB 11 Neil Harris*, 6 TODD FISHER, 18 BRIAN POKORNY
- RCB 33 Dave Burke*, 5 Ricky Greene, 19 BRYAN SIEBLER
- M 2 Mike McCashland*, 85 Wade Praeuner**, 24 DAN CASTERLINE
- S 10 Bret Clark*, 3 JOE NAPODANO, 29 DAN THAYER

KICKERS

- P 47 Dan Wingard, 48 Scott Livingston, TOM DEMMEL
- K 1 DAVE SCHNEIDER, 9 Mark Hagerman, DALE KLEIN

*Letters earned.

Returning starters in boldface.

Sophomores are capitalized.



1983 NEBRASKA EXPERIENCE CHART

RETURNING LETTERMEN (37)

(Letters, 1982 Status in Parentheses)

OFFENSE (22)—(Five Starters)

SE—Ricky Simmons (2, alternate), Scott Kimball* (1, reserve), Scott Schoettger (1, reserve)

LT—John Sherlock (1, alternate), Mark Behning (1, reserve)

LG-Harry Grimminger (1, alternate), Anthony Thomas (1, reserve)

C-Mark Traynowicz (1, alternate tackle), Brad Muehling (1, reserve)

RG—Dean Steinkuhler, (2. starter)

RT—Scott Raridon (2 alternate)

TE-Monte Engebritson (2, reserve)

QB—Turner Gill (2, starter), Nate Mason (2, reserve), Craig Sundberg (1, reserve)

FB-Mark Schellen (1, starter), Tim Brungardt (2, reserve)

IB—Mike Rozier (2, starter), Jeff Smith (1, alternate)

WB—Irving Fryar (2, starter), Shane Swanson (1, alternate), Jim Thompson (1, reserve)

DEFENSE (15)—(Four starters)

LE—Dave Ridder (2, alternate), Bill Weber** (2, starter)

LT-Mike Keeler (1, medical hardship), Doug Herrmann (2, alternate)

MG-Mike Tranmer (1, reserve), Ken Graeber (1, alternate)

RT-Rob Stuckey (1, starter)

RE-Scott Strasburger (1, starter)

SLB-Mark Daum (1, reserve)

WLB—Mike Knox (2, alternate)

LCB-Neil Harris (1, alternate)

RCB-Dave Burke (1, starter)

M—Mike McCashland (1, reserve), Wade Praeuner (2, alternate defensive end)

S—Bret Clark (1, starter)

KICKERS (0)



1982 NEBRASKA LETTERMEN LOST

LETTERMEN LOST-28

(Letters, 1982 status in Parenthesis)

OFFENSE (15)-(Six Starters)

SE-Todd Brown (4, starter)

LT-Randy Theiss (3, starter)

LG-Mike Mandelko (3, starter), Kurt Glahar (2, alternate)

C-Dave Rimington (4, starter), Brad Johnson (2, alternate)

RG-None

RT-Jeff Kwapick (3, starter)

TE-Jamie Williams (4, starter), Mitch Krenk (2, alternate), Dan Hill (1, reserve)

QB-Bruce Mathison (1, alternate)

FB—Doug Wilkening, (2. alternate), Mark Moravec (3. reserve)

IB—Roger Craig (3, alterate)

WB-Tom Vergith (2 reserve)

DEFENSE (11)—(Seven Starters)

LE-None

LT-Toby Williams (3, starter), Tom Gdowski (3, alternate)

MG-Jeff Merrell (3, starter)

RT-None

RE-Tony Felici (3, starter)

SLB—Steve Damkroger (4, starter), Brent Evans (3, alternate)

WLB-Steve McWhirter (4, starter)

LCB-Allen Lyday (2, starter)

RDB-None

M—Kris Van Norman (3, starter), Tim Holbrook (2, alternate)

S-Pat Larsen (2, alternate)

KICKERS (2)—(Two Starters)

P-Grant Campbell (2, starter)

K-Kevin Seibel (4, starter)



FRESHMAN THUMBNAIL SKETCHES

TOM BANDERAS . . . Tight end . . . 6-3 . . . 240 . . . Oak Grove, Mo.

Multi-talented all-state selection for two years at Oak Grove High School under Coach Wayne McGinnis . . . As a junior, Banderas was selected as an all-state kicker and as a senior as both a tight end and kicker . . . Hit 84 of 86 PATs in high school . . . As tight end, he had 64 career catches for nearly 1,500 yards . . . Also scored 15 TDs to total 192 points in three seasons . . . All-conference in basketball and a state finalist three years in the shot put and two years in the discus . . . Will major in business . . . Name is pronounced Ban-dare-es . . . Born June 6, 1965 . . . Father: Daniel Banderas Jr.

CLETE BLAKEMAN . . . Quaterback . . . 6-2 . . . 180 . . . Norfolk, Neb.

All-state selection who earned eight letters in high school, Blakeman led the Panthers to the state Class A playoffs as a senior . . . Passed for over 1,100 yards while hitting 58 percent of his passes and rushing for another 256 yards during Norfolk's playoff drive . . . Also a basketball and track standout . . . Will major in business administration . . . Born June 23, 1964 . . . Parents: Glen and Marlene Blakeman.

GENE CHEALEY . . . Defensive back . . . 5-11 . . . 170 . . . Orlando, Fla.

Teammate of Husker quarterback recruit McCathorn Clayton, Chealey will be given a trial at defensive back . . . Intercepted eight passes as a senior at Jones High School for Coach Reginald Beverly . . . Also played split end and tailback, and returned kicks during his career.

McCATHORN CLAYTON . . . Quaterback . . . 6-0 . . . 190 . . . Orlando, Fla.

All-state as a junior, Clayton missed half of his senior season due to injury, but still brings impressive credentials to Nebraska . . . Passed for over 1,200 yards and rushed for another 500 as a junior at Orlando Jones High School . . . Also a standout in track, Clayton has been timed at 9.7 for the 100-yard dash and 21.7 in the 200 . . . Covers the 40 in 4.4 seconds, bench presses 350 pounds . . . Spent this summer working at Disney World . . . Undeclared major . . . Born May 24, 1964.

SHANNON DAVIDSON . . . Defensive end . . . 6-4 . . . 220 . . . Kansas City, Mo.

As a defensive end at Kansas City's Park Hill High School, Davidson was a second-team all-state selection as well as all-metro and all-district as both a junior and senior . . . Also saw action at fullback during his career . . . Will major in broadcasting at Nebraska . . . Enjoys playing the guitar in his spare time . . . Born Sept. 22, 1964.

STEVE FORCH . . . Linebacker . . . 6-2 . . . 205 . . . Lincoln, Neb.

Super-State choice as a senior at Lincoln East High School, Forch will play linebacker for the Huskers . . . As a senior, Forch piled up 120 tackles . . . Also played offensive guard during his career . . . Father (Paul) is the head basketball coach at East . . . Also a fine track athlete, Forch threw the shot and discus . . . Coached in high school by former Husker Lee Zentic . . . Undeclared major Born Dec. 29, 1964.

HENDLEY HAWKINS . . . Defensive back . . . 5-11 . . . 175 . . . Los Angeles, Calif. Versatile athlete who earned all-city honors in both football, basketball during his career at Los Angeles' Crenshaw High School . . . Even though he was a quarterback in high school, Hawkins will concentrate on defensive back at Nebraska . . . Won all-league honors in both football and baseball for three years . . . Hit .590 last season as a shortstop . . . Undeclared major . . . Born Jan. 3, 1965 . . . Mother: Lucy Hawkins.

MICAH HEIBEL . . . Linebacker . . . 6-2 . . . 200 . . . Lincoln, Neb.

Parade All-American and defensive player-of-the-year by the Lincoln Journal-Star, Heibel was a three sport star at Lincoln Pius X . . . Also a fine student, was a member of the National Honor Society and a delegate to the Cornhusker Boys State . . . Will enroll in Teachers College at Nebraska . . . Cousin, Marv Mueller, was a Husker letterman from 1965-67 as a defensive back, and still holds the career record for passes broken up (19) . . . Born Sept. 1, 1965 . . . Parents: Daniel and Marjorie Heibel.

SCOTT HILL . . . Wingback/defensive back . . . 6-0 . . . 190 . . . Omaha, Neb.

Will join his high school coach (Dan Young) and quarterback teammate (Jeff Taylor) on the 1983 freshman squad . . . At Omaha Westside, Hill was an all-state selection for the two-time Class A state champion Warriors who finished 1982 ranked in the top 20 in the nation by *USA Today* . . . Earned all-metro honors for three consecutive seasons . . . Played split end in high school but will be tried at wingback at NU . . . Also a fine baseball player . . . Undeclared major . . . Born Jan. 4, 1965 . . . Parents: Jim and Caren Hill.

NOVELL JACKSON . . . I-back . . . 6-1 . . . 190 . . . Havre de Grace, Md.

Two-time All-America running back at Havre de Grace High School, Jackson rushed for over 3,000 yards, scored 36 touchdowns in his high school career . . . As junior, Jackson rushed for 1,865 yards, including four 200-yard games while scoring 25 TDs and 172 points . . . Lettered four years in football and three times in both basketball and track . . . Scored 34 points (five touchdowns and two two-point conversions) in one game . . . Will major in broadcasting at Nebraska . . . Born June 16, 1964 . . . Parents: Mr. and Mrs. Richard Jackson . . . Full name is Richard Neville Jackson but prefers Novell.

LEE JONES . . . Linebacker/defensive end . . . 6-0 . . . 205 . . . Omaha, Neb.

Product of Omaha's Benson High School, Jones will be used at both linebacker and defensive end at Nebraska . . . Played defensive tackle in high school , . . Earned all-state, all-metro honors after completing his senior season . . . Will enroll in Teachers College at Nebraska, majoring in Physical Education . . . Comes from a large family, Jones has two brothers and four sisters . . . Born Oct. 12, 1964 . . . Mother: Vernita Jones.

JOHN KELLEY . . . Running back. . . 6-2 . . . 190 . . . Lincoln, Neb.

After earning both All-America and academic All-America honors at Lincoln Southeast High School, Kelley becomes the latest in a long line of Southeast grads playing at Nebraska . . . Rushed for over 2,000 yards and scored 18 touchdowns, one of which was a 99-yard kickoff return . . . Fine student, Kelley graduated with a 3.68 GPA (out of a possible 4.0) . . . Also excelled in track, qualifying for the state meet in the 200-meter dash for two straight years . . . Undeclared major . . . Born Aug. 5, 1965 . . . Mother: Peggy Kelley.

BILL MACIAS . . . Offensive lineman . . . 6-5 . . . 235 . . . Huntington Beach, Calif.

Tallest of the 1983 recruits . . . Macias is ticketed for duty in the offensive line at Nebraska . . . Played under Coach Dave Thompson at Marina . . . Will major in business management . . . Likes to water ski in his spare time . . . Name is pronounced Mah-see-us . . . Born July 23, 1965 . . . Parents: Bill and Carol Macias.

JOHN McCORMICK . . . Lineman . . . 6-2 . . . 240 . . . Omaha, Neb.

Two-time all-state selection at Omaha Gross High School, McCormick will join his brother Kevin (a sophomore middle guard) as a member of the Huskers this fall . . . Selected to the Parade All-American team after his senior season . . . Also an outstanding wrestler, McCormick was the Class A runnerup as a junior and

finished third as a senior in the heavyweight class . . . Also lettered in track three times to give him a total of nine letters in high school . . . A fine student, McCormick was a member of the National Honor Society . . . Comes from a large family (3 brothers and two sisters) . . . Born Jan. 28, 1965 . . . Parents: Tom and Nancy McCormick.

MARC MUNFORD . . . Linebacker/defensive end . . . 6-3 . . . 210 . . . Littleton, Colo. Fine prep performer at Heritage High School under Coach Bob Nielson, Munford will get a look at both linebacker and defensive end with the Huskers this fall . . . Played both linebacker and fullback in high school, but will concentrate on defense at NU . . . Earned all-league, second-team all-state honors after totaling 187 tackles as a senior . . . Was born in Lincoln on Valentine's Day (Feb. 14) in 1965 . . . Father (Jim) was a standout athlete at Nebraska Wesleyan . . . Also lettered in basketball and baseball, earning all-league honors in baseball after hitting .460 as a junior . . . Will enroll in the College of Agriculture in Lincoln . . . Parents: Jim and Carol Munford.

JOHN NICHOLS . . . Offensive lineman . . . 6-3 . . . 255 . . . Littleton, Colo.

All-state selection as a senior, playing center and tackle for Coach Sherm Pruitt at Columbine High School . . . Lettered twice in both football and wrestling and three times in track . . . Enjoys skiing in his spare time . . . Will major in Pre-med and enroll in the College of Arts & Sciences . . . Born Nov. 30, 1965 . . . Parents: John and Carol Nichols.

DANNY NOONAN . . . Lineman . . . 6-4 . . . 220 . . . Lincoln, Neb.

All-state selection who led Lincoln Northeast to the Nebraska Class A championship game last fall ... Played both offensive and defensive tackle as well as nose guard for Coach Bob Els ... Undeclared major ... Born July 14, 1965 ... Parents: Gene and Donna Noonan.

KEVIN PARSONS . . . Linebacker . . . 6-4 . . . 220 . . . Springfield, Mo.

All-state, honorable-mention All-American at Glendale High School for Coach Bob Price, Parsons excelled on both sides of the ball . . . As a linebacker, he was in on 110 tackles . . . As a fullback, he rushed for over 700 yards . . . Rushed for over 2,800 yards in his career . . . Had a high game of 243 yards . . . Will concentrate on linebacker with the Huskers . . . Likes to play the banjo in his spare time . . . Will major in journalism at Nebraska . . . Born Dec. 18, 1964 . . . Parents: Norman Parsons and Judy Mears.

VON SHEPPARD . . . Wingback . . . 5-10 . . . 170 . . . St. Paul, Minn.

All-American in both football and track at Central High School, Sheppard rushed for 1,250 yards and returned kicks for another 847 as a senior for Coach Floyd Smaller . . . Ranked second in the country as a junior with a 24-9½ long jump . . . Scored 17 touchdowns last year (11 rushing, 4 kick returns, 2 receiving) . . Also earned all-state honors in basketball . . . One of five children, Shepard has two brothers and two sisters . . . Will major in business at Nebraska . . . Born Feb. 28, 1965 . . . Parents: Buford and Mary Sheppard.

RODNEY SMITH . . . Split end/defense back . . . 6-0 . . . 170 . . . Thornton, Colo.

All-state as a junior, Smith missed half of his senior season due to injury . . . As a junior, Smith returned four kicks for touchdowns in one game (two kickoffs, two punts) and led the state in kick returns . . . Also a standout in baseball, Smith lettered in four sports in high school (football, basketball, baseball, track) . . . National Honor Society member . . . Will major in Computer Engineering . . . Born May 23, 1965 . . . Parents: Donald and Jackie Smith.

JEFF TAYLOR . . . Quarterback . . . 6-2 . . . 180 . . . Omaha, Neb.

All-state quarterback who led Omaha Westside to back-to-back Nebraska Class A state championships and a top 20 national ranking in *USA Today*. Taylor will join his high school coach (Dan Young) and his favorite receiver (Scott Hill) on the Husker frosh team this fall . . . A three-sport star in high school, Taylor earned all-metro honors in basketball, all-state accolades in baseball and football . . . Rushed for over 1,400 yards and scored 32 TDs, passed for another 1,600 and 15 TDs operating out of Westside's wishbone attack . . . Will major in resource management in the College of Agriculture . . . Born April 16, 1965 . . . Parents: Paul and Jeanette Taylor.

STEPHEN THOMAS . . . Defensive line . . . 6-4 . . . 240 . . . Denver, Colo.

Two-time all-state choice at Denver's Montebello High School . . . Bench presses 365 pounds, covers 40 yards in 4.8 seconds . . . Also an outstanding wrestler . . . Chosen by the Denver Post as the top lineman in Colorado last year . . . Born Sept. 2, 1964 . . . Undeclared major . . . Parents: James Thomas and Martha Folks.

1983 LETTER-OF-INTENT SIGNEES

Name, Position	Ht.	Wt.	Hometown/High School
Tom Banderas, TE/DL	6-4	240	Oak Grove, Mo./OGHS
Clete Blakeman, QB	6-2	175	Norfolk, Neb./NHS
Gene Chealey, DB	5-11	170	Orlando, Fla./Jones
McCathorn Clayton, QB	6-0	190	Orlando, Fla./Jones
Shannon Davidson, DE	6-4	225	Kansas City, Mo./Park Hill
Steve Forch, LB	6-2	205	Lincoln, Neb./East
Hendley Hawkins, DB/QB	5-11	175	Los Angeles, Calif./
Micah Heibel, LB	6-2	200	Lincoln, Neb./Pius X
Scott Hill, WB/DB	6-0	180	Omaha, Neb./Westside
Novell Jackson, RB	6-1	190	Havre de Grace, Md./HGHS
Lee Jones, LB/DL	6-0	205	Omaha, Neb./Benson
Jon Kelley, RB	6-2	190	Lincoln, Neb./Southeast
*Scott Livingston, K/P	6-2	195	Lakewood, Calif./LHS
Bill Macias, OL	6-6	225	Huntington Beach, Calif./Ma
John McCormick, OL/DL	6-2	240	Omaha, Neb./Gross
Marc Munford, LB/DE	6-2	205	Littleton, Colo./Heritage
John Nichols, OL	6-3	255	Littleton, Colo./Heritage
Danny Noonan, OL/DL	6-4	220	Lincoln, Neb./Northeast
Kevin Parsons, LB	6-4	220	Springfield, Mo./Glendale
Von Sheppard, WB	5-10	170	St. Paul, Minn./Central
Rodney Smith, SE/DB	6-0	170	Thornton, Colo./THS
Jeff Taylor, QB	6-2	175	Omaha, Neb./Westside
Stephen Thomas, DL	6-4	240	Denver, Colo./Montbello

^{*}Transfer from Cerritos Junior College, Norwalk, Calif.

Nebraska Regent Former All-Big Six, Rose Bowl Star

University of Nebraska Regent Edward Schwartzkopf is a former Cornhusker football star.

Eddie earned All-Big Six honors in 1940 and was a starter against Stanford in the 1941 Rose Bowl, NU's first bowl appearance. He was also named to a United Press All America Defensive Team, and is a member of the Nebraska Football Hall of Fame.

1983 UNIVERSITY OF NEBRASKA ALPHABETICAL FOOTBALL ROSTER

49 Americang, Rob 1B 6-0 2.25 415-63 Soph Bassett Nob-Rock County 73 **Behints, Mark OT 6-7 210 120-64 50ph Denoton Texas/DHS 74 **Behints, Mark OT 6-7 280 926-61 15 Denoton Texas/DHS 70 **Blankenship, Brian OG 6-0 280 926-61 15 Denoton Texas/DHS 71 **Blankenship, Brian OG 6-0 280 926-61 15 Denoton Texas/DHS 72 **Bennes David DE 6-0 280 926-63 Soph Pental, Neb-Cross-Res 8 **Denotes, Denotes, Denotes	No.	Name	Pos.	Ht.	Wt.	Birthdate	Class	Hometown/High School
Ballischt, Tom DE 6+4 210 1/2064 Soph. Blägers, Kevin M 5-11 185 9/26/61 Jr. Blägers, Kevin M 5-11 185 5/6/62 Jr. Blägers, Kevin M 5-10 190 9/26/61 Jr. Bourn, Dan TE 6-3 220 6/7/62 Soph. Bourne, David TE 6-2 220 9/26/63 Soph. Bunger, Jon TE 6-2 225 3/6/64 Soph. **Bunger, Jon DE 6-2 225 3/6/64 Soph. **Bunger, Jon Carl Mike DE 6-2 235 3/66 Soph. **Bunger, Jon CB 5-10 195 11/23/61 Soph. **Bunger, Jon CB 5-10 195 3/7/64 Soph. **Bunger, Jon CB 5-10 195 3/7/64 Soph. **Carlson, Dan M 5-10 195	49	Armstrong, Rob	LB	0-9	225	4/5/63	Soph.	Bassett, Neb./Rock County
Weakers, Kevin OT 6-7 290 9/26/61 Ir. Blankenstip, Brian OG 6-0 260 266 17. Blankenstip, Brian OG 6-0 200 47/62 Soph. Bourn, Dan TE 6-0 200 67/62 Soph. Bourn, Dan TE 6-0 200 9/26/63 Soph. **Bungard, Mike DE 6-0 200 67/62 Soph. **Bungard, Mike DE 6-0 200 9/26/63 Soph. **Bungard, Mike DE 6-1 205 3/6/64 Soph. **Bungard, Dave CB 5-10 10/26/64 Soph. **Bungard, Dave CB 5-10 160 4/7/63 Soph. **Bungard, Dave CB 5-10 160 4/7/63 Soph. **Carlson, Dave CB 5-10 160 4/7/63 Soph. **Carlson, Dave CB 5-10 160 4/7/63 <t< td=""><td></td><td>Baulisch, Tom</td><td>DE</td><td>6-4</td><td>210</td><td>1/20/64</td><td>Soph.</td><td>Gretna, Neb./GHS</td></t<>		Baulisch, Tom	DE	6-4	210	1/20/64	Soph.	Gretna, Neb./GHS
Biggers, Kevin M 5-11 185 56662 hr. Blankenship, Brian OG 6-0 260 4/763 Soph. Borer, Pat FB 5-10 190 3/23(6) 50ph. Bourn, Don TE 6-3 220 6/762 Soph. Bourn, Don TE 6-3 220 6/762 Soph. Bowen, Bob TE 6-2 225 3/6/64 Soph. Bunger, Jon DE 6-2 225 3/6/64 Soph. *Bunger, Jon DE 6-1 205 10/9/64 Soph. *Bunger, Jon DE 6-2 225 3/6/64 Soph. *Bunger, Jon DE 6-2 225 3/6/64 Soph. *Bunger, Jon DE 6-2 225 3/6/64 Soph. *Carl Steptine DE 6-2 235 3/7/64 Soph. *Carl Mile CB 5-10 19/64 Soph.	73	*Behning, Mark	OT	2-9	290	9/26/61	Jr.	Denton, Texas/DHS
Blankenship, Brian OG 6-0 260 417(63 Soph. Borer, Pat FB 5-10 199 323/61 Soph. Bourne, David DE 6-0 220 677(62 Soph. Bourne, David DE 6-1 225 3/6/64 Soph. Bowen, Bob TE 6-1 225 3/6/64 Soph. Soph. Soph. Brungardt, Mike DE 6-1 205 109/64 Soph. Soph. Soph. DE 5-11 210 9/8/61 Soph. Soph. Soph. Soph. Soph. Soph. Soph. Carl, Mike CB 5-10 195 11/23/61 Ir. Carl, Mike CB 5-10 195 11/23/61 Ir. Carl, Mike CB 5-10 160 4/1/63 Soph. Carkwight, Charlie CB 5-10 160 10/22/62 Soph. Cartwright, Charlie CB 5-10 205 10/22/62 Soph. Cartwright, Charlie CB 5-10 205 10/22/62 Soph. Cartwright, Charlie CB 5-10 205 10/22/62 Soph. Casterline, Dan M 5-10 205 10/22/62 Soph. Casterline, Dan M 5-10 205 10/22/62 Soph. Casterline, Dan M 5-10 205 10/22/62 Soph. Dietz, Dave TE 6-1 215 21/27/63 Soph. Dietz, Dave TE 6-1 225 21/26/62 Soph. Dietz, Dave TE 6-1 225 21/26/62 Soph. Dietz, Dave TE 6-1 225 21/26/62 Soph. CB CB CB CB CB CB CB CB	13	Biggers, Kevin	M	5-11	185	5/6/62	lr.	Los Angeles, Calif./Serra
Borer, Pat FB 5-10 190 3/23/61 Soph. Bourn, David DE 6-3 220 6/7/62 Soph. Bourne, David DE 6-2 225 3/6/64 Soph. Bowen, Bob TE 6-2 225 3/6/64 Soph. Bungardt, Mike DE 6-1 205 10/9/64 Soph. **Bungardt, Mike DB 6-2 225 3/6/61 Soph. **Bungardt, Mike CB 5-10 196 4/1/63 Soph. *Bunger, On DB 6-2 225 3/6/61 Soph. Carlson, Dave CB 5-10 160 4/1/63 Soph. Carlson, Dan OG 6-0 220 10/22/62 Soph. Carlson, Dan CB 5-10 185 3/10/64 Soph. Carlson, Dan CB 6-0 220 10/22/62 Soph. Cooper, Mark LB 6-0 220 12/4/61	20	Blankenship, Brian	90	0-9	260	4/7/63	Soph.	Omaha, Neb./Gross
Bourn, Don TE 6-3 2.00 6/7/62 Soph. Bourne, David TE 6-0 200 9/28/63 Soph. Bownen, Bob TE 6-1 2.05 3/6/64 Soph. **Brungardt, Mike DE 6-1 2.05 10/9/64 Soph. **Brungardt, Tim DE 6-2 2.05 3/26/63 Soph. **Brungardt, Tim DE 6-1 2.05 10/9/64 Soph. **Brungardt, Tim DE 6-2 2.05 3/6/64 Soph. **Burke, Dave CB 6-1 195 11/23/61 Soph. Carl, Jan OG 6-0 10/22/62 Soph. Carl, Son, Dan OG 6-1 2.05 11/23/61 Soph. Carl, Son, Dan OG 6-2 2.05 11/23/61 Soph. *Clark, Bret C 6-1 2.05 11/64 Soph. *Clark, Bret C 6-1 2.15 12/24/61	41	Borer, Pat	FB	5-10	190	3/23/61	Soph.	Falls City, Neb./Lincoln, Neb., HS
Bowner, David DE 6+0 200 9/28/63 Soph. Bowner, Bubb TE 6-2 225 36/64 Soph. **Brungardt, Tim FB 6-1 205 109/64 Soph. **Brungardt, Tim FB 6-1 205 36/64 Soph. *Bunger, Jon DE 6-2 235 37/63 Soph. *Bunger, Jon CB 5-10 195 11/23/61 Jr. Carl, Mike CB 5-10 195 11/23/61 Jr. Carlson, Dan CB 5-10 195 11/23/61 Jr. Carlson, Dan CG 6-0 220 22/24/61 Jr. Carlson, Dan CG 6-1 215 22/461 Jr. Casterline, Dan M 5-10 126 50ph. Jr. Casterline, Dan M 5-10 126 50ph. Jr. Colark, Bert S 6-2 20 1/2/64 Soph. </td <td>92</td> <td>Bourn, Don</td> <td>TE</td> <td>6-3</td> <td>220</td> <td>6/7/62</td> <td>Soph.</td> <td>Ponca, Neb./PHS</td>	92	Bourn, Don	TE	6-3	220	6/7/62	Soph.	Ponca, Neb./PHS
Bowen, Bob TE 6-2 225 3/6/64 Soph. **Pumgardt, Mike DE 6-1 205 10/9/64 Soph. **Bumgardt, Mike DE 6-1 205 10/9/64 Soph. *Bumgardt, Tim DE 6-2 235 3/7/63 Soph. *Bumgardt, Tim DE 6-2 235 3/7/63 Soph. *Carlson, Dan OG 6-0 220 10/22/62 Soph. Carlson, Dan OG 6-0 220 10/22/63 Soph. Carlson, Dan OG 6-0 220 10/22/63 Soph. Carlson, Dan C 6-1 220 10/22/63 Soph. Carlson, Dan C 6-1 215 12/2/64 Soph. Cooper, Mark LB 6-2 200 2/24/61 Ir. Datumel, Tom D 6-3 236 2/26/62 Ir. Datumel, Tom D 6-3 236 3/3/64		Bourne, David	DE	0-9	200	9/28/63	Soph.	Lincoln, Neb./Southeast
**Brungardt, Mike DE 6-1 205 109964 Soph. **Brungardt, Tim FB 5-11 210 99861 Sr. *Bungert, Inn FB 6-12 235 37/68 Soph. Carl, Mike CB 6-10 195 11/23/61 Jr. Carl, Mike CB 6-10 10/22/62 Soph. Carlson, Dan OG 6-10 10/22/62 Soph. Castelline, Dan M 5-10 205 11/9/64 Soph. Castelline, Dan M 5-10 205 19/64 Soph. Castelline, Dan M 5-10 205 19/64 Soph. Cooper, Mark C C 6-1 215 12/27/63 Soph. Daffer, Chad LB 6-2 205 21/9/64 Soph. Daffer, Chad LB 6-3 215 21/9/64 Soph. Dear, Daum, Mark LB 6-3 195 33/64 Soph. Ditter, Jim OG 6-3 225 91/26/3 Soph. Ditter, Jim G-3 6-1 225 91/26/3 Soph. TE 6-1 225 91/26/3 Soph. Ditter, Jim G-4 225 91/26/3 Soph. **Engebritson, Monte TE 6-1 225 91/36/3 Soph. Fisher, Todd CB 6-0 195 81/36/2 Soph. Fisher, Todd CB 6-0 195 81/36/2 Soph. Fisher, Todd CB 6-0 196 81/36/2 Soph. **Carlson, Pernell QB 6-0 195 81/36/2 Soph. **Gatson, Pernell QB 6-0 196 81/36/2 Sr. **Graeber, Ken MG 6-2 250 10/30/61 Jr. Gatson, Pernell QB 6-0 196 81/36/2 Sr. **Graeber, Ken MG 6-2 250 11/31/62 Sr. Greene, Ricky GG 6-3 21/3 11/31/62 Sr. **Graeber, Ken MG 6-2 250 11/31/62 Jr. Greene, Ricky GG 6-3 21/3 11/31/61 Jr. **Graeber, Mary GG 6-3 21/3 11/31/61 Jr. **Graeber, Mark Mark K 5-10 190 31/31/31/31/31/31/31/31/31/31/31/31/31/3		Bowen, Bob	TE	6-2	225	3/6/64	Soph.	Omaha, Neb./Westside
**Brungardt, Tim FB 5-11 210 9/8/61 Sr. **Bungardt, Tim FB 5-11 210 9/8/61 Sr. *Bungardt, Dave CB 5-10 195 11/23/61 Jr. Carlson, Dave CB 5-10 160 4/1/63 Soph. Carlson, Dan OG 6-0 220 1/22/62 Soph. Cartson, Dan OG 6-1 220 1/22/62 Soph. Casterline, Dan M 5-10 185 5/10/64 Soph. Casterline, Dan M 5-10 205 1/9/64 Soph. Cooper, Mark C 6-1 12/27/63 Soph. Cooper, Mark LB 6-0 215 22/4/61 Jr. Daum, Mark LB 6-2 135 2/24/61 Jr. Daum, Mark LB 6-3 12/27/63 Soph. Dietz, Dave TE 6-1 225 9/25/62 Jr. Dietz, Dave TE 6-1 225 9/25/62 Soph. Dietz, Dave TE 6-1 225 9/25/62 Soph. Dietz, Dave TE 6-1 225 Soph. TE 6-1 225 9/25/62 Soph. TE 6-1 220 9/25/62 Soph. TE 6-1 220 9/25/62 Soph. TE 6-1 220 8/28/62 Soph. TE 6-1 1/3/64 Soph. TE 6-2 215 1/3/64 Soph. TE 6-1 220 8/28/62 Soph. TE 6-2 250 10/30/61 Jr. TE 6-2 250 10/30/61 Jr. TE 6-2 250 10/30/61 Jr. TE 6-2 250 11/11/62 Soph. TE 6-2 250 10/30/61 Jr. TE 6-2 250 10/30/61 Jr. TE 6-2 250 11/31/62 Soph. TE 6-2 250 11/31/62 Jr. TE 6-3 250 11/31/62 Soph. TE 6-4 250 11/31/62 Soph. TE 6-5 250 11/31/62 Jr. TE 6-5 250 11/		Brungardt, Mike	DE	6-1	205	10/9/64	Soph.	Norfolk, Neb./Catholic
* Bunger, Jon DE 6-2 235 37/63 Soph. * Burke, Dave CB 5-10 195 11/23/61 jr. Carl, Mike CB 5-10 195 11/23/61 jr. Carlson, Dan OG 6-0 220 10/22/62 Soph. Carlson, Dan CB 5-10 185 5/10/64 Soph. * Clark, Bret S 6-2 200 12/24/61 Soph. Cooper, Mark C 6-1 215 12/27/63 Soph. Datine, Chad LB 6-0 215 12/27/63 Soph. Datine, Chad LB 6-3 220 12/24/61 Jr. Datine, Chad LB 6-3 220 12/24/61 Jr. Datine, Chad LB 6-3 220 12/24/61 Jr. Diltuer, Dave TE 6-3 226 12/26/62 Jr. Diltuer, Dave TE 6-1 225 9/26/62 <t< td=""><td>32</td><td>**Brungardt, Tim</td><td>FB</td><td>5-11</td><td>210</td><td>9/8/61</td><td>Sr.</td><td>Norfolk, Neb./Catholic</td></t<>	32	**Brungardt, Tim	FB	5-11	210	9/8/61	Sr.	Norfolk, Neb./Catholic
*Burke CB 5-10 195 11/23/61 Jr. Carl, Mike CB 5-10 160 44763 Soph. Carlson, Dan CG 6-0 220 10/22/62 Soph. Carstelline, Dan M 5-10 185 5/10/64 Soph. *Cartx, Bret C 6-1 215 19/64 Soph. *Cooper, Mark C 6-1 215 19/64 Soph. Daffer, Chad LB 6-0 215 19/64 Soph. Daffer, Chad LB 6-1 215 12/27/64 Soph. Daffer, Chad LB 6-2 20 2/24/61 Ir. Daffer, Chad LB 6-3 215 2/26/62 Soph. Daffer, Chad LB 6-3 23 2/26/62 Soph. Daffer, Chad LB 6-4 225 9/26/62 Soph. Ditter, Dave TE 6-1 225 9/26/62 Soph.	1	Bunger, Jon	DE	6-2	235	3/7/63	Soph.	Hildreth, Neb./HHS
Carlson, Dan CB 5-10 160 47163 Soph. Carlson, Dan OG 6-0 220 10/2262 Soph. Carlwright, Charlie CB 5-10 185 5/1064 Soph. *Clark Bret S 6-2 205 1/9/64 Soph. *Coper, Mark C 6-1 215 1/2/461 Ir. *Daum, Mark LB 6-0 215 2/2461 Ir. *Daum, Mark P 6-2 236 2/2662 Ir. *Daumel, Tom P 6-2 29 2/2662 Ir. Ditter, Dave TE 6-1 225 9/2662 Soph. ***Engebritson, Monte TE 6-1 225 9/2862 Soph. </td <td>n</td> <td>*Burke, Dave</td> <td>CB</td> <td>5-10</td> <td>195</td> <td>11/23/61</td> <td>1.</td> <td>Lavton, Utah/LHS</td>	n	*Burke, Dave	CB	5-10	195	11/23/61	1.	Lavton, Utah/LHS
Cartson, Dan OG 6+0 220 10/22/62 Soph. Casterline, Dan M 5-10 185 5/10/64 Soph. Casterline, Dan M 5-10 226 19/64 Soph. Cooper, Mark C 6-1 215 12/27/63 Soph. Datifier, Chad LB 6-0 215 12/27/63 Soph. Datifier, Chad LB 6-0 215 2/24/64 Ir. Datifier, Chad LB 6-0 215 2/24/64 Ir. Datifier, Chad LB 6-0 215 2/24/64 Ir. Datifier, Chad LB 6-0 215 2/24/64 Soph. District Dave TE 6-1 220 2/26/64 Soph. District Dave TE 6-1 225 9/26/62 Soph. District Dave TE 6-1 225 9/26/62 Soph. **Engebritson, Monte TE 6-1 220 9/		Carl, Mike	CB	5-10	160	4/1/63	Soph.	Gretna, Neb./GHS
Cartwright, Charlie CB 5-10 185 5/10/64 Soph. Casterline, Dan S 6-10 205 1/9/64 Soph. Cooper, Mark C 6-1 215 12/27/63 Soph. Daffer, Chad LB 6-0 215 12/27/63 Soph. Daffer, Chad LB 6-3 215 12/27/64 Soph. Dammel, Tom P 6-2 195 3/3/64 Soph. Demmel, Tom P 6-2 195 3/3/64 Soph. Dilex, Dave TE 6-1 225 9/2/62 Jr. Dilex, Dave TE 6-1 225 9/2/62 Soph. Dilex, Dave TE 6-1 225 9/2/62 Soph. Dilex, Dave TE 6-1 225 9/2/62 Soph. Subses, Doug IB 6-0 225 1/3/64 Soph. **Engebritson, Monte TE 6-1 225 9/3/64 Soph. Fisher, Todd CB 6-2 135 9/3/64 Soph. Fisher, Todd CB 6-2 135 9/3/64 Soph. **Garaber, Ken MG 6-2 215 1/3/1/62 Soph. **Garaber, Ken MG 6-2 215 1/3/1/62 Soph. Greene, Ricky CG 6-3 250 1/3/1/62 Soph. Greene, Ricky CG 6-3 1/3/1/1/62 Soph. Greene, Ricky CG 6-3 1/3/1/1/1/62 Soph. Greene, Ricky CG 6-3 1/3/1/1/1/1/1/1/1/1/1/1/1/1/1/1/1/1/1/		Carlson, Dan	90	0-9	220	10/22/62	Soph.	Omaha. Neh /Bunke
Casterline, Dan M 5-10 205 1/9/64 Soph. Cooper, Mark C 6-2 200 12/24/61 Fr. Cooper, Mark LB 6-0 215 12/27/63 Soph. Daum, Mark LB 6-1 215 2/7/64 Soph. Demmel, Tom P 6-2 195 2/26/62 Jr. Demmel, Tom TE 6-1 225 9/26/62 Soph. Distz, Dave TE 6-1 225 9/26/62 Soph. Distz, Dave TE 6-1 225 9/26/62 Soph. Distz, Dave TE 6-1 225 9/26/62 Soph. Divis, Greg B 6-0 235 9/5/63 Jr. Divis, Greg B 6-0 225 19/63 Soph. Fisher, Todd TE 6-1 220 9/18/60 Sr. Frank, Trying WB 6-0 195 9/28/62 Soph. <td>_</td> <td>Cartwright, Charlie</td> <td>CB</td> <td>5-10</td> <td>185</td> <td>5/10/64</td> <td>Soph.</td> <td>Olathe, Kan. North</td>	_	Cartwright, Charlie	CB	5-10	185	5/10/64	Soph.	Olathe, Kan. North
*Clark Bret S 6-2 200 2/24/61 Ir. Cooper, Mark LB 6-0 215 12/27/63 Soph. Daffer, Chad LB 6-3 230 2/26/64 Ir. Demmel, Tom P 6-3 230 2/26/64 Ir. Demmel, Tom P 6-3 235 9/25/62 Ir. Dittmer, Jim OG 6-3 225 9/25/62 Soph. Dittmer, Jim OG 6-3 235 9/25/62 Soph. District, Dave IB 6-0 225 1/3/64 Soph. District, Dave IB 6-0 225 9/26/62 Soph. *Engebrison, Monte TE 6-1 220 9/18/64 Soph. *Fisher, Todd TE 6-2 136 9/28/62 Soph. **Frain, Todd TE 6-0 195 9/28/62 Soph. **Galson, Pernell QB 6-0 195 8/13/62	4	Casterline, Dan	M	5-10	205	1/9/64	Soph.	Evergreen, Colo./FHS
Cooper, Mark C 6-1 215 12/27/63 Soph. Daffer, Chad LB 6-0 215 27/64 Soph. Demmel, Toan P 6-2 195 27/64 Soph. Demmel, Toan P 6-2 195 3/364 Soph. Demmel, Toan P 6-2 195 3/364 Soph. Dietz, Dave TE 6-1 225 9/2562 Soph. Diitimer, Jian OG 6-3 225 9/363 Jr. DuBose, Doug IB 5-10 185 3/14/64 Soph. **Engebritson, Monte TE 6-1 190 6/29/63 Sr. Frain, Todd TE 6-1 190 6/29/63 Sr. Frain, Todd TE 6-1 190 6/29/63 Sr. Frain, Todd TE 6-2 215 1/31/62 Soph. **Frair, Twing WB 6-0 195 9/28/62 Sr.	0	*Clark, Bret	S	6-2	200	2/24/61	Ţ.,	Nebraska City, Neb NCHS
Daffer, Chad LB 6-0 215 27/64 Soph. Daum, Mark LB 6-3 230 226662 Jr. Demmel, Tom P 6-1 225 3/3/64 Soph. Distz, Dave TE 6-1 225 9/25/62 Soph. Distz, Dave TE 6-1 225 9/26/3 Jr. Divis, Greg IB 6-0 235 9/5/63 Jr. DuBose, Doug IB 6-0 225 1/3/63 Soph. **Engebritson, Monte TE 6-1 220 9/18/60 Sr. Fisher, Todd TB 6-0 195 9/18/60 Sr. **Frain, Todd TE 6-2 215 1/31/62 Soph. **Frain, Todd TE 6-0 195 9/28/62 Sr. **Gatson, Pernell QB 6-0 195 9/28/62 Sr. **Gatson, Pernell QB 6-0 190 8/13/62 Sr. <td></td> <td>Cooper, Mark</td> <td>O</td> <td>6-1</td> <td>215</td> <td>12/27/63</td> <td>Soph.</td> <td>Lincoln. Neb./East</td>		Cooper, Mark	O	6-1	215	12/27/63	Soph.	Lincoln. Neb./East
*Daum, Mark LB 6-3 230 2/2662 Jr. Demmel, Tom P 6-2 195 3/364 Soph. Disturer, Jim OG 6-3 235 9/2562 Jr. Disturer, Jim OG 6-3 235 9/2562 Soph. Disturer, Jim OG 6-3 235 1/3/64 Soph. **Eagebritson, Monte TE 6-1 220 9/18/64 Soph. **Engebritson, Monte TE 6-1 220 9/18/64 Soph. **Fisher, Todd CB 6-0 190 6/29/62 Soph. **Fryar, Irving WB 6-0 195 9/28/62 Soph. **Catson, Perrell QB 6-0 195 9/28/62 Soph. **Gatson, Perrell QB 6-0 195 8/13/62 Soph. **Gatson, Perrell QB 6-0 190 8/13/62 Soph. **Gatson, Perrell QB 6-0 190	9	Daffer, Chad	LB	0-9	215	2/7/64	Soph.	Nebraska Citv. Neb./NCHS
Dietz, Dave P 6-2 195 3/3/64 Soph. Dietz, Dave TE 6-1 225 9/25/62 Soph. Ditturer, Jim OG 6-3 173 173 Soph. Divis, Greg IB 6-0 225 1/3/63 Soph. Divis, Greg IB 5-10 185 1/3/64 Soph.	_	*Daum, Mark	ΓB	6-3	230	2/26/62][.	Dix, Neb./DHS
Dietz, Dave TE 6-1 225 9/25/62 Soph. Dittmer, Jim OG 6-3 235 9/5/63 jr. DuBose, Doug IB 6-0 225 1/4/64 Soph. PuBose, Doug IB 6-0 225 1/4/64 Soph. **Engebritson, Monte TE 6-1 220 9/18/60 Sr. Fisher, Todd TE 6-2 215 1/31/62 Soph. **Frair, Todd TE 6-2 215 1/31/62 Soph. **Frair, Todd TE 6-2 215 1/31/62 Soph. **Gall, Turner QB 5-9 180 1/11/162 Soph. **Graeber, Ken MG 6-2 250 10/30/61 Jr. **Graeber, Ken MG 6-2 250 10/30/61 Jr. **Graeber, Ren MG 6-2 250 10/30/61 Jr. **Graeber, Ren MG 6-2 250 1/11/162		Demmel, Tom	Д	6-2	195	3/3/64	Soph.	Omaha, Neb./Burke
Dittuner, Jim OG 6-3 235 945(83 Jr. Dittuner, Jim OG 6-3 235 945(83 Jr. DuBose, Lough IB 6-0 225 1/3/63 Soph. **Engebritson, Monte TE 6-1 220 91/8/64 Soph. Frain, Todd CB 6-0 190 6/29/62 Soph. Frain, Todd TE 6-2 215 1/3/62 Soph. **Fyar, Irving WB 6-0 195 9/28/62 Soph. **Gatson, Perrell QB 5-9 180 1/11/62 Soph. **Gatson, Perrell QB 6-0 195 8/13/62 Soph. **Gatson, Perrell QB 6-0 190 8/13/62 Soph. Greene, Ken MG 6-2 250 10/30/61 Jr. Greene, Ricky CB 5-9 175 8/25/61 Jr. *Greene, Ricky CB 6-2 250 4/11/62 Jr. *Greene, Ricky CB 6-2 250 1/3/3/61 Jr. *Greene, Ricky CB 6-3 1/1/62 Jr. Hagerman, Mark K 5-10 190 3/13/61 Jr.	80	Dietz, Dave	TE	6-1	225	9/25/62	Soph.	Lincoln, Neb./Northeast
Divis. Greg IB 6-0 225 1/3/63 Soph. Pubbose, Doug IB 5-10 185 3/14/64 Soph. **Esperitson, Monte TE 6-1 20 9/18/60 Soph. Fisher, Todd TE 6-2 190 6/29/62 Soph. **Frain, Todd TE 6-2 215 1/3/162 Soph. **Frain, Todd WB 6-0 195 9/28/62 Soph. **Gatson, Pernell QB 6-0 190 8/13/62 Sr. **Gill, Turner QB 6-0 190 8/13/62 Sr. **Graeber, Ken MG 6-2 250 10/30/61 Jr. Greene, Ricky CB 5-9 17 9/25/61 Jr. *Greene, Ricky OG 6-3 260 4/11/62 Jr. *Greene, Ricky OG 6-3 260 4/11/62 Jr. *Greene, Ricky OG 6-3 260 4/11/64 <td>6</td> <td>Dittmer, Jim</td> <td>90</td> <td>6-3</td> <td>235</td> <td>9/2/63</td> <td>lr.</td> <td>Crete, Neb./CHS</td>	6	Dittmer, Jim	90	6-3	235	9/2/63	lr.	Crete, Neb./CHS
**Engebritson, Monte IB 5-10 185 3/14/64 Soph. Frisher, Todd CB 6-1 220 9/18/60 Sr. Frisher, Todd TE 6-2 215 1/31/62 Soph. **Frain, Todd TE 6-2 215 1/31/62 Soph. **Frain, Todd TE 6-2 215 1/31/62 Soph. **Garaber, Ren MG 6-0 190 8/13/62 Sr. Frisher, Todd Creene, Ricky CB 5-9 180 11/11/62 Soph. **Graeber, Ken MG 6-2 250 10/30/61 Jr. Greene, Ricky CB 5-9 175 8/25/61 Jr. Greene, Ricky CB 5-9 175 8/25/61 Jr. Frisher, Mary CG 6-3 260 4/11/62 Jr. Frisher, Mark K 5-10 190 3/13/61 Jr. Frisher, Mark K 5-10 190 3/13/61 Jr. Frisher, Mark K 5-10 190 Jr. Frisher, Mark K 5-10 J	ın	Divis, Greg	IB	0-9	225	1/3/63	Soph.	Wahoo, Neb./WHS
Engebritson, Monte TE 6-1 220 91860 Sr. Fisher, Todd CB 6-0 190 662962 Soph. **Fryar, Todd TE 6-2 215 1/3162 Soph. **Fryar, Todd WB 6-0 195 Soph. Coph. Gatson, Pernell QB 5-9 180 1/1/1/62 Soph. *Gatson, Pernell QB 6-2 250 10/30/61 Sr. **Graeber, Ken MG 6-2 250 10/30/61 Jr. Pr. **Greene, Ricky CB 5-9 175 8d25/61 Jr. Pr. **Grimminger, Harry CB 6-2 250 4/11/62 Jr. Pr. **Grimminger, Harry CB 5-10 190 3/13/61 Jr. Jr.	2	DuBose, Doug	IB	5-10	185	3/14/64	Soph.	Uncasville, Conn./Montville
Fisher, Todd CB 6-0 190 6/29/62 Soph. **Frain, Todd TF 6-2 215 1/31/62 Soph. **Frain, Todd TF 6-0 195 1/31/62 Soph. Calson, Pernell QB 6-0 190 8/13/62 Sr. **Graber, Ken QB 6-0 190 8/13/62 Sr. Greeber, Ken MG 6-2 250 10/30/61 Jr. Greene, Ricky CB 5-9 10/30/61 Jr. Crimminger, Harry OG 6-3 260 4/11/62 Jr. Hagerman, Mark K 5-10 190 3/13/61 Jr.	3	**Engebritson, Monte	TE	6-1	220	9/18/60	Sr.	Hastings, Neb./HHS
Frain Todd TE 6-2 215 1/31/62 Soph. **Fryar, Irving WB 6-0 195 9/28/62 Sr. 1 Gatson, Penell QB 5-0 180 11/11/62 Soph. 1 **Gill, Turner QB 6-0 190 8/13/62 Sr. 1 **Graeber, Ken MG 6-2 250 10/30/61 Jr. 1 Greene, Ricky CB 5-9 175 8/25/61 Jr. 1 *Grimminger, Harry OG 6-3 260 4/11/62 Jr. 9 Hagerman, Mark K 5-10 190 3/13/61 Jr. 1	03	Fisher, Todd	CB	0-9	190	6/29/62	Soph.	Omaha, Neb./Burke
**Fyan_llving WB 6-0 195 9/28/62 Sr. Catson, Pernell QB 5-9 180 11/11/62 Soph. Catson, Pernell QB 6-0 190 8/13/62 Sr. Catsober, Ken MG 6-2 250 10/30/61 Jr. Creeber, Ken MG 6-2 250 10/30/61 Jr. Creeber, Ricky CB 5-9 175 8/25/61 Jr. Creeme, Ricky CG 6-3 260 4/11/62 Jr. Creeme, Mark K 5-10 190 3/13/61 Jr. Catsoberman, Mark K 5-10 190 190 17/3/61 Jr. Catsoberman, Mark K 5-10 190 190 1/3/3/61 Jr. Catsoberman, Mark K 5-10 190 190 1/3/3/61 Jr. Catsoberman, Mark K 5-10 1/3/3/3/61 Jr. Catsoberman, Mark K 5-10 1/3/3/3/61 Jr. Catsoberman, Mark K	0	Frain, Todd	TE	6-2	215	1/31/62	Soph.	Trevnor, Iowa/THS
Gatson, Pernell QB 5-9 180 11/11/62 Soph. 0 **Glil, Turner QB 6-0 190 8/13/62 Sr. 1 *Graeber, Ken MG 6-2 250 10/30/61 Jr. 1 Greene, Ricky CB 5-9 7 8/25/61 Jr. 1 *Grimminger, Harry OG 6-3 260 4/11/62 Jr. (Hagerman, Mark K 5-10 190 3/13/61 Jr. ,	7	**Fryar, Irving	WB	0-9	195	9/28/62	Sr.	Mount Holly, N.I./Rancocas Valley
**Gill, Turner QB 6-0 190 8/13/62 Sr. 1 Graeber, Ken MG 6-2 250 10/30/61 Jr. 1 Greene, Ricky CB 5-9 175 8/25/61 Jr. 6 *Grimminger, Harry OG 6-3 260 4/11/62 Jr. 6 Hagerman, Mark K 5-10 190 3/13/61 Jr. 7		Gatson, Pernell	QB	5-9	180	11/11/62	Soph.	Omaha, Neb./Central
*Graeber, Ken MG 6-2 250 10/30/61 Jr. 1 Greene, Ricky CB 5-9 175 825/61 Jr. 6 *Grimminger, Harry OG 6-3 260 4/11/62 Jr. 6 Hagerman, Mark K 5-10 190 3/13/61 Jr. 7	2	**Gill, Turner	QB	0-9	190	8/13/62	Sr.	Fort Worth, Texas/Arlington Heights
Greene, Ricky CB 5-9 175 8/25/61 Jr. 9 *Grimminger, Harry OG 6-3 260 4/11/62 Jr. 0 Hagerman, Mark K 5-10 190 3/13/61 Jr. 1	2	*Graeber, Ken	MG	6-2	250	10/30/61	Ir.	Minneapolis, Minn./Armstrong
*Grimminger, Harry OG 6-3 260 4/11/62 Jr. (Hagerman, Mark K 5-10 190 3/13/61 Jr.	ın	Greene, Ricky	CB	5-9	175	8/25/61	Ţ.	Seminole, Texas/SHS
K 5-10 190 3/13/61 Jr.	8	*Grimminger, Harry	90	6-3	260	4/11/62	T.	Grand Island, Neb./GIHS
	6	Hagerman, Mark	X	5-10	190	3/13/61)r.	Ainsworth, Neb./AHS

ALPHABETICAL ROSTER (CONT.)

1 *Harris, Neil	3 **Herrmann, Doug	94 Hiemer. Brian	Hoefler, Mike	43 Holloway, Tony	leffries, Jack	Kaelin, Ken	61 *Keeler, Mike	88 *Kimball, Scott	Klein, Dale	44 **Knox, Mike	Kreikemeier, Keith	Lambert, Andre	23 Lindstrom, Roger	48 Livingston, Scott	Maggard, Rob	5 Marfisi, Gerald	8 **Mason, Nate	2 *McCashland, Mike	69 McCormick, Kevir	40 McCoy, Dan	21 Miles, Paul	Mlinar, Jerry	7 Morrow, Tom	4 *Muehling, Brad	Mullins, Marty	3 Napodano, Joe	Nelson, Ray	Noel, Jack	0	П	18 Pokorny, Brian	6 Porter, Scott	*		72 **Raridon, Scott	26 Rathman, Tom	93 Reeves, Gregg	
11	, Doug	rian	fike	Tony	ck	u.	ike	Scott	е	Se Se	er, Keith	Andre	1, Roger	1, Scott	Rob	erald	ate	nd, Mike	k, Kevin	an	11	rry	Tom	. Brad	Marty	, Joe	ay		500	an	Brian	ott	Wade	ppo	Scott	Tom	regg	. John
CB	DT	TE	C	LB	TE	FB	DT	SE	×	LB	90	SE	WB	Ы	TO	N	QB	M	90	LB	IB	QB	OT	C	SE	S	IB	U	90	OT	CB	FB	M	LB	OT	FB	DE	MG
6-1	6-4	6-4	6-5	6-2	6-2	5-10	6-4	0-9	6-1	6-3	0-9	5-6	5-10	6-2	6-2	5-11	0-9	6-1	0-9	0-9	5-9	6-1	6-3	0-9	2-9	5-10	5-8	6-1	6-1	6-4	5-11	6-1	5-11	5-11	6-3	0-9	6-3	5-11
195	275	210	215	200	195	200	245	185	180	235	235	155	190	200	250	195	205	195	240	205	195	200	255	220	170	155	180	235	250	230	175	225	200	235	280	220	210	245
2/12/62	1/1/61	9/5/63	10/19/63	4/21/64	3/18/63	11/28/63	9/21/60	12/14/61	12/7/63	11/21/62	7/26/63	4/26/64	5/30/63	6/1/62	1/22/64	12/19/61	10/26/60	6/25/61	11/12/61	10/15/62	7/11/63	11/11/63	5/19/62	4/21/61	8/7/63	12/26/63	4/6/64	1/17/62	8/9/62	3/19/64	5/1/63	7/22/62	6/29/61	11/29/63	2/22/61	10/7/62	8/22/63	6/27/62
Jr.	Sr.	Soph.	Soph.	Soph.	Soph.	Soph.	Ţ.]r.	Soph.	Jr.	Soph.	Soph.	Soph.	Ir.	Soph.	Soph.	Sr.	Jr.	Soph.	Soph.	Soph.	Soph.	Soph.	Sr.	Soph.	Soph.	Soph.	Soph.	Soph.	Soph.	Soph.	Jr.	Sr.	Soph.	Sr.	Soph.	Soph.	Sr.
Kansas City, Mo./Harmon	Custer, S.D./CHS	Shelby, Neb./SHS	Norfolk, Neb./NHS	Bellevue, Neb./West	Grand Island, Neb./GIHS	Westerville, Neb./Ansley	Omaha, Neb./Burke	Camarillo, Calif./CHS	Seward, Neb./SHS	Castle Rock, Colo./Douglas County	West Point, Neb./WPHS	Las Vegas, Nev./Western	Oakland, Neb./Oakland-Craig	Lakewood, Calif./LHS	Olathe, Kan./North	Omaha, Neb./Central	Greenville, Texas/GHS	Lincoln, Neb./East	Omaha, Neb./Gross	Omaha, Neb./Creighton Prep	Princeton, N.J./PHS	Greeley, Neb./GHS	Lincoln, Neb./Pius X	Lincoln, Neb./Southeast	Norfolk, Neb./Battle Creek	Transfer, Pa./Reynolds	Omaha, Neb./Tech	Lincoln, Neb./Northeast	Nebraska City, Neb./NCHS	Bellevue, Neb./East	Bellwood, Neb./David City Aquinas	Nebraska City, Neb./NCHS	Battle Creek, Neb./BCHS	Hartford, Conn./Glastonbury	Mason City, Iowa/MCHS	Grand Island, Neb./GIHS	Wahoo, Neb./Neumann	Littleton, Colo./Heritage

86 Figure, Dave DE 6-1 2.05 10.20.66 Sp. Wear Point, Neb, Central Catholic Carry Carry 26 Schafler, Mike BB 5-11 2.0 412.66 Soph Hermoss Beach, Central Catholic Carry Carry 26 Schafler, Mike FB 5-10 2.25 65.66 Soph Hermoss Beach, Central Catholic Carry Carry 27 Schafler, Dave K 5-1 12.25 65.67 Soph Platsmouth, Neb, PIS 28 Schafler, Dave K 5-1 12.0 72.563 Soph Platsmouth, Neb, PIS 42 Schafler, Dave K 5-7 12.0 72.563 Soph Platsmouth, Neb, PIS 42 Schafler, Roab WBB 5-7 15.5 12.066 Soph Platsmouth, Neb, PIS 42 Schafler, Roab WBB 5-7 15.5 12.066 Soph Platsmoth, Neb, PIS 43 Schafler, Roab WBB 5-7 15.5 12.066 Soph Platsmoth, Neb, PIS								
Roth, Time OT 5-11 260 4/23/63 Soph. *Scheiler, Mark FB 5-10 225 8/16/1 Sr. *Scheiler, Mark FB 5-10 225 8/16/1 Sr. *Scheiler, Mark FB 5-10 225 8/16/1 Sr. *Scheider, Dave KB 5-1 170 225 8/16/1 Sr. *Scheider, Royh WB 5-9 170 7/25/63 Soph. P. *Sheriock, John OT 6-1 260 215 5/28/62 Jr. *Sheriock, John OT 6-1 260 2196 Soph. Jr. *Sheriock, John OT 6-1 260 2196 Soph. Jr. *Sheriock, John OT 6-1 260 225 2196 Soph. Jr. *Sheriock, John OT 6-1 260 235 2196 Soph. Jr. *Sheriock, John OT 6-3 10 <td>98</td> <td>**Ridder, Dave</td> <td>DE</td> <td>6-1</td> <td>205</td> <td>10/26/60</td> <td>Sr.</td> <td>West Point, Neb./Central Catholic</td>	98	**Ridder, Dave	DE	6-1	205	10/26/60	Sr.	West Point, Neb./Central Catholic
**Rezier, Mike IB 5-11 210 31/61 Sr. **Schelfer, Mark FB 5-7 175 129/62 Soph. Schneider, Dave K 5-7 175 129/62 Soph. Schneider, Cary CB 5-7 175 129/62 Soph. Schneider, Cary CB 5-7 175 129/62 Soph. Schneider, Sott MIB 5-1 155 129/63 Soph. Schneider, Sott MIG 6-0 235 21/0/63 Soph. Sibad, Ken MG 6-0 235 21/0/63 Soph. Sibad, Ken MG 6-0 185 4/10/64 Soph. Sibad, Ken DT 6-3 225 5/2/0/63 Soph. Smith, Brd DE 6-3 225 6/2/0/63 Soph. Sibady, Dave CB 5-10 175 1/2/0/63 Soph. Strasburger, Matt S 6-3 200 1/2/0/62 Soph. Strasburger, Sott DE 6-3 200 1/2/0/62 Soph. Strasburger, Sott DE 6-3 200 1/2/0/62 Ir. Intraver, Dan OG 6-2 21/2/0/63 Soph. Intraver, Dan OG 6-2 21/2/0/62 Ir. Intraver, Dan OG 6-2 21/2/0/62 Ir. Intraver, Dan OG 6-2 21/2/0/62 Soph. Thayer, Dan OG 6-2 21/2/0/62 Soph. Thayer, Dan OG 6-2 21/2/0/62 Soph. Intraver, Make G 6-2 21/2/0/62 Soph. Intraver, Stort DE 6-3 220 11/2/0/62 Soph. Intraver, Stort DE 6-2 21/2/0/63 Soph. Intraver, Make G 6-2 21/2/0/63 Soph. Intraver, Make G 6-2 21/2/0/63 Soph. Intraver, Stort DE 6-2 21/2/0/62 Soph. Intraver, Make G 6-2 21/2/0/63 Soph. Intraver, Make G 6-3 21/2/0/64 Soph. Intraverser. Intraverser. Intraverser. Intraverser. Intraverser. Intraverser. In	92	Roth, Tim	OT	5-11	260	4/23/63	Soph.	Hermosa Beach, Calif./Manhattan Beach
Schellen, Mark FB 5-10 225 85661 Sr. Schmieder, Dave K 5-7 175 12962 Soph. Schmieder, Gary WB 5-9 170 7/25/63 Soph. Schmieder, Gary WB 5-9 170 7/25/63 Soph. Schmicler, Rouh MG 6-0 235 2/10/63 Soph. Shed, Ken OT 6-1 260 235 2/10/63 Soph. Sibeler, Bryan CB 6-0 235 2/10/63 Soph. Fr Sibeler, Bryan CB 6-1 260 2/19/61 Sr. Soph. Fr Sibeler, Bryan CB 6-1 175 1/25/63 Soph. Fr Sibeler, Bryan CB 6-1 175 1/25/63 Soph. Fr Sibeler, Bryan CB 6-3 225 6/29/63 Soph. Fr Smith, Berd DT 6-3 226 1/27/61 S	30	**Rozier, Mike	IB	5-11	210	3/1/61	Sr.	Camden, N.J./Wilson
Schneider, Dave K 5-7 175 129/62 Soph. Schnitzler, Robb WB 5-11 185 1025/63 Soph. Schnitzler, Robb WB 5-9 170 7/26/63 Soph. Schnitzler, Robb MG 6-0 235 210/63 Soph. Sherlock, John OT 6-1 260 2140/61 Sr. Sherlock, John CB 6-0 185 410/64 Soph. Sherlock, John CB 6-0 185 210/63 Soph. Sherlock, John CB 6-0 185 210/64 Soph. Sherlock, John CB 6-0 185 50ph. Fr. Show, Jim DT 6-3 225 600/63 Soph. Fr. Show, Jim DT 6-3 225 620/63 Soph. Fr. Short, Pan OG 6-3 225 600/63 Soph. Fr. Stuckey, Rob DT <td< td=""><td>25</td><td>*Schellen, Mark</td><td>FB</td><td>5-10</td><td>225</td><td>8/5/61</td><td>Sr.</td><td>Waterloo, Neb./WHS</td></td<>	25	*Schellen, Mark	FB	5-10	225	8/5/61	Sr.	Waterloo, Neb./WHS
*Schneider, Gary CB 5-11 185 10/25/63 Soph. *Schneider, Gary CB 5-9 170 7/25/63 Soph. *Schneider, Robb WB 5-9 170 7/25/63 Soph. *Sched, Ken MG 6-0 235 2/10/63 Soph. *Sherlock, John OT 6-1 260 2/19/61 Sr. *Sherlock, John DT 6-3 225 6/29/63 Soph. *Stery, Jim DT 6-3 225 6/29/63 Soph. Skow, Jim DT 6-3 225 6/29/63 Soph. *Smith, Jeff DT 6-3 225 6/29/63 Soph. *Smith, Jeff DT 6-3 270 1/22/63 Soph. *Smith, Jeff DT 6-3 270 1/22/63 Soph. *Stacy, Dave CB 5-10 175 1/22/63 Soph. *Stacy, Dave CB 6-3 270 1/22/63 </td <td>_</td> <td>Schneider, Dave</td> <td>X</td> <td>2-7</td> <td>175</td> <td>12/9/62</td> <td>Soph.</td> <td>Plattsmouth, Neb./PHS</td>	_	Schneider, Dave	X	2-7	175	12/9/62	Soph.	Plattsmouth, Neb./PHS
Schnitzler, Robb WB 5-9 170 7/25/63 Soph. Scoetlger, Sorth MG 6-0 235 2710/63 Soph. Sherlock, John OT 6-1 260 2719/61 Sr. *Sherlock, John OT 6-1 260 2719/61 Sr. *Sherlock, John OT 6-3 225 2710/63 Soph. *Sherlock, John OT 6-3 225 6629/63 Soph. *Smith, Bard DT 6-3 225 6220/63 Soph. Smith, Jeff BT 6-3 225 6629/63 Soph. *Smith, Jeff BT 6-5 260 1225/63 Soph. *Smith, Jeff BT 6-5 260 1225/63 Soph. *Smith, Jeff BT 6-5 260 1225/63 Soph. *Stackburger, Mat S 6-3 270 127/63 Soph. *Strasburger, Mat S 6-3 274/63 <td< td=""><td></td><td>*Schneider, Gary</td><td>CB</td><td>5-11</td><td>185</td><td>10/25/63</td><td>Soph.</td><td>O'Neill, Neb./St. Mary's</td></td<>		*Schneider, Gary	CB	5-11	185	10/25/63	Soph.	O'Neill, Neb./St. Mary's
*Scoetiger, Scott SE 5-7 155 5/28/62 Jr. *Shead, Ken MG 6-0 235 2/10/63 Soph. *Shealcak, Ken MG 6-0 235 2/10/63 Soph. *Shealcak, John CB 6-0 185 4/10/64 Soph. *Siebler, Bryan CB 5-10 175 1/29/61 Sr. *Simith, Brad DF 6-3 220 6/20/63 Soph. Fr. Smith, Brad DE 6-3 220 6/20/63 Soph. Fr. *Smith, Jeff DF 6-5 20 1/22/61 Soph. Fr. *Smith, Jeff DF 6-5 20 6/20/63 Soph. Fr. *Smith, Jeff DF 6-5 20 6/20/63 Soph. Fr. *Smith, Jeff DF 6-5 20 11/23/62 Soph. Fr. *Stuckey, Rod CB 6-3 270 11/27/61 Soph.		Schnitzler, Robb	WB	5-9	170	7/25/63	Soph.	Battle Creek, Neb./BCHS
Sheaf (ken) MG 6-0 235 21063 Soph. *Shelock, John OT 6-1 260 21961 Sr. *Siebler, Bryan CB 6-0 185 41064 Soph. *Siebler, Bryan CB 6-3 225 62963 Soph. *Skow, Jim DT 6-3 225 62963 Soph. *Smith, Beff IB 5-9 190 32266 Soph. *Smith, Jeff IB 5-9 190 32266 Soph. *Sanith, Jeff IB 5-9 190 32266 Soph. *Sanith, Jeff IB 5-9 190 32266 Ir. *Stackurs, John CB 6-5 260 112362 Soph. *Stackurs, Loh DT 6-3 270 112362 Soph. *Stackey, Rob DT 6-3 250 31062 Soph. *Stackey, Rob DT 6-3 250 31065 Ir.	12	*Scoettger, Scott	SE	2-7	155	5/28/62	1.	Lincoln, Neb./East
*Sherlock, John OT 6-1 260 21961 Sr. *Siebler, Bryan CB 6-0 165 4/1064 Soph. *Siebler, Bryan CB 5-0 175 1/2961 Sr. Smith, Brad DT 6-3 225 6/2063 Soph. *Smith, Jeff Brad 5-9 190 3/22/62 Jr. *Smith, Jeff DT 6-5 260 12/25/63 Soph. *Smith, Jeff DT 6-5 260 12/25/63 Soph. *Stacy, Dave CB 5-10 175 11/23/62 Soph. *Stack, Dave CB 6-3 270 12/26/63 Soph. *Stack, Boh S 6-3 270 12/26/63 Soph. *Stackburger, Ant S 6-3 270 12/46/3 Jr. *Stackburger, Matt S 6-3 205 Soph. Jr. *Sundberg, Craig QB 6-1 190 84/62	39	Shead, Ken	MG	0-9	235	2/10/63	Soph.	Plano, Texas/PHS
Siebler, Bryan CB 6-0 185 4/10/64 Soph. Skow, Jim SE 5-10 175 1/29/61 Spr. Skow, Jim DT 6-3 230 6/29/63 Soph. *Smith, Brad DE 6-3 230 6/29/63 Soph. *Smith, Jeff DT 6-5 260 12/25/63 Soph. *Smith, Jeff DT 6-3 20 12/25/63 Soph. *Smith, Jeff DT 6-3 20 12/25/63 Soph. *Stackman, Chris DT 6-3 270 12/26/63 Soph. *Stackurkhler, Dean OG 6-3 270 12/26/63 Soph. *Stackurkhler, Dean OG 6-3 250 3/10/62 Sph. *Stackey, Rob DT 6-3 250 3/10/62 Sph. *Stackey, Rob DT 6-3 250 3/10/62 Jr. *Stackey, Rob DT 6-3 250 3/10/62	99	*Sherlock, John	OT	6-1	260	2/19/61	Sr.	Omaha, Neb./South
*Simmons, Ricky SE 5-10 175 1/29/61 Sr. Skow, Jim DF 6-3 225 6/29/63 Soph. CR Smith, Bard DE 6-3 230 620/63 Soph. F *Smith, Bard DE 6-5 20 190 3/22/62 Jr. *Smith, Bard DB 6-5 190 3/22/63 Soph. F *Stachwalt S 6-3 270 1/27/63 Soph. F *Stachurger, Matt S 6-3 270 1/27/61 Sr. F *Stackey, Rob DT 6-3 270 1/27/61 Sr. F *Stackey, Rob DT 6-3 250 3/10/62 Sr. F *Stackey, Rob DT 6-3 250 3/10/62 Sr. F *Stackey, Rob DT 6-3 250 3/10/62 Jr. F *Stackey, Rob DT 6-3 250 <th< td=""><td>61</td><td>Siebler, Bryan</td><td>CB</td><td>0-9</td><td>185</td><td>4/10/64</td><td>Soph.</td><td>Fremont, Neb./FHS</td></th<>	61	Siebler, Bryan	CB	0-9	185	4/10/64	Soph.	Fremont, Neb./FHS
Skow, Jim DT 6-3 225 662963 Soph. Smith, Jeff Bade 5-9 190 322663 Soph. Smith, Jeff DAVe 6-5 260 122563 Soph. Stacy, Dave CB 5-10 175 112362 Soph. *Stacy, Dave CB 6-3 260 122563 Soph. *Stack, Dave CB 6-3 270 12761 Soph. *Strasburger, Matt S 6-3 270 12761 Soph. *Strasburger, Scott DE 6-1 205 271463 Jr. *Sundberg, Craig QB 6-1 190 84/62 Jr. *Thompson, Jim WB 6-2 275 525/62 <t< td=""><td>7</td><td>**Simmons, Ricky</td><td>SE</td><td>5-10</td><td>175</td><td>1/29/61</td><td>Sr.</td><td>Greenville, Texas/GHS</td></t<>	7	**Simmons, Ricky	SE	5-10	175	1/29/61	Sr.	Greenville, Texas/GHS
Smith, Brad DE 6-3 230 652063 Soph. *Smith, Jeff IB 5-9 190 32262 Ir. V Spachman, Chris DT 6-5 260 1225662 Ir. V **Stack, Dave CB 5-10 175 1123/62 Soph. Ir. **Stack, Dave CB 6-3 270 127/61 Sv. *Strasburger, Scott DE 6-3 250 214/62 Soph. *Strasburger, Scott DF 6-3 250 214/63 Soph. *Stuckey, Rob DF 6-3 250 214/63 Jr. *Sundberg, Carig QB 6-1 190 84/62 Jr. *Sundberg, Rob NB 5-9 195 104/62 Jr. *Thomas, Anthony OG 6-2 185 11/25/63 Soph. *Trapmer, Mike MG 5-11 230 7/29/61 Jr. *Toker, Scott DE	96	Skow, Jim	DT	6-3	225	6/29/63	Soph.	Omaha, Neb/Roncalli
*Smith, Jeff IB 5-9 190 3/22/62 Jr. Stacy, Dave DT 6-5 260 12/25/63 Soph. Stacy, Dave CB 5-10 175 11/23/62 Soph. *Steinkuhler, Dean OG 6-3 270 11/23/62 Soph. *Strasburger, Ant S 6-3 270 11/23/62 Soph. *Strasburger, Ant DE 6-1 205 2/14/63 Jr. *Strasburger, Rob DT 6-3 250 3/10/62 Jr. *Strasburger, Rob DT 6-3 250 3/10/62 Jr. *Strasburger, Rob DT 6-3 250 3/10/62 Jr. *Sundberg, Craig QB 6-1 190 8/4/62 Jr. *Swanson, Shane Wb 5-9 195 10/4/62 Jr. *Thomas, Anthony OG 6-2 275 5/25/62 Jr. *Thomas, Anthony OG 6-2 275	-	Smith, Brad	DE	6-3	230	6/20/63	Soph.	Franklin, Neb./FHS
Spachman, Chris DT 6-5 260 122563 Soph. *Stacy, Dave CB 5-10 175 112362 Soph. *Stacy, Dave CB 6-3 270 127/61 Soph. *Strasburger, Matt S 6-3 165 5/13/64 Soph. *Strasburger, Scott DE 6-1 205 2/14/63 Jr. *Sundberg, Craig QB 6-1 190 8/4/62 Jr. *Swanson, Share Wb 5-9 195 11/25/62 Jr. *Thompson, Jim WB 5-10 185 8/7/62 Jr. *Traynowicz, Mark C 6-6 205 11/20/62 Soph. *Tokeber, Bill DE 6-7 20	8	*Smith, Jeff	IB	5-9	190	3/22/62	1.	Wichita, Kan./Southeast
Stacy, Dave CB 5-10 175 11/23/62 Soph. Strasburger, Matt SC 6-3 270 1/27/61 Sr. Strasburger, Scott DE 6-1 205 2/14/63 Jr. F. *Strasburger, Scott DE 6-3 250 2/14/63 Jr. F. *Sundberg, Carig QB 6-1 190 8/4/62 Jr. Jr. F. *Sundberg, Craig QB 6-1 190 8/4/62 Jr. Jr. F. Jr. Jr. F. Jr. Jr. <td>9</td> <td>Spachman, Chris</td> <td>DT</td> <td>6-5</td> <td>260</td> <td>12/25/63</td> <td>Soph.</td> <td>Kansas City, Mo./Miege</td>	9	Spachman, Chris	DT	6-5	260	12/25/63	Soph.	Kansas City, Mo./Miege
*Steinkuhler, Dean OG 6-3 270 1127/61 Sr. Strinkuhler, Dean Sr. Strinkuhler, Matt S. G-3 185 5/13/64 Soph. F. F. Strasburger, Matt Soph. F. F. Strinkunger, Sott DT 6-3 250 3/10/62 Jr. Jr.<	9	Stacy, Dave	CB	5-10	175	11/23/62	Soph.	Lincoln, Neb./Southeast
Strasburger, Matt S 6-3 185 5/13/64 Soph. B Strasburger, Scott DE 6-1 205 2/14/63 Jr. B *Sundberg, Craig QB 6-1 190 84/62 Jr. B *Sundberg, Craig QB 6-1 190 84/62 Jr. Ir. <	1	**Steinkuhler, Dean	90	6-3	270	1/27/61	Sr.	Burr, Neb./Sterling
*Strasburger, Scott DE 6-1 205 214(63 Jr. F. *Stuckey, Rob DT 6-3 250 310062 Jr. J		Strasburger, Matt	S	6-3	185	5/13/64	Soph.	Holdrege, Neb./HHS
*Stuckey, Rob DT 6-3 250 3/10/62 Jr. Carrier Stuckey, Rob DT 6-3 250 3/10/62 Jr. Carrier Stuckey, Rob GB 6-1 190 84/92 Jr. Carrier Stuckey, Carig QB 6-1 190 84/92 Jr. Carrier Stuckey, Carig QB 6-2 185 11/25/63 Soph. Carrier Stuckey, Dan S 6-2 185 11/25/63 Soph. Carrier Stuckey,	0	*Strasburger, Scott	DE	6-1	205	2/14/63	1.	Holdrege, Neb./HHS
*Sundberg, Craig QB 6-1 190 84462 Jr. I *Swanzon, Share Wb 5-9 195 104462 Jr. I Thomas, Anthony OG 6-2 275 52562 Jr. I *Thompson, Jim WB 5-10 185 87762 Jr. I *Traynowicz, Mark C 6-6 260 11/2063 Jr. I *Traynowicz, Mark C 6-6 260 11/2063 Jr. I *Traynowicz, Mark C 6-6 20 11/2063 Soph. I *Weber, Bill B 6-3 215 12562 Soph. I *White, John LB 6-1 210 11/162 Soph. I Wingard, Dan P 6-1 20 22163 Soph. I White, John B 6-1 20 10/13/63 Soph. I Yates, Rod SE 6-0 1	20	*Stuckey, Rob	DT	6-3	250	3/10/62	Jr.	Lexington, Neb./LHS
*Swanson, Shane Wb 5-9 195 104/62 Jr. H *Thayer, Jan S 6-2 185 11/25/63 Soph. 6 *Thomas, Anthony OG 6-2 275 525/62 Jr. Soph. 6 *Trammer, Mike MG 5-10 185 87/62 Jr. Fr. *Trammer, Mike MG 5-11 230 7/29/61 Sr. 6 *Traymowicz, Mark C 6-6 260 11/20/62 Jr. Fr. *Wade, Stanley LB 6-3 220 1/5/62 Soph. Jr. *Wade, Stanley LB 6-3 220 1/5/62 Soph. Jr. *White, John DE 6-1 20 1/11/62 Jr. Jr. Wingard, Jan P 6-0 185 6/2/62 Soph. Soph. 6/2/62 Soph. Soph. Soph. 8	ıo	*Sundberg, Craig	OB	6-1	190	8/4/62	1.	Lincoln, Neb./Southeast
Thayer, Dan S 6-2 185 11/25/63 Soph. C 6-2 185 11/25/63 Soph. C 6-2 275 5/25/62 Jr. S 7/26/62 Soph. C 6-6 260 11/26/62 Soph. Jr. S 6-2 200 11/26/62 Soph. Jr. S 6-2 20	7	*Swanson, Shane	Wb	5-9	195	10/4/62]1.	Hershey, Neb./HHS
*Thomas, Anthony OG 6-2 275 5/25/62 Jr. S *Thompoon, Jim WB 5-10 185 87/62 Jr. B *Traymowicz, Mark G 6-6 260 11/20/62 Jr. B *Traymowicz, Mark G 6-6 260 11/20/62 Jr. B *Traymowicz, Mark G 6-6 215 1225/62 Soph. B *Weber, Bill LB 6-1 215 125/62 Soph. Jr. *White, John LB 6-1 210 11/1/62 Jr. Jr. Ir. B Wingard, Dan P 6-1 200 10/13/63 Soph. Ir. <	6	Thayer, Dan	S	6-2	185	11/25/63	Soph.	Grand Island, Neb./GIHS
*Thompson, Jim WB 5-10 185 8/7/62 Jr. B *Tranmer, Mike MG 5-11 230 7/29/61 Sr. C *Tranmer, Mike MG 6-6 230 11/20/62 Jr. C *Wade, Stanley LB 6-3 220 1/5/62 Soph. I *Wade, Stanley LB 6-1 210 1/1/62 Soph. I *Wade, Stanley LB 6-2 220 1/5/62 Soph. I Whiger, John P 6-1 200 10/13/63 Soph. I Vates, Rod SE 6-0 185 6/2/62 Soph. Soph. Zierke, Mike DT 6-3 245 1/23/62 Soph. F	3	*Thomas, Anthony	90	6-2	275	5/25/62	Ir.	San Francisco, Calif./Balboa
*Tranmer, Mike MG 5-11 230 7/29/61 Sr. C *Tranmowicz, Mark C 6-6 260 11/20/62 Jr. F Tucker, Scott DE 6-2 215 1225/62 Soph. Jr. **Weber, Bill DE 6-1 220 1/5/62 Soph. Jr. **Weber, Bill DE 6-1 210 1/11/62 Jr. Jr. Jr. White, John P 6-2 230 2/21/63 Soph. Jr. Jr. <t< td=""><td>6</td><td>*Thompson, Jim</td><td>WB</td><td>5-10</td><td>185</td><td>8/7/62</td><td><u>1</u>.</td><td>Blair, Neb./BHS</td></t<>	6	*Thompson, Jim	WB	5-10	185	8/7/62	<u>1</u> .	Blair, Neb./BHS
*Traynovicz, Mark C 6-6 260 11/20/62 Jr. I Tucker, Scott DE 6-2 215 1225/62 Soph. I **Weber, Stalley LB 6-1 220 115/62 Soph. I **Weber, Bill DE 6-1 210 1/11/62 Jr. Ir. I White, John LB 6-2 230 22/163 Soph. I Wingard, Dan P 6-1 200 10/13/63 Soph. I Yates, Rod SE 6-0 185 62/62 Soph. 6 Zierke, Mike DT 6-3 245 1/23/62 Soph. F	4	*Tranmer, Mike	MG	5-11	230	7/29/61	Sr.	Craig, Neb./Lyons
DE 6-2 215 12/25/62 Soph. I LB 6-3 220 1/5/62 Soph. I DE 6-1 210 1/1/62 Soph. I LB 6-2 230 2/21/63 Soph. I P 6-1 200 10/13/63 Soph. I SE 6-0 185 6/2/62 Soph. I DT 6-3 245 1/23/62 Soph. I	7	*Traynowicz, Mark	U	9-9	260	11/20/62	Jr.	Bellevue, Neb./West
LB 6-3 220 1/5/62 Soph. DE 6-1 210 1/1/62 F. Coph. DE 6-2 230 2/21/63 Soph. DF 6-1 200 10/13/63 Soph. OF 6-0 185 6/2/62 Soph. DT 6-3 245 1/23/62 Soph. F. Coph. DT 6-3 245 1/23/62 Soph.	6	Tucker, Scott	DE	6-2	215	12/25/62	Soph.	Lincoln, Neb./Northeast
DE 6-1 210 1/11/62 Jr. 1 LB 6-2 230 2/21/63 Soph. 1 P 6-1 200 10/13/63 Soph. 1 SE 6-0 185 6/2/62 Soph. 9 DT 6-3 245 1/23/62 Soph. 9	2	Wade, Stanley	LB	6-3	220	1/5/62	Soph.	Jersey City, N.J./Ferris
LB 6-2 230 2/21/63 Soph. I P 6-1 200 10/13/63 Soph. C SE 6-0 185 6/2/62 Soph. 9 DT 6-3 245 1/23/62 Soph. F	7	**Weber, Bill	DE	6-1	210	1/11/62	Jr.	Lincoln, Neb./Southeast
P 6-1 200 10/13/63 Soph. C SE 6-0 185 6/2/62 Soph. DT 6-3 245 1/23/62 Soph. F		White, John	LB	6-2	230	2/21/63	Soph.	Lincoln, Neb./Southeast
SE 6-0 185 6/2/62 Soph. S DT 6-3 245 1/23/62 Soph. F	7	Wingard, Dan	Ъ	6-1	200	10/13/63	Soph.	Omaha, Neb./Westside
DT 6-3 245 1/23/62 Soph. P	11	Yates, Rod	SE	0-9	185	6/2/62	Soph.	Sioux City, Iowa/North
	8	Zierke, Mike	DT	6-3	245	1/23/62	Soph.	Pierce, Neb./PHS
	Denc	otes letters earned.						

1983 UNIVERSITY OF NEBRASKA NUMERICAL FOOTBALL ROSTER

	David Cabaicalon				Birthdate	Class	Hometown/High School
	Dave Schilleder	×	2-7	175	12/9/62	Soph.	Plattsmouth, Neb./PHS
	*Mike McCashland	M	6-1	195	6/15/61	Tr.	Lincoln, Neb./Fast
	Joe Napodano	S	5-10	155	12/26/63	Soph.	Transfer, Pa./Reynolds
	Ricky Greene	CB	5-9	175	8/25/61	Jr.	Seminole, Texas/SHS
	Todd Fisher	CB	0-9	190	6/29/62	Soph.	Omaha, Neb/Burke
	*Ricky Simmons	SE	5-10	175	1/29/61	Sr.	Greenville, Texas/GHS
* * *	*Mason, Nate	QB	0-9	205	10/26/60	Sr.	Greenville, Texas/GHS
	Mark Hagerman	×	5-10	190	3/13/61	Sr.	Ainsworth, Neb./AHS
* * *	*Bret Clark	S	6-2	200	2/24/61	1	Nebraska City Neb /NCHS
* * *	*Neil Harris	CB	6-1	195	2/12/62	1	Kansas City, Mo./Harmon
* * *	*Turner Gill	QB	0-9	190	8/13/62	Sr.	Fort Worth, Texas/Arlington Heights
* * *	Kevin Biggers	M	5-11	185	5/6/62	1.	Los Angeles, Calif./Serra
* * *	*Craig Sundberg	QB	6-1	190	8/4/62	Ir.	Lincoln, Neb./Southeast
* * *	Dave Stacy	CB	5-10	175	11/23/62	Soph.	Lincoln, Neb./Southeast
* * *	*Shane Swanson	WB	5-9	195	10/4/62	11.	Hershey, Neb/HHS
* * *	Brian Pokorny	CB	5-11	175	5/1/63	Soph.	Bellwood, Neb David City Agninas
* * *	Bryan Siebler	CB	0-9	185	4/10/64	Soph.	Fremont Neb /FHS
* * *	Paul Miles	IB	5-9	195	7/11/63	Soph.	Princeton, N.I./PHS
* * *	Doug DuBose	IB	5-10	185	3/14/64	Soph.	Uncasville, Conn./Montville
* * *	Roger Lindstrom	WB	5-10	190	5/30/63	Soph.	Oakland, Neb./Oakland-Craip
* * *	Dan Casterline	M	5-10	205	1/9/64	Soph.	Evergreen, Colo./FHS
* * *	'Mark Schellen	FB	5-10	225	8/5/61	Sr.	Waterloo, Neb. WHS
* * *	Tom Rathman	FB	0-9	220	10/7/62	Soph.	Grand Island, Neb./GIHS
* *	*Irving Fryar	WB	0-9	195	9/28/62	Sr.	Mount Holly, N.I./Rancocas Valley
	'Jeff Smith	IB	5-9	190	3/22/62	Jr.	Wichita, Kan./Southeast
* *	Dan Thayer	S	6-2	185	11/25/63	Soph.	Grand Island, Neb./GIHS
*	*Mike Rozier	IB	5-11	210	3/1/61	Sr.	Camden, N.I./Wilson
*	Charlie Cartwright	CB	5-9	185	5/10/64	Soph.	Olathe, Kan./North
33	*Tim Brungardt	FB	5-11	210	9/8/61	Sr.	Norfolk, Neb./Catholic
	'Dave Burke	CB	5-10	195	11/23/61	1	Layton, Utah/LHS
34	Todd Proffitt	LB	5-11	235	11/29/63	Soph.	Hartford, Conn./Glastonbury
35	Gerald Marfisi	M	5-11	195	12/19/61	Soph.	Omaha, Neb./Central
36	Scott Porter	FB	6-1	225	7/22/62	1. 1	Nebraska City, Neb./NCHS
* 66	Jim Thompson	WB	5-10	185	8/7/62	Ir.	Blair, Neb./BHS
40	Dan McCoy	LB	0-9	205	10/15/62	Soph.	Omaha. Neb./Creighton Pren
41	Pat Borer	FB	5-10	190	3/23/61	Soph.	Falls City, Neb./Lincoln, Neb. HS
42 *	Scott Schoettger	SE	2-7	155	5/28/62	Jr.	Lincoln, Neb./East

Bellevine Neh /West	Cootla Dock Colo (Denglas County	Wahoo Neb WHS	Nebraska City Neb /NCHS	Omaha. Neb./Westside	Lakewood, Calif./LHS	Bassett, Neb./Rocky County	Dix, Neb./DHS	Minneapolis, Minn./Armstrong	San Francisco, Calif./Balboa	Lincoln, Neb./Southeast	Jersey City, N.J./Ferris	Bellevue, Neb./West	Grand Island, Neb./GIHS	Crete, Neb./CHS	Omaha, Neb./Burke	Littleton, Colo./Heritage	Custer, S.D./CHS	Craig, Neb./Lyons	Hermosa Beach, Calif./Manhattan Beach	Omaha, Neb./South	Nebraska City, Neb./NCHS	Omaha, Neb./Gross	Omaha, Neb./Gross	Burr, Neb./Sterling	Mason City, Iowa/MCHS	Denton, Texas/DHS	Bellevue, Neb./East	Lexington, Neb./LHS	Kansas City, Mo./Miege	Lincoln, Neb./Puis X-	Pierce, Neb./PHS	Treynor, Iowa/THS	Franklin, Neb./FHS	Hastings, Neb./HHS
Sonh	T.	Sonh	Sonh	Sonh	Ir.	Soph.	Jr.	Jr.	Jr.	Sr.	Soph.	Jr.	Jr.	Jr.	Jr.	Sr.	Sr.	Sr.	Soph.	Sr.	Soph.	Soph.	Soph.	Sr.	Sr.	Jr.	Soph.	Jr.	Soph.	Soph.	Soph.	Soph.	Soph.	Sr.
4/21/64	11 (01 (60	1/2/63	2/7/64	10/13/63	6/1/62	4/5/63	2/26/62	10/30/61	5/25/62	4/21/61	1/5/62	11/20/62	4/11/62	9/2/63	9/21/60	6/27/62	1/1/61	7/29/61	4/23/63	2/19/61	8/9/62	11/12/61	4/7/63	1/27/61	2/22/61	9/26/61	3/19/64	3/10/62	12/25/63	5/19/62	1/23/62	1/31/62	6/20/63	9/18/60
006	000	233	242	200	200	225	230	250	275	220	220	260	260	235	245	245	275	230	260	260	250	240	260	270	280	290	230	250	260	255	245	215	230	220
6.3	1 0	6-0	0-9	2-9	6-2	0-9	6-3	6-2	6-2	0-9	6-3	9-9	6-3	6-3	6-4	5-11	6-4	5-11	5-11	6-1	6-1	0-9	0-9	6-3	6-3	2-9	6-4	6-3	6-5	6-3	6-3	6-2	6-3	6-1
TB	3 5	LB	I D	D	. п.	I.B	LB	MG	90	O	LB	Ú	90	90	DT	MG	DT	MG	OT	OT	90	90	90	50	OT	OT	TO	DT	DT	OT	DT	TE	DE	TE
Tonn Hollower	*** CI I	Cros Divis	Greg Divis	Dan Wingard	Scott Livingston	Rob Armstrong	*Mark Daum	*Ken Graeber	*Anthony Thomas	*Brad Muehling	Stanley Wade	*Mark Traynowicz	*Harry Grimminger	Jim Dittmer	*Mike Keeler	John Reinhardt	**Doug Herrmann	*Mike Tranmer	Tim Roth	*Iohn Sherlock	Greg Orton	Kevin McCormick	Brian Blankenship	**Dean Steinkuhler	**Scott Raridon	*Mark Behning	Stan Parker	*Rob Stuckey	Chris Spachman	Tom Morrow	Mike Zierke	Todd Frain	Brad Smith	**Monte Engebritson
4.5	2:	44	04	47	48	49	51	52	53	54	55	57	58	59	61	62	63	64	65	99	67	69	20	71	72	73	74	75	92	77	78	80	81	83

NUMERICAL ROSTER (CONT.)

			,				
98	**Dave Ridder	DE	6-1	205	10/26/60	Sr.	West Point, Neb./Central Catholic
87	**Bill Weber	DE	6-1	210	1/11/62	<u>1</u> .	Lincoln, Neb./Southeast
88	*Scott Kimball	SE	0-9	185	12/14/61	<u>Jr.</u>	Camarillo, Calif./CHS
89	Scott Tucker	DE	6-2	215	12/25/62	Soph.	Lincoln, Neb./Northeast
90	*Scott Strasburger	DE	6-1	205	2/14/63	12.	Holdrege, Neb./HHS
91	Rod Yates	SE	0-9	185	6/2/62	Soph.	Sioux City, Iowa/North
92	Don Bourn	TE	6-3	220	6/7/62	Soph.	Ponca, Neb./PHS
93	Gregg Reeves	DE	6-3	210	8/22/63	Soph.	Wahoo, Neb./Neumann
94	Brian Hiemer	TE	6-4	210	9/5/63	Soph.	Shelby, Neb./SHS
95	Rod Reynolds	DT	6-4	230	9/3/62	Soph.	Lexington, Neb./LHS
96	Jim Skow	DT	6-3	225	6/29/63	Soph.	Omaha, Neb./Roncalli
97	Jon Bunger	DT	6-2	235	3/7/63	Soph.	Hildreth, Neb./HHS
86	Dave Dietz	TE	6-1	225	9/25/62	Soph.	Lincoln, Neb./Northeast
66	Ken Shead	MG	0-9	235	2/10/63	Soph.	Plano, Texas/PHS

^{*}Denotes letters earned.

Pronunciation guide


Behning (ben-ing)
Engebritson (ing-guh-brit-son)
Graeber (gray-ber)
Praeuner (Pry-ner)
Rozier (ro-zeer)
Schellen (shuh-leen)

Schoettger (shot-ger) Siebler (seeb-ler) Spachman (spock-man) Steinkuhler (stine-cooler

Stuckey (rhymes with "cookie") Traynowicz (tray-no-witz) Wingard (wing-erd) Zierke (zeer-kee)

64

Husker Offense 1983



Mike Rozier All-America I-Back

Dedication

PAUL SCHNEIDER

The 1983 University of Nebraska Football Guide is dedicated to one of the all-time Cornhuskers—Paul Schneider.

Beloved by athletes and coaches for more than 30 years, "Schnitz" retired during the past school year after serving as head trainer and later as assistant to the director of the Bob Devaney Sports Center.

Two generations of the Cornhuskers suffered the gruff barbs and the warm counsel that were Paul's trademarks. Always the champion of the athlete, he would let a coach know in no uncertain terms if he felt the coach was not treating the player fairly.

And woe to the official who didn't do his job correctly— Schnitz would sound off with vigor, either from the football sideline or the basketball bench. Veteran Big Eight officials still chuckle at some of Paul's caustic reminders of their shortcomings.


First and foremost, however, was Schneider's dedication to the physical well-being of the Husker athletes under his care. Teaming with his friend and co-worker, George Sullivan, Paul saw to it that Nebraska teams were ready to play—physically and mentally.

Following his retirement as trainer in 1976, Paul joined forces with Jim Ross to launch and develop the operations at the Devaney Sports Center, which has become the state's finest sports and entertainment facility.


These days, when former Husker athletes return to campus one of the first people they inquire about is "Schnitz" because he played such a big part in their lives. Coaches like Bill Glassford, Pete Elliott, Bill Jennings, Bob Devaney and Tom Osborne will also tell you that "Schnitz" made invaluable contributions to the Cornhusker program.

It is with these things in mind, and a sense of appreciation for years of service and friendship, that the 1983 Football Guide is dedicated to a great Nebraskan—Paul Schneider.

Husker Defense 1983




Bret Clark, Safety




Irving on the Loose




Traynowicz Leads the Interference




Poised to Strike



Stuckey Sticks 'Em



Weber Wraps Up a Hawkeye




"See Here, Mr. Official, . . ."

1983 Orange Bowl




London Philharmonic Halftime Spectacular





Risher Sacked

Strategy Session




Fryar's Flying






Cornhusker Corners







Convoy by Steinkuhler




Touchdown! Wade Praeuner




Schellen Over the Top




Jeff Smith—Born to Run




Rocked by Ridder



Nate Skates



Sack by Mike Knox



Tom Osborne Nebraska Head Football Coach

PHOTO CREDITS


The University of Nebraska Athletic Department expresses thanks to the Omaha World-Herald, The Lincoln Journal Star and the University of Nebraska Photographic Productions for providing color and black and white photographs for use in the 1983 Football Guide and other Cornhusker publications. Special thanks go to Bob Paskach of the World-Herald and his staff, Randy Hampton and his staff at the Journal-Star, J. Michael Cacak, Richard Voges and Tom Slocum of the NU staff, as well as the members of the NU movie crew, along with Chuck Peterson of Sioux City, Ted Kirk of UPI, Dave Finn and Lynn Dance.

1983-84 Cheerleaders



Pictured above are the co-captains for the 1983-84 University of Nebraska Yell Squad, Kari "Cookie" Koziol of Omaha and Tim Lowry of Doniphan.

Other members of this year's Yell Squad are Denise Atkisson, Waterloo; Bruce Crowther, Lincoln; Bob Denholm, Omaha; Richard Harris, South Bend, Ind.; Chris Hunt, Omaha; Shane Isaacson, Holdrege; Beth McLane, Omaha; Renee Stubblefield, Bellevue; Kathy Tonjes, Newton, Kan.; Tammy West, Lincoln; Donald Kennedy, Omaha; and Shelley Clinch, Grand Island.



Tom Osborne Head Coach

TOM OSBORNE

Head Football Coach Asst. Athletic Director

Tom Osborne enters his second decade as the University of Nebraska's head football coach coming off his most-successful season yet at the Husker helm.

After nine seasons that saw him rank among the top six active coaches in the country in winning percentage, and that saw him guide the Huskers to nine top-10 finishes and a like number of bowl appearances, Osborne's 1982 team posted his best-ever record (12-1-0), won its second-straight Big Eight title (NU has now won 14-straight conference games), beat Louisiana State, 21-20, in the Orange Bowl, finished third in the final polls of both wire services (and second in the New York Times computer rankings), and came within four seconds of possibly winning the coveted, elusive national title when a Penn State touchdown pass dropped the Huskers, 27-24, at University Park, Sept. 25.

Nebraska's 1982 campaign pushed the 46-year-old Osborne's record to 96 wins, 24 losses and two ties for a .795 winning percentage, which ranks him as the third-winningest active coach college coach, behind, ironically, Oklahoma's Barry Switzer (98-17-3 for .843) and Penn State's Joe Paterno (162-34-1 for .825). It's ironic because Osborne's 1983 Huskers open the season against Paterno's Nittany

Lions and close against Switzer's Sooners.

In 1982, Osborne's Huskers put on an offensive show that will be long remembered. Led by an outstanding offensive line, an excellent array of backs finessed and powered their way to 394.3 rushing yards, 518.6 total offense yards and 41.1 points per game—all NCAA-leading marks and Nebraska school records. At the same time, NU's bend-but-not-break defense came up with consistently good efforts and a series of big plays to make the difference in several crucial contests. Called into question at times in certain quarters, the "Black Shirts" nevertheless led the Big Eight in rushing and scoring defense, and ranked fifth by giving up 12.2 points per game.

Under Osborne, Nebraska has extended its string of consecutive top-10 rankings to 13, and consecutive bowl appearances to 14. Before the win over LSU last January, his teams had beaten Texas, 19-3, in the 1974 Cotton Bowl (making him the first coach to take a team to a major bowl in his first year at the helm); beaten Florida, 13-10, in the 1971 Sugar Bowl; lost to Arizona State, 17-14, in the 1975 Fiesta Bowl; beaten Texas Tech, 27-24, in the 1976 Astro-Bluebonnet Bowl; beaten

North Carolina, 21-17, in the 1977 Liberty Bowl; lost to Oklahoma, 31-24, in the 1979 Orange Bowl; lost to Houston, 17-14, in the 1980 Cotton Bowl; beaten Mississippi State, 31-17, in the 1980 Sun Bowl; and lost to national champion Clemson, 22-15, in the 1982 Orange Bowl. His overall bowl record is 6-4, including 5-2 in the "major" bowls.

Only one Osborne-coached team has finished lower than second in the Big Eight—the 1976 team which tied for fourth, but only one game out of a first-ever three-way tie for first. His teams have won or shared the conference title four times

in 10 years (1975, 1978, 1981 and 1982).

He has three times been named Big Eight coach-of-the-year (1975, 1978 and 1980), and three times been named District VI coach-of-the-year by the American Football Coaches Association and Kodak (1978, 1979 and 1980). In addition, in 1978, he was named Bobby Dodds National Coach-of-the-Year by the Atlanta Quarterback Club and Delta Air Lines for his efforts toward the advancement of the higher and more notable aspects of college coaching.

In 1982, he was the first recipient of the Distinguished Nebraskalander Award from the Nebraskaland Foundation and in 1983 he was named national coach-of-

the-year by the Fellowship of Christian Athletes.

Osborne, who graduated from Hastings College in 1959 before logging pro time with the Washington Redskins and San Francisco 49ers, joined Devaney as an assistant in 1962. In 1965 he received his Ph.D. in educational psychology, then elected football coaching as a career. He coached the Husker receivers and helped build the NU offense into one of the most potent in the nation during the 1970 and 1971 national championship years.

While Osborne was a newcomer to the head coaching ranks in 1973, he was no stranger to Nebraska football. Osborne was a member of Bob Devaney's incomparable staff for 11 years—the last six as a key organizer of a steamroller offense.

During his tenure on the Devaney staff, Osborne headed the passing game strategy and coached the receivers. When Devaney announced his retirement from coaching in favor of full-time athletic director duties following the 1971 season, he announced Osborne as his designated successor. Osborne served as assistant head coach and director of recruiting in Devaney's final campaign in 1972, then took the

head coaching reins in 1973.

An outstanding high school athlete at Hastings High School in the mid 1950s. Osborne was named Nebraska prep Athlete of the Year. Passing up major college offers, Osborne became the star quarterback and basketball player for Hastings College where both his father and grandfather had matriculated. At Hastings, he played both football and basketball for Coach Tom McLaughlin, who was elected to the Nebraska Football Hall of Fame in 1982. In 1959 he was named State College Athlete of the Year—the first athlete in Nebraska history to win both the high school and college honor.

Following graduation from Hastings with a bachelor's degree, Osborne played two years with the Washington Redskins and one year with the San Francisco

49ers as a flankerback before returning to Nebraska.

In 1962 he contacted Bob Devaney and secured a position as a graduate assistant on the Husker staff. He continued in that capacity until he obtained his master's degree in 1963. Continuing his dual role in education and football coaching, Osborne gained his doctorate in 1965 and, holding the academic rank of instructor of educational psychology in Teacher's College, was a half-time coach.

Osborne, born Feb. 23, 1937, elected to pursue coaching full-time in 1967 and became the Huskers' receivers coach, a decision that NU fans have applauded

since.

Married to the former Nancy Tederman, Osborne is the father of a son, Mike and daughters, Ann and Susie.

TOM OSBORNE'S CAPSULE BIOGRAPHY

Years at Nebraska: Starting 22nd, with 10 years as head coach and a record of 96-24-2. Fifth year as an assistant athletic director. In January of 1972, he was elevated to assistant head coach and Bob Devaney named him as his successor.



Osborne served on Devaney's staff from 1962 to 1966 as a graduate assistant, then became full-time receiver coach in 1967.

Previous Coaching Experience: None, prior to joining Nebraska staff in 1962.

Playing Career: High School—3 years at Hastings, Neb., where he was an outstanding athlete in several sports; named Nebraska High School Athlete of the Year; College—4 years as star quarterback for Hastings College; also twice named State College Athlete of the Year (first person to win both the Prep and College honors); Professional—3 years, two with Washington Redskins and one with San Francisco 49ers as a flankerback.

Education: Hastings, Neb., High School; B.A. from Hastings College in 1959; M.A. from University of Nebraska in 1963; Ph.D. from University of Nebraska in 1965.

Military Service: U.S. Army.

Born: Feb. 23, 1937.

Family: Coach Osborne is married to the former Nancy Tederman and is the father of a son, Mike, and daughters, Ann and Susie.

Office Phone: 402-472-3116

OSBOR	NE'S	BOWL	RECORD

Games	Won	Lost	Tied	Pct.	Pts.	Opp.
10	6	4	0	.600	199	178

RECORD AGAINST MAJOR CONFERENCES

		BIG T	EN CONFE	RENCE		
Games	Won	Lost	Tied	Pct.	Pts.	Opp.
13	11	2	0	.846	511	132
		SOUTHV	VEST CON	FERENCE		
6	5	1	0	.833	211	78
	WI	ESTERN A	THLETIC C	ONFEREN	CE	
3	2	1	0	.667	106	42
		SOUTHEA	STERN CO.	NFERENCE		
9	7	1	1	.833	173	114
		PACIFIC	C-10 CONF	ERENCE		
4	3	1	0	.750	147	65
	A	TLANTIC	COAST CO	NFERENC	E	
3	2	1	0	.667	67	53



Orange Bowl Victory Ride

WINNINGEST ACTIVE I-A COACHES

(Minimum 5 years as Division I-A coach; record at four-year colleges only)

								Bowls		
	Coach, College	Yrs.	Won	Lost	Tied	Pct.*	W	L	T	
1.	Barry Switzer, Oklahoma	10	98	17	3	.843	6	2	0	
	loe Paterno, Penn State	17	162	34	1	.825	10	4	1	
	Tom Osborne, Nebraska	10	96	24	2	.795	6	4	0	
4.	Bo Schembechler, Michigan	20	171	45	6	.784	2	8	0	
5.	이 그 이 그 이 이번에 하나 하나, 이 이 이번에 가지 않는데 하는데 되었다.	5	36	10	1	.777	2	1	0	
6.	Herb Deromedi, Central Michigan	5	41	12	2	.764	0	0	0	
7.	Dick Crum, North Carolina	9	76	26	2	.740	6	0	0	
8.		11	94	36	1	.721	2	5	0	
9.	Jackie Sherrill, Texas A&M	7	58	23	1	.713	4	1	0	
	Vince Dooley, Georgia	19	151	59	6	.713	5	9	0	
11.		17	132	54	0	.710	3	3	0	
12.	Terry Donahue, UCLA	7	55	22	4	.704	1	2	1	
	Fred Akers, Texas	8	65	29	1	.689	2	5	0	
14.	Jim Young, Army	9	69	32	1	.681	3	0	0	
15.	Pat Dve, Auburn	9	68	32	1	.678	2	0	0	
	Lou Holtz, Arkansas	13	100	48	5	.670	5	4	2	
17.	Bobby Collins, SMU	8	59	30	3	.658	1	1	0	
18.		11	84	44	0	.656	3	4	0	
19.	Don James, Washington	12	90	47	1	.656	4	2	0	
20	Frank Burns, Rutgers	12	81	44	2	.646	0	1	1	
21.	Charley Pell, Florida	11	74	40	3	.645	2	3	0	
22		21	144	79	8	.641	6	3	1	
23	Bill Mallory, Northern Illinois	13	89	50	1	.639	1	2	0	
24	John Cooper, Tulsa	6	42	24	0	.636	0	0	0	
	Don Nehlen, West Virginia	12	77	47	4	.617	1	1	0	
	entrance of the state of the state of the state of									

^{*}Ties count 1/2 win, 1/2 loss in computing percentages.

TOM OSBORNE'S RECORD LOG

LIFETIME AND NEBRASKA (1973-82)

	Games	Won	Lost	Tied	Pct.	Pts.	Opp.	
	122	96	24	2	.795	3,959	1,563	
	1982 (12-1-0)			1981 (9-3-0))		1980 (10-2-0)	
42	lowa	7. H	7	Iowa	10 A	55	Utah	9 H
68	New Mexico State	0 H	34	Florida State	14 H	57	Iowa	0 H
24	Penn State	27 A		Penn State	30 H	21	Penn State	7 A
41	Auburn	7 A	17	Auburn	3 H	14	Florida State	17 H
40	Colorado	14 A		Colorado	OH	54	Kansas	0 A
42	Kansas State	13 H	49	Kansas State	3 A	48	Oklahoma State	7 H
23	Missouri	19 H	6	Missouri	0 A	45	Colorado	7 A
52	Kansas	0 A	31	Kansas	15 H	38	Missouri	16 H
48	Oklahoma State	10 H		Oklahoma State	7 A	55	Kansas State	8 H
48	Iowa State	10 A	31	Iowa State	7 H	35	Iowa State	0 A
28	Oklahoma	24 H	37	Oklahoma	14 A	17	Oklahoma	21 H
37	Hawaii	16 A		ORANGE BOY	WI.		SUN BOWL	
	ORANGE BOWL		15	Clemson	22	31	Mississippi St.	17
21	LSU	20	.,	caromidan			monapp or	3.5
	1979 (10-2-0)			1978 (9-3-0)		1977 (9-3-0)	
35	Utah State	14 H	3	Alabama	20 A	10	Washington State	19 H
24	Iowa	21 A		California	26 H	31	Alabama	24 H
42	Penn State	17 H		Hawaii	10 H	31	Baylor	10 H
5.7	New Mexico State	0 H		Indiana	17 A	31	Indiana	13 H
42	Kansas	0 H	23	Iowa State	0 A	26	Kansas State	9 A
36	Oklahoma State	0 A	48	Kansas State	14 H	21	Iowa State	24 H
38	Colorado	10 H		Colorado	14 A	33	Colorado	15 H
23	Missouri	20 A	22	Oklahoma State	14 H	31	Oklahoma State	14 A
21	Kansas State	12 A	63	Kansas	21 A	21	Missouri	10 A
34	Iowa State	3 H	17	Oklahoma	14 H	52	Kansas	7 H
14	Oklahoma	17 A	31	Missouri	35 H	7	Oklahoma	38 A
	COTTON BOWI.			ORANGE BOY	WL		LIBERTY BOWL	
14	Houston	17	24	Oklahoma	31	21	North Carolina	17
	1976 (9-3-1)			1975 (10-20)		1974 (9-3-0)	
6	LSU	6 A	10	LSU	7 H	61	Oregon	7 H
45	Indiana:	13 A.	45	Indiana	0 H	20	Wisconsin	21 A
64	TCU	10 H	.56	TCU	14 H	49	Northwestern	7 H
17	Miami	9 H	31	Miami	16 H	54	Minnesota	7 H
24	Colorado	12 A	16	Kansas	0 H	10	Missouri	21 H
51	Kansas State	0 H		Oklahoma State		56	Kansas	0 A
24	Missouri	34 H	63	Colorado	21 H	7	Oklahoma State	3 H
3.1	Kansas	3 A	30	Missouri	7 A	31	Colorado	15 A
14	Oklahoma State	10 11		Kansas State	0 A	23	Iowa State	13 A
28	Iowa State	37 A	52	Iowa State	0 H	35	Kansas State	7 H
17 68	Oklahoma Hawaii	20 H	10	Oklahoma	35 A	14	Oklahoma	28 H
				FIESTA BOY	VL		SUGAR BOWL	
	ASTRO BLUEBONN BOWL	ET	14	Arizona State	17	13	Florida	10
27	Texas Tech	24						

1973 (9-2-1)

No. Carolina St.

Oklahoma State

COTTON BOWL

Wisconsin

Missouri

Colorado Iowa State

Kansas State Oklahoma

48 Minnesota

13 11

14 H

16 H

7 A 13 A

9.11

17 A 16 H

7 H

27 A

3

40 UCLA

31

20

12 10 Kansas

17 28

50

19 Texas

TOM OSBORNE'S CAREER RECORD **AGAINST ALL OPPONENTS (1973-82)**

BIG EIGHT OPPONENTS

	Won	Lost	Tied	Pct.	NU	Opp.
Colorado	10	0	0	1.000	413	124
Iowa State	8	2	0	.800	326	101
Kansas	10	0	0	1.000	407	55
Kansas State	10	0	0	1.000	399	87
Missouri	6	4	0	.600	218	176
Oklahoma*	3	-8	0	.273	185	269
Oklahoma State.	9	0	1	.950	305	102
Totals (10 years)*d.	56	14	1	.796	2.253	914
1	NON-CO	NFERENC	CE OPPON	NENTS		
Alabama	- 1	1	0	.500	34	44
Arizona State*	0	1	0	.000	14	17
Auburn	2	0	0	1.000	58	10
Baylor	1	0	0	1.000	31	10
California	î	0	0	1.000	36	26
Clemson*	0	1	0	.000	1.5	22
Florida*	1	0	0	1.000	13	10
Florida State	1	1	0	.500	48	32
Hawaii	3	0	0	1,000	161	29
Houston*	0	1	0	.000	14	17
Indiana	4	0	0	1.000	190	43
lowa	3	1	0	.750	130	38
LSU*	2	0	1	.833	37	33
Miami (Fla.)	2	0	0	1.000	48	25
Minnesota	2	0	0	1.000	102	7
Mississippi State*	1	0	0	1.000	31	17
New Mexico State	2	0	0	1.000	125	0
North Carolina*	1	0	0	1.000	21	17
North Carolina State	1	0	0	1.000	31	14
Northwestern	1	0	0	1.000	49	7
Oregon	1	0	0	1.000	61	7
Penn State	2	2	0	.500	111	81
Texas*	1	0	0	1.000	19	3
Texas Christian	2	0	0	1.000	120	24
Texas Tech*	1	0	0	1.000	27	24
UCLA	1	0	0	1.000	40	13
Utah	1	0	0	1.000	55	9
Utah State	1	0	0	1.000	35	14
Washington State	0	1	0	.000	10	19
Wisconsin	1	- 1	0	.500	40	37

Non-conference Totals	40	10	120	.794	1.706	649
(10 years)	40	10	1	1/34	1,700	043
(10 years) , , , , , , , , , , , , , , , , , , ,	56	14	1	.796	2.253	914
Totals (10 years)	96	24	2	.795	3,959	1.563



^{*}Includes bowl game.

1983 NEBRASKA TRAVEL PLANS

KICKOFF CLASSIC (Penn State)

Saturday, Aug. 27-Fly to Newark, N.J.

HEADQUARTERS: Saddlebrook Marriott (201-843-9500)

Tuesday, Aug. 30-Return to Lincoln

MINNESOTA

Friday, Sept. 16—Leave Lincoln, 3 p.m. (CDT), arrive Minneapolis 4:30 p.m.

HEADQUARTERS: Marriott Hotel, Bloomington (612-854-7441)

Saturday, Sept. 17—Leave Minneapolis after game, arrive Lincoln approximately 12:30 a.m., Sept. 18.

OKLAHOMA STATE

Friday, Oct. 7-Leave Lincoln 1 p.m. (CDT), arrive Stillwater 2 p.m.

HEADQUARTERS: Holiday Inn, Stillwater (405-372-0800)

Saturday, Oct. 8—Leave Stillwater after game, arrive Lincoln approximately 6:30 p.m.

MISSOURI

Friday, Oct. 14—Leave Lincoln, 1 p.m. (CDT), arrive Columbia/Jefferson City 2 p.m.

HEADQUARTERS: Holiday Inn-East, Columbia (314-449-2491)

Saturday, Oct. 15—Leave Columbia after game, arrive Lincoln approximately 7 p.m.

KANSAS STATE


Friday, Oct. 27—Leave Lincoln, 1 p.m. (CDT), arrive Manhattan 4 p.m. (Bus) HEADQUARTERS: Holiday Inn, Manhattan (913-539-5311)

Saturday, Oct. 28—Leave Manhattan after game, arrive Lincoln approximately $8:30~\mathrm{p.m.}$

OKLAHOMA

Friday, Nov. 25—Leave Lincoln 2 p.m. (CST), arrive Oklahoma City 3:30 p.m. HEADQUARTERS: Holiday Inn-East, Midwest City (405-737-4481)
Saturday, Nov. 26—Leave Norman after game, arrive Lincoln approximately 10 p.m.





HUSKER COACHING STAFF

CHARLIE McBRIDE

DEFENSIVE LINE AND COORDINATOR



Year at Nebraska-Seventh, second as defensive coordinator.

Previous Coaching Experience—McBride served six years (1970-75) as offensive line coach at the University of Wisconsin under coach John Jardine before becoming the Badgers' defensive line coach and defensive coordinator in 1976. Prior to his years at Wisconsin, McBride coached three seasons (1967-69) at Arizona State under head coach Frank Kush. Before that, he was a graduate assistant at Colorado and a prep coach at Fenger High School in Chicago.

Playing Career—High School: Four-letterman (football, basketball, baseball, and track) at Morgan Park High School in Chicago, Ill., where he earned prep All-America honors in football and baseball; college: three years with the Colorado Buffaloes; end and punter—McBride was an All-Big Eight selection in 1961 when the Buffs won the title and played in the 1962 Orange Bowl; professional: one year with the Denver Broncos.

Education—Morgan Park High School, Chicago, Ill.; B.S. from the University of Colorado in 1962.

Family—Married to the former Deborah Anne Denniston of Barrington, Ill., Coach McBride is the father of three sons: Mike, Jeff, and David.

Office Phone: 402-472-3116.

GEORGE DARLINGTON

DEFENSIVE ENDS COACH



Year at Nebraska-11th.

Previous Coaching Experience—High School: Two years at Johnson Regional High School, Clark, N.J.; College: Four years at Lebanon Valley, Pa., College, one year at Dartmouth, four years at San Jose State, all as an assistant coach.

Playing Career—Lettered at Rutgers in 1959 and 1960; also lettered twice in lacrosse and was a third-team All-American in 1961.

Education—Stonewall Jackson High School, Charleston, W. Va., 1957; B.S. in history and physical education from Rutgers University in 1961; M.A. in education from Stanford University in 1962.

Family—Coach Darlington and his wife, Susan, have three children, Lisa, 21, David, 18, and Julia 13.

Office Phone: 402-472-3116 (Home: 489-1006).

CLETUS FISCHER

OFFENSIVE LINE AND KICKERS COACH



Year at Nebraska—24th and 15th as offensive line and kicking coach after two years as head freshman coach (8-0-0).

Previous Coaching Experience—College: two years at the University of Nebraska under Bill Jennings before joining Bob Devaney's staff in 1962; high school: St. Edward, Neb., Columbus St. Bonaventure (Neb.), Omaha South (Neb.), Midland, Texas.

Playing Career—High School: three years at St. Edward (Neb.); college: four years at the University of Nebraska; professional: one year with the New York Giants of the NFL; halfback.

Education—St. Edward (Neb.) High; B.S. from University of Nebraska in 1949; M.S. from University of Nebraska in 1957.

Family—Coach Fischer, the eldest of four brothers who played for the Cornhuskers—Kenny, Rex and Pat (formerly with the Washington Redskins)—is married to the former Doris Heller and is the father of four sons—Pat, Mike, Tim and Dan—and two daughters—Kerry and Kathleen. Son, Pat, lettered as a defensive back with the 1972 and 1973 Huskers. Tim was a three-year letterman (1976-77-78) as a defensive back and Dan also played for the Huskers as a defensive back. Kerry lettered in softball at Nebraska, and Kathleen is a member of the Huskerettes, a dance/spirit group famed for basketball half-time shows.

Office Phone: 402-472-3116 (Home: 489-4159)

GENE HUEY

RECEIVERS COACH



Year at Nebraska-Seventh.

Previous Coaching Experience—College: Four years (1970-73) on the coaching staff of the University of Wyoming as graduate assistant and freshman coach, his alma mater; and three years (1974-1976) at the University of New Mexico as receivers coach.

Playing Career—High School: lettered in football, basketball and track at Uniontown, Pa., where his cousin Ben Gregory, former Husker running back, and Stu Lantz, past NU basketball star, also attended; college: three years (1965-68) as a wide receiver and defensive back at Wyoming under Lloyd Eaton; professional: two years with the St. Louis Cardinals, Minnesota Vikings, and San Diego Chargers. While at Wyoming, Huey set 13 school receiving records. He played both offense and defense and was the first two-way player in the history of the Western Athletic Conference to make All-WAC on offense in 1967 and All-WAC defense in 1968. Co-captained the 1968 team which won the third-straight WAC championship. Played in 1968 All-American and Shrine East-West games. Huey was named to the 1968 Nebraska All Opponent Team for his efforts in NU's 13-10 victory.

Education—High School in Uniontown, Pa. (1965); B.S. from the University of Wyoming in 1971.

Office Phone: 402-472-3116

JOHN MELTON

LINEBACKER COACH



Year at Nebraska—22nd and 13th as varsity linebacker coach. From 1973-76, Coach Melton was the tight end and wingback coach. Melton also served five years (1962-66) as head freshman coach with a record of 12-2-0.

Previous Coaching Experience—College: five years, all at Wyoming under Bob Devaney; high school: six years, all at Thermopolis, Wyo. (47-13-0). His NU freshman teams posted a 12-2-0 record in five years.

Playing Career—High School: three years at Union High in Burgettstown, Pa.; college: three years at the University of Wyoming; fullback.

Education—Union High School, Burgettstown, Pa.; B.S. from University of Wyoming in 1951.

Military Service—U.S. Army (Infantry), WWII.

Family—Coach Melton is married to the former Beverly Waln and is the father of two daughters, Cindy and Margi, and a son, Mike. John is the grandfather of twins.

Office Phone: 402-472-3116 (Home: 423-6114).

JACK PIERCE

OFF-CAMPUS RECRUITING



Year at Nebraska-Sixth, and first as Huskers' off-campus recruiter.

Previous Coaching Experience—Cobb High School, Anniston, Ala., 1970-1972, Anniston High School, Anniston, Ala., 1973-1977, Lincoln High School, Lincoln, Neb., 1978.

Playing Career—At Huron, S.D., College, he lettered in baseball and football. Prepped at Sacred Heart High School in Waterbury, Conn.

Education—Graduated Watertown High School, Watertown, Conn., in 1963. Received B.S. degree in physical education from Huron College. Received M.A. in education administration from Jacksonville State University, Jacksonville, Ala., 1976. Specialist degree in education administration in 1977, Jacksonville State University, Jacksonville, Ala.

Family—Pierce is married to the former Victoria Schinkel and has a daughter, Audra Lee, and a son, Justin.

Office Phone: 402-472-3116 (Home: 488-8942).

FRANK SOLICH

OFFENSIVE BACKFIELD COACH



Year at Nebraska—Fifth and first as offensive backfield coach after four years as head freshman coach. Solich's freshman record was 19-1 and his teams were 5-0 in 1980, 1981 and 1982.

Previous Coaching Experience—Head coach, Holy Name High School, Omaha, Neb., 1966-68; head coach Southeast High School, Lincoln, Neb., 1968-1979.

Playing Career—High School: Three years at Holy Name High School in Cleveland, Ohio, where he won all-city, all-state, All-American honors. College: Three years varsity letterman for the Nebraska Cornhuskers, earning first team All-Big Eight honors in 1965 as a fullback. Frank was co-captain of Nebraska's 1965 undefeated football team and was named outstanding senior back following the season. He held Nebraska's single game rushing record (204 yards) until 1975. Frank was also a Nebraska baseball letterman.

Education—High School: Holy Name, Cleveland, Ohio; College: B.S. from University of Nebraska in 1966, M.Ed. from University of Nebraska in 1972.

Family—Solich is married to the former Pamela Wieck of Beatrice, Neb. They have two children, Cindy 16, and Jeffrey, 12.

Office Phone: 402-472-3116 (Home: 483-1402).

MILT TENOPIR

OFFENSIVE LINE COACH



Year at Nebraska-10th.

Previous Coaching Experience—12 years in the high school coaching profession in Kansas, Colorado and Nebraska. 76-34-1 record. Coached Colorado All-Star Game 1968 and Nebraska Shrine Game 1972 and 1974.

Playing Career—Four years at Harvard High School where he lettered in football, basketball, and track. Four years at Sterling College, football, basketball, track.

Education—Attended Harvard H.S., and received his B.S. from Sterling College in Sterling, Kansas. Did graduate work at K-State, Adams State and Western State.

Family—Tenopir is married to the former Ruth Jensen. They have three children, Kim, 21, Todd, 20, and Pamela, 16.

Office Phone: 402-472-3116 (Home: 466-0985).

BOB THORNTON

SECONDARY COACH



Year at Nebraska-Third.

Previous Coaching Experience—In 1974 Thornton was an assistant coach at Nebraska Wesleyan. From 1975-1977 he served as an assistant at Nebraska. He was an assistant under Homer Smith at the U.S. Military Academy in 1978, and in 1979 and 1980 he was an assistant at Western Illinois.

Playing Career—Star safety for Nebraska during 1972 and 1973. Played in 1974 All-American Bowl. Also played at Harbor, Calif., Junior College and prepped at Narbonne High School in Los Angeles. Following his career at Nebraska, Thornton tried out with the Washington Redskins.

Education—Graduated from the University of Nebraska with a degree from Teachers College and a major in physical education.

Family—Bob and his wife, Kathy, have a daughter, Amanda, 3.

Office Phone: 402-472-3116 (Home: 483-5125)

DAN YOUNG

FRESHMAN COACH



Year at Nebraska-First.

Previous Coaching Experience—Head Coach, Barneston, Neb., High School, 1962-64 (25-3). Assistant coach, St. Paul, Neb., High School, 1965. Assistant coach, Omaha Westside High School, 1966. Head coach Omaha Westside, 1967-83 (55-11). Westside was in the state playoffs five of his six years, reached the championship game three times and won the state title in 1981 and 1982 with a combined record of 24-0. Metro Omaha coach-of-the-year in 1979, 1981 and 1982. Assistant coach in Nebraska Shrine Bowl in 1980, Head coach in 1983.

Playing Career—High School: Primrose, Neb., High School. College: Kearney State College.

Education—High School: 'Primrose, Neb., High School, 1958. B.S., Kearney State College, 1962. Has done graduate work at the University of Nebraska—Omaha, University of Missouri and Reed College, received a masters of liberal studies from Reed College, 1972. Currently working on masters' degree in computer science at the University of Nebraska—Lincoln.

Family—Young is married to the former Carolyn Sue Scaggs of Hastings, Neb., and has a son, Jeff, and a daughter, Kris.

Office Phone: 402-472-3116 (Home: 397-5534).

BOYD EPLEY

ATHLETIC DEPARTMENT STRENGTH AND CONDITIONING COACH



Year at Nebraska-14th.

Coaching Experience—College: Two years at Nebraska as graduate assistant. Has developed year-round strength programs for all men's and women's sports. Coordinates the co-ed physical education weight training classes. Founder and former President of the National Strength and Conditioning Coaches Association. Epley was voted National Strength Coach of the Year in 1980.

Athletic Career—High School: Football and track at Alhambra H.S., Phoenix, Ariz., Junior College: Pole vaulter and captain for Phoenix College. College: Nebraska record holder as a junior. Back injury as a senior turned him to strength training which led to three years of A.A.U. olympic lifting, powerlifting and physique competition.

Education—High School: Alhambra High School, Phoenix, Ariz.; Junior College: A.A. from Phoenix College, 1968; College: B.S. from the University of Nebraska, 1970; M.A. from the University of Nebraska, 1972.

Family—Boyd is married to the former Jane Lilyhorn of Holdrege and they are the parents of a one year old son, Jay Robert.

Office Phone: 402-472-3333 (Home: 488-4892).

MIKE ARTHUR

ASSISTANT STRENGTH COACH ATHLETIC DEPARTMENT



Year at Nebraska—Eighth as assistant strength coach after serving three years as Graduate Assistant.

Coaching Experience—Mike's first year was spent supervising the recreational lifting, his second year he taught co-ed weight training classes, his third year he supervised the Devaney Sports Center weight room. Mike's responsibilities now center around helping Nebraska football players reach their full potential. He is Chairman of the NSCA Testing and Evaluation Committee.

Athletic Career—Most valuable lifter as a freshman. Mike retired from competition after winning the national collegiate championships and setting a world record deadlift.

Education—BS in physical education from UNL.

STEVE PEDERSON

RECRUITING COORDINATOR



Year at Nebraska—Third, second as recruiting coordinator. Previously worked six months as publications coordinator/sports information assistant.

Previous experience—Worked four years as a student assistant in the Husker Sports Information Office, and spent one year (1981-82) as director of public relations at Ak-Sar-Ben in Omaha.

Education—North Platte High School, North Platte, Neb. B.S. from the University of Nebraska in 1980.

Family—Married to the former Tami Osborne of Omaha, and they are the parents of an infant son, Mark.

Office phone: 402-472-3116 (home: 402-489-1680).

FOOTBALL SECRETARIES



Ioni Holtzen



Mary Lynn Wininger



Terri Simmons



Pat Sudman

URSULA WALSH

ATHLETIC DEPARTMENT ACADEMIC COUNSELOR



Year at Nebraska-12th.

Previous Teaching Experience—College—nine years, University of Nebraska Department of Educational Psychology; High School—Omaha Cathedral, Minneapolis, Minn., Mobile, Ala.; Elementary School—Wausau, Wis., Chicago, Ill.

Education—B.A. Rosary College, River Forest, Ill., 1958; M.A. College of St. Thomas, St. Paul, Minn., 1964; M.Ed. University of Minnesota, Minneapolis, Minn., 1969; Ph.D University of Nebraska, 1975.

Office Phone: 402-472-2042 (Home: 475-2734).



BOB DEVANEY

Athletic Director University of Nebraska

One of the greatest coaches in the history of American football, Bob Devaney—who was enshrined in the National Football Hall of Fame in 1981—is now turning his vast energies toward supervision of the entire athletic program at the University of Nebraska. Devaney heads both the men's and women's athletic programs.

Nebraska has one of the finest athletic plants in the nation, thanks to Devaney's inspiration and leadership during the past 21 years. The last three years, the Huskers won the Big Eight all-sports championships.

Since Devaney became athletic director in 1967, Nebraska's Memorial Stadium has been enlarged to a capacity of 73,640 and an AstroTurf field, huge press box and scoreboard have been added.

Since 1967, the Cornhuskers have added a multi-purpose office building at the south end of Memorial Stadium, an outdoor track facility—Ed Weir Stadium—and a new baseball park—Buck Beltzer Field—with an AstroTurf infield and grand-stands, as well as a new softball stadium for the women's program.

Devaney also spear-headed a drive for the new multi-purpose complex that resulted in the Nebraska Legislature voting a cigarette tax to finance a 14,438-seat basketball arena, with adjacent swimming complex and indoor track plant. The result of his efforts was the Nebraska Sports Complex, which opened its doors in the fall of 1976. Besides the basketball arena, the NU Sports Complex, located on the Nebraska State Fairgrounds, houses a 220-yard synthetic track with seating for 4,500, a 25 meter x 25 yard swimming pool, and practice areas for the wrestling and gymnastics teams. In 1978, the Complex was renamed—by a vote of the Board of Regents—the Bob Devaney Sports Center.

Few coaches ever achieved the success Devaney did as headmaster of the Nebraska Cornhuskers from 1962 to 1972. During most of that span he was the "winningest coach in the nation," based on percentage of victories. He wound up with three straight Orange Bowl wins to go with his amazing record of nine bowl trips in 11 years, eight Big Eight titles, two national championships, two Outland Award winners, a Lombardi Trophy winner, a Heisman Trophy winner and numerous coach of the year and similar honors. Twice his teams won four straight Big Eight titles—1963-1966 and 1969-1972.

In his final season, Devaney's 1972 Huskers went 9-2-1 with a 40-6 win over Notre Dame in the Orange Bowl, and Bob led the nation's active coaches with a lifetime record of 136-30-7 for an .806 winning percentage. That year, too, Johnny Rodgers won the Heisman Trophy and Rich Glover swept the Outland and Lombardi Trophies.

Devaney was named Coach of the Year by the Walter Camp Foundation, the Washington Touchdown Club and the Football Writers Association after Nebraska's Cornhuskers were undefeated in 13 games in 1971, sweeping to the national championship after winning the Game of the Century against Oklahoma, 35-31.

It was the second-straight national championship for Nebraska. The 1970 team was also undefeated (11-0-1), and during the span of 1969 to 1972, the Huskers went 32 games without a defeat. After Nebraska defeated LSU in the 1971 Orange Bowl game to win its first national title, former President Richard Nixon came to Lincoln to bestow a presidential plaque upon Devaney and co-captains Dan Schneiss and Jerry Murtaugh.

The Devaney Huskers reaped countless honors during those two years—AP and UPI trophies, the Grantland Rice Trophy, the MacArthur Bowl, Big Eight and Orange Bowl trophies and Coach of the Year by the Football News.

All Star games were old hat for Devaney who coached in many post-season classics such as the Hula Bowl, the Coaches All America, the All America Bowl, the Blue-Gray and the Shrine East-West. He also coached the College All Stars against the NFL Champion Dallas Cowboys in the 1972 Chicago game.

At Nebraska, Devaney's teams won 101, lost 20 and tied two in 11 years, following his 35-10-5 record at Wyoming. He never had a losing season at Nebraska and he directed three undefeated teams—in 1965, 1970 and 1971. In 11 years Devaney's teams went to nine post-season games, winning six and losing three. The Huskers played in the Gotham Bowl, Cotton Bowl, Sugar Bowl, Sun Bowl and four times in the Orange Bowl with Devaney at the helm.

Under Devaney's outstanding leadership, too, the Cornhuskers produced 22 All-America players and 72 All Big Eight selections in 10 years.

Devaney played football as an end at Alma College in Michigan, graduating with a B.S. in 1939.

After starting his coaching career at Big Beaver, Mich., High, Devaney moved to Keego Harbor and Saginaw before spending seven years at Alpena High where his teams had a 52-9-0 record. He then joined Biggie Munn, and later Duffy Daugherty, at Michigan State before becoming head coach at Wyoming in 1957.

Devaney is married to his college sweetheart, the former Phyllis Wiley. His son, Mike, and daughter Patricia, are both graduates of the University of Nebraska. He's a grandfather, too, with Mike's family including a daughter and a son.

NEBRASKA ATHLETIC DIRECTORS

 1928-1931—H. D. Gish
 1954-1960—J. W. Orwig

 1932-1936—D. X. Bible
 1961
 —Charles Miller and

 1937-1942—L. McC Jones
 Joseph Soshnik

 1942-1947—A. J. Lewandowski
 1962-1966—Tippy Dye

 1948-1953—George (Potsy) Clark
 1967 —Bob Devaney

BOB DEVANEY'S CAPSULE BIOGRAPHY

Years at Nebraska: Starting 22nd, and 16th as athletic director. Nebraska football coach 1962-1972 with record of 101-20-2. Lifetime record 136-30-7 for .806, best in nation when he retired. Won Big Eight in 1963-64-65-66 and 1969-70-71-72. Won national titles in 1970 and 1971. Nine bowl games with a 6-3 record.

Previous Coaching Experience: College—5 years (1957-62) at the University of Wyoming where his teams had a 35-10-5 record; 4 years (1953-57) at Michigan



State University as an assistant to both Biggie Munn and Duffy Daugherty; high school—2 years at Big Beaver High in Birmingham, Mich., 4 years at Keego Harbor, Mich., 1 year at Saginaw, Mich., 7 years at Alpena, Mich. (Alpena record: 52-9-0).

Playing Career: High school—3 years at Saginaw, Mich., High; 3 years at Alma (Mich.) College. end.

Education: Graduate of Saginaw, Mich. High School: college—B.S. from Alma (Mich.) College in 1939.

Honors: Inducted into The National College Football Hall of Fame 1981. General Neyland Award for outstanding contributions to college football. 1980. National "Coach of the Year" (Football News) 1970 and 1971 (TD Club of

Washington, FWAA, Walter Camp, Helms United Savings): Big Eight "Coach of Year" in 1962, 1963, 1964, 1970 and 1971; NCAA District 5 "Coach of the Year" in 1963, 1964, 1965, 1966, 1970 and 1971; head coach of the Blue team in the 1962 Blue-Gray game; associate coach in 1966 Hula Bowl game; associate on the West staff for the 1963 and 1966 American Coaches Association All-American Bowl game, and head coach of the West team in the 1964, 1967 and 1971 games; head coach of College All-Stars in Chicago, 1972; has the best winning percentage of active major coaches (.806 on 136-30-7); had been named to head coach of the West squad in the 1965 Shrine East-West game at San Francisco but had to decline when NU went to Orange Bowl. Head coach of West in 1968 Shrine game and guided his team to an 18-7 upset over the East. Head coach of West squad in 1971 Coaches All-American Game at Lubbock, Texas, and won 33-28. Winning head coach of North in 1971 All-American Bowl at Tampa. Head coach in 1972 Hula Bowl and won 24-7.

Family: Married to the former Phyllis Wiley, a classmate at Alma College, Coach Devaney is the father of a son, Mike, and a daughter. Patricia, both graduates of the University of Nebraska. Son Mike is the father of a young daughter and son, installing Coach Devaney in the grandfather class. Daughter Patricia is Associate Dean for Research and Graduate Studies at Stanford University.

Coach Bob Devaney's Record Led the Nation

				LIFETIME				
Ga	imes Won		Lost	Tied	Pct.		Pts. C)pp.
1	73 136		30	7	.806		4,378 1,	838
				AT NEBRASK	A			
	1962			1963			1964	
-0	South Dakota		- 4		2			
53 25	Michigan	13	58 14	South Dakota St. Minnesota	7	56 26	South Dakota Minnesota	21
36	lowa State	22	21	Iowa State	7	-	Iowa State	- 1
19	No Car. State	14	13	Air Force	17	28	South Carolina	
26	Kansas State	6	28	Kansas State	6	47	Kansas State	1
31	Colorado	6	41	Colorado	6	21	Colorado	- 4
7	Missouri	16	13	Missouri	12	9	Missouri	
40	Kansas	16	23	Kansas	9	14	Kansas	9
14	Oklahoma State	.0	20	Oklahoma State	16	27	Oklahoma State	1
6	Oklahoma	34	20	Oklahoma	20	7	Oklahoma	1
	GOTHAM BOW	L		ORANGE BOWL			COTTON BOWL	
36	Miami (Fla.)	34	13	Auburn	7.	7	Arkansas	(1)
293	(9-2-0)	161	278	(10-1-0)	114	256	(9-2-0)	8
	1965			1966			1967	
34	Texas Christian	14	14	Texas Christian	10	17	Washington	
27	Air Force	16		Utah State	7	7	Minnesota	
44	Iowa State	0	12	Iowa State	6-	16	Kansas State	1
37	Wisconsin	U	31	Wisconsin	3	0	Kansas	1
41	Kansas State	0	21	Kansas State	10	16	Colorado	2
38	Colorado	13	21	Colorado	19	29	Texas Christian	-
16	Missouri	14	35	Missouri	0.	12	Iowa State	
42	Kansas	6	24	Kansas	13	9	Oklahoma State	- 0
21	Oklahoma State	17	21	Oklahoma State	6	7	Missouri	1
21	Oklahoma	9	9	Oklahoma	10	14	Oklahoma	2
	ORANGE BOW	L		SUGAR BOWL				
28	Alabama	39	7	Alahama	34			
149	(10-1-0)	129	223	(9-2-0)	118	127	(6-4-0)	8
	1968			1969			1970	
13	Wyoming	10	21	U.S.C.	31	36	Wake Forest	1
31	Utah	0	14	Texas A&M	1)	21	U.S.C.	2
17	Minnesota	14	42	Minnesota	1.4	28	Army	
13	Kansas	23	7	Missouri	17	35	Minnesota	1
14	Missouri	16	21	The Parties of the Pa	17	21	Missouri	
21	Oklahoma State	20	13	Oklahoma State	3	41	Kansas	20
24	Iowa State	13	20	Colorado	7	65	Oklahoma State	3
0	Kansas State Colorado	12	17	Iowa State	3	29	Colorado	13
22		6	10	Kansas State	7	54	Iowa State	1.
0	CARianoma	47	44	Oklahoma	14	51 28	Kansas State Oklahoma	2
				SUN BOWL				
			45	Georgia	В		ORANGE BOWI	4
							1 6 17	

(9-2-0)

(11-0-1)

	34	Oregon	7	17.	UCLA		20	
	35	Minnesota	7	37	Texas A&M		7	
	34	Texas A&M	7	.77	Army		7	
	42	Utah State	6	49	Minnesota		0	
	36 55	Missouri Kansas	0	62	Missouri		0	
	41	Oklahoma St.	13	36	Kansas Oklahoma St		0	
	31	Colorado	7	33	Colorado		10	
	37	Iowa State	0	23	Iowa State		23	
	44	Kansas State	17	59	Kansas State		7	
	35	Oklahoma	31	14	Oklahoma		17	
	45	Hawaii	3					
		ORANGE BOWL			ORANGE B	OWL		
	38	Alabama	6	40	Notre Dame		6	
	507	(13-0-0)	104	501	(9-2-1)		97	
		NI	BRASKA T	тот	ALS			
Gar	nes Won	Lost	Tied		Pct.		Pts.	Opp.
								34.7.7.1
12	23 101	20	2		.829		3,364	1,360
			AT WYOM	IIN	G			
	1957		1958				1959	
	Kansas State	.7 14	Kansas State		17	58.	Montana	0
	Montana	0 21			14	7	Air Force	20
	Utah State	10 15			12		Utah State	2
	Colorado State	13 28 0 7			0	29		0
	Brigham Young Utah	0 7 23 12			6	21	Brigham Young Utah	6 7
	Air Force	7 25			20	26	No. Car. State	Ó
	Oklahoma State	39 41			13	28	San Jose State	7
20	New Mexico	13 6	Air Force		21	25	New Mexico	20
13	Denver		Brigham You		14	45	Denver	0
			SUN BOY	VL.				
		14	Hardin-Simn	ions	6			
139	(4-3-3)	135 205	(0-3-0)		135	287	(9-1-0)	62
		1960			1961			
	14	Montana	0	29	Montana		0	
	13	New Mexico	3		No. Car. State		14	
	19	Arizona	21	6	Kansas		6	
	41	Denver	2	6	Kansas		6	
	41	Denver Colorado State	8		Utah State Colorado Sta		7	
	15	Air Force	Ü		Brigham You		8	
	17	Utah	7		Utah		6	
	13	Utah State	17		Arizona		20	
	10	Texas Tech	7	33	New Mexico		7	
	212	(8-2-0)	71	171	(6-1-0)		74	
		W	YOMING T	TO	ALS			
Gar	mes Won	Lost	Tied		Pct.		Pts.	Opp.
5	0 35	10	.5		.750		1,014	478
			BOWL REC	OR	D			
	mes Won	Lost	Tied		Pct.		Pts.	Opp.
1	0 7	3	0		.700		245	160
			108					

BOB DEVANEY'S CAREER RECORD AGAINST ALL OPPONENTS

COLUMN COLOR NA	220			12.00		oints
(Listed Alphabetically)	Won	Lost	Tied	Pct.	N.U.	Opp.
Air Force	2	3	1	.417	75	82
Alabama	1	2	0	.333	73	79
Arizona	0	2	0	.000	34	41
Arkansas	0	1	0	.000	7	10
Army	2	0	0	1.000	105	7
Auburn	1	0	0	1.000	13	7
Brigham Young	4	0	1	.900	109	34
Colorado	10	1	0	.909	303	111
Colorado State	5	0	0	1.000	121	34
Denver	3	1	0	.750	114	28
Georgia	1	0	0	1.000	45	6
Hawaii	1	0	0	1.000	45	3
Hardin-Simmons	1	0	0	1.000	14	6
Iowa State	10	0	1	.955	294	110
Kansas	9	2	1	.792	335	127
Kansas State	11	2	0	.846	369	116
Louisiana State	1	0	0	1.000	17	12
Miami (Fla.)	1	0	0	1.000	36	34
Michigan	1	0	0	1.000	25	13
Minnesota	8	0	0	1.000	225	73
Missouri	7	4	0	.636	227	92
Montana	5	0	0	1.000	142	14
New Mexico	4	1	0	.800	103	56
North Carolina State	3	0	0	1.000	60	28
Notre Dame	1	0	0	1.000	40	6
Oklahoma	5	6	0	.455	207	241
Oklahoma State	11	1	0	.917	292	159
Oregon	1	0	0	1.000	34	7
Oregon State	1	0	0	1.000	28	0
San Jose State	1	0	0	1.000	28	7
South Carolina	î	0	0	1.000	28	6
South Dakota	2	0	0	1.000	109	0
South Dakota State	1	0	0		58	7
Southern California	0	1	1	1.000	42	52
Texas A&M	3	0	0	1.000	85	14
Texas Christian	3	0	0		77	24
Texas Christian Texas Tech	1	0	0	1.000	10	7
UCLA	0	1	0	1.000	17	20
Utah	5	1		.000		
			0	.833	122	63
Utah State	4	1	2	.714	176	70
Wake Forest	1	0	0	1.000	36	12
Washington	1	0	0	1.000	17	7
Wisconsin	2	0	0	1.000	68	3
Wyoming	_ 1	0	0	1.000	13	10
Totals	136	30	7	.806	4,378	1,838

BOB DEVANEY SPORTS CENTER PERSONNEL

JIM ROSS, Assistant Athletic Director and Bob Devaney Sports Center Director

Jim Ross, Assistant Athletic Director and former standout freshman and varsity assistant football coach for the Huskers, is in his eighth year as the director of the Bob Devaney Sports Center. As director of the Sports Center, he is assisted by

operational superintendent Jerry Lott and administrative assistants Orval Borgialli and Butch Hugg.

Ross, starting his 17th year as assistant AD, served as the Cornhuskers' head frosh coach from 1969 to 1975. During his freshman tenure, Ross' 1970, 1971, 1972, 1974 and 1975 teams were undefeated, while he finished with a career mark of 27-1. From 1962 to 1968, he was Nebraska's outstanding defensive backfield coach (NU led the nation in pass defense in the 1960s).

Entering his 21st year at Nebraska, Ross came to Lincoln in 1962, leaving the University of Wyoming with Bob Devaney and his staff. Ross had served under Devaney for five years at Wyoming and before that at Alpena, Mich., High School. Prior to teaming with Devaney, Ross was the head football coach at Newaygo, Mich.,

High School and Standish, Mich., High School.

Before entering coaching, Ross played for three years as a center and end at Eastern Michigan College, where he graduated in 1939. After college, he fought with the U.S. Army's 33rd Infantry Division during WWII and won the Bronze Star for gallantry in the Philippines.

A 1950 master's recipient from Wayne University, Ross is married to the former Maurine Martinson and is the father of three daughters, Sharon, Margaret and Kathleen. He has six grandchildren.

Ross' Office Phone: 402-472-1133 (Home: 489-5814).



JERRY LOTT Operational Superintendent



ORVAL BORGIALLI Administrative Assistant



BUTCH HUGG Administrative Assistant

DON BRYANT, Assistant Athletic Director and Sports Information Director

Don Bryant is in his 21st year as a member of the University of Nebraska Athletic Department staff and serves in the dual capacity of Assistant Athletic

Director and Sports Information Director.



In July of 1981 he received the Arch Ward Memorial Award, the highest honor presentation of the College Sports Information Directors Association at the national organization's annual convention in Philadelphia. The Arch Ward award is presented by CoSIDA for outstanding contributions to the profession. Bryant served as president of CoSIDA in 1979.

A long-time veteran of the Nebraska media scene, the "Fat Fox" joined the Cornhusker staff in 1963, succeeding the late John Bentley as Sports Information Director. In 1976 Bob Devaney named him assistant athletic director and he has worked in administration and sports information since. He is the executive secretary of the Touchdown Club of Nebraska, the Huskers' largest booster group.

Bryant was a member of the 1980 U.S. Winter Olympics team, serving as a press liaison staff member at Lake Placid. He is also a veteran member of the NCAA's Press Services staff at the Final Four Basketball Tournaments. He was the Chief U.S. Press Officer at the 1979 World Cup Track and Field Games in Montreal, Canada, and served on the U.S.O.C. staff at the 1981 Sports Festival in Syracuse. N.Y. A former member of the NCAA Public Relations Committee and Promotions Committee, he served as Chair of the PR Committee for three years.

"Fox" is a native of Lincoln and a graduate of the University of Nebraska. He twice served in the U.S. Marine Corps and worked in the sports and news department of the Lincoln Star before becoming sports editor of the Star in 1954. He was named Nebraska Sportswriter of the Year in 1961 and 1962 by the National Sportscasters and Sportswriters Association.

Named to the College Sports Information Directors America Hall of Fame in 1975, Bryant has served two terms as president of the Nebraska Sportswriters and Sportscasters Association. He also serves as secretary of the Nebraska Chapter of the National Football Foundation and Hall of Fame and is a member of the national council of the NFFHF.

Bryant has also been active in American Legion activities. He has served as manager of the Post 3 Drum and Bugle Corps and is past Chef de Gare of Voiture 103 of the 40 et 8. At the present time he is a member of the board of directors of the Legionnaire Club in Lincoln, home of the world's largest American Legion Post. He is also a member of the Christ United Methodist Church choir.

Bryant is married to the former Joan (Pedie) Peden of Oakland, Neb., and they

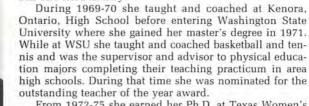
have two married sons, Bill and Jeff, and two grandchildren.

DR. JUNE B. DAVIS, Assistant Athletic Director, Women's Athletic Director

Beginning her ninth year at the University of Nebraska, Dr. June B. Davis is entering her seventh year as the Women's Athletic Director.

Davis earned her bachelor's degree from the University of Manitoba in 1969, where she also participated in both intercollegiate basket-

ball and field hockey.



From 1972-75 she earned her Ph.D. at Texas Women's University in exercise physiology, biomechanics, and group dynamics and also continued her teaching and

coaching career during that time.

After coming to Nebraska in 1975, she served as women's sports information director and assistant women's athletic director before being named assistant athletic director and women's athletic director in 1977.

TERRY L. BEEK, Assistant Sports Information Director **Director of Women's Sports Information**

A native of Ballston Spa, N.Y., Beek joined the University of Nebraska Sports Information staff in the fall of 1980 as an assistant sports information director and director of women's sports information.

He came to the Huskers after serving as the SID at Plymouth State College of the University of New Hampshire System (1979-80) and Central University of Iowa (1975-79).

Beek is a graduate of Central were he earned his B.A. in physical education, after receiving an A.A. degree in P.E. from Hudson Valley Community College in Troy, N.Y. He is a member of several professional organizations.

He is married to the former Karen S. DeYong of Lincoln,

Neb., and they have one daughter, Allyss, 3.



TOM SIMONS, Assistant Sports Information Director

After a seven-year absence, Tom Simons returned to the University of Nebraska last summer for his second tour of duty as the Huskers' assistant sports information director. Simons replaced Bill Bennett, Aug. 10, 1981, when Bennett left to



become SID at the University of Nevada–Las Vegas. Seven years earlier, Bennett had replaced Simons when the latter left to become assistant publicity director for the NFL St. Louis Cardinals.

Simons, 33, who had been assistant SID for NU from 1971-74, left St. Louis during the 1976 exhibition season to become SID at Southern Illinois University—Carbondale. After resigning at SIU in August 1980, Simons worked one year as a part-time staffer for the Lincoln Journal Star sports department while attending the University.

Simons is a native of Valentine, Neb.

Office phone: 402-472-2263; home: 402-489-8313.

CHUCK POOL, Publications Coordinator/Sports Information Assistant

Chuck Pool is in his second year with the Nebraska athletic department as publications coordinator/sports information assistant. Before joining the department on a full-time basis in December 1980, he had served as a student assistant

for two years.

In 1980, Pool's gymnastics media guide was judged best in the nation by CoSIDA, and his swimming guide was named second-best in the country. He is a member of numerous professional organizations.

Pool, 25, is a 1976 graduate of Papillion, Neb., High School and received a bachelor's degree in advertising and history from the University of Nebraska in 1980.

Office phone: 402-472-2263; home: 402-476-8477.



SPORTS INFORMATION SECRETARIES



Janette Sojka



Vicki Cartwright

Janette Sojka is beginning her fifth year in the Husker Sports Information office. She is married to Bruno Sojka and they have an 8-year-old son, Jason.

Vicki Cartwright is completing her third year at Nebraska. She is married to Shawn Cartwright and they have a year-old son, Erik. She is the daughter of assistant equipment manager Walt Johnson.

HELEN RUTH WAGNER, Ticket Manager

Helen Ruth Wagner begins her seventh year as Nebraska's Ticket Manager, after serving more than a year-and-a-half (1976-77) as the acting Ticket Manager, following Jim Pittenger's January 1976 stroke. 'Pitt' had been the Husker ticket head

and assistant athletic director since 1962.



Mrs. Wagner started working in the Nebraska Ticket Office in 1963, when she served as Pittenger's office superintendent.

One of her many duties as the Husker Ticket Manager is to coordinate ticket sales for all Husker home and away sporting events.

She is an alumnus of the University of Nebraska and the Lincoln School of Commerce.

She and her husband, Glenn, who is the Sales Manager

at the Port Huron Machine and Supply Co. in Lincoln, have three daughter's, Susan Tinstman, Cindy Lauterbach, and Sally Butler. Helen and Glenn have four grandchildren.

Office Phone: 402-472-3111

GARY L. FOURAKER, Business Manager and Concessions Director

After serving the University of Nebraska administration in several positions for 13 years, Gary Fouraker begins his third year with the Athletic Department. He



succeeded Bill Fisher who retired June 30, 1981, and handles all departmental fiscal matters and is in charge of team travel and accomodations for the Cornhusker football team when it is on the road.

Garv holds an associate degree in computer technology from SCC-Milford, a bachelor's degree in business from NU and is currently working on a master's degree in business.

Garv and his wife Marilyn, and their children Kari, 12, and Robert. 8. make their home in Hickman.

NORMA KNOBEL, Assistant Business Manager

Norma Knobel is entering her third year as the assistant business manager after serving eight years in the business office under retired business manager Bill Fischer.

In her 18th year with the University, Knobel assists business manager Gary Fouraker in the department's fiscal matters.

Office Phone: 402-472-2273.



BILL SHEPARD, Grounds Manager

The man who has the responsibility of keeping the Cornhuskers physical plant in operating condition is grounds manager Bill Shepard, in his 24th year. Shepard, who joined the NU staff in 1960, is in charge of the upkeep of Memorial Stadium, Schulte Field House, Ed Weir Track, Buck Beltzer Field and the football practice fields.

Shepard and his wife, Eva, are the parents of three children: Pamela, Tom and Kathy.

Office Phone: 402-472-2290.

GLEN ABBOTT, Equipment Manager



Glenn Abbott begins his seventh year as Nebraska's equipment manager.

Abbott has been on the Husker staff since 1973, when he maintained the Husker equipment and locker rooms in Schulte Fieldhouse. Now, he and Walt Johnson, who is in the fieldhouse, maintain Nebraska's equipment and locker rooms in the Stadium Office Building and Schutte Field House, in addition to caring for the equipment of the varsity and freshman football, baseball and track teams.

Abbott and his wife, Bonnie, have two children, Christopher and Lezlie.

Office Phone: 402-472-2274.

WALT JOHNSON, Asst. Equipment Manager

Walt Johnson will be entering his eighth year and is in charge of the equipment room in the Schulte Field House, which is the home of the Husker freshman football team.

In the fall, Johnson assists Glen Abbott, the Husker's equipment director, with the NU varsity football team.

Office Phone: 402-472-2259.



MIKE MILLER, Student Manager



Mike Miller, a senior from Lincoln, Neb., is the Huskers' head student manager for the 1983 season.

Miller heads a staff that includes Jim Carveth, a junior from Lincoln, Tom Gerdes, a junior from North Platte, Neb., Scott Davis, a sophomore from Tecumseh, Neb., Mike Lang, a freshman from Omaha, Neb., and Brad Wilson and Rodney "Scott' Robinson, both freshmen from Pawnee City, Neb.

NEBRASKA MEDICAL STAFF



George Sullivan Head Trainer and Physical Therapist



Jerry Weber Asst. Trainer and Physical Therapist



Roland E. "Duke" LaRue Asst. Trainer and Physical Therapist



Dr. Samuel I. Fuenning Director of Athletic Medicine

Dr. Samuel I. Fuenning, Director of Athletic Medicine, heads a veteran medical team which includes team physicians Dr. Pat Clare (orthopedics), Dr. Lonnie Albers (family practice), and orthopedic consultant Dr. Paul Goetowski; Head Trainer and Physical Therapist George Sullivan; Assistant Trainer and Physical Therapist Jerry Weber; Assistant Trainer Jack Nicolite and Assistant Trainer and Physical Therapist Roland "Duke" LaRue, who also serves on the Student Health staff.

Sullivan, who is beginning his 31st year with the University, received his bachelor's and master's degrees from NU and his physical therapy degree from Iowa. Among his many accomplishments, Sullivan has been honored by the U.S. Olympic Committee by being trainer for the 1959 Pan American Games in Chicago and head trainer for the 1963 Pan Am Games in Sao Paulo, Brazil. He was named head trainer for both the Mexico City and Munich Olympic Games but turned these down to be with his Big Red football teams. Other honors include being Honor Trainer for the Drake Relays, the Presidential Citation for Physical Fitness and the Citizen's Saving Trainers Hall of Fame. Most recently he was named KFOR Radio "1980 Sportsman of the Year." He is often a guest speaker for the AMA, National Athletic Trainers Association, American Physical Therapy Association, and the state coaches associations throughout the Midwest. He is also a member of the State Health Board. Sullivan is married to the former Emogene "Genie" Pear-

son and they have three married sons—Greg, Gary, and Glen and a granddaughter.

Sullivan heads a staff which includes two therapist-trainers, three other certified athletic trainers, a graduate physical therapist and athletic trainer, as well as eight student trainers—all required to care for the over 500 student-athletes in both men's and women's athletic departments.

Assistant Trainer Jerry Weber is in his seventh year on the staff. A Nebraska native from Sidney, Weber was a student assistant trainer at Nebraska from 1969 to 1974 when he received his B.S. in Zoology. He earned his physical therapy degree from the NU College of Medicine in 1976 and his master's from Western Illinois in 1977.

Besides his duties with the NU football team, Weber is in charge of the Isokinetic Testing Center next to the main Training Room in the South Stadium Office Building, and during the winter is in charge of the care of athletes at the Bob Devaney Sports Center, traveling with those teams as the need arises.

In his sixth year as assistant trainer and physical therapist is Roland E. "Duke" LaRue. Prior to coming to Nebraska. Duke was the head trainer-physical therapist at Western Illinois University. He earned his B.A. from Buena Vista College in 1950, his M.A. from Wyoming in 1957, and his physical therapy certificate in 1964 from Iowa.

At Nebraska La Rue is the head physical therapist at the health center and director of the athletic training curriculum. Duke has served the U.S. Olympic Committee at the Winter Games in Japan in 1972 and most recently at the 1980 Winter Games in Lake Placid.

Duke and his wife Liz have three children-Cheryl, Davene, and Lance.

Joining the training staff after five years as a student and graduate assistant is Jack Nickolite from David City. Neb. Nickolite, who received his bachelor's degree from NU in 1980, will help coordinate training activities at the Sports Center, as well as working in the main training room. He is married to the former Diane Rezac and they have a son. Bobby, 3.

Student trainers for the 1983-84 academic year are Mark Scheuler of Lincoln (head student trainer). Kevin Quitmeyer of Lexington, Bruce Fischbach of Lincoln. Doak Ostergard of Gothenburg, Dennis Anderson of Lincoln, John Carda of Elkhorn, Randy Fox of Lincoln and Brad Siebler of Lincoln.



Dr. Pat Clare Team Physician



Jack Nicolite Assistant Trainer

BIG EIGHT CONFERENCE:

NO. 1 IN COLLEGE FOOTBALL, FULL INTERCOLLEGIATE EXCELLENCE



CARL JAMES Commissioner



DR. PRENTICE GAUTT Associate Commissioner

The Big Eight Conference, under the direction of third-year Commissioner Carl James and Faculty Representatives of each school, is one of the outstanding intercollegiate organizations in the nation.

Administrative offices are located at the River Hills/Mark I Building in Kansas

City, Mo.

Commissioner James, former Maryland Athletic Director, heads a staff of outstanding people who give leadership and direction to a full, well-rounded and

respected intercollegiate program.

Dr. Prentice Gautt is in his fifth year with the conference and was promoted from assistant commissioner to associate commissioner in 1983. Bill Hancock, conference Service Bureau Director from 1978-83, was promoted to Assistant Commission in May of 1983, then was placed in charge of championship events two months later, replacing Associate Commissioner Steve Hatchell, who had resigned to become Commissioner of the Metro Conference. Gautt and Hancock are assisted by first-year Administrative Assistant Julie Maxey. Tracie Dittemore is in her fourth year as Assistant Service Bureau Director (a replacement for Hancock was scheduled to be named in August).

The Big Eight secretaries are D'Anne Stein Carnahan, Carrollyn Miller and

Sharon Patterson. Helen Atterbury is the conference business manager.

BIG EIGHT PHONE: AC 816, 471-5088.

MAILING ADDRESS: 600 E. 8th St., Kansas City, Mo. 64106.



BRUCE FINLAYSON Director of Football Officials



BILL HANCOCK Assistant Commissioner

BOARD OF REGENTS



Regent Kermit Hansen Omaha



Regent Nancy Hoch Nebraska City



Regent Robert Koefoot, M.D. Grand Island



Regent James H. Moylan Omaha



Regent John Payne Kearney



Regent Margaret Robinson Norfolk



Regent Edward Schwartzkopf Lincoln



Regent Robert G. Simmons, Jr. Scottsbluff



Student Regent Matt Wallace UN—Lincoln



Student Regent Verlin Janzen UN-Medical Center



Student Regent Ray Mandery UN—Omaha



NEBRASKA'S CHANCELLOR & VICE PRESIDENT

Dr. Martin A. Massengale

Dr. Martin A. Massengale, 49, became Chancellor of the University of Nebraska-Lincoln on June 1, 1981.

Dr. Massengale came to Nebraska in 1976 from the University of Arizona. He joined the Arizona faculty in 1958 as assistant professor of agronomy. He was named head of the Department of Agronomy in 1966 and was named Associate Dean of the College of Agriculture and Associate Director of the Agriculture Experiment Station in 1974. He also served on the staff of the University of Wisconsin and Western Kentucky University.

A native of Monticello, Ky., Dr. Massengale holds a B.S. degree from Western Kentucky University and M.S. and Ph.D. degrees from the University of Wisconsin. He and his wife, Ruth, have two children—Jennifer and Alan.

Dr. Massengale is recognized nationally and internationally as an agronomist and consultant on crops research, teaching, and administration. He has served as a consultant in the United States, Brazil, Mexico, Saudi Arabia, Indonesia, and the Soviet Union.

He is a fellow of the American Association for the Advancement of Science and the American Society of Agronomy. He is past president of the Crop Science Society of America, Dr. Massengale was named one of the Outstanding Educators of America, professor of the year in the College of Agriculture at the University of Arizona, and received several awards from the Future Farmers of America.

The author or co-author of more than 70 technical articles and co-author of two books, his research emphasis is in the area of water use efficiency, photosynthate production, and cutting management for forage plants.

He is a member of Sigma Xi, Phi Kappa Phi, Alpha Zeta, Gamma Sigma Delta, Phi Sigma, and Gamma Alpha honor societies; the National Merit Scholarship Corporation Board of Directors, the Nebraska Academy of Science, Arizona Academy of Science, National Association of Colleges and Teachers of Agriculture, American Society of Plant Physiology, and is a past president of the Western Society of Crop Science. He is a certified professional crop scientist and a certified professional agronomist.



Dr. Ronald W. Roskens

Dr. Roskens has served as President of the University of Nebraska since April, 1977. Prior to that, he was Chancellor of the University of Nebraska at Omaha, a position he assumed on July 1, 1972.

He was born and raised on a farm near Spencer, Iowa, and attended a one-room elementary school. Dr. Roskens earned both B.A. and M.A. degrees from the University of Northern Iowa at Cedar Falls, Iowa, and a Ph.D. from the University of Iowa.

Dr. Roskens has received honorary doctorate degrees from Creighton University, Huston-Tillotson College (Austin, Texas), Hastings College and Nebraska Wesleyan University.

Before his affiliation with the University of Nebraska, he was an Assistant Dean at the University of Iowa and Executive Vice President at Kent State University.

He serves on the Boards of the American Council on Education, Foundation for the Study of Presidential and Congressional Terms, Willa Cather Pioneer Memorial and Educational Foundation and several corporations. Pres. Roskens is on the American Council on Education's ad hoc committee on the Problems of Major Intercollegiate Athletic Programs. He is Chairman of the Executive board of the North Central Association, the accrediting group for academic programs in mid-America, and a member of the Commission on Institutions of Higher Education, and serves on the Business-Higher Education Forum of the American Council on Education.

In 1980-81 he was King of Ak-Sar-Ben. Dr. Roskens, who was named "Midlander of the Year" in 1977 by the Omaha World-Herald, is listed in "Who's Who in America" and "American Men and Women of Science" as well as having been named by Change Magazine as one of the "100 Young Leaders of the Academy."

Dr. Roskens received a Citation for Meritorious Service in 1978 from B'nai B'rith, a national award from 4-H, and has been named "Outstanding Alumnus" by the University of Northern Iowa.

He and his wife, Lois, are parents of four children.



INSTITUTIONAL REPRESENTATIVE Dr. James O'Hanlon

Dr. James O'Hanlon, Dean of Teachers College, became Nebraska's Institutional Representative to the Big Eight Conference and the National Collegiate Athletic Association, Sept. 1, 1982, replacing Dr. Keith L. Broman, who had served in that position since 1971.

Dr. O'Hanlon has been a member of the University of Nebraska faculty since 1966 when he came to NU from Ohio University as an Assistant Professor in the Department of Secondary Education. He was elevated to Associate Professor in 1967 and to Professor in 1970.

While at Nebraska, he served as the director of the NUSTEP program for teacher education (1969-72), Coordinator of Freshman Programming for the Office of Vice Chancellor for Academic Affairs (1973-74), chaired the Governor's Committee on the use of Hiram Scott College (1973), chaired the Nebraska Coordinating Commission for Post-Secondary Education (1974-75), and served as president of the University of Nebraska–Lincoln Faculty Senate in 1981. In 1972, he received the Foundation Distinguished Teaching Award.

From 1975 to 1977, he chaired the Department of Physical Education and Recreation, then became Director of the new School of Health, Physical Education and Recreation (HPER). He served in that position until being named acting Dean of Teachers College, July 1, 1982. He was named Dean of Teacher College, May 1, 1983.

A native of Blair, Neb., O'Hanlon attended Grinnell College in Grinnell, Iowa, and received a bachelor's degree in history from Nebraska in 1957. He earned his master's degree in secondary education from Ohio State University in 1958, then served as a second lieutenant in the U.S. Army.

From 1959 to 1962, he was a secondary school teacher in Parma, Ohio, and Fremont, Neb., then served as a part-time instructor at the University of Nebraska and Assistant Principal at University High School while pursuing an Ed.D. in secondary education and educational psychology, which he received from the University in 1964. He served as an Assistant Professor in the Department of Secondary Education at Ohio University from 1964 to 1966, and was named to the Honor Roll of Faculty at Ohio U. in 1965.

O'Hanlon and his wife, Gail, are the parents of three children, Greg. 21. Susan, 18, and Tim, 14.

CORNHUSKER MARCHING BAND



ROBERT A. FOUGHT



WILLIAM L. BALLENGER

The 1983 Cornhusker Marching Band is gearing up for another exciting season in Memorial Stadium. The 260-member roster includes 100 rookies who must learn the ropes during a seven-day camp and 10 quick regular rehearsals before the home opener on Sept. 10. Although there will be many new faces in the ranks, Nebraska fans can anticipate another array of top-flight performances by the Marching Red.

Dr. Robert A. Fought, director of the Husker Band since 1975, has been appointed Director of Bands at NU. Previously, Fought held similar positions at Syracuse University and Adams State College in Colorado.

New to the staff this year is William L. Ballenger, who assumes the title of Associate Director of Bands. Ballenger, with music degrees from the University of Iowa and Northeast Missouri State, has had eight years experience with prestigious high school band programs in Iowa.

The graduate assistant position is being filled this year by Ed McCue, who in the spring of 1983 received a bachelor of music degree from Furman University in South Carolina. Caryn Geiger returns for her fourth season as director of the NU Flag Corps, and returning Drum Major Brian Walker from Bellevue will be assisted by newcomers Jim Kordik of Lincoln and Scott Adkins of Omaha. Completing the band staff are Rose Johnson, Administrative Assistant, Frank Jackson, Technical Assistant, and Mike Veak, the voice of the Marching Band.

The Cornhusker Marching Band is one of six organizations in the NU band program which provides musical experience for nearly 400 students throughout the academic year.

A BRIEF HISTORY OF THE UNIVERSITY OF NEBRASKA

The University of Nebraska–Lincoln is one of the nation's most dynamic universities.

Rich in pioneering history and spirit, NU was chartered by the Nebraska Legislature in 1869. The University established the first graduate program west of the Mississippi River in the mid-1880s and was selected for membership in the prestigious Association of American Universities in 1909.

Over the years, alumni such as Willa Cather, Mari Sandoz and Roscoe Pound have enriched the University's tradition of leadership and scholarly excellence.

Today, more than 25,000 students from all parts of the world attend classes on

NU's campus in Lincoln, Nebraska's All-American capital city.

The University is the intellecutal center of the region. As Nebraska's comprehensive, land-grant university, NU serves a tripartite mission of teaching, research and service.

Quality instruction is emphasized in NU's eight undergraduate colleges and the professional, graduate College of Law. The Colleges of Agriculture, Architecture, Arts and Sciences, Business Administration, Engineering and Technology. Home Economics, Teachers College and School of Journalism offer more than 100 degree programs leading to career opportunities in the arts, the sciences, the humanities, and the professions. The NU faculty includes many prominent scholars.

In research, NU faculty and students stand at the forefront of discovery in many fields. Among well-known research activities at the University are projects involving mass spectrometry, cell biology, genetic engineering, transportation, videodisc development for the hearing impaired, linguistic and folklore analysis, educational television, tractor testing, livestock, and crop production, conservation, meat technology, animal and plant health, agricultural marketing and economics.

In service, the University of Nebraska reaches thousands of citizens each year through programs conducted by the Cooperative Extension Service and the Division of Continuing Studies. The Cooperative Extension Service provides all Nebraskans with information and assistance in agriculture and natural resources, home economics and family living, 4-H and youth development and community resource development. Continuing Studies offers alternatives to formal on-campus education with programs such as summer reading, evening classes, independent study by correspondence, telecourses and study tours.

Modern educational facilities and a diverse cultural life add to the environ-

ment for teaching and learning at NU.

The Lincoln campus is home to the nationally renowned Sheldon Memorial Art Gallery and Sculpture Garden, the University of Nebraska State Museum, the Christlieb Collection of Western Art and to the University's championship Big Eight conference men's and women's athletic teams.

An exciting university with a tradition of historic excellence, a quality pre-

sence and a dynamic future: That's the University of Nebraska!

Points of Interest on Campus-

Museum—The University of Nebraska State Museum has an outstanding collection of fossil mammals and is world renowned for its Elephant Hall. There are galleries of health science, Nebraska wildlife, zoology, geology and anthropology. In addition to its exhibits on three floors of Morrill Hall at 14th and U, the museum has extensive research collections in Nebraska Hall.

Art—The Sheldon Memorial Art Gallery has one of the finest collections on a university campus. Its sculpture garden is also one of the finest in the nation.

Music—School of Music students and faculty perform regularly in Kimball Recital Hall and throughout the state. There is an active schedule of concerts by University choral and instrumental groups, musical theatre productions and a wide range of musical and dance events by visiting artists.

Theatre—During the school year there are periodic performances by University companies in Howell Memorial and Studio Theatres. A repertory group performs

throughout the summer months.

Nebraska Unions—The social centers on each campus provide a variety of food service facilities and relaxation areas for students and visitors, house the placement center and offices for student organizations, book stores, bowling alleys, game rooms, TV rooms, record rooms, study rooms, and rooms for large meetings and social events.

Carillon Tower—Built in 1948, the gift of alumnus Ralph S. Mueller, the tower has become a symbol of the NU Lincoln campus. It houses a 2½-octave electronic English bells carillon, played on ceremonial occasions from a keyboard.

Historical Museum-The State Historical Society has its museum and library

on the campus. It features Nebraska lore dating from early Indian relics.

Center for Continuing Education—Conference and hotel facilities at 33rd and Holdrege provide a site for hundreds of adult and youth meetings each year. Continuing education programs are planned by a professional staff. The Center was financed through a grant from the Kellogg Foundation and by public subscription.

Planetarium—Public sky shows are presented daily during the summer and on weekends during the school year. Special shows are also given to University

classes and visiting school groups.



CORNHUSKER LEGEND

Prior to 1900, Nebraska football teams were known by such names as the Old Gold Knights, Antelopes and the Bugeaters.

But in 1900, Lincoln sportswriter Charles S. (Cy) Sherman, who was to gain national renown as the sports editor of the Lincoln Star-he also helped originate the Associated Press ranking poll-tired of referring to the Nebraska teams in such an unglamorous term as Bugeaters.

> Iowa had from time to time been called the Cornhuskers, and the name appealed to Cy. Iowa partisans seemed to prefer Hawkeyes, so Cy started referring to the Nebraska team as Cornhuskers and the 1900 team was first to bear that label.

> Of course, the name caught on and became a Nebraska by-word.

> There is no official symbol of a Cornhusker and various cartoonists have caricatured the mystical something that typifies Nebraska football-some winning fan approval and others arousing fan ire.

> At the present time, the University of Nebraska Athletic Department uses two distinctly different car-

toon characters as promotional symbols. One is a caricature of the famed Nebraska fan as drawn by Bill Goggins. It first appeared in the NEBRASKA FARMER, and that publication gave permission for the Athletic Department to use the red-attired fan as a symbol.

The newest cartoon character, "Herby Husker," evolved out of Nebraska's trip to the Cotton Bowl in 1974. Artist Dirk West of Lubbock, Texas, designed a Cornhusker cartoon for the Cotton Bowl press headquarters that caught the eye of Husker SID Don Bryant. Later, Bryant contacted West for permission to use the cartoon and West expressed a desire to refine his original cartoon and improve some of the character's features. As a result, West was commissioned to draw an original Cornhusker cartoon character who now serves as a mascot for all Husker men's teams.

Artist West's concept of Nebraska football is appropriate-a burly, rugged and confident fellow who is proud of both the athletic and the agricultural traditions of the University of Nebraska.





PENN STATE



WYOMING



MINNESOTA



UCLA



SYRACUSE



KANSAS STATE



IOWA STATE



OKLAHOMA STATE



KANSAS



MISSOURI



OKLAHOMA



COLORADO

Opponents '83

FIRST GAME

PENNSYLVANIA STATE UNIVERSITY

Aug. 29, 1983-8 p.m. (CDT)-Giants Stadium-East Rutherford, N.L.



IOE PATERNO Head Coach

School location: University Park, Pa. 16802

Nickname: Nittany Lions Colors: Blue & White Enrollment: 27,000 Conference: Independent Stadium: Beaver (1960) Capacity: 83,770 Playing surface: Grass

Game site: Giants Stadium (1976)

Capacity: 76,000

Playing surface: Artificial turf President: Dr. Bryce Jordan Faculty Representative: John Coyle

Athletic Director: lim Tarman Head Coach: Joe Paterno (Brown, 1950)

Career record: 162-34-1 in 17 years, all at Penn State Football office telephone: 814-865-0411

Best time to reach Coach Paterno: Wednesday-

Thursday, 11:00 a.m.-12:00 noon Offensive Assistants: Dick Anderson, off. coordinator, off. line; Tom Bradley, running backs; Booker Brooks, wide receivers; Pat Flaherty, off, line; Fran Ganter, running backs: Peter Giunta, tight

ends; Bob Phillips, quarterbacks Defensive Assistants: John Bove, secondary: Randy Crowder, def. line: John Johnston, secondary: Terry Sandusky, def. coordinator, inside linebackers: lim Williams, def. ends, outside linebackers

Basic offense: Multiple Basic Defense: Multiple

Events Manager: Dennis Helsel Ticket Manager: Bud Meredith Head Trainer: Jim Hochberg Equipment Manager: Tim Shope

Sports Information Director: Dave Baker (office 814-865-1757, home 814-237-8619)

Assistant SID: Dick Sapara (Home 814-237-4800)

Assistant SID: Mary Jo Haverbeck (Home 814-237-2951)



Aug. 29-Nebraska @ E. Rutherford, N.J.

Sept. 10-Cincinnati Sept. 17-Iowa

Sept. 24-at Temple

Oct. 1-Rutgers @ E. Rutherford, N.I.

Oct. 8-Alabama Oct. 15-at Syracuse Oct. 22-West Virginia

Oct. 29-at Boston College Nov. 5-Brown

Nov. 12-Notre Dame Nov. 19-at Pittsburgh

1982 RESULTS (11-1-0)

GREG GATTUSO

Defensive Tackle

Temple 14 Maryland 31

49 Rutgers 14 27 Nebraska 24

39

at Alabama 42 21 Syracuse 7 28

24 at West Virginia 0

52 at Boston College 17

54 North Carolina State 0 24 at Notre Dame 14

19 Pittsburgh 10

SUGAR BOWL

27 Georgia 24

1982 record: 11-1-0

Offensive players to watch: Kenny Jackson, FLK; Jon Williams, TB

Defensive players to watch: Greg Gattuso, DT: Scott Radecic, ILB; Harry Hamilton, SSaf: Mark Robinson. FSaf

1982 starters returning: 9 (4 offense, 5 defense)

1982 lettermen returning: 35 (17 offense, 16 defense, 2 kickers)

1982 lettermen lost: 21 (10 offense, 10 defense, 1 kicker)

Series history: Penn St. leads, 6-4, including a 27-24 win at Beaver Stadium last year.

SECOND GAME

UNIVERSITY OF WYOMING

Sept. 10, 1983-1:30 p.m. (CDT)-Memorial Stadium-Lincoln, Neb.



AL KINCAID Head Coach

School location: Laramie, Wyo. 82071 Founded: 1886

Nickname: Cowboys Colors: Brown & Yellow Enrollment: 9,600

Conference: Western Athletic Stadium: War Memorial (1950) Capacity: 33,500

Playing surface: Grass President: Dr. Donald Veal

Athletic Director: Gary Cunningham

Head Coach: Al Kincaid (Virginia Tech, 1970) Career record: 13-11 in two years, both at Wyoming

Football office telephone: 307-766-3156

Best time to reach Coach Kincaid: 9-11 a.m., Tuesdays and Thursdays (MT)

Offensive Assistants: Jim King, off. coordinator; Jay Schaake, running backs: Charlie Weatherbie, quarterbacks: Tom Vaughn, running backs

Defensive Assistants: Jim House, linebackers; Rocky Long, coordinator; Warren Koegel, line; Ardell Wiegandt, linebackers

Wiegandt, linebackers
Basic offense: Wishbone
Basic defense: 4-3 and 5-2

Business Manager: Warren Benson Equipment Manager: Mike Aanonsen Sports Information Director: Kavi

Sports Information Director: Kevin McKinney (office 307-766-2256, home 307-742-3181) Assistant SID: Doug Skipper (home 307-742-5770)



WALTER GOFFIGAN Fullback

1983 SCHEDULE Sept. 3—South Dakota

Sept. 10—at Nebraska Sept. 17—Air Force

Sept. 24—at Kansas State Oct. 1—Texas-El Paso

Oct. 8—Brigham Young Oct. 15—at Utah

Oct. 22—Colgate
Nov. 5—at New Mexico
Nov. 12—at San Diego State

Nov. 19—Colorado State

Nov. 26-at Hawaii

1982 RESULTS (5-7-0)

20 New Mexico 41

3 at Colorado State 9 6 Long Beach State 27

24 at Colorado 10 28 at Hawaii 10

21 San Diego State 24

16 Cal State-Fullerton 20 16 Utah 13

34 Air Force 44

13 at Brigham Young 23 24 Wichita State 20

29 at Texas El Paso 32

1982 record: 5-7-0 (2-6-0 in Western Athletic Conference, 8th)
Offensive players to watch: Joe Ramunno, OG: Walt Goffigan, RB; Mark Depew, OG
Defensive players to watch: Jay Haynes, LB; Steve Nighswonger, LB
1982 starters returning: 14 (6 offense, 8 defense)
1982 lettermen returning: 34 (17 offense, 16 defense, 1 kicker)

1982 lettermen lost: 23 (12 offense, 10 defense, 1 kicker)

Series history: Nebraska leads, 2-0, and won the last meeting, 13-10, in Lincoln in 1968.

THIRD GAME

UNIVERSITY OF MINNESOTA

Sept. 17, 1983-7 p.m. (CDT)-Metrodome-Minneapolis, Minn.



IOE SALEM Head Coach

School location: Minneapolis, Minn. 55455

Nickname: Golden Gophers Colors: Maroon & Gold Enrollment: 47,000 Conference: Big Ten

Stadium: Hubert Humphrey Metrodome (1982)

Capacity: 62,000

Playing surface: Super Turf President: C. Peter Magrath

Faculty Representative: Dr. Robert Stein

Athletic Director: Paul Giel

Head Coach: Joe Salem (Minnesota, 1961)

Career rcord: 96-80-3 in 17 years, 18-25-1 in four

years at Minnesota

Football office telephone: 612-373-4206 Best time to reach Coach Salem: 11:30 a.m.-12:00

noon

Offensive Assistants: Dennis Dixon, line: Clarence Hudson, receivers & quarterbacks; Bob Rankin, tight ends; Roger Thomas, off. backfield; Lawrence Cooley, line

Defensive Assistants: Chuck Dickerson, def. coordinator; Gerald O'Dell, linebackers; Jim Sherman, def. line: Lou West, secondary

Basic offense: Pro split back

Basic defense: 4-3

Associate Athletic Director: Bob Geary

Ticket Manager: Ken Buell Head Trainer: [im Marshall

Equipment Manager: Dick Mattson

Sports Information Director: Bob Peterson |office

612-373-5236, home 612-757-1538)

Assistant SID: Tom Greenhoe (home 612-757-2124)



RANDY RASMUSSEN Offensive Guard, Capt.

1983 SCHEDULE

Sept. 10-at Rice Sept. 17-Nebraska

Sept. 24-Purdue 1-at Ohio State Oct. Oct 8-at Indiana

Oct. 15-Wisconsin Oct. 22-at Northwestern

Oct. 29-at Michigan State

Nov. 5-Illinois Nov. 12-Michigan Nov. 19-at Iowa

1982 RESULTS (3-8-0)

57 Ohio 3

at Purdue 10

Washington State 11

24

Illinois 42 Northwestern 31 21

21 Indiana 40

16 Iowa 21

14 Michigan 52

Ohio State 35

Michigan State

Wisconsin 24

1982 record: 3-8-0 (1-8-0 in Big Ten)

Offensive players to watch: TE Jay Carroll, FB Alan Reid, TB Valdez Baylor

Defensive players to watch: LB Peter Najarian, DB Craig White

1982 starters returning: 9 (4 offense, 5 defense)

1982 lettermen returning: 27 (10 offense, 15 defense, 2 kickers)

1982 lettermen lost: 34 (15 offense, 19 defense)

Series history: Minnesota leads, 29-16-2, but Nebraska has won the last eight games, including the most recent meeting, 54-0, in Lincoln in 1974.

FOURTH GAME

UCLA

Sept. 24, 1983—1:30 p.m. (CDT)—Memorial Stadium—Lincoln, Neb.



TERRY DONAHUE Head Coach

School location: Los Angeles, Calif. 90024

Nickname: Bruins

Colors: Navy Blue & Gold Enrollment: 33,000 Conference: Pacific-Ten Stadium: Rose Bowl Capacity: 104.091

Playing surface: Natural turf Chancellor: Dr. Charles E. Young

Faculty Representative: Dr. Douglas S. Hobbs

Athletic Director: Robert A. Fischer Head Coach: Terry Donahue (UCLA, 1967)

Career record: 55-22-4 in seven years, all at UCLA

Football office telephone: 213-206-8154

Best time to reach Coach Donahue: 1-2:30 p.m. (PT) Offensive Assistants: Norm Anderson, backs; Ed Kezirian, tackles & tight ends; Don Riley, centers & guards: Homer Smith, quarterbacks, receivers & coordinator

Defensive Assistants: Bob Field, coordinator & outside linbackers; Tom Hayes, coordinator & backs; Greg Robinson, line: Ted Williams, inside line-

Assistant Coaches' phone: 213-206-1261

Basic offense: I Basic defense: 3-4

Business Manager: Gary Considine

Ticket Manager: David Lowenstein

Head Trainer: Larry Carter

Equipment Manager: Richard Nichols

Sports Information Director: Gary Rausch (office

213-2906-6831, home 213-425-6586)

Assistant SID: Marc Dellins (home 213-996-2802

Assistant SID: Rich Bertolucci (home 213-558-1630



DON ROGERS Free Safety

1983 SCHEDULE

Sept. 3-at Georgia Sept. 17-Arizona State

Sept. 24-at Nebraska

1-Brigham Young Oct.

Oct. 8-at Stanford

Oct. 15-at Washington State

Oct. 22—California Oct. 29—Washington

Nov. 5-at Oregon

Nov. 12-at Arizona

Nov. 19-USC

1982 RESULTS (10-1-1)

41 Long Beach State 10

51 at Wisconsin 26

31 at Michigan 27

34 at Colorado 6

24 Arizona 24

42 Washington State 17

47 at California-Berkeley 31

Oregon 12 40

at Washington 10

38

Stanford 35 20 USC 19

> ROSE BOWL 24 Michigan 14

1982 record: 10-1-1 (5-1-1 in Pacific-Ten, 1st)

Offensive players to watch: Paul Bergman, TE; Kevin Nelson, TB; Rick Neuheisel, QB; John Lee, K; Duval Love, T; Danny Andrews, TB

Defensive players to watch: Don Rogers, S: Lupe Sanchez, CB; David Randle, DT; Doug West, LB; Neal Dellocono, LB; Lee Knowles, LB

1982 starters returning: 9 (4 offense, 5 defense)

1982 lettermen returning: 45 (22 offense, 20 defense, 3 kickers)

1982 lettermen lost; 26 (13 offense, 12 defense, 1 kicker)

Series history: UCLA leads, 3-1, but Nebraska won the last meeting, 40-13, in Lincoln in 1973.

FIFTH GAME

SYRACUSE UNIVERSITY

Oct. 1, 1983-1:30 p.m. (CDT)-Memorial Stadium-Lincoln, Neb.



DICK MacPHERSON Head Coach

School location: Syracuse, N.Y. 13210

Founded: 1870

Nickname: Orangemen

Colors: Orange

Enrollment: 12,000 Conference: Independent

Stadium: Carrier Dome (1980)

Capacity: 50,000

Playing surface: Artificial turf Chancellor: Melvin Eggers

Athletic Director: Jake Crouthamel

Head Coach: Dick MacPherson (Springfield, 1958) Career record: 51-42-2 in nine years, 6-15-1 in two

years at Syracuse

Football office telephone: 315-423-4817

Best time to reach Coach MacPherson: Monday 1-1:30 p.m. (ET): Tuesday, Thrusday 1:30-2:15 p.m.; Wednesday 12:30-1:30 p.m.

Offensive Assistants: Ken Conatser, line (running game); Randy Edsall, running backs; Ivan Fears,

receivers: Bill Maxwell, quarterbacks Defensive Assistants: Gary Blackney, def. backs;

Clarence Brooks, linebackers; Norm Gerber, defense; George O'Leary, line

Basic offense: Multiple (Pro and I)

Basic defense: Oklahoma

Business Manager: Doris Soladay Ticket Manager: Lee Stach

Head Trainer: Don Lowe Equipment Manager: TBA

Sports Information Director: Larry Kimball (office

315-423-2608, home 315-637-8716)

Assistant SID: Michelle Pond (home 315-474-8990)



BRENT ZIEGLER Fullback

1983 SCHEDULE 1982 RESULTS (2-9-0)

Sept. 2-at Temple (n) Sept. 10-Kent State (n)

Sept. 17-Northwestern (n)

Sept. 24-Rulgers Oct. 1-at Nebraska

Oct. 8-at Maryland

Oct. 15-Penn State Oct. 29-at Pittsburgh

5-at Navy Nov.

Nov. 12—Boston College

Nov. 19-West Virginia



Rutgers 8 (@E. Rutherford, N.J.) Temple 23

10 Illinois 47

at Indiana 17

3 Maryland 26 7 at Penn State 28

Pittsburgh 14 n

49 Colgate 15 18 Navy 20

at Boston College 20 at West Virginia 26

1982 record: 2-9-0

Offensive players to watch: TE Marty Chalk, FB Brent Ziegler

Defensive players to watch: T Blaise Winter, LB Tony Romano, LB Rich Roche, DB Ed Koban

1982 starters returning: 13 (6 offense, 7 defense) 1982 lettermen returning: 28 (12 offense, 16 defense)

1982 lettermen lost: 16 (8 offense, 6 defense, 2 kickers)

Series history: Syracuse leads, 6-4, and won the most-recent meeting, 28-6, in Lincoln in 1961.

SIXTH GAME

OKLAHOMA STATE UNIVERSITY

Oct. 8, 1983-1:30 p.m. (CDT)-Lewis Field-Stillwater, Okla.



HMMY JOHNSON Head Coach

School location: Stillwater, Oklahoma 74078

Nickname: Cowboys Colors: Orange & Black Enrollment: 24,000 Conference: Big Eight

Stadium: Lewis Field (1920) Capacity: 50,440

Playing surface: AstroTurf President: Dr. Lawrence Boger Faculty Representative: TBA Athletic Director: Myron Roderick

Head Coach: Jimmy Johnson (Arkansas, 1965) Career record: 22-21-2 in four years, all at OSU

Office telephone: 405-624-7553

Best time to reach Coach Johnson: 11 a.m.-noon Offensive Assistants: Larry Coker, quarterbacks; Tony Wise, off. line; Bill Shimek, running backs; Butch Davis, receivers; Willie Anderson, tight

Defensive assistants: George Walstad, def. line and special teams; Pat Jones, def. coordinator and def. ends; Paul Jette, def. secondary; Reggie Herring, linebackers

Assistants' office telephone: 405-624-5737

Basic offense: I Basic defense: 5-2

Business Manager: Cecil Grissom Ticket Manager: Rose Marie Carnelix

Head Trainer: Jeff Fair Equipment Manager: Curtis Shaner

Sports Information Director: Pat Quinn (office 405-

624-5749, home 405-377-4564)

Assistant SID: Tim Allen (home 405-372-0372) Assistant SID: Scott Pederson (home 405-743-0095)



ERNEST ANDERSON Tailback

1983 SCHEDULE

Sept. 10-North Texas State

Sept. 17-at Cincinnati

Sept. 24-at Texas A&M Oct. 1-Tulsa

Oct. B-Nebraska Oct. 15-Oklahoma Oct. 22-at Kansas

Oct. 29-at Colorado Nov. 5-Kansas State Nov. 12-at Missouri

Nov. 19-at Iowa State



1982 RESULTS (4-5-2)

North Texas State 6

at Tulsa 25

22 at Louisville

24 Kansas 24

25 Colorado 25

9 at Oklahoma 27

Missouri 20 30

at Nebraska 48 10

at Kansas State 16

Iowa State 13

6 at San Diego State 35

1982 record: 4-5-2 (3-2-2 in Big Eight-3rd).

Offensive players to watch: RB Ernest Anderson, G Kevin Igo, K Larry Roach, WR Jamie Harris Defensive players to watch: LB James Spencer, E Rodney Harding, DB Harry Roberts

1982 starters returning: 12 (6 offense, 6 defense)

1982 lettermen returning: 40 (18 offense, 19 defense, 3 kickers)

1982 lettermen lost: 13 (5 offense, 8 defense)

Series history: Nebraska leads, 20-2-1, and won the most-recent meeting, 48-10, in Lincoln in 1982.

SEVENTH GAME

UNIVERSITY OF MISSOURI

Oct. 15, 1983-1:30 p.m. (CDT)-Faurot Field-Columbia, Mo.



WARREN POWERS Head Coach

School location: Columbia, Mo. 62505

Founded: 1839 Nickname: Tigers

Colors: Old Gold & Black Enrollment: 24,595 Conference: Big Eight

Stadium: Faurot Field (1926)

Capacity: 62,000

Playing surface: Natural turf Chancellor: Dr. Barbara Uehling

Faculty Representative: Henry T. Lowe

Athletic Director: Dave Hart

Head Coach: Warren Powers (Nebraska, 1963)

Career record: 43-25-2 in six years (36-21-2 in five

years at Missouri)

Football office telephone: 314-882-6501 x230 Best time to reach Coach Powers: 11:30 a.m.-12

noon: 3-3:30 p.m.

Offensive Assistants: Larry Beightol, coordinator & line; Jim Donnan, quarterbacks & receivers; Steve Miller, tight ends; Steve Schottel, running backs

Defensive Assistants: Mark Heydorff, coordinator & line: Charlie Sadler, def. ends; Mike Wynn, line: Russ Ball, strength; Clay Cooper, recruiting

Basic offense: I Basic defense: 5-2

Business Manager: John Rawlings

Ticket Manager: George Hough Head Trainer: Fred Wappel

Equipment Manager: Bob Stanley

Sports Information Director: Bill Callahan (office 314-882-6501 x210, home 314-442-5816)

Assistant SID: Bob Brendel (home 314-445-6806) Assistant SID: Dru Ann Hancock (home 314-874-71491



BOBBY BELL Defensive End

1983 SCHEDULE

Sept. 10-Illinois

Sept. 17-at Wisconsin

Sept. 24-Utah State

Oct. 1-East Carolina

8-at Colorado Oct.

Oct. 15-Nebraska

Oct. 22-Kansas State

Oct. 29-at Iowa State

5-Oklahoma Nov. Nov. 12-Oklahoma State

Nov. 19-at Kansas



1982 RESULTS (5-4-2)

Colorado State 14

23 Army 10

28

at Texas 21

East Carolina 9

at Kansas State 7 Iowa State 17

17 at Nebraska 23 19

at Oklahoma State 30

20

35 Colorado 14

14 at Oklahoma 41

16 Kansas 10

1982 record: 5-4-2 (2-3-2 in Big Eight, 5th)

Offensive players to watch: Conrad Goode, OT; Curtland Thomas, FL

Defensive players to watch: Bobby Bell, DE: Terry Matichak, CB; Taft Sales, DE; Jay Wilson, LB

1982 starters returning: 11 (7 offense, 4 defense)

1982 lettermen returning: 41 (21 offense, 16 defense, 4 kickers)

1982 lettermen lost: 20 (8 offense, 12 defense)

Series history: Nebraska leads, 41-32-3, and won the most-recent meeting, 23-19, in Lincoln in 1982.

EIGHTH GAME

UNIVERSITY OF COLORADO

Oct. 22, 1983-1:30 p.m. (CDT)-Memorial Stadium-Lincoln, Neb.



BILL McCARTNEY Head Coach

Sept. 17-Colorado State

8-Missouri

22-at Nebraska

Oct. 29-Oklahoma State

5-at Kansas

Nov. 12-at Oklahoma

Nov. 19-Kansas State

Sept. 24—Oregon State Oct. 1—Notre Dame

Oct. 15-at Iowa State

Oct.

Oct.

Nov.

School location: Boulder, Colo. 80309

Founded: 1877

Nickname: Golden Buffaloes

Colors: Silver, Gold & Columbine Blue

Enrollment: 20,157 Conference: Big Eight

Stadium: Folsom Field (1924)

Capacity: 51,805

Playing surface: AstroTurf President: Dr. Arnold Weber

Faculty Representative: Dr. William Baughn

Athletic Director: Eddie Crowder

Head Coach: Bill McCartney (Missouri, 1962) Career record: 2-8-1 in one year at Colorado

Football office telephone: 303-492-5331

Best time to reach Coach McCartney: 12 noon-2 p.m.

(MT)

Offensive Assistants: Ron Taylor, coordinator & quarterbacks: Garry DiNardo, off. line; Les Miles, off, line: Sam Sample, running backs; Jim Caldwell, receivers

Defensive Assistants: Lou Tepper, def. coordinator & ILB; Mike McNeely, OLB; Ron Vanderlinden, def. line; Ron Dickerson, asst. head coach & def. backs

Basic offense: I, Pro-Set

Basic defense: 3-4

Business Manager: Steve DiTolla Ticket Manager: Jon Burianek Head Trainer: Ted Layne

Equipment Manager: Bill Crowder

Sports Information Director: John Clagett (office 303-492-5626, home 303-444-1274)

Assistant SID: Dave Plati (home 303-494-0445)

1983 SCHEDULE Sept. 10—at Michigan State 17



1982 RESULTS (2-8-1)

VICTOR SCOTT

Cornerback

17 California 31

12 at Washington State 0

10 Wyoming 24

6 UCLA 34

14 Nebraska 40

25 at Oklahoma State 25

14 Iowa State 31

10 Oklahoma 45

14 at Missouri 35

28 Kansas 3

10 at Kansas State 33

1982 record: 2-8-1 (1-5-1 in Big Eight, sixth, tie)

Offensive players to watch: Dave Hestera, TE; Lee Rouson, FB; Chris McLemore, HB; Walter Stanley, WB; Tom Field, PK

Defensive players to watch: Victor Scott, CB; Jeff Donaldson, S; Clyde Riggins, CB; Terry Irwin, LB; Barry Remington, LB

1982 starters returning: 16 (10 offense, 6 defense)

1982 lettermen returning: 35 (14 offense, 19 defense, 2 kickers).

1982 lettermen lost: 14 (5 offense, 8 defense, 1 kicker)

Series history: Nebraska leads, 29-11-1, and won the most recent meeting, 40-14, last year in Boulder.

NINTH GAME

KANSAS STATE UNIVERSITY

Oct. 29, 1983-1:30 p.m. (CDT)-KSU Stadium-Manhattan, Kan.



JIM DICKEY Head Coach

School location: Manhattan, Kan. 66506

Founded: 1857 Nickname: Wildcats

Nickname: Wildcats Colors: Purple & White Enrollment: 18,242 Conference: Big Eight Stadium: KSU (1968) Capacity: 42,000

Playing surface: SuperTurl President: Dr. Duane Acker

Faculty Representative: Robert Snell

Athletic Director: Dick Towers

Head Coach: Jim Dickey (Houston, 1956) Career record: 19-36-1 in five years, all at KSU

Football office telephone: 913-532-5876

Best time to reach Coach Dickey: Weekdays 11 a.m.-

Offensive Assistants: Jim Davie, off. coordinator & line; Tom McVay, quarterbacks: Joe Hatcher, tight ends & receivers; Don Bocchi, running backs

Defensive Assistants: Mo Latimore, asst. head coach & def. line: Jerry Boyce, def. coordinator & linebackers: Dave McGinnis, ends: Chuck Driesbackr, secondary

Basic offense: Pro-Set Basic defense: 5-2

Business Manager: Conrad Colbert Ticket Manager: Carol Adolph

Head Trainer: Jim Rudd Equipment Manager: Jim Kleinau

Sports Information Director: Mike Scott (office 913-532-6735, home 913-539-9451)

Assistant SID: Mark Adams (home 913-539-7956) Assistant SID: Nancy Raleigh (home 913-539-3931)



REGGIE SINGLETARY Def. Tackle

1983 SCHEDULE

Sept. 3—Long Beach State Sept. 10—at Kentucky

Sept. 17—Texas Christian Sept. 24—Wyoming

Oct. 1—Oklahoma Oct. 15—at Kansas

Oct. 22—at Missouri Oct. 29—Nebraska

Nov. 5—at Oklahoma State

Nov. 12—Iowa State Nov. 19—at Colorado



1982 RESULTS (6-5-1)

23 Kentucky 9

42 South Dakota 3

31 Wichita State 7

7 at Arizona State 30

7 Missouri 7

13 at Nebraska 42

36 Kansas 7

9 at Iowa State 3

10 at Oklahoma 24

16 Oklahoma State 24

33 Colorado 10

INDEPENDENCE BOWL

3 Wisconsin 14

1982 record: 6-5-1 (3-3-1 in Big Eight, fourth)

Offensive players to watch: SE Mike Wallace, FL Eric Mack, TB losefatti Faraimo, OT Damian Johnson, PK Steve Willis

Defensive players to watch: DT Reggie Singletary, DE L. E. Madison, DT Bob Daniels. NG Mark Newton, P Scott Fulhage

1982 starters returning: 9 (5 offense, 4 defense)

1982 lettermen returning: 42 (24 offense, 15 defense, 3 kickers)

1982 lettermen lost: 23 (13 offense, 10 defense)

Series history: Nebraska leads, 55-10-3, including a 42-13 win last year in Lincoln.

TENTH GAME

IOWA STATE UNIVERSITY

Nov. 5, 1983-1:30 p.m. (CST)-Memorial Stadium-Lincoln, Neb.



IIM CRINER Head Coach

School location: Ames, Iowa 50011

Founded: 1868

Nickname: Cyclones Colors: Cardinal & Gold Enrollment: 24,202

Conference: Big Eight Stadium: Iowa State (1975)

Capacity: 50,000 Playing surface: AstroTurf

President: Dr. W. Robert Parks

Faculty Representative: Dr. John Mahlstede

Athletic Director: Max Urick

Head Coach: Jim Criner (Cal Poly-Pomona, 1961) Career record: 59-21-1 in seven years, first year at

Iowa State

Football ofice telephone: 515-294-6720

Best time to reach Coach Criner: 10-11:30 a.m. Offensive Assistants: Gene Dahlquist, coordinator & QBs; Jim Williams, line; John DiFede, RBs; Bill

Vincent, receivers

Defensive Assistants: Mike Knoll, coordinator & ILBs; David Campo, DBs; Ed Johnson, OLBs; Mike Ackerly, line; Neal Turner, safeties; Ron Watson,

program coordinator

Basic offense: Multiple I, Balanced Basic defense: Multiple 30 Business Manager: Jim Overturf

Ticket Manager: Dick Mathias Head Trainer: Frank Randall

Equipment Manager: Paul Brunkow

Sports Information Director: Kirk Hendrix toffice

515-294-3372, home 515-233-4790)

Assistant SID: TBA



DAVID ARCHER Quarterback

1983 SCHEDULE

Sept. 10-lowa

Sept. 17-at Vanderbuilt Sept. 24-Colorado State

1-New Mexico State

8-Kansas Oct.

Oct. 15-Colorado

Oct. 22-at Oklahoma

Oct. 29-Missouri

5-at Nebraska Nov. 12-at Kansas State

Nov. 19-Oklahoma State

1982 RESULTS (4-6-1)

at Tennessee 23

al Iowa 7 19

Drake 10

3 Oklahoma 13

Kent State 7

at Missouri 17

at Colorado 14

3 Kansas State 9

at Kansas 24 17

10 Nebraska 48

at Oklahoma State 9

1982 record: 4-6-1 (1-5-1 in Big Eight, sixth-tie)

Offensive players to watch: David Archer, QB; Jason Jacobs, FB; Tommy Davis, TB; Bruce Reimers, OG; Benn Musgrave, OG: Michael Wade, SE

Defensive players to watch: Chris Washington, LB; Lester Williams, OLB; Alvin Baker, CB; Barry Moore,

1982 starters returning; 9 (5 offense, 4 defense)

1982 lettermen returning: 38 (20 offense, 16 defense, 2 kickers)

1982 lettermen lost: 25 (14 offense, 10 defense, 1 kicker)

Series history: The actual record is in dispute. Nebraska has it recorded as 62-13-2 for NU, Iowa State says it is 61-14-2. The 1907 NU-ISU game is the cause of the discrepancy. Nebraska won last year at Ames, 48-10.

ELEVENTH GAME

UNIVERSITY OF KANSAS

Nov. 12, 1983-1:30 p.m. (CST)-Memorial Stadium-Lincoln, Neb.



MIKE GOTTFRIED Head Coach

School location: Lawrence, Kan. 66044

Founded: 1866

Nickname: Jayhawks Colors: Crimson & Blue Enrollment: 26,200

Conference: Big Eight Stadium: Memorial (1920)

Capacity: 51,500

Playing surface: AstroTurf

Chancellor: Dr. Gene Budig

Faculty Representative: Dr. Del Brinkman

Athletic Director: Monte Johnson

Head Coach: Mike Gottfried (Morehead State, 1965) Career record: 34-21-1 in five years, first year at Kan-

Sas

Football office telephone: 913-864-3142

Best time to reach Coach Gottfried: Mornings

Offensive Assistants: Buddy Geis, coord. & receivers; Mike Solari, line: Tommie Liggins, RBs; Mike Sheppard, QBs: Mike Dickens, TEs

Defensive Assistants: Ron Zook, Coord. & LBs; Bill Baldridge, DTs: John Fox, DBs; Rick Christie, DGs

Basic offense: Multiple

Basic defense: Wide Tackle Six Business Manager: Susan Wachter

Ticket Manager: Tom Hof Head Trainer: Dean Nesmith Equipment Manager: Mike Hill

Sports Information Director: Doug Vance (office

913-864-3417)

Assistant SID: Dick O'Connor (home 913-749-1004) Assistant SID: Barb Zeff (home 913-843-6495)



DARREN GREEN Wide Receiver

1983 SCHEDULE

Sept. 3-Northern Illinois

Sept. 10-at Texas Christian

Sept. 17-Wichita State Sept. 24-at Southern California

Oct. 8—at Iowa State

Oct. 6—at lowa State

Oct. 15—Kansas State

Oct. 22-Oklahoma State

Oct. 29-at Oklahoma

Nov. 5-Colorado

Nov. 12-at Nebraska

Nov. 19-Missouri

KU

1982 RESULTS (2-7-2)

10 Wichita State 13

30 Texas Christian 19

13 at Kentucky 13

15 Tulsa 20

24 at Oklahoma State 24

14 Oklahoma 34

7 at Kansas State 36

0 Nebraska 52

24 Iowa State 17

3 at Colorado 28

10 at Missouri 16

1982 record: 2-7-2 (1-5-1 in Big Eight, sixth-tie)

Offensive players to watch: Frank Seurer, QB; Darren Green, WR/KR; Bob Johnson, WR; Kerwin Bell, TB; E. J. Jones, FB

Defensive players to watch: Eddie Simmons, LB; Mike Arbanas, LB; Ken Davis, G

1982 starters returning: 19 (11 offense, 8 defense)

1982 lettermen returning: 49 (26 offense, 22 defense, 1 kicker)

1982 letterment lost: 18 (9 offense, 8 defense, 1 kicker)

Series history: Nebraska leads, 65-21-3, including a 52-0 win last year in Lawrence.

TWELFTH GAME

UNIVERSITY OF OKLAHOMA

Nov. 26, 1983—2:45 p.m. (CST)—Owen Field—Norman, Okla. (CBS Television)



BARRY SWITZER Head Coach

School location: Norman, Okla. 73019

Founded: 1890 Nickname: Sooners Colors: Crimson & Cream Enrollment: 21.500 Conference: Big Eight Stadium: Owen Field (1924)

Capacity: 75,0008

Playing surface: Super Turf President: Dr. William S. Banowsky

Faculty Representative: Dan Gibbens Athletic Director: Wade Walker

Head Coach: Barry Switzer (Arkansas, 1960) Career record: 98-17-3 in 10 years, all at Oklahoma Football office telephone: 405-325-6511

Best time to reach Coach Switzer: Mornings Offensive Assistants: Galen Hall, off. coordinator; Merv Johnson, asst. head coach, off. line; Charley North, off. line; Mike Jones, receivers & quarter-

Defensive Assistants: Rex Norris, asst. head coach & def. line; Gary Gibbs, def. coordinator, linebackers & ends: Lucious Selmon, def. line; Bobby Proctor,

def. backs: Sherwood Taylor, def. backs

Basic offense: 1 or Wishbone Basic defense: 5-2

Business Manager: Robert Smith Ticket Manager: Paul Krebs

backs; Scott Hill, off. backs

Head Trainer: Dan Pickett Equipment Manage: Jack Baer

360-1975)

Sports Information Director: Mike Treps (office 405-325-6511 x 225, home 405-364-9392)

Assistant SID: Jeff Seal (office x228, home 405-329-6203)
Assistant SID: Kerry Therp (office x227, home 405-



1983 SCHEDULE

Sept. 10—at Stanford Sept. 17—Ohio State Sept. 24—Tulsa

Oct. 1—at Kansas State Oct. 8—Texas (@Dallas)

Oct. 15—at Oklahoma State

Oct. 22—Iowa State Oct. 29—Kansas

Nov. 5—at Missouri Nov. 12—Colorado

Nov. 26—Nebraska Dec. 3—at Hawaii



1982 RESULTS (8-4-0)

27 West Virginia 41

29 at Kentucky 8

0 Southern Cal 12 13 at Iowa State 3

28 Texas 22 (@Dallas)

38 at Kansas 14

27 Oklahoma State 9

45 at Colorado 10 24 Kansas State 10

41 Missouri 14

4 at Nebraska 28

FIESTA BOWL 21 at Arizona State 32

1982 record: 8-4-0 (6-1-0 in Big Eight, second)

Offensive players to watch: RB Marcus Dupree, OG Paul Parker, C Chuck Thomas, RB Spencer Tillman, QB Danny Bradley, RB Steve Sewell, SE George Rhymes

Defensive players to watch: CB Scott Case, S Keith Stanberry, DE Kevin Murphy, LB Jackie Shipp, DT Rick Bryan, LB Thomas Benson, DT Bob Slater

1982 starters returning: 16 (7 offense, 9 defense)

1982 lettermen returning: 40 (22 offense, 17 defense, 1 kicker)

1982 lettermen lost: 16 (8 offense, 7 defense, 1 kicker)

Series history: Oklahoma leads, 34-26-3, but Nebraska has won the last two meetings, including 28-24 in Lincoln last year.

BIG EIGHT SERIES HISTORY

MISSOURI SERIES HISTORY

Games: 76		Won by N	Nebraska-41		Won by M	Ties-3		
Games at	Memorial Sta	idium: 30 Won by		Nebraska-16	We	Won by Missouri-		Ties-1
Year	Neb.	M.U.	Year	Neb.	M.U.	Year	Neb.	M.U.
1892	1**	0	1933	26	.0	1959	0	9
1893	18	30	1934*	13	6	1960*	0	28
1894	14	18	1935	19	6	1961	0	10
1895	12	10	1936"	20	U	1962*	7	16
1896	8	4	1937	7	0	1963	13	12
1897	41	0	1938*	10	13	1964*	9	0
1898	47	6	1939	13	27	1965	16	14
1899	0	1.1	1940*	20	7	1966*	35	0
1900	12	0	1941	0	16	1967	7	10
1901	51	0	1942*	6	26	1968*	14	16
1902	12	(1)	1943	20	54	1969	7	17
1911	34	O.	1944*	24	20	1970*	21	7
1912	7	0	1945	0	19	1971	36	O
1917	52	0	1946*	20	21	1972*	62	D.
1919	12	5	1947	6	47	1973	12	13
1922*	48	0	1948"	6	33	1974*	10	21
1923	7	7	1949	20	21	1975	30	7
1924*	14	6	1950*	40	34	1976*	24	34
1925	6	9	1951	19	35	1977	21	10
1926*	7	14	1952*	6	10	1978*	31	35
1927	6	7	1953	7	23	1979	23	21
1928*	24	0	1954*	25	19	1980*	38	16
1929	7	7	1955	18	12	1981	6	0
1930*	0	0	1956*	15	14	1982*	23	19
1931	10	7	1957	13	14		2000	
1932*	21	6	1958*	0	31	Totals	1,289	961

^{*}At Lincoln

KANSAS STATE SERIES HISTORY

Games: 67		Won by Ne	braska—55	W	on by Kan	sas State-10		Ties-2
Games at	Memorial St	adium: 30	Won by Nebraska-23		Wor	by Kansas Sta	te-7	Ties-U
Year	Neb.	K.S.	Year	Neb.	K.S.	Year	Neb.	K.S.
1911	59	0	1939	25	.9	1962"	26	6
1912	30	6	1940"	20	0	1963	28	6
1913	24	6	1941	6	12	1964*	47	0
1914	31	(1)	1942*	0	19	1965	41	0.
1915	31	D	1943	13	7	1966*	21	10
1916	14	0	1944*	35	a	1967	16	14
1922*	21	0	1945	24	α	1968*	0	12
1923*	34	12	1946*	31	-O	1969	10	7
1924	24	0	1947	14	7	1970*	51	13
1925	0	0	1948"	32	O	1971	44	17
1926*	3	D	1949	13	6.	1972*	59	7
1927	33	()	1950*	49	21	1973	50	21
1928"	В	Ω	1951**	1	D.	1974*	35	7
1929	10	6.	1952"	27	14	1975	12	0.
1930*	9	1.0	1953	0	27	1976"	51	0
1931	6	3	1954*	3	7	1977	26	- 9
1932	6	0	1955	16	0	1978*	48	14
1933	9	()	1956*	7	10	1979	21	12
1934"	7	19	1957	14	7	1980*	55	8
1935	0	0	1958*	6	23	1981	49	3
1936*	40	0	1959	14	29	1982*	42	13
1937	3	0.	1960*	17	7	20.4.1.	1.200	450
1938*	14	7	1961	24	0	Totals	1.589	453

^{*}At Lincoln

[&]quot;"Game forfeited by Missouri

^{**}Game forfeited by Kansas State

BIG EIGHT SERIES HISTORY

OKLAHOMA SERIES HISTORY

Ties-3		lahoma-34	Won by Ok		ebraska-26	Won by No	ames: 63 Won by ?				
Ties-2	-14	by Oklahoma	Won	m: 29 Won by Nebraska—13			Memorial Sta	Games at 5			
D.U	Neb.	Year	O.U.	Neb.	Year	O.U.	Neb.	Year			
5)	21	1965*	26	7	1943*	9	13	1912			
10	- 9	1966	31	12	1944	7	7	1919*			
21	14	1967*	20	0	1945*	0	44	1921			
47	0	1968	27	6	1946	7	39	1922			
14	44	1969	14	13	1947	0	24	1923*			
21	28	1970*	41	14	1948	14	7	1924*			
.31	35	1971	48	0	1949*	0	12	1925*			
.17	14	1972*	49	35	1950	6	44	1928			
27	0	1973	27	0	1951*	13	1.3	1929*			
28	14	1974*	34	13	1952	20	7	1930			
35	10	1975	30	7	1953*	0	13.	1931			
20	17	1976*	55	7	1954	0	5	1932			
38	7	1977	41	0	1955*	7	16	1933*			
14	17	1978*	54	6	1956	0	6	1934			
31	24	1979	32	7	1957*	0	19	1935*			
100		(Orange B	40	7	1958	0	14	1936			
1.7	14	1979	21	25	1959*	0	0	1937*			
21	17	1980*	14	17	1960	14	(1)	1938			
14	37	1981	21	14	1961*	7	13	1939*			
24	28	1982*	34	6	1962	0	13	1940			
7.1.5	11.75		20	29	1963*	6	7	1941*			
1,245	905	Totals	17	7	1964	0	7	1942			

COLORADO SERIES HISTORY

Games: 4	4	Won by A	Vebraska-29		Won by	Colorado-11		Ties-1
Games at	Memorial St	adium, 17	Won by Nebraska-12		Won by Colorado—5			Ties-0
Year	Neb.	C.U.	Year	Neb.	C.U.	Year	Neb.	C.U
1898	23	10	1957*	()	27	1971*	31	7
1902	10	0	1958	16	27	1972	33	10
1903	31	0	1959*	14	12	1973*	28	16
1904	0	6	1960	6	19	1974	31	13
1905	18	0	1961*	0	7	1975*	63	21
1907	22	8	1962	31	6	1976	.24	12
1948	6	19	1963*	41	6	1977*	33	1.5
1949*	25	14	1964	21	3	1978	52	14
1950	19	28	1965*	38	13	1979*	38	10
1951*	14	36	1966	21	19	1980	45	7
1952	16	16	1967*	16	21	1981*	:59	0
1953*	10	14	1968	22	6	1982	40	14
1954	20	6	1969*	20	7			2.5.
1955*	37	20	1970	29	13	Totals	998	526
1956	0	16						

OKLAHOMA STATE SERIES HISTORY

Games: 2:	3	Won by Ne	braska-20	Ties-1					
Games at	Memorial St	adium: 13	Won by Ne	braska—12	Won by Oklahoma State-1			Ties-0	
Year	Neb.	O.S.	Year	Neb.	O.S.	Year	Neb.	0.5	
1960*	6	7	1968	21	20	1976*	14	10	
1961	6	14	1969*	13	3	1977	31	14	
1962*	1.4	.0	1970*	65	31	1978*	22	14	
1963	20	16	1971	41	13.	1979	36	0	
1964*	27	14	1972"	34	Ω.	1980*	48	7	
1965	21	17	1973.	1.7	17	1981	54	7	
1966*	21	6	1974"	7	3	1982*	48	10	
1967	9	0	1975	28	20	Totals	603	234	

^{*}At Lincoln.

KANSAS SERIES HISTORY

	Games: 89 Won by		Nebraska-65	lebraska—65		Won by Kansas-21			
Games at	Memorial St	adium: 30	dium: 30 Won by			Von by Kansas	Ties-2		
Year	Neb.	K.U.	Year	Neb.	K.U.	Year	Neb.	K.U.	
1892	0	12	1924	14	7	1954	41	20	
1893	O	18	1925*	14	0.	1955*	19	14	
1894	12	6	1926	20	3.	1956	26	20	
1895	4	8	1927*	47	13.	1957*	12	14	
1896	4	18	1928	20	:0:	1958	7	29	
1897	6.	ā	1929*	12	6	1959*	3	10	
1898	18	6	1930	16	0	1960	0	31	
1899	20	36	1931*	6	.0	1961*	6	28	
1900	12	0	1932	20	6	1962	40	16	
1901	29	-5	1933*	12	0	1963*	23	9.	
1902	16	0	1934	3	()	1964	14	7	
1903	6	0	1935*	19	13	1965*	42	6	
1906	6	8	1936	26	n	1966	24	13	
1907	16	- 6	1937*	13	13	1967	0	10	
1908	5	20	1938	16	7	1968*	13	23	
1909	0	6	1939*	7	D	1969*	21	1.7	
1910	6	0	1940	53	2	1970	41	20	
1911	29	Ü	1941*	32	D.	1971*	55	0	
1912	14	3	1942	14	7	1972	56	0	
1913	9	0	1943*	7	6	1973*	10	9	
1914	35	0	1944*	0	20	1974	56	0	
1915	33	0	1945*	27	13	1975*	16	0	
1916	3.	7	1946	16	14	1976	31	- 3	
1917	13	3	1947*	7	13	1977*	52	7	
1918	20	0	1948	7	27	1978	63	21	
1919*	19	7	1949*	13	27	1979*	42	0	
1920	20	20	1950	33	26	1980	54	0	
1921	28	0	1951"	7	27	1981*	31	15	
1922*	28	0	1952	14	13	1982	52	0	
1923*	0	()	1953*	9	D.			0	
			1000			Totals	1,765	799	

IOWA STATE SERIES HISTORY

Games: 77 Won by			Nebraska—62 Won by Iowa State—13					
Games at	Memorial St	adium: 30	Won by			Von by Iowa Stale-4		Ties—2 Ties—0
Year	Neb.	1.S.	Year	Neb.	LS.	Year	Neb.	LS.
1896	12	4	1932*	12	6	1958	7	.6
1897	0	10	1933	20	0	1959	- 6	18
1898	23	10	1934*	7	15	1960.	7.	10
1899	()	33	1935	20	7	1961	16	13
1900	30	.0	1936*	34	0	1962*	36	22
1901	17	0	1937	20	7	1963*	21	.2
1905	21	0	1938*	7	-8	1964	14	7
1906	2	14	1939	10	7	1965*	44	n
1907	10	9	1940*	21	12	1966	12	- 6
1908	23	17	1941	14		1967*	12	0
1910	24	0	1942*	26	0	1968	24	13
1911	6	6	1943	6	27	1969*	17	9
1913	125	9	1944	6	19	1970	54	29
1914	20	7	1945	7	27	1971*	37	0
1915	21	0	1946*	33	0	1972	23	23
1916	3	0	1947	14	7	1973*	31	28
1919*	0	3.	1948*	19	15	1974	23	13
1921	35	31	1949	7	0	1975*	52	0
1922*	54	6	1950*	20	13	1976	28	37
1923	26	14	1951	34	27	1977*	21	24
1926*	31	6	1952*	16	0	1978	23	0
1927	.6	6	1953	27	19	1979*	34	3
1928	12	0	1954*	30	49	1980	35	0
1929*	31	12	1955	10	7	1981*	31	7
1930	14	12	1956*	9	7	1982	48	10
1931"	.23	0	1957	U	13		40	10
		-				Totals	1,556	681

^{*}At Lincoln.

1983 NON-CONFERENCE SERIES HISTORY

PENN STATE SERIES HISTORY

Games: 10 Won by Games at Memorial Stadium: 5			Nebraska—4 Won by Nebraska—3	Won by Penn Won by	Ties-0	
	Year	Neb.	Penn St.	Year	Neb.	Penn St.
	1920	0	20	1958"	14	7
	1949	7	22	1979*	42	17
	1950*	19	0	1980	21	7
	1951	7	15	1981*	24	-30
	1952	0	10	1982	24	27
	*At Lincoln			Totals	158	155

WYOMING SERIES HISTORY

Won by	Nebraska—2	Won by Wyoming-0	Ties-0
rial Stadium: 2	Won by Nebraska-2	Won by Wyoming-0	Ties-0
Neb.	Wyoming		
50	0		
13	10		
	rial Stadium: 2 Neb.	Neb. Wyoming 50 0	rial Stadium: 2 Won by Nebraska—2 Won by Wyoming—0 Neb. Wyoming 50 0

MINNESOTA SERIES HISTORY

Games: 47			ebraska-16		Won by Mi	nnesota-29		Ties-2
Games at	Memorial S	tadium: 13	Won by	Nebraska-6	Wo	n by Minnesot	a-7	Ties-0
Year	Neb.	Minn.	Year	Neb.	Minn,	Year	Neb.	Minn.
1900*	12	20	1935*	7	12	1951	20	39
1901	0	19	1936	0	7	1952*	7	13
1902	6	0	1937"	14	9	1954	7	19
1904	12	16	1938	7	16	1959	32	12
1905	0	35	1939*	6	0	1960*	14	26
1906	0	13	1940	7	13	1963	14	7
1907	5	8	1941	0	9	1964	26	21
1908	0	0	1942*	2	15	1967*	7	0
1909	0	14	1943	0	54	1968	17	14
1910	0	27	1944	0	39	1969	42	14
1911	3	21	1945*	7	61	1970	35	10
1912	0	13	1946	6	33	1971*	35	7
1913*	7	0	1947*	13	28	1972*	49	0
1919	6	fi -	1948	13	39	1973	48	7
1932	6	7	1949*	6	28	1974*	54	0
1934	.0	20	1950	32	26	Totals	638	797

^{*}At Lincoln

*At Lincoln

UCLA SERIES HISTORY


Games: 4	Won by Neb	raska—1	Won by UCLA-3	Ties-0
Games at Memoria	l Stadium: 2	Won by Nebraska-1	Won by UCLA-1	Ties-0
	Year	Neb.	UCLA	
	1946	0	18	
	1948*	15	27	
	1972	17	20	
	1973*	40	13	
	Totals	72	78	

^{*}At Lincoln

SYRACUSE SERIES HISTORY


Cames: 10		on by Neb	raska-4	Won by Syracuse—6		Ties-D
Games at Memor	ial Stadium:	5	Won by Nebraska-2	Won by Syracuse	-3	Ties-0
	Year	Neb.	Syracuse	Year	Neb.	Syracuse
	1917	9	10	1929	13	6
	1919*	3	0	1957*	0	26
	1922	li.	g	1958	n	38
	1923*	0	7	1961*	6	28
	1927*	21	0		-	
Games at Memo	1928*	7	6	Totals	74	130

^{*}At Lincoln



ED WEIR — NEBRASKA LEGEND

National and Nebraska Football Hall of Famer, two-time All-America star Ed Weir, holds the bronze plaque that is located at the entrance of Ed Weir Track and Field Stadium on the NU campus. In 1982, Weir received a Distinguished Nebraskan Award from the University of Nebraska Alumni Association. Ed is a member of the National Football Hall of Fame.



1982 in Review

Game No. 1

Huskers strike early and often in rolling to 42-7 win over Iowa

LINCOLN, Neb., Sept. 11—Nebraska exploded for two touchdowns in each of the first two quarters, then added two more in the fourth quarter as the Huskers romped to an impressive, 42-7, win over defending Big

Ten champion Iowa in the season opener.

In the first quarter, fullback Doug Wilkening started things off with a three-yard touchdown run, then Turner Gill threw a 41-yard TD pass to wingback Irving Fryar, who went on to catch six passes for 127 yards on the day. Roger Craig added a six-yard TD run in the second period and just before halftime, defensive end Wade Praeuner broke the Hawkeyes' backs by recovering a fumble in the Iowa end zone for a 28-0 halftime lead. Nebraska added icing to the cake in the fourth quarter on a nine-yard pass from Gill to Todd Brown and an 80-yard run by Jeff Smith.

Iowa	0	0	0	7	_	7
Nebraska	14	14	0	14	-	42

NU—Doug Wilkening 3 run (Kevin Seibel kick), NU—Irving Fryar 41 pass from Turner Gill (Seibel kick).

NU-Roger Craig 6 run (Seibel kick).

NU—Wade Praeuner recovered fumble in end zone (Seibel kick).

Iowa—Tom Grogan 4 run (Tom Nichol kick). NU—Todd Brown 9 pass from Gill (Seibel kick). NU—Jeff Smith 80 run (Seibel kick).

A-76,013

	IOWA	NU
First downs	11	24
Rushes-yards	37-97	56-343
Passing yards	93	160
Return yards	3	91
Passes	21-10-1	18-10-0
Punts	8-51.1	5-44.6
Fumbles-lost	2-1	2-2
Penalties-yards	5-34	4-40
Time of possession	27:24	32:36

INDIVIDUAL LEADERS

Rushing—Iowa, Owen Gill 7-58, Eddie Phillips 14-57, Norm Granger 3-15.Nebraska, Rozier 18-127, Smith 2-87, Craig 15-57, T. Gill 9-40. Wilkening 6-32.

Passing—lowa, Grogan 10-4-0-55, Chuck Long 7-5-1-31. Nebraska, T. Gill 16-9-0-144.

Receiving—Iowa, Mike Hufford 4-67, Phillips 3-5. Nebraska, Fryar 6-127, Craig 2-10.



Jeff Smith's 80-yard, fourth-quarter touchdown run was the Huskers' longest in 1983.

Game No. 2

Four NCAA offense marks fall as Huskers crush Aggies, 68-0

LINCOLN, Neb., Sept. 18—Nebraska's high-powered offense broke four NCAA single-game records as the Huskers swept to a 68-0 white-washing of out-manned New Mexico State. Before the final gun sounded, Nebraska had gained 883 yards' total offense to break the existing NCAA mark of 875 set by Oklahoma vs. Colorado in 1980, picked up 677 rushing yards without a loss to top the old mark of 645 by Texas—El Paso vs. New Mexico State in 1948, recorded 36 first downs rushing to break the old record of 35 by Colorado vs. Northwestern in 1978, and rolled up 43 first downs to snap its own record of 42 set against Colorado the previous season.

NU's domination was so complete that six Husker backs rushed for 49 or more yards, led by Mike Rozier's 149 (including three touchdowns) and Jeff Smith's 126.

New Mexico St.	0	0	0	0	-	0
Nebraska	14	14	33	7	_	68

NU-Mike Rozier 3 run (Kevin Seibel kick).

NU-Rozier 1 run (Siebel kick).

NU-Todd Brown 18 pass from Turner Gill (Siebel kick).

NU-Rozier 2 run (Siebel kick).

NU-Jeff Smith 68 run (Seibel kick).

NU—Jim Thompson 9 pass from Nate Mason (Grant Campbell kick).

NU-Mark Schellen 1 run (kick failed).

NU-Tim Brungardt 25 run (kick failed).

NU—Ricky Simmons 61 pass from Bruce Mathison (Campbell kick).

NU—Brungardt 7 run (Mark Hagerman kick). A—76.141.

	NMSU	NU
First downs	10	43
Rushes-yards	27-93	78-677
Passing yards	89	206
Return yards	0	46
Passes	24-10-2	26-14-0
Punts	8-41.9	1-43.0
Fumbles-lost	3-2	2-0
Penalties-yards	3-17	13-103
Time of possession	22:18	37:42

INDIVIDUAL LEADERS

Rushing—New Mexico State, James Hebert 12-56, Kim Locklin 8-31. Nebraska, Rozier 14-149, Smith 7-126, Brungardt 9-65. Mathison 3-51, Mason 6-50, Craig 5-49, Tom Vergith 3-34, Schellen 6-23, Mark Moravec 8-23.

Passing—New Mexico State, Jamie McAlister 23-10-1-89. Nebraska, Gill 13-10-0-93, Mathison 4-1-0-61, Mason 7-2-0-31.

Receiving—New Mexico State, Al Tanner 2-35, Rusty Griffin 2-19, Locklin 2-12. Nebraska, Jamie Williams 4-30, Brown 3-39, Irving Fryar 2-19, Simmons 1-61.



Ricky Simmons galloped 61 yards to score on a Bruce Mathison pass.

Game No. 3

Lions' TD pass in final seconds cancels Huskers' rally, 27-24

UNIVERSITY PARK, Pa., Sept. 25—Penn State tight end Kirk Bowman made a miraculous catch of a low Todd Blackledge pass deep in the Nebraska end zone with just four seconds left to lift the Lions to a 27-24 win over the Huskers, sending a Beaver Stadium record crowd of 85,304 into a frenzy.

Thanks to a series of Nebraska errors, the Lions controlled the early stages of the game and led, 21-7, just into the third period before the Huskers started to rally. NU had pulled within 21-17 in the fourth quarter when quarterback Turner Gill, playing before the largest regular-season crowd ever to see Nebraska play and a national CBS-TV audience, guided the Huskers 80 yards in 13 plays in a drive that consumed 6:50, capping the drive himself on a 1-yard run with 1:18 left—only to see Blackledge take the Lions 65 yards in 10 plays.

Nebraska	0	7	7	10	_	24	
Penn State	7	7	7	6	_	27	

PSU-Kirk Bowman 14 pass from Todd Blackledge (Massimo Manca kick).

PSU-Curt Warner 2 run (Manca kick).

NU-Irving Fryar 30 pass from Turner Gill (Kevin Seibel kick).

PSU—Kenny Jackson 18 pass from Blackledge (Manca kick).

NU—Mike Rozier 2 pass from Gill (Seibel kick):

NU-FG Seibel 37.

NU-Gill 1 run (Seibel kick).

PSU-Bowman 2 pass from Blackledge (kick failed),

A-85.304.

	NU	PSU
First downs	23	30
Rushes-yards	48-233	41-210
Passing yards	239	295
Return yards	0	13
Passes	34-16-1	39-23-1
Punts	3-38.7	2-37.5
Fumbles-lost	3-2	3-2
Penalties-yards	4-35	2-10
Time of possession	30:13	29:47

INDIVIDUAL LEADERS

Rushing—Nebraska, Rozier 19-86, Gill 12-52, Fryar 1-45, Roger Craig 7-27, Doug Wilkening 8-23. Penn State, Warner 13-78, Jon Williams 10-65, Skeeter Nichols 7-32, Joel Coles 4-20.

Passing—Nebraska, Gill 34-16-1-239, Penn State, Blackledge 39-23-1-295.

Receiving—Nebraska, Fryar 7-112, Todd Brown 3-60. Ricky Simmons 2-28. Penn State. Gregg Garrity 5-75, Jackson 5-73, Mike McCloskey 4-68, Warner 3-47, Williams 3-0, Bowman 2-16.



Turner Gill put the Huskers ahead.

Game No. 4

Huskers rebound with convincing 41-7 romp over tough Auburn

AUBURN, Ala., Oct. 2—Critics wondered whether Nebraska would be able to recover quickly enough from the previous week's heart-breaking loss at Penn State to handle a tough, unbeaten Auburn team on the Tigers' home turf-and for more than a half, there was plenty of reason to wonder.

The Huskers struggled to a 14-7 halftime lead and had an anythingbut-safe 21-7 advantage after three quarters. Nebraska had benefitted from two drive-ending Tiger fumbles to establish that lead, but the Huskers made some key defensive adjustments in the second half to shut off the home club's outstanding outside speed, and then scored on three-straight possessions in the fourth quarter to make the final score a deceptivelycomfortable 41-7. On the minus side, wingback Irving Fryar sprained an ankle, starting a series of injuries that kept him far from full speed for the next six games.

Nebraska	7	7	7	20	-	41
Auburn	7	0	0	0	-	7

NU-Doug Wilkening 15 run (Kevin Seibel kick).

AU-Bo Jackson 6 run (Al Del Greco kick). NU-Todd Brown 58 pass from Turner Gill

(Seibel kick).

NU-Mike Rozier 2 run (Seibel kick). NU-Rozier 12 run (Seibel kick).

NU-Mark Schellen 41 run (Seibel kick).

NU-Tim Brungardt 13 run (kick failed). A-73,900

	NU	AU
First downs	31	13
Rushes-yards	68-342	43-171

Passing yards	162	116
Return yards	13	18
Passes	19-10-1	11-7-1
Punts	2-50.5	4-43.1
Fumbles-lost	4-2	3-3
Penalties-vards	3-45	3-15
Time of possession	36:44	23:16

INDIVIDUAL LEADERS

Rushing-Nebraska. Rozier 24-88. Wilkening 9/60. Schellen 5-54, Gill 11-50, leff Smith 8-42, Auburn. Lionel James 8-69, Ron O'Neal 8-40,

Passing-Nebraska, Gill 19-10-1-162. Auburn. Randy Campbell 10-6-1-91.

Receiving—Nebraska, Brown 2-78, Jamie Williams 2-24. Shane Swanson 2-18. Auburn, Chris Woods 3-59, Ed West 2-25.



Gill repeated as Big Eight offensive player-of-the-week.

Game No. 5

Huskers survive third-quarter scare, open Big Eight with 40-14 win over Buffs

BOULDER, Colo., Oct. 9—New Colorado Coach Bill McCartney began pointing his team toward its Big Eight opener against Nebraska almost from the moment he was hired. Critics scoffed, and appeared well-justified when the high-powered Huskers rolled to a 20-0 halftime lead over the underdog Buffs.

However, fired-up Colorado scored two unanswered third-quarter touchdowns to cut Nebraska's lead to a scary 20-14, and, if that wasn't enough, the Huskers nearly fumbled away the ensuing kickoff inside their own nine. NU righted itself, though, drove 91 yards in 16 plays to go back up 26-14 midway in the final quarter, then took advantage of the only two interceptions of linebacker Steve Damkroger's career to put together two short drives and ice the game.

"I told our players at halftime that it wasn't over," said a relieved Nebraska Coach Tom Osborne. "This is the best Colorado team we've

faced in years."

Nebraska	7	13	0	20	_	40	
Colorado	0	0	14	0	_	14	

NU-Doug Wilkening 3 run (Kevin Seibel kick).

NU-Roger Craig 1 run (Seibel kick).

NU-FG Seibel 26.

NU-FG Seibel 31

CU—Richard Johnson 37 pass from Randy Essington (Tom Field kick).

CU-Johnson 24 run (Field kick).

NU-Mike Rozier 6 pass from Turner Gill (pass

NU-Rozier 11 run (Seibel kick).

NU-Jeff Smith 1 run (Seibel kick).

A-53.022.

	NU	CU
First downs	31	21

Rushes-yards	73-446	23-81
Passing yards	68	361
Return yards	39	19
Passes	15-6-1	51-24-2
Punts	4-40.5	5-43.4
Fumbles-lost	4-0	3-1
Penalties-yards	4-30	4-45
Time of possession	36:34	23:26

INDIVIDUAL LEADERS

Rushing—Nebraska, Rozier 32-212, Gill 13-69, Craig 13-67, Wilkening 6-31, Smith 3-24, Colorado, Lee Rouson 8-41, Johnson 2-31.

Passing—Nebraska, Gill 15-6-1-68. Colorado, Essington 51-24-2-361.

Receiving—Nebraska, Todd Brown 1-20, Mitch Krenk 1-12, Ricky Simmons 1-12, Colorado, Donnie Holmes 7-107, Dave Hestera 6-105, Chris McLemore 5-41, Johnson 3-76,



Mike Rozier's first 200-yard day came against the Buffs.

Game No. 6

Gill, Rozier pace Huskers to 42-13 win over Wildcats

LINCOLN, Neb., Oct. 16—All-America I-back Mike Rozier followed his 212-yard rushing performance against Colorado with a 204-yard, two-touchdown outing, Turner Gill set a Big Eight completion percentage record by connecting on 11 of 12 passes (91.7 percent) for 101 yards and a TD, and Nebraska celebrated its return to Memorial Stadium after three weeks on the road by rolling up 496 yards' total offense in a 42-13 win over Kansas State.

Rozier joined I.M. Hipp as the only Nebraska backs to ever put together back-to-back 200-yard games, and his outing against the Wildcats included TD runs of 27 and 46 yards. Gill's passing performance bettered the old conference percentage record of 85.2 percent set by another Husker, David Humm, vs. Kansas in 1974 when he complete 23 of 27 passes.

"I've been up here many times with many ball clubs," said K-State Coach Jim Dickey. "I believe this is the best offensive team I've ever seen Nebraska have."

Kansas State	0	3	10	0	-	13
Nebraska	7	14	7	14	_	42

NU-Mike Rozier 27 run (Kevin Seibel kick). KSU-FG Steve Willis 44.

NU—Doug Wilkening 3 run (Seibel kick).

NU-Rozier 46 run (Seibel kick).

NU-Jamie Williams 2 pass from Turner Gill (Seibel kick).

KSU—Darrell Dickey 1 run (Willis kick). KSU—FG Willis 45.

NU—Jeff Smith 19 run (Seibel kick).

NU—Jett Smith 19 run (Seibei kick). NU—Bruce Mathison 5 run (Seibel kick).

A-76,268

	KSU	NU
First downs	15	27
Rushes-yards	45-124	58-384

Passing yards	131	112
Return vards	0	41
Passes	27-12-0	13-12-0
Punts	4-38.8	0
Fumbles-lost	0-0	6-4
Penalties-yards	7-67	5-26
Time of possession	31:57	28:03

INDIVIDUAL LEADERS

Rushing—Kansas State, Iosefatu Faraimo 13-53. Nebraska, Rozier 21-204, Gill 9-57, Smith 5-51, Wilkening 6-25, Roger Craig 7-20.

Passing—Kansas State, Dickey 17-8-0-98, Doug Bogue 4-3-0-20. Nebraska, Gill 12-11-0-101.

Receiving—Kansas State, Mike Wallace 4-40, Eric Bailey 2-47. Nebraska, Williams 3-24, Ricky Simmons 2-36, Mitch Krenk 2-27, Todd Brown 2-19. Shane Swanson 2-12.



Game No. 7

Mathison comes off bench to lead 23-19 come-back win over Missouri

LINCOLN, Neb., Oct. 23—When Husker quarterback Turner Gill left the game with a mild concussion late in the first half and Missouri leading, 7-6, Nebraska's 122nd consecutive sellout crowd (76,406) and a regional ABC television audience sensed a strong possibility of an upset by the visiting Tigers.

That sensation was a little stronger six minutes into the fourth quarter when Mizzou's Brad Burditt kicked a 51-yard field goal to give the Tigers a 13-9 lead. But seldom-used senior quarterback Bruce Mathison had his legs under him by that time and he took the Huskers 70 yards in 11 plays for a 16-13 lead with 4:45 left. After a Brent Evans interception, Mathison capped the Husker comeback by sprinting 16 yards to score at the 2:36 mark for an insurmountable 23-13 lead. I-back Mike Rozier, not expected to play because of a painful hip pointer, came off the bench to rush for 139 yards and earned Big Eight player-of-the-week honors.

Missouri	0	7	3	9	_	19
Nebraska	3	3	3	14	_	23

NU-FG Kevin Seibel 33.

MU—Andy Gibler 1 pass from Brad Perry (Todd Richmond kick).

NU-FG Seibel 23.

MU-FG Brad Burditt 23.

NU-FG Seibel 29.

MU-FG Burditt 51.

NU-Mark Schellen 1 run (Seibel kick).

NU-Bruce Mathison 16 run (Seibel kick).

MU-Gibler 24 pass from Mike Hyde (pass failed).

A-76.406.

	MU	NU	
First downs	20	22	
Rushes-yards	40-86	54-319	
Passing yards	211	77	
Return yards	0	120	
Passes	41-21-3	20-9-0	
Punts	6-45.0	3-38.3	
Fumbles-lost	0-0	4-3	
Penalties-yards	4-15	4-19	
Time of Possession	31:16	28:44	

INDIVIDUAL LEADERS

Rushing—Missouri, Wallace Snowden 11-48, Tracey Mack 13-36, Nebraska, Mike Rozier 17-139, Jeff Smith 8-52, Mathison 8-37, Turner Gill 7-35, Roger Craig 4-30.

Passing—Missouri, Perry 34-18-3-150, Hyde 7-3-0-61. Nebraska, Gill 10-4-0-42, Mathison 10-5-0-35.

Receiving—Missouri, James Caver 7-90, Gibler 4-68, Snowden 4-21, Mack 4-5, Nebraska, Rozier 3-24, Jamie Williams 2-19, Irving Fryar 2-14.



Mathison sparked win over Tigers.

Game No. 8

Offense, defense in high gear as Huskers blast Kansas, 52-0

LAWRENCE, Kan., Oct. 30-In perhaps the Huskers' most-impressive combined offensive and defensive show of the season. Nebraska recorded 32 first downs for seven for Kansas, outrushed the Javhawks 426 vards to six and out-offensed the home team, 546-69, in recording its second

shutout of the season, 52-0.

Five different Huskers scored touchdowns, including I-back Mike Rozier, who had touchdown runs of 25 and 27 yards while enjoying a 123-yard day, and backup I-back Jeff Smith, a Wichita native who ran for a one-yard TD and returned a punt 65 yards for another. Turner Gill recovered sufficiently enough from the concussion he suffered the week before against Missouri to complete 10 of 14 passes for 115 yards and a 12-yard TD to tight end Jamie Williams. The win was the Huskers' 14thstraight over the Jayhawks.



Nebraska	7	10	21	14	_	52	
Kansas	0	0	0	0	_	0	

NU-Mark Moravec 18 run (Kevin Siebel kick). NU-FG Seibel 33.

NU-Jamie Williams 12 pass from Turner Gill

(Seibel kick). NU-Mike Rozier 25 run (Seibel kick).

NU-leff Smith 1 run (Seibel kick).

NU-Rozier 27 run (Seibel kick). NU-Smith 65 punt return (Seibel kick).

NU-Nate Mason 1 run (Seibel kick).

A-50.190.

	NU	KU
First downs	32	7
Rushes-vards	68-426	36-6
Passing vards	120	63
Return yards	129	0
Passes	18-11-0	14-4-1
Punts	1-48.0	10-47.8
Fumbles-lost	2-1	3-2
Penalties-yards	6-46	7-75
Time of possession	34:27	24:53
Harris of Advanced by		

INDIVIDUAL LEADERS

Rushing-Nebraska, Rozier 16-123, Roger Craig 14-82, Tim Brungardt 4-51, Irving Fryar 2-40, Smith 8-32, Moravec 4-30, Doug Wilkening 5-27, Kansas, Robert Mimbs 12-34.

Passing-Nebraska, Gill 14-10-0-115. Kansas. Mike Bohn 13-4-1-63.

Receiving-Nebraska, Williams 4-63, Shane Swanson 3-32, Todd Brown 2-13. Kansas. Mimbs 1-

Husker defense was awesome.

Game No. 9

Reynolds' 1950 rushing record falls as Huskers, Rozier topple Cowboys

LINCOLN, Neb., Nov. 6-With four games remaining, Husker I-back Mike Rozier was only 214 vards away from Bobby Reynolds' 32-year-old Nebraska single-season rushing record of 1,342 yards, and the junior standout seemed certain to smash the mark. The only catch was that Revnolds got those vards in a nine-game season in 1950—and Rozier was heading into his ninth game when NU took on Oklahoma State at Memorial Stadium.

Rozier had hammered his way to exactly 214 yards and two touchdowns early in the fourth quarter, tving Reynolds' mark with an unspectacular 2-yard stumble to the OSU 37. He then broke the mark with a spectacular 37-vard sprint down the right sideline that sealed the Huskers' 48-10 win over the Cowboys. The expected duel between Rozier and OSU's Ernest Anderson never materialized as the eventual NCAA rushing champ (170.6 vards per game) was held to just 68 yards.

Oklahoma State	0	7	0	3	-	10	
Nebraska	7	14	14	13	_	48	

NU-Irving Fryar 13 run (Kevin Seibel kick). NU-Jamie Williams 9 pass from Turner Gill (Seibel kick).

NU-Mike Rozier 4 run (Seibel kick). OSU-Jim Evans 63 pass from Ike Jackson (Larry

NU-Rozier 17 run (Seibel kick)

NU-Rozier 2 run (Seibel kick). NU-Rozier 37 run (Seibel kick).

OSU-FG Roach 42.

NU-Jeff Smith 1 run (pass failed).

A-76,387.

	OSU	NU
First downs	15	26
Rushes-yards	37-101	72-422
Passing yards	188	43
Return yards	1	62
Passes	23-14-2	11-5-0
Punts	6-46.3	5-34.4
Fumbles-lost	1-1	2-1
Penalties-yards	5-47	4-30
Time of possession	26:43	33:17

INDIVIDUAL LEADERS

Rushing-Oklahoma State, Ernest Anderson 15-68, Harry Roberts 10-65. Nebraska, Rozier 33-251. Roger Craig 7-52, Smith 5-33, Doug Wilkening 6-21. Passing-Oklahoma State, Jackson 13-7-1-137. Adam Hinds 10-7-1-51. Nebraska, Gill 6-3-0-31.

Receiving-Oklahoma State, Roberts 4-18, Anderson 3-23, Mark Cromer 2-37, Barry Hanna 2-24, Nebraska, Williams 3-21, Todd Brown 2-22



Rozier's record-breaking run.

Game No. 10

Nebraska overcomes sluggish start, cruises to second-straight 48-10 win

AMES, Iowa, Nov. 13—Nebraska survived a first-quarter scare by Iowa State to score two touchdowns in each of the final three periods to go from a 7-7 early tie for its second-consecutive 48-10 win.

Playing before a packed home crowd on a frigid, blustery day, the Cyclones held the Huskers at bay through the first quarter, and pulled into the tie by putting together an 80-yard, 13-play touchdown drive to score with three seconds left in the period. However, Turner Gill's magic steadily turned the game into a rout, and it was the junior quarterback who started the surge by scoring himself on a 22-yard run and passing 49 yards to Todd Brown for another second-quarter TD. Helped by Mike Rozier's sixth-straight 100-yard-plus rushing game (103), Nebraska rolled up 460 yards' total offense to set up a Big Eight showdown two weeks later against Oklahoma.



Nebraska	7	14	14	13	=	48	
ivebraska	,	1.4	1.4	13		40	
Iowa State	7	0	0	3	-	10	

NU—Doug Wilkening 9 run (Kevin Seibel kick). ISU—Dave Archer 3 run (Alex Giffords kick).

NU—Turner Gill 22 run (Seibel kick).
NU—Todd Brown 49 pass from Gill (Seibel kick).

NU-Mike Rozier 5 run (Seibel kick).

NU-Roger Craig 1 run (Seibel kick).

ISU-FG Giffords 32.

NU-Tom Vergith 7 run (Seibel kick).

NU-Jeff Smith 1 run (kick failed).

A-52.887.

	NU	ISU
First downs	20	20
Rushes-yards	60-363	49-157
Passing yards	97	116
Return yards	80	0
Passes	7-4-0	26-14-0
Punts	3-46.0	7-43.1
Fumbles-lost	0-0	2-1
Penalties-yards	4-29	4-30
Time of possession	29:45	30:15
The state of the s		

INDIVIDUAL LEADERS

Rushing—Nebraska, Rozier 19-103, Wilkening 7-67, Smith 5-56, Irving Fryar 3-39, Gill 6-38, Mark Schellen 5-26. Iowa State, Harold Brown 16-115, Tommy Davis 11-47.

Passing—Nebraska, Gill 5-3-0-77. Iowa State, Archer 26-14-0-116.

Receiving—Nebraska, Brown 1-49. Iowa State, Brown 6-50, Davis 3-23, Doran Geise 2-22, Jason Jacobs 2-10.

Weber hurries Cyclones' Archer.

Game No. 11

Huskers come from behind, hold off Sooners, 28-24

LINCOLN, Neb, Nov. 26—Nebraska wrapped up its second-straight Big Eight title and Orange Bowl bid with a fiercely-contested, 28-24 win over Oklahoma before its 124th consecutive sellout and a national television (CBS) audience—but not until defensive end Scott Strasburger's interception with 26 seconds left killed a last-gasp Sooner effort.

The Huskers trailed, 10-7, early in the second period, but put together seven-play touchdown drives of 78 and 62 yards capped by 2- and 14-yard runs by fullback Doug Wilkening to take a 21-10 halftime lead. OU and freshman sensation Marcus Dupree weren't finished, though, as Dupree accounted for more than half of his game-high 149 rushing yards when he sprinted 86 yards to score on the third play of the second half, bringing the Sooners within 21-17. The teams traded long TD drives in the third quarter, then the Sooners were stymied twice inside the Husker 35 in the final period before Strasburger's interception sealed their fate.

Oklahoma	7	3	14	0	_	24	
Nebraska	7	14	7	0	-	28	

NU—Turner Gill 14 run (Kevin Seibel kick).
OU—Marcus Dupree 2 run (Michael Keeling kick).

OU-FG Keeling 24.

NU-Doug Wilkening 2 run (Seibel kick).

NU-Wilkening 14 run (Seibel kick).

OU-Dupree 86 run (Keeling kick).

NU-Roger Craig 3 run (Seibel kick).

OU-Stanley Wilson 1 run (Keeling kick).

A-76,398.

	OU	NU
First downs	21	24
Rushes-yards	58-284	61-298

115	111
18	53
19-6-2	18-8-0
2-45.0	5-29.6
1-1	2-2
6-50	5-59
29:42	30:18
	18 19-6-2 2-45.0 1-1 6-50

INDIVIDUAL LEADERS

Rushing—Oklahoma, Dupree 25-149, Wilson 14-61, Fred Sims 9-40. Nebraska, Mike Rozier 15-96, Gill 15-65, Wilkening 10-58, Craig 17-56, Irving Fryar 3-20.

Passing—Oklahoma, Kelly Phelps 19-6-2-115. Nebraska, Gill 17-7-0-74, Fryar 1-1-0-37.

Receiving—Oklahoma, Steve Sewell 2-47. Nebraska, Fryar 4-45, Mitch Krenk 2-44, Todd Brown 2-22.



Huskers halt Marcus.

Game No. 12

Huskers' 30-point explosion denies Rainbows' upset hopes

HONOLULU, Hawaii, Dec. 4—For three quarters, the 46,876 on hand at Aloha Stadium—including some 8,000 Nebraskans—could hardly believe what they were seeing. Heavy underdog Hawaii had built a 10-0 halftime lead, was still in command, 16-7, entering the final period, and Nebraska was showing no signs of rallying to prevent the college football

season's biggest upset.

However, the nation's most-potent offense took advantage of defense-created opportunities early in the fourth quarter, exploded for 30 points in a little over 10 minutes, and the Huskers kept their fleeting national-title hopes alive with a 37-16 win that was anything but a romp. Despite the struggle, though, NU rolled up 479 yards on the ground, led by senior Roger Craig's 127 and Mike Rozier's 111, the latter wrapping up an NU record season (1,689 yards).

Nebraska	0	0	7	30	_	37
Hawaii	7	3	6	0	_	16

UH-Bernard Quarles 4 run (Lee Larsen kick).

UH-FG Larsen 40.

UH-FG Larsen 27.

NU-Irving Fryar 31 run (Kevin Seibel kick).

UH-FG Larsen 42.

NU-FG Seibel 23.

NU-Turner Gill 18 run (Seibel kick).

NU-Roger Craig 6 run (Seibel kick).

NU-Doug Wilkening 10 run (Seibel kick).

NU-Fryar 70 punt return (kick failed).

A-46.876.

	NU	UH
First downs	26	16
Rushes-yards	66-479	34-96
Passing yards	96	203
Return yards	89	18
Passes	15-6-1	41-17-1
Fumbles-lost	3-1	4-1
Penalties-vards	8-77	4-20
Punts-average	4-17.5	6-39.2
Time of possession	32:17	27:43
A THE RESERVE OF THE PARTY OF T		

INDIVIDUAL LEADERS

Rushing—Nebraska, Craig 18-127, Mike Rozier 14-111, Fryar 6-69, Jeff Smith 4-66, Gill 6-56, Wilkening 9-39, Hawaii, Quarles 16-37, Anthony Edgar 8-30.

Passing—Nebraska, Gill 5-1-0-36, Bruce Mathison 7-4-1-19. Hawaii, Quarles 33-14-1-169, Raphael Cherry 8-3-0-34.

Receiving—Nebraska, Todd Brown 3-54, Jamie Williams 2-23, Hawaii, Duane Coleman 4-53, Ray Butler 2-39, Walter Murray 2-31, Edgar 2-16, Mike Scott 2-16, Kurt Kafentzis 2-14.



Fryar started rally.

1982 NEBRASKA STATISTICS

(Bowl game not included) 12 GAMES Won 11 Lost 1 (7-0-0 in Big 8)

(W) 42 Io		C. Hard					(76,013)			PI	INTINO	3		
(W) 6# Ne	Penn S		6:				(76.141)			No.	Yds.	Avg.	LP	BII
3100	Auburn						(85,304)	Campbell		35	10.54.01			
(W) 40 (a							(73,900) (53,022)	Team		1	1336	38.1	69	
	nsas St						(76,268)			_	-0	0.0	-0	
(W) 23 Mi		1111					(76,406)	Nebraska		36	1336	37.1	69	1
(W) 52 @	Kansas						(50.190)	Opponents		68	3016	44.4	BO	(
	lahoma						(76.387)							
	Iowa S						(52.887)							
(W) 28 Ok							(76,398)			FIEL	D GOA	LS		
(W) 37 @	Hawaii						(46,876)		1	-19	20-29	30-39	40-49	50+
TEAM STA	TISTIC	S			NU		Opp.	Seibel		()	4-5	4-4	0-2	0-2
First Down	s			9	129		199	Opponents		9	3-3	1.4	5-10	1-3
By Rushi					49		90	Siebel FG (b	old go	od, b	-blocke	d): (0).	(0), (37)	(50b)
By Passir					70		100	(26, 31), (0), (33	, 51,	42, 23,	29). (33	1. (0). (0	0. (41)
By Penal					10		9	(24, 23),						C. France
Rushing					32		1506							
Avg. Per	Game				94.	3	125.5							
Passing					91		1981							
Avg. Per	Game				24.3	3	165.1		P	ASS	RECEIV	ING		
Total Offen				62	23		3487		No.			Avg.	LG	TD
Total Pla				9	76		807	Fryar	24	- 4		14.4	411	2
Avg. Per					6.		4.3	Brown	23			17.3	581	4
Avg. Per Penalties	Game			5	18.	3	290.6	J. Williams	21			10.6	33	3
Number								Swanson	10			11.1	22	0
Yards Per					64		54	Krenk	9			13.8	37	0
Fumbles	latized			5	39		425	Simmons	8			19.5	611	1
Number					2.		20.5	Rozier	6		46	7.7	14	2
Lost					34		24	Craig	4		15	3.8	11	0
Points Score	nd				18		15	Schellen	2		15	7.5	10	0
Avg. Per					93		147	Engebritson	1		21	21.0	21	0
rivg. / er	Game				41,1		12.3	Hill	1		19	19.0	19	(I
	SCOR	NG BY	OUA	RTE	25			Thompson	1				91	1
Nebraska		8				160	= 493	Wilkening	1		8	8.0	8	0
Opponents		3			54		= 147	Nebraska	111			13.4	611	13
	p	UNT RE	Tilp	NIC				Opponents	161	19	81	12.3	63t	7
		100	ds.	Avg.		LG	TD							
Fryar			7.7	15.4		701	1							
Smith			76	16.0		651	1		- 11		CEPTIC			
Lyday		6	90	15.0		41	0			No.	Yds.	Avg.	LG	TD
Nebraska		35 5	43	15.5		701	2	Lyday		3	47	15.7	29	0
Opponents			83	7.5		18	0	Clark		2	39	19.5	20	0
						-	9	Damkroger		2	39	19.5	25	0.
	KIC	KOFF F	RETU	RNS				Holbrook		2	23	11.5	23	0
	No.	Yds.	A	vg.	1	LG	TD	Strasburger		1	22	22.0	22	θ
Smith	7	147		1.0		27	0	Burke		1	-	21.0	21	0
Fryar	4	125		1.0		58		McWhirter		1		17,0	17	n
Rozier	4	55		3.8		27	0	Larsen Evans		1	12	12.0	12	0
Simmons	1	21		1.0		21	0	Weber		1	5	5.0	5	0
Krenk	1	0		0.0		0	0	Harris		1	1	1.0	1	D
Nebraska	17	348	_	0.5		58	0	Nebraska	_	16			0	
Opponents	40	542		5.1		41	0	Opponents		4	226	14.1	29	0
- In Land of Street, or St.	946	11.20	4,	0.00		41	U.	-pponents		18	7	1:8	4	- 0

PASSING

	Att.	Comp.	Pct.	Yds.	Avg./	Avg./ Comp.	Int.	Pct.	TD	Pct. TD	LP	Sacks	NCAA Rating
Gill	166	90	54.2	1182	7.1	13.1	3	1.8	11	6.6	581	-8	132.3
Mathison	29	13	44.8	182	6.3	14.0	1	3.4	1	3.4	611	2	102.0
Mason	16	6	37.5	69	4.3	11.5	0	0.0	1	6.3	22	O	94.4
Fryar	1	1.	100.0	37	37.0	37.0	O	0.0	0	0.0	37	0	410.8
Sundberg	2	1	50.0	21	10.5	21.0	0.	0.0	- 0	0.0	21	0	138.2
Nebraska	214	111	51.9	1491	7.0	13.4	4	1,9	13	6.1	61	10	126.7
Opponents	337	161	47/8	1981	5.9	12.3	16	4.7	7	2.1	63t	30	94.5

PASSERS' TOTAL OFFENSE: Glll 267/1679, Mathison 51/287, Fryar 15/213, Mason 38/151, Sundberg 9/51.

		F	RUSHING				
	Att.	Gain	Loss	Net	Avg.	LG	TD
Rozier	242	1721	32	1689	7,0	62	15
Craig	119	604	18	586	4.9	34	5
Smith	56	579	10	569	10.2	801	7
Gill	101	582	85	497	4.9	221	4
Wilkening	80	414	1	413	5.2	26	8
Fryar	20	253	8	245	12.3	45	2
Brungardt	25	165	4	161	6.4	22t	3
Schellen	27	135	1	134	5.0	411	3
Mathison	22	128	23	105	4.8	431	2
Moravec	19	97	0	97	5.1	19	1
Mason	22	107	25	82	3.7	19	- 1
Swanson	6	47	0	47	7.8	16	0
Vergith	5	41	10	31	6.2	16	1
Sundberg	7	32	2	30	4.3	19	0
Simmons	3	19	0	19	19.0	19	0
Porter	.3	1.7	0	17	5.7	12	0
Borer	3	11	0	11	3.7	7	0
DuBose	3	5	1	4	1.3	3	0
Brown	1	0	5	-5	-5.0	-5	0
Nebraska	762	4957	225	4732	6.2	BOL	52
Opponents	470	1913	407	1506	3.2	861	10
	TOR	TDP	CORING	PAT1	PAT2	FG	TP
	1.4320		IDKI	LUII	FAIL	3.0	102
Rozier	15	2		58-60		8-13	82
Seibel			10	30-011		0-13	48
Smith	7 8		1				48
Wilkening							30
Craig	5 2	- 3	1:				30
Fryar Brown	- 2	4					24
Gill	-4				0-1		24
Brungardt	3				0.4		18
Schellen	3						18
J. Williams		- 3.					18
Mathison	2						12
Mason	1						6
Moravec	1						6
Praeuner			1.				6
Simmons		N.					6
Thompson		1					6
Vergith	.1						6
Campbell				2-2			2
				1-3			1
Hagerman					0-1		0
					0-1		3.0
Hagerman Sundberg Team				0-1	0-1		
Sundberg	52	13	3	61-66	0-2	8-13	493
Sundberg Team	52 10	13	3			8-13 10-20	

^{*}Recovered fumble in end zone.

1982 NEBRASKA DEFENSIVE STATISTICS

(12 games)

				For					
	UT	AT	TT	Loss	Sacks	FR	PI	PBU	SAF
Linemen									
Buchanan	1	1	2						
Felici	41	24	65	4/10	6/52			2	
Gdowski	9	2	11		0.45				
Graeber	6	5	11	1/1					
Herrmann	6	3	9	1/1	1/11				
Merrell	38	16	54	6/18	1/5	1		2	
Praeuner	19	5	24	3/7	2.00	1			
Ridder	14	4	18	4/13		1			
Skow	8		8		2/10				
Strasburger	20	11	31	1/8	6/40		100		
Stuckey	21	16	37	8.00	36 434	1			
Tranmer	3	2	5		1/8				
Weber	24	16	40	4/7	1/2	1	Ř.	N	
Williams	26	19	45	3/8	2/16	,		1	
Linebackers									
Damkroger	50	29	79	5/8	2/15	2	2	3	
Daum	3	1	4					0	
Evans	23	10.	33		1.9		1		
Knox	25	17	42	2/8	8.00			-3	
McWhirter	53	16	69	5/7	3/15		1	1	
Whiteman	1		1		9.14		-		
Backs									
Burke	26	14	40	2/5			1	4	
Clark	34	18	52			1		8	
Harris	19	5	24	1/2			2	2	
Holbrook	10	5	15		1/16	1	2	- 2	
Larsen	10	4	14		4110	,	1	2	
Lyday	27	12	39	5/11		2	3	7	
McCashland	7	1	В	4.66			3	1	
Murphy	2	2	4						
Schneider	i	2	3						
Van Norman	27	11	38	1/1	2/27			3.	
					-Breit			300	

1982 STAT HIGHS (12 GAMES)

PLAYER
Pat Borer
Tim Brungardt
Roger Craig
Irving Fryar
Turner Gill
Nate Mason
Bruce Mathison
Mark Moravec
Scott Porter
Mike Rozier
Mark Schellen
Ricky Simmons
Jeff Smith
Craig Sundberg
Shane Swanson
Tom Vergith
Doug Wilkening

Dr A Service

LONGEST RUN

7 vs. New Mexico State
25 vs. New Mexico State (TD)
34 vs. Hawaii
45 vs. Penn State
22 vs. Iowa State (TD)
19 vs. New Mexico State
43 vs. New Mexico State
19 vs. Auburn
12 vs. New Mexico State
62 vs. New Mexico State
41 vs. Auburn (TD)
19 vs. Colorado

80 vs. Iowa (TD) 9 vs. Kansas 16 vs. New Mexico State 16 vs. New Mexico State

26 vs. Iowa State

BEST DAY

11 vs. New Mexico State 65 vs. New Mexico State 127 vs. Hawaii

69 vs. Hawaii 69 vs. Colorado

50 vs. New Mexico State 51 vs. New Mexico State 30 vs. Kansas

17 vs. New Mexico State 251 vs. Oklahoma State

54 vs. Auburn 19 vs. Colorado 126 vs. New Mexico State

16 vs. New Mexico State 16 vs. New Mexico State 34 vs. New Mexico State

67 vs. Iowa State

Most rushing attempts-33: Rozier vs. Oklahoma State (251 yards)

Most rushing yards-251; Rozier vs. Okahoma State (33 att.)

Longest run from scrimmage for TD-80; Smith vs. Iowa

Longest run from scrimmage, no TD-62; Rozier vs. New Mexico State

Most passes attempted—34: Gill vs. Penn State (16 comp.) Most passes completed-16: Gill vs. Penn State (34 att.)

Most yards passing-239: Gill vs. Penn State [34 att.-16 comp.

Most TD passes-2; Gill vs. lowa, Penn State

Most pass receptions-7: Fryar vs Penn State (112 yards)

Most receiving yards-127; Fryar vs. Iowa (6 rec.)

Most TD receptions-1, seven players

Longest TD pass-61: Mathison to Simmons vs. New Mexico State

Longest pass, no TD-37; Fryar to Mitch Krenk vs. Oklahoma

Most total offense attempts-46; Gill vs. Penn State (12 rush, 34 pass)

Most total offense yards-291; Gill vs. Penn State (52 rush, 239 pass)

Most touchdowns-4: Rozier vs. Oklahoma State

Longest pass interceptions-2: Steve Damkroger vs. Colorado

Longest interception return for TD-none

Longest interception return, no TD-29; Allen Lyday vs. Oklahoma

Longest punt return for TD-70: Fryar vs. Hawaii

Longest punt return, no TD-59: Fryar vs. Iowa State

Longest kickoff return for TD-none

First downs

Rusing yards

Passing yards

Possession time

Total plays

Total yards

Fumbles lost Penalties

Penalty vards

First downs

Rushing attemps

Passes attempted Passes completed

Had intercepted

Fumbles caused

Longest TD play *NCAA record

Fumbles recovered

Passing yards

Total plays

Total yards

Rushing vards

Fumbles

Rushing attempts

Passes attempted

Passes completed Had intercepted

Longest kickoff return, no TD-58; Fryar vs. Missouri

Longest punt-69: Grant Campbell vs. Iowa State

Most field goal attempts-5: Kevin Seibel vs. Missouri

Most field goals made-3: Kevin Seibel vs. Missouri (ties NU record)

Longest field goal-37; Seibel vs. Penn State

OFFENSIVE HIGHS AND LOWS

HIGH

*43 vs New Mexico State

78 vs. New Mexico State

677 vs. New Mexico State

34 vs. Penn State

16 vs. Penn State

I in four games

239 vs. Penn State

104 vs. New Mexico State *883 vs. New Mexico State

37:42 vs. New Mexico State

6 vs. Kansas State

4 vs. Kansas State

13 vs. New Mexico State

103 vs. New Mexico State

0 vs. eight opponents

LOW

4 vs. Iowa State 43 vs. Oklahoma State

20 vs. Iowa State

48 vs. Penn State

233 vs. Penn State

7 vs. Iowa State

67 vs. Iowa State 396 vs. Missouri

28:03 vs. Kansas State

1 Vs. Iowa State

0 vs. three games

3 vs. Auburn

19 vs. Missouri

DEFENSIVE HIGHS AND LOWS

HIGH

30. Penn State

58. Oklahoma 284. Oklahoma

51. Colorado

24. Colorado

3. Missouri

361. Colorado

81. Missouri

505. Penn State

4. Hawaii

3. Auburn

86, Oklahoma (run)

LOW

7. Kansas

23. Colorado 6. Kansas

11. Auburn

4. Kansas

0, Kansas State, Iowa State

63. Kansas

50. Kansas

69. Kansas

0. Kansas State, Missouri

0, Kansas State, Missouri

0, New Mexico State, Kansas

NEBRASKA RECORDS BROKEN OR TIED IN 1982

INDIVIDUAL

Most rushing yards, season—1,689, Mike Rozier: (Old record: 1,342, Bobby Reynolds, 1950).

Highest pass completion percentage, game (min. 10 att.)—.917, Turner Gill vs. Kansas State (11-of-12). (Old record: .852, Dave Humm vs. Kansas, 1974 (23-of-27).

Most points scored by kicking, season—81: Kevin Seibel (58-60 PAT, 8-13 FG). (Old record: 76; Rich Sanger, 1972, (58-61 PAT, 6-14 FG).

Most PAT, career: 151; Kevin Seibel, 1980-81-82 (156 att.). (Old record: 149; Rich Sanger, 1970-71-72).

Highest PAT percentage, career—.968. Kevin Seibel, 1980-81-82 (151-of-156).
(Old record: .927; Paul Rogers, 1968-69-70, 89 of 96).

Most consecutive PAT made—68; Kevin Seibel (1981 Kansas game through 1982 Iowa State game). (Old record: 56; Seibel, 1980 Kansas game through 1981 Missouri game).

Most field goals made, game—3, Kevin Seibel vs. Missouri (ties record shared by several others).

Most pass breakups, season—8; Bret Clark (ties record shared by five other players).

Most unassisted tackles, career—157, Steve Damkroger, 1979-80-81-82. (Old record: 148; Jerry Murtaugh, 1968-69-70).

TEAM

Most rushing yards, games—667 vs. New Mexico State (NCAA record for most yards without a loss). (Old record: 550, vs. Kansas, 1977). (Old NCAA record: 645, Texas-El Paso vs. New Mexico State, 1948).

Most rushing yards, season-4,732. (Old record: 4.161 in 1980).

Most rushing yards per game, season—394.3. (Old record: 378.3 in 1980).

Most rushing attempts, season-764. (Old record: 739, 1980).

Most total offense yards, game—833 vs. New Mexico State (677 rushing, 206 passing; NCAA record). (Old NU record: 799 vs. Kansas, 1978). (Old NCAA record: 875, Oklahoma vs. Colorado, 1980).

Most total offense yards, season—6,223. (Old record: 5,576, 1980).

Lowest interception percentage, season—.019 (3-in-140). (Old record: .02 in 1961 and 1971).

First downs, game—43 vs. New Mexico State (NCAA record). (Old NU and NGAA record: 42 vs. Colorado, 1981).

Most first downs rushing, game—36 vs. New Mexico State (NCAA record). (New NU record. Old NCAA record: 35, Colorado vs. Northwestern, 1978).

Most first downs, season—329. (Old record: 293 in 1980).

Most points, season-493, (Old record: 469 in 1971).

Most consecutive games scoring—111 (from 1974 Cotton Bowl to present).

1982 Individual Game-by-Game Statistics

Rushing

Game	Rozier	Craig	Smith	Gill	Wilkening	Fryar	Others
Iowa	18/127	15/57	2/87	9/40	6/32	1/6	Mason 2/16, Brungardt 1/1, Sundberg 1/-2
N.M. St.	14/149	5/49	7/126	3/16	3/19	1/12	Brungardt 9/65, Mathison 3/ 51, Mason 6/50, Vergith 3/ 34, Schellen 6/23, Moravec 8/23, Porter 3/17, Swanson 1/16, Sundberg 3/16, Borer 3/11
Penn St.	19/86	7/27	1/0	12/52	8/23	1/45	
Auburn	24/88		8/42	11/50	9/60	1/3	Schellen 5/54, Moravec 1/ 19, Brungardt 5/17, Mason 2/ 6, Swanson 2/3
Colorado	32/212	13/67	3/24	13/69	6/31	27.5	Simmons 1/19, Mathison 1/ 19, Moravec 1/5, Schellen 1/ 5, Mason 2/5
Kan. St.	21/204	7/20	5/51	9/57	6/25	111	Mathison 2/15, Brungardt 3/ 13, Swanson 1/5, Moravec 1/ 2, Sundberg 1/2, Schellen 1/ 0, Vergith 1/-10
Missouri	17/139	4/30	8/52	7/35	5/11	122	Mathison 8/37, Moravec 2/ 10, Schellen 3/5
Kansas	16/123	14/82	8/32	5/1	5/27	2/40	Brungardt 4/51, Moravec 4/ 30, Sundberg 2/14, Swanson 1/12, Mason 3/9, Schellen 2/ 3, Mathison 2/2
Okla. St.	39/251	7/52	5/33	5/18	6/21	2/11	Mason 5/17, Moravec 2/8, Mathison 1/6, Schellen 2/6, DuBose 2/4, Brown 1/-5
Iowa St.	19/103	12/19	5/56	6/38	7/67	3/39	Schellen 5/26, Brungardt 2/ 8, Vergith 1/7
Oklahoma	15/96	17/56	270	15/65	10/58	3/20	Schellen 1/3
Hawaii	14/111	18/127	4/66	6/56	9/39 6/69		Mason 2/11, Brungardt 1/6, Mathison 2/-6
Totals	242/1,689	119/586	56/569	101/497	80/413	20/245	
LSU*	26/118	6/12	2/4	12/37	1/3	2/12	Schellen 5/23, Moravec 4/10

^{*}Orange Bowl, figures not included in totals.

Passing

Game	Gill	Mathison	Mason	Others
Iowa	16-9-0/144	(3.44)	2-1-0/16	
N.M. St.	13-10-0/93	4-1-0/61	7-2-0/31	Sundberg 2-1-0/21

1982 game-by-game passing, cont.

Game	Gill	Mathison	Mason	Others
Penn St.	34-16-1/239	272	1444)	
Auburn	19-10-1/162		***	
Colorado	15-6-1/68	FE311	1000	
Kan. St.	12-11-0/101	1-1-0/11	0111	
Missouri	10-4-0/42	10-5-0/35		
Kansas	14-10-0/115	2-0-0/0	2-1-0/5	
Okla. St.	6-3-0/31	3-1-0/6	2 1 0/6	
Iowa St.	5-3-0/77	2-1-0/20	200	
Oklahoma	17-7-0/74	996	1	Fryar 1-1-0/37
Hawaii	5-1-0/36	7-4-1/49	3-1-0/11	
Totals	166-90-3/1,182	29-13-1/182	16-6-0/69	
LSU*	22-13-2/184	111		

^{*}Orange Bowl, figures not included in totals.

Receiving

Game	Fryar	Brown	Williams	Swanson	Krenk	Simmons	Others
Iowa	6/127	1/9	9	~ < +		* 0.00	Craig 2/10, Rozier 1/14
N.M. St.	2/19	3/39	4/30	1/22	112	1/61	Engebritson 1/21, Thompson 1/9, Schellen 1/5
Penn St.	7/112	3/60	1/18	(404)4	1/11	2/28	Wilkening 1/8, Rozier 1/2
Auburn	1/4	2/78	2/24	2/18	1/6.	1/13	Hill 1/19
Colorado		1/20		1/7	1/12	1/12	Craig 1/11, Rozier 1/6
Kan. St.	2,23	2/19	3/24	2/12	2/27	2/36	Craig 1/-6
Missouri	2/14	U14	2/19	ree	1/6	444	Rozier 3/24
Kansas	1/6	2/13	4/63	3/32	400-	1/6-	
Okla. St.	**	2/22	3/21	***	177		
lowa St.	444	1/49	011	1/20	1/18	594	Schellen 1/10
Oklahoma	4.45	2/22	10-1	444	2/44	1444	
Hawaii	1/19	3/54	2/23	-11	-00-	4.00	
Totals	24/346	23/399	21/222	10/111	9/124	8/156	
LSU*	5/84	4/51	1/21	· · ·	071		Rozier 3/28

^{*}Orange Bow), figures are not included in totals.

THE BIG EIGHT IN BOWLS

Dec. 11-Wisconsin 14, Kansas State 3, Independence Bowl

Jan. 1-Arizona State 32, Oklahoma 21, Fiesta Bowl

Jan. 1-Nebraska 21, Louisiana State 20, Orange Bowl

FINAL 1982 BIG EIGHT FOOTBALL STANDINGS

	Cor	ference	e Game	s			1	All Gan	ies	
TEAM	W	L	T	PF	PA	W	L	T	PF	PA
Nebraska	7	0	0	281	90	12	1	0	514	167
Oklahoma	6	1	0	212	88	8	4	0	317	203
Oklahoma State	3	2	2	171	173	4	5	2	241	267
Kansas State	-3	3	1	124	117	6	5	1	330	180
Missouri	2	3	2	128	142	5	4	2	207	196
Iowa State	1	5	1	94	174	4	6	1	213	221
Kansas	1	5	1	82	211	2	7	2	150	276
Colorado	1	5	1	115	212	2	8	1	160	301

HUSKERS IN INDIVIDUAL STATISTICS (NCAA Ranking in Parentheses)

			RUSHI	NG						
			G	.)	Car.	Yds.	Avg.	1	D	Yd.PC
1. Ernest Anderson, OSU (1)			11		353	1877	5.3		8	170.6
2. Mike Rozier, Nebraska (4)			12		242	1689	7.0		15	140.7
10. Roger Craig, Nebraska			11		119	586	4.9		5	53.3
12. Jeff Smith, Nebraska			12		56	569	10.2		7	47.4
14. Turner Gill, Nebraska			12		101	497	4.9		4	41.4
18. Doug Wilkening, Nebrask	a		12		80	413	5.2		8	34.4
24. Irving Fryar, Nebraska			10		20	245	12.3		2	24.5
			RECEIV	ING						
			G		Ct.	Yds.	TD	C	t.PG	Ct.Avg.
1. James Caver, Missouri			11		41	634	4	3	3.7	15.5
9. Irving Fryar, Nebraska			10		24	346	2		2.4	14.4
13. Todd Brown, Nebraska			12		23	399	4		1.9	17.3
18. Jamie Williams, Nebraska			12		21	222	3		1.7	10.6
			ING EF							
	400		Cmp.	Tak	Int.	Yds.	Yds.	TD	TD Pct.	Rating Points
G		Cmp.	Pct.	Int.						
 Marlon Adler, Missouri 1. 		79	56.43	9	6.43	1242	8.87	7.	5.00	134.6
Turner Gill, Nebraska 15	2 166	90	54.22	3	1.81	1182	7.12	11	6.63	132.3
		TO	TAL OF	FENS	SE					
	RUSH	ING		PAS	SSING		TOTA	AL OFF	ENSE	
G Car		Loss	Net	Att.	Yds.	Plays	Yds.	Yd.Pl.	TDR	Yd.PG

242

5.3

7.0

6.3

1877

1689

1679

8 170.6

15

15

140.7

139.9

353

242

1. E. Anderson, OSU 11

3. Mike Rozier, NU 12 4. Turner Gill, NU 12

1916

1721

582

39

32

85

1877

1689

497 166

0

0

1182

D 353

0 267

NU IN BIG EIGHT STATS (CONT.)

	ALL-P	URPOSE	RUNNE	RS					
		G	Rush	Rec.	PR	KOR	Yds	. 1	Yds.PC
		11	1877	103	0	O	198	0	180.0
			1689	46	0	55	179	0	149.2
						125			99.3
		12	569	0	176	147	89	2	74.3
		SCORI	NG						
			G	TD	XPT	FG	PTS	;	PTPG
			12	17	.0	0	102		8.5
			12	0	58	8	B2		6.8
	IN	TERCEP	TIONS						
			G		No.	Yds.	T	0	IPG
			11		5	27	0		:45
			12		3	47	0		.25
				PI	INT RET	URNS			
ame)							me)		
No.	Avg.					No.	Yds.	TD	Avg.
76	45.8	1. In	ring Fryan	. NU (3)	18	277	1	15.4
				me)					
			No.		Yds.		TD		Avg
			14		376		0		26.9
	F	TELD GO	DALS						
		G	F	FGA	FG		PCT	j	FGPG
		11		20	15		.750		1.36
		12		13	8				
		IN No. Avg. 76 45.8 KIC (Min. 1.	G 11 12 10 12 10 12 SCORI INTERCEP INTERCEP No. Avg. 76 45.8 1. In KICKOFF RI (Min. 1.2 Return	G Rush 11 1877 12 1689 10 245 12 569 SCORING G 12 12 INTERCEPTIONS G 11 12 INTERCEPTIONS G 11 12 Amne) No. Avg. 76 45.8 1. Irving Fryan KICKOFF RETURNS (Min. 1.2 Returns per Gan No. 14 FIELD GOALS	11 1877 103 12 1689 46 10 245 346 12 569 0 SCORING G TD 12 17 12 0 INTERCEPTIONS G 11 12 Min. 1 12 PP (Min. 1 12 No. Avg. 76 45.8 1. Irving Fryar. NU (KICKOFF RETURNS (Min. 1.2 Returns per Game) No. 14 FIELD GOALS	G Rush Rec. PR 11 1877 103 0 12 1689 46 0 10 245 346 277 12 569 0 176 SCORING G TD XPT 12 17 0 12 0 58 INTERCEPTIONS G No. 11 5 12 3 PUNT RET. (Min. 1.2 returns) KICKOFF RETURNS (Min. 1.2 Returns per Game) No. 12 Returns per Game) No. Yds. 14 376 FIELD GOALS	G Rush Rec. PR KOR	G Rush Rec. PR KOR Yds	G Rush Rec. PR KOR Yds.

NEBRASKA IN BIG EIGHT TEAM STATS

(All Games)

(National Rankings in Parenthesis)

		W.C.	SHUNG OF	LLEWS	E				
		G	Car.		Yds.	Avg		TD	Yds.PG
1. Nebraska (1)		12	762		4732	6.2		52	394.3
		RU	SHING DI	EFENS	E				
		G	Car.		Yds.	Avg		TD	Yds.PG
1. Nebraska (18)		12	470		1506	3.2		10	125.5
		PA	SSING OF	FENSI	E				
							Yds.		
	G	Att.	Comp.	Int.	Pct.	Yds.	Att.	TD	Yds.PG
1. Missouri (34)	11	277	154	17	55.6	2194	7,9	14	199.5
7. Nebraska (84)	12	214	111	4	51,9	1491	7.0	13	124.2
		1	PASS DEF	ENSE					
							Yds.		
	G	Att.	Cmp.	Int.	Pct.	Yds.	Att.	TD	Yds.PG
1. Missouri (1)	11	277	121	14	43.7	1358	4.9	7	123.5
7. Nebraska (36)	12	337	161	16	47.8	1981	5.9	7	165.1
			166						

	SC	ORIN	G OFF	ENSE				SC	ORIN	G DEI	FENSE		
				G	Pts.	Avg.					G	Pts.	Avg.
1.	Nebraska (1)			12	493	41.1	1.	Nebraska (5)			12	147	12.2
						TOTAL	OFFE	NSE					
					G	P	lays	Yds.	A	vg.	TD		Yds.PG
1.	Nebraska (1)				12	ē	976	6223	6	.4	65		518.6
						TOTAL	DEFE	NSE					
					G	P	lays	Yds.	A	vg.	TD		Yds.PG
1.	Iowa State (12)				11	7	713	3187	4	.5	25		289.7
2.	Nebraska (14)				12	8	307	3487	4	.3	17		290.6
	1	PUNT	RETU	RNS				KI	CKOF	F RET	URNS		
		G	No.	Yds.	TD	Avg.			G	No.	Yds.	TI	Avg.
1.	Nebraska (2)	12	35	543	2	15.5	1.	Missouri (21)	11	26	554	1	21.3
							2.	Nebraska (31)	12	17	348	0	20.5
						NET P	UNTI	NG					
								No.	Y	ds.	Net		Tot.
					Punts	I	Avg.	Ret.	R	et.	Avg		Yds.
1.	Kansas (4)				77	4	15.3	37	2	91	41.5		3486
8.	Nebraska (80)				36	3	37.1	11		83	34.8	3	1336



1982 CORNHUSKER HONORS

OUTLAND AWARD

DAVE RIMINGTON, CENTER

LOMBARDI TROPHY

DAVE RIMINGTON, CENTER

NCAA TOP FIVE

DAVE RIMINGTON, CENTER

UPI NATIONAL LINEMAN-OF-THE-YEAR

DAVE RIMINGTON, CENTER

BIG EIGHT ATHLETE-OF-THE-YEAR

DAVE RIMINGTON, CENTER

AP BIG EIGHT OFFENSIVE PLAYER-OF-THE-YEAR

MIKE ROZIER, IB

UPI BIG EIGHT OFFENSIVE PLAYER-OF-THE-YEAR MIKE ROZIER, IB

ALL-AMERICAN

ALL-AMERICAN
DAVE RIMINGTON, C
MIKE ROZIER, IB UPI, Kodak, Football Writers, Football News
SECOND-TEAM ALL-AMERICAN
Mike Rozier, IBAP
THIRD-TEAM ALL-AMERICAN
Randy Theiss, OTAP
HONORABLE-MENTION ALL-AMERICAN
Turner Gill, QB
Mike Mandelko, GAP
10by Williams, DTAp
Steve Damkroger, LB
ALL-BIG EIGHT
Dave Rimington, C AP, UPI, WH
Randy Theiss, OT AP. UPL WH
Mike Mandelko, OG AP. UPI. WH
Turner Gill, QB AP, UPI, WH

 Mike Rozier, IB.
 AP, UPI, WH

 Tony Felici, DE.
 UPI, WH

 Steve Damkroger, LB.
 AP

SECOND-TEAM ALL-BIG EIGHT

Irving Fryar, WB AP, UPI
Jeff Merrell, MG AP, UPI
Tony Felici, DE UPI
Allen Lyday, CB UPI
Steve Damkroger, LBAP
Grant Campbell, PAP
Toby Williams, DTAP
Honorable-Mention All-Big Eight
Jamie Williams, TE UPI
Toby Williams, DT
Allen Lyday, CB AP
Academic All-Big Eight
Dave Rimington, OC
Randy Theiss, OT
Bill Weber, DE
Rob Stuckey, DT
Kris Van Norman, MON
Tim Holbrook, MON
Jim Murphy, CB
그녀에게 중심했다면서 가장이 가게 하는 사람이 있다. 그는 사람들은 아이들은 그들은 아이들이 되었다면 하는데 그는 사람들이 되었다면 하는데 그렇게 되었다면 그렇게 되었다면 하는데

All-America Strength Team

Dave Rimington, C Mitch Krenk, TE Tony Felici, DE Allen Lyday, CB

NU PLAYERS-OF-THE-WEEK

Game	Offense	Defense
Iowa	Irving Fryar, WB	Allen Lyday, CB
New Mexico St.	Mike Rozier, IB	Steve McWhirter, LB
Penn State	Turner Gill, QB*	Steve Damkroger, LB
Auburn	Turner Gill, QB*	Jeff Merrell, MG
Colorado	Mike Rozier.IB	Steve Damkroger, LB
Kansas State	Mike Rozier, IB	Steve Damkroger, LB
Missouri	Mike Rozier, IB*	Steve Damkroger, LB
Kansas	Kevin Seibel, K	Steve Damkroger, LB
Oklahoma State	Mike Rozier, IB*	Steve Damkroger, LB
Iowa State	Irving Fryar, WB	Steve McWhirter, LB
Oklahoma	Turner Gill, QB	Dave Burke, CB
Hawaii	Roger Craig, IB	Allen Lyday, CB
Louisiana St.	Mike Rozier, IB	Tony Felici, DE

^{*}Big Eight Player-of-the-Week



1982 FRESHMAN STATISTICS (5-0)

TEAM STA	TISTICS		OPP	PASS				
FIRST DO	OWNS		48	RECEIVING	No.	Yards	Avg.	TI
By Rusi	iing		21	Siebler	4	81	20.3	1
By Pass	sing		21	Schnitzler	4	33		Ú.
By Pen	alty		6	Lambert	3	72	24.0	0
RUSHING	YARDS	2	248	Mullins	3	43	14.3	D
Avg. Per	Game		49.6	Maxwel!	2	20	10.0	0
PASSING	YARDS	5	000	Augustyn	2	16	8.0	0
Avg. Per	Game	. 1	0.001	Dubose	2	12	5.0	0
OTAL OFFEN	ISE YARD	S	748	Krantz	1	49	49.0	1
Total P	lavs	- 2	283	Nelson	1	7	7.0	0
			2.6	Bowen	1	3	3.0	- 1
Avg. Per	Game	1	149.6	NEBRASKA	24	241	14.9	3
PENALTIES	YARDS	2	24/165					1
FUMBLES	LOST	1	9/10	OLI CIVELVIO	19.53	500	111.2	
			43	KICKOFF				
Avg. Per	Game		8.6	RETURNS	No.	Yards	Avg.	TI
				Dubose	3	107	35.6	0
				Nelson	3	76	25.3	O
QUARTERS				Siebler	2	30	15.0	0
-	52 48	40 -	206	Hoskins	1	27	27.0	0
		13 =		NEBRASKA	9	240	26.7	0
				OPPONENTS	17	248	14.6	0
	0			INTERCEPTIONS	No.	Yards	Avg.	T
7 7 7 7 7 7 7 7 7 7 7 7 7 7 7 7 7 7 7 7	Yards	Avg.	TD	Casterline	9	6.0		1
3	53	17.7	0					1
4	53	13.3	0					0
2	16	8.0	0				907.00	0
1	12	12.0	0					0
1	6	6.0	0					0
111	130	10.7	0		1			0
			-		1			0
4	10	3.0	· U					0
No.	Yards	Avg.	BK	Schneider	1	0	0.0	D
21	810	38.6	1	NEBRASKA	13	124	9.5	2
25	1030	41.2	1	OPPONENTS	2	0	0.0	0
	Alt.	Co	mn.	Int. I	Pct.	Va	rde	TD
								2
								0
		-	-		_			3
	119		6.4	6	107	3	** 1	- 3
	FIRST DO By Rusi By Pass By Pass By Pen RUSHING Avg. Per PASSING Avg. Per COTAL OFFEM Total P Avg. Per Avg. Per Avg. Per FUNBLES FUMBLES FUMBL	Total Plays	FIRST DOWNS By Rushing By Passing By Penalty RUSHING YARDS Avg. Per Game PASSING YARDS Avg. Per Game OTAL OFFENSE YARDS Total Plays Avg. Per Play Avg. Per Game PENALTIES/YARDS FUMBLES/LOST POINTS SCORED Avg. Per Game FQUARTERS 66 52 38 40 = 7 16 7 13 = RNS No. Yards 3 53 13.3 2 16 8.0 1 12 12.0 1 6 6.0 1 140 12.7 2 18 9.0 No. Yards Avg. 21 810 38.6 25 1030 41.2 Att. Co 26 28 5	FIRST DOWNS 48 By Rushing 21 By Passing 21 By Penalty 6 RUSHING YARDS 248 Avg. Per Game 49.6 PASSING YARDS 500 Avg. Per Game 100.0 OTAL OFFENSE YARDS 748 Total Plays 283 Avg. Per Play 2.6 Avg. Per Game 149.6 FENALTIESTYARDS 24/165 FUMBLES/LOST 19/10 POINTS SCORED 43 Avg. Per Game 8.6 FQUARTERS 66 52 38 40 = 206 7 16 7 13 = 43 RNS No. Yards Avg. TD 3 53 17.7 0 4 53 13.3 0 2 16 8.0 0 1 12 12.0 0 1 4 53 13.3 0 2 16 8.0 0 1 12 12.0 0 1 12 12.0 0 1 12 12.0 0 1 18 9.0 0 No. Yards Avg. BK 21 810 38.6 1 25 1030 41.2 1 Att. Comp. 26 11 28 11 28 11	FIRST DOWNS	FIRST DOWNS By Rushing By Rushing 21 Stebler 4 By Passing By Penalty 6 Lambert 3 RUSHING YARDS Avg. Per Game 49.6 Maxwell 2 PASSING YARDS 500 Augustyn 2 Avg. Per Game 100.0 Dubose 2 COTAL OFFENSE YARDS 748 Krantz 1 Total Plays Avg. Per Play 2.6 Bowen 1 Avg. Per Game 149.6 NEBRASKA 24 PENALTIES/YARDS 748 Krantz 1 Total Plays Avg. Per Game 149.6 NEBRASKA 24 PENALTIES/YARDS FUMBLES/LOST 19/10 POINTS SCORED 43 KICKOFF Avg. Per Game 8.6 RETURNS No. FQUARTERS 66 52 38 40 = 206 7 16 7 13 = 43 NEBRASKA 9 OPPONENTS 17 RNS No. Vards Avg. TD 1 Stebler 2 Hoskins 1 NEBRASKA 9 OPPONENTS 17 RNS No. Vards Avg. TD 1 Stebler 2 Hoskins 1 NEBRASKA 9 OPPONENTS 17 RNS No. Vards Avg. TD 1 Stebler 2 Hoskins 1 NEBRASKA 9 OPPONENTS 17 RNS No. Vards Avg. TD 1 Stebler 2 Hoskins 1 NEBRASKA 9 OPPONENTS 17 RNS No. Vards Avg. TD 1 Stebler 2 Hoskins 1 NEBRASKA 9 OPPONENTS 17 RNS No. Vards Avg. TD 1 Stebler 2 Hoskins 1 NEBRASKA 1 Stebler 2 Hoskins 1 NEBRASKA 9 OPPONENTS 17 RNS No. Vards Avg. TD 1 Stebler 2 Hoskins 1 NEBRASKA 1 Stebler 1	FIRST DOWNS By Rushing By Rushing 21 Siebler 4 81 By Passing By Penalty 6 Lambert 3 72 RUSHING YARDS Avg. Per Game 49.6 Maxwell 2 20 PASSING YARDS 500 Augustyn 2 16 Avg. Per Game 100.0 Dubose 2 12 COTAL OFFENSE YARDS 748 Krantz 1 49 Total Plays Avg. Per Game 100.0 Dubose 2 12 COTAL OFFENSE YARDS 748 Krantz 1 49 Avg. Per Game 149.5 NeBRASKA 24 341 PENALTIESTYARDS Avg. Per Game 8.6 RETURNS NO. Yards Avg. Per Game 8.6 RETURNS NO. Yards RNS NO. Yards Avg. Per Game 149.5 NEBRASKA 107 Nelson 3 76 Siebler 2 30 Nelson 3 76 Siebler 2 30 NEBRASKA 9 240 OPPONENTS 17 16 7 13 = 43 NEBRASKA 9 240 OPPONENTS 17 248 RNS NO. Yards RNS RNS NO. Yards RNS NO. Yards RNS RNS NO. Yards RNS RNS RNS RNS RNS RNS RNS RN	FIRST DOWNS By Rushing By Rushing By Passing By Passing By Penalty By B

1982 FRESHMAN RESULTS

Nebraska 28, Ellsworth Junior College 14 Nebraska 34, Northern Iowa 23 Nebraska 54, Morningside 0 Nebraska 38, Waldorf Junior College 6

Nebraska 52, UNO 0

RUSHING		Att.	Gain	Loss	Net	Avg.	TD
Dubose		46	322	13	309	6.7	6
Heinzman		33	220	D	220	6.7	0
Gatson		48	236	48	188	3.9	3
Nelson		24	174	13	161	6.7	3
Hoskins		30	146	4	142	4.7	3
Siebler		15	94	3	91	6.1	2
Schnitzler		6	79	0	79	13.2	1
Smeltzer		18	79	0	79	4.4	0
Salcedo		18	66	1	65	3.6	1
Douglas		27	107	44	63	2.3	2
Kaelin		13	49	5	44	3.4	0
Ruppert		12	40	2	38	3.1	0
Mlinar		7	26	0	26	3.7	0
Medinger		2	9	0	9	4.5	0
Wray		5	11	3	8	1.6	0
Tolstedt		3	5	0	5	1.7	0
Borer		2	3.	0	3	1.5	0
NEBRASKA		311	1710	140	1570	5.0	21
OPPONENTS		156	493	247	248	1.6	2
FIELD GOALS	Att	Made	Pct.				
NEBRASKA	8	6	.750				
OPPONENTS	2	1	.500				
SCORING	TDR	TDP	TDRt	PAT1	PAT2	FG	TP
Klein	0	0	0	20-20	0	6-8	.38
Dubose	6	0	0	0	0	0	36
Gatson	3	O	0	0	0	0	18
Hoskins	3	0	0	0	0	0	18
Nelson	3	0	0	0	0	0	18
Siebler	2	1	0	0	0	0	18
Douglas	2	0	0	0	0	0	12
Bowen	1	0	0	0	0	0	6
Casterline	0	0	1**	0	0	0	Б
Daffer	0	0	1*	0	0	0	6
Krantz	0	1	0	0	0	0	6
P. Parker	0	0	1**	0	0	0	6
Salcedo	1	0	0	0	0	0	6
Schnitzler	1	0	0	0	0	0	6
Amfar	0	0	0	2-2	0	0	2
Tenopir	0	0	0	2-3	0	0	2
NEBRASKA	21	3	3	24-25	.0	6-8	206
ODDONESTE	-		63	4.5	63 3	1.0	4.0



5

OPPONENTS



0

1

4-5

0-1

43

1-2

NEBRASKA FRESHMAN DEFENSIVE STATISTICS (5 GAMES)


				FOR						BLOCKED	
	UT	AT	TT	LOSS	SACKS	FR	PI	PBU	FG	P	PAT
LINEMEN											
Baulisch	3	5	В		1/7						
Blackmer	7	5	12	2/11	2/17	2					
Bourne	4	3	7		2/18			1			
Bryan	9	4	13	2/8	1/5	1					
Brungardt	1	1	2				4:				
McCormick	18	8	26		2/16	1					
Petr	1	4	5								
Reinhardt	3	3	6		1/8	1					
Rodgers	16	8	24	2/7	4/40						
Skow	7	4	11	3/9	3/22						
Smith	6	7	13		1/8	2		+	T		
Spachman	9	6	15	1/2	1/6						
Stauffer	3	3	6	1/1							
LINEBACKERS											
Daffer	11	8	19			1		1			
Hoefler	1	2	.3					1			
Holloway	10	9	19	2/2		1		-			
Lambert	6	1	7		1/12						
Lynch	5	5	10					2			
Olson	3	2	5								
Shaw	1	2	3								
White	12	9	21		2/9						
Matrisciano	2	4	6								
EACKS											
Carl	8	5	1.3				1	4			
Carr	3		- 3				1	1			
Cesterline	7	5	12	1/3				2			
Conover	1	1	2				1				
Drayton	1		1				1	Y			
Lyons	1		1				2.	A			
E!liott	4	1	5				1				
P. Parker	7	4	11				2				
Schneider	6	3	9	1/2			1			1	
Sisel	3		3			1	1				
Strasburger	1	3	4					2			
Thayer	3	3	6						1		

Regent Simmons Former Husker Track Standout

University of Nebraska Regent Robert G. Simmons, Jr., of Scottsbluff is a former Cornhusker track star who won six championships during his career.

Simmons, son of long time Chief Justice of the Nebraska Supreme Court and father of John Simmons, who lettered three years for Coach Frank Sevigne in the 1960s, was a standout Big Six quartermiler. He won the indoor 440 in 1938 (:51.8) and 1939 (:50.4) and won the outdoor title three straight years—1937 (:49.1), 1938 (:48.8) and 1939 (:47.8). Bob also won the 220-yard low hurdles (:24.0) in 1939 for a tough double.





1983 Orange Bowl Nebraska 21, Louisiana State 20

Huskers overcome errors in Orange Bowl victory

Miami, Fla. (Jan. 1, 1983)—Stung by their own miscues and the ferocious play of the Louisiana State Tigers, the Nebraska Cornhuskers battled from behind for an impressive, 21-20, victory in the 1983 Orange Bowl game.

Nebraska struck early, then suffered an amazing string of uncharacteristic tur-

novers, before returning to form with a stirring second-half performance.

Civil unrest in the Miami area cut the crowd to 54.407—there were 14.306 no-shows, the smallest crowd since the 1947 Rice-Tennessee OB game—but those who were on hand experienced unrest only regarding the outcome.

It was an exciting show—including a magnificent OB halftime extravaganza featuring the London Philharmoic Orchestra—from start to finish, with the Hus-

kers coming on strong in the late stages of the contest.

Nebraska, which wound up No. 3 in the nation following the Orange Bowl, came into the game with a slight chance to become No. 1. Only No. 1-ranked Penn State managed to slip by the Huskers and the Nittany Lions met Georgia in the Sugar Bowl. Unbeaten SMU was in the Cotton Bowl, but no miracles came to pass. Penn State won, SMU won and Nebraska won—and that's the way the polls wound up.

Tough as LSU was, the Cornhuskers came into the game as one of the nation's finest teams, and the Huskers proved it. After leading 7-0 in the first quarter, Nebraska spent the rest of the first half trying to live down errors. Four turnovers led to a 14-7 LSU lead at the half and the Tigers made it 17-7 midway through the

third quarter.

Then Nebraska regrouped with a vengeance. Turner Gill hit Mike Rozier with a 11-yard TD pass to pull the Huskers up 17-14. The Huskers got a break in short order when LSU's Clay Parker experienced heavy pressure on a punt and decided to run. He missed the first down and the Cornhuskers got the ball at the Tiger 48. It took only eight plays to go the distance and Turner Gill got the final yard on a sneak for a 21-17 lead with 11:14 left in the game.

LSU came back to boot a 49-yard field goal with 5:05 left, but the Black Shirts

kept the Tigers in check the rest of the way to hang up victory No. 12.

Perhaps the key play of the game came on Nebraska's 80-yard drive following LSU's field goal which made it 17-7. On fourth and one at the Tiger 35, Coach Osborne called for a Turner Gill pass and the All-Big Eight quarterback hit split end Todd Brown with an 18-yard strike. The quick result was a touchdown which put the Huskers back in the game and turned the tide.

Nebraska clearly dominated the game despite the closeness of the score. The Huskers out-yarded LSU, 403-211, with 219 on the ground and 184 through the air.

Gill was named Most Valuable Back in the game with 13 pass completions in 22 attempts for 184 yards and one TD. He also ran for 37 yards and one TD. Center Dave Rimington was voted Most Valuable Lineman, completing his two-year sweep of regional and national honors.

Mike Rozier was the top rusher in the game with 118 yards on 26 carries, while wingback Irving Fryar was the Huskers' top receiver with five catches for 81 yards.

Nebraska's defense also sparkled, particularly in the second half, and set a school bowl record by holding LSU runners to a mere 38 yards rushing. That broke the old bowl mark of 45 yards set in 1965 against Arkansas in the Cotton Bowl. The Black Shirts also kept heavy pressure on Tiger QB Alan Risher. While Risher

passed for 173 yards, he did it under the gun and managed to hit only 14 of 30

passes and had two intercepted. He was the victim of four sacks.

Orange Bowl Notes... Nebraska is now 5-4-0 in Orange Bowl play, with wins over Auburn, Notre Dame, Alabama and LSU twice. Losses have been to Alabama, Duke, Clemson and Oklahoma... Coach Tom Osborne is 6-4 in bowl play and he's 1-2 in the Orange Bowl... Nebraska has been to 14 consecutive post-season games and has a 10-4 record since 1969.

Louisiana State	7	7	3	3-20	Passing yards
Nebraska	7	0	7	7-21	Return yards
					Passes
NU-Mark Schellen 5 run (Kevis	1 S	eibe	l k	ick)	Punts

NU—Mark Schellen 5 run (Kevin Seibel kick) LSU—Dalton Hilliard 1 run (Juan Betanzos kick LSU—Hilliard 1 run (Betanzos kick) LSU—FG Betanzos 28

NU—Mike Rozier 11 pass from Turner Gill (Seibel

NU—Gill 1 run (Seibel kick) LSU—FG Betanzos 29 A—54,407

LSU NU
First downs 12 22
Rushes-yards 31-38 58-214

assing yards	173	184
Return yards	33	54
asses	30-14-2	22-13-2
unts	6-39.2	1-31.0
umbles-lost	1-0	4-0
enalties-yards	8-57	4-25

INDIVIDUAL LEADERS

Rushing—Louisiana State, Hilliard 18-29, Clay Parker 1-12, Nebraska, Rozier 26-118, Gill 12-37, Schellen 5-23.

Passing—Louisiana State, Alan Risher 30-14-2-173. Nebraska, Gill 22-13-2-184.

Receiving—Louisiana State, Hilliard B-82, Malcolm Scott 4-67, Eric Martin 2-24. Nebraska, Irving Fryar 5-84, Todd Brown 4-51, Rozier 3-28.

NEBRASKA'S POST-SEASON BOWL GAMES

RECORD: 12-9-0

Jan. 1, 1941—Rose Bowl, Pasadena: Stanford 21, Nebraska 13

Jan. 1, 1955—Orange Bowl, Miami: Duke 34, Nebraska 7

Dec. 15, 1962-Gotham Bowl, New York: Nebraska 36, Miami 34

Jan. 1, 1964—Orange Bowl, Miami: Nebraska 13, Auburn 7

Jan. 1, 1965—Cotton Bowl, Dallas: Arkansas 10, Nebraska 7

Jan. 1, 1966—Orange Bowl, Miami; Alabama 39, Nebraska 28

Jan. 2, 1967—Sugar Bowl, New Orleans: Alabama 34, Nebraska 7

Dec. 20, 1969—Sun Bowl, El Paso: Nebraska 45, Georgia 6

Jan. 1, 1971—Orange Bowl, Miami: Nebraska 17, LSU 12

Jan. 1, 1972—Orange Bowl, Miami: Nebraska 38, Alabama 6

Jan. 1, 1973—Orange Bowl, Miami: Nebraska 40, Notre Dame 6

Jan. 1, 1974—Cotton Bowl, Dallas: Nebraska 19, Texas 3

Dec. 31, 1974—Sugar Bowl, New Orleans: Nebraska 13, Florida 10

Dec. 26, 1975—Fiesta Bowl, Tempe: Arizona State 17, Nebraska 14

Dec. 31, 1976—Astro-Bluebonnet Bowl, Houston: Nebraska 27, Texas Tech 24

Dec. 19, 1977—Liberty Bowl, Memphis: Nebraska 21, North Carolina 17

Jan. 1, 1979—Orange Bowl, Miami: Oklahoma 31, Nebraska 24

Jan. 1, 1980—Cotton Bowl, Dallas: Houston 17, Nebraska 14

Dec. 27, 1980—Sun Bowl, El Paso: Nebraska 31, Mississippi State 17

Jan. 1, 1982—Orange Bowl, Miami: Clemson 22, Nebraska 15

Jan. 1, 1983—Orange Bowl, Miami: Nebraska 21, LSU 20

NEBRASKA BOWL HISTORY AND RECORDS

1941 ROSE BOWL STANFORD 21, NEBRASKA 13

Nebraska was only the third Big Six team to play in a post-season bowl game, but the Cornhuskers made their first bowl trip a memorable one with an invitation to the granddaddy of them all—The Rose Bowl. Under the warm California sun in Pasadena, Coach Biff Jones' Cornhuskers led Clark Shaughnessy's Stanford Indians twice in the first half, but fell victim to the innovative T-formation 21-13. The Huskers took a 7-0 lead just six plays after the kickoff when fullback Vike Francis plunged over from the three. Stanford tied the count just four plays later when Pete Callarneau bolted over from nine yards out. In the second quarter, the Huskers took the lead again on a 33-yard Herm Rohrig-to-Allen Zikmund pass, but the Indians came back on Frankie Albert's 41-yard TD pass to Gallarneau for a 14-13 halftime lead. A 39-yard TD punt return by Pete Kmetovic iced the game for the Indians in the third quarter.

Stanford	7	7	7	0-21
Nebraska	7	6	0	0-13
Cr. et al.				

Statistics

	NU	SU
First Downs	9	15
Rushing, Net	58	202
Passes, Att., Comp., Int	4-14-0	6-13-2
Passing. Net	85	68
Total Offense	128	375
TEADING AND DUCCION AND A		

LEADING NU RUSHER: Vike Francis, 51. LEADING NU PASSER: Herm Rohrig, 4 of 14—85.

ATTENDANCE: 92,000.

Scoring

NEBRASKA: Vike Francis (2, run: Francis kick; first quarter): Allen Zikmund (33, pass from Herm Rohrig: kick blocked).

STANFORD: Pete Gallarneau (9, run; Frankie Albert kick): Gallarneau (41, pass from Albert; Albert kick): Pete Kmetovic (39, punt return; Albert kick).



Nebraska fullback Vike Francis (arrow) plunges over from the three to give Nebraska a 7-0 first-quarter lead.

1955 ORANGE BOWL DUKE 34, NEBRASKA 7

If Nebraska's first bowl bid was a memorable one, it's second was one to forget. The 1954 Cornhuskers finished second behind Oklahoma in the Big Seven race and went to Miami under the no-repeat rule. Making their first bowl appearance in 15 years, Bill Glassford's Cornhuskers trailed Duke's Blue Devils at the half 14-0 and pulled within 14-7 early in the third quarter after a minus-two-yard Duke punt. Halfback Don Comstock scored from the three to cap a 35-yard drive. After that, it was all Duke. Coach Bill Murray's Blue Devils rolled 65 yards to score on their next possession and added two more tallies in the fourth quarter to ice the game, 34-7.

Duke	0	14	6	14-34
Nebraska	0	0	7	0- 7

Statistics

	NU	DU
First Downs	6	23
Rushing, Net	84	288
Passes, Att., Comp., Int	1-9-2	7-13-0
Passing, Net	26	82
Total Offense	110	370

LEADING NU RUSHER: Bob Smith, 22. LEADING NU PASSER: Willie Greenlaw, 1 of 2—26.

ATTENDANCE: 68,750.

Scoring

NEBRASKA: Donald Comstock (3, run; Bob Smith kick).

DUKE: Bob Pascal (7. run; Jim Nelson kick): Jerry Kocourek (5. pass from Jerry Barger: Nelson kick); Sonny Sorrell (5. pass from Barger; kick failed); Nick McKeithan (1. run; Nelson kick); Sam Eberdt (3. run; Nelson kick).



NU Halfback Don Comstock scores on a three-yard run in the third quarter, to make the score Duke 14-Nebraska 7.

1962 GOTHAM BOWL NEBRASKA 36, MIAMI, FLA. 34

Playing under coach Bob Devaney, Nebraska won its first bowl game in three tries, upsetting Miami and George Mira, 36-34, in New York's now-defunct Gotham Bowl. Playing in Yankee Stadium before only 6,166 fans in sub-freezing weather, the Huskers and Hurricanes put on one of the greatest bowl shows ever, trading scores in every quarter. Willie Ross' one-yard plunge and Bill "Thunder" Thorton's subsequent two-point run gave the Huskers' the lead for good, 36-27, with 12:10 left. Mira, who passed for 321 yards led a valiant comeback attempt, but was thwarted by a last-minute interception by Husker guard Bob Brown.

Statistics		Scoring		
Miami	6	14	7	7—34
Nebraska		14	8	8-36

	NU	MU
First Downs	12	34
Rushing, Net.	150	181
Passes, Att., Comp., Int	9-14-2	24-26-0
Passing, Net	146	321
Total Offense	296	502
LEADING NU RUSHER: Willia	Proce 77	

LEADING NU PASSER: Dennis Claridge, 9 of 14—

ATTENDANCE: 6,166.

NEBRASKA: Bill Thornton (2, run: Dennis Claridea run failed, 7:21 left in first quarter): Willie Ross (92, kickoff return: Johnson kick: 12:19 left in second quarter): Mike Eger (6, pass from Dennis Claridge: Johnson kick, '42 left in second quarter): Thornton (1, run: Claridge run: :09 left in third quarter): Ross (1, run: Thornton run: 12:10 left in fourth quarter).

MIAMI: Ben Rizzo (10. pass from George Mira), :29 left in first quarter; Nick Spinnelli (30. pass from Mira), 12:31 left in second quarter; Nick Ryder (1, run: Ryder PAT pass from Mira), 7:31 left in second quarter; John Bennett (3, run; Bobby Wilson Kick), 8:44 left in third quarter; Ryder (1, run; Wilson Kick), 9:29 left in fourth quarter.



Bill "Thunder" Thornton scores a touchdown against Miami in the third quarter.

1964 ORANGE BOWL NEBRASKA 13, AUBURN 7

Nebraska made it's second Orange Bowl trip a happier one than the first with a 13-7 win over Auburn in the 1964 Miami Classic. The Huskers evened their bowl record with the win and handed Bob Devaney his second bowl win in as many tries. Husker quarterback Dennis Claridge broke the game open before most of the 72,647 fans had settled in their seats. On the Huskers' second play from scriminage, Claridge bolted 68 yards down the sideline to put NU ahead 7-0. At the time, it was the longest TD run in OB history. Moments later Dave Theisen set another OB record with a 31-yard field goal. The record lasted until the second quarter when Theisen booted a 36-yarder to give NU a 13-0 halftime lead. Auburn quarterback Jimmy Sidle almost brought the Tigers back, but Husker linebacker John Kirby batted a fourth-and-four pass away at the goal line with less than three minutes to go.

Auburn		0
Statistics		
	NU	AU
First Downs	11	17
Rushing, Net	204	126
Passes. Att., Comp., Int	4-9-0	14-27-1
Passing, Net	30	157
Total Offense	234	283
LEADING NU RUSHERS: Denr	is Clari	dge, 108:

Nebraska

Rudy Johnson, 47. LEADING NU PASSER: Dennis Claridge, 4 for 9—

ATTENDANCE: 72.647.

3	0	0-13
0	7	0- 7

Scoring

NEBRASKA: Dennis Claridge (68, run; Dave Theisen kick); Theisen (31, field goal); Theisen (36, field goal).

AUBURN: Jimmy Sidle (13, run; Woodall kick).



Husker quarterback Dennis Claridge (14) leaves Auburn defenders in his wake on a 68-yard TD jaunt on Huskers' second play.

1965 COTTON BOWL ARKANSAS 10. NEBRASKA 7

Coach Frank Broyles' Arkansas Razorbacks mounted an 80-yard fourth quarter drive against a previously impregnable Nebraska defense to down the Huskers, 10-7, in NU's first Dallas appearance. The Huskers had led most of the way in one of the greatest defensive battles in bowl history. Arkansas scored first on a 31-yard Tom McKnelly field goal in the first quarter. But soph Harry Wilson capped a 69-yard Husker march in the second quarter on a one-yard plunge to give Nebraska a 7-3 halftime lead. The Huskers held that lead until Bobby Burnett finished the Arkansas drive with a three-yard TD run with 4:50 left in the game. In the fierce defensive struggle, first downs were even at 11, and the Razorbacks held a slim. 176-168 total offense edge.

Nebraska		
Statistics		
	NU	AU
First Downs	11	11
Rushing, Net	100	45
Passes, Att., Comp., Int	8-16-2	11-19-1
Passing. Net	68	131
Total Offense	168	176
LEADING NU RUSHER: Harry	Wilson, 8	34.
LEADING NU PASSER: Bob Ch	urchich.	8 of 15

Arkansas

ATTENDANCE: 75.504.

NEBRASKA: Harry Wilson (1, run; Duncan Drum kick; 7:45 left, second quarter).

7 - 10

ARKANSAS: Tom McKnelly (31, field goal; 9:47 left, first quarter): Bobby Burnett (3, run; McKnelly kick; 4:41 left, fourth quarter).



Typical of defensive battle, Huskers stage goal-line stand against Bobby Burnett and Arkansas.

1966 ORANGE BOWL ALABAMA 39, NEBRASKA 28

With the National Championship riding on the line, coach Bob Devaney's Huskers took on Alabama's Crimson Tide for the first time. Nebraska went into the game 10-0 and ranked third. Alabama was 8-1-1 and fourth. But earlier in the day. top-ranked Michigan State lost to UCLA in the Rose Bowl and LSU knocked off No. 2 Arkansas in the Cotton Bowl to set up a national game in the Orange Bowl. Playing in the first night bowl game ever, 'Bama won the title, 39-28. The Tide led 24-7 at the half and the game was never in serious doubt, but led by the passing of Bob Churchich, the Huskers came back to make a solid fight and set passing and receiving records.

Alabama		7
Nebraska		
Statistics		
	NU	AU
First Downs	17	29
Rushing, Net	145	222
Passes, Att., Comp., Int	12-19-1	20-29-2
Passing, Net	232	296
Total Offense	377	518
LEADING NU RUSHER: Ron F	Cirkland.	67.
LEADING NU PASSER: Bob Ch	urchich.	12 of 17-
232.		
A CONTRACTOR A BASELEY AND AND A STATE		

ATTENDANCE: 74,214.

17 15 - 28Scoring

NEBRASKA: Tony Jeter (33, pass from Bob Churchich; Larry Wachholtz kick; 12:15 left in second quarter): Ben Gregory (49, pass from Churchich; pass failed; 10:35 left in third quarter); Churchich (1, run; Wachholtz kick; 14:58 left in fourth quarter): Jeter (14, pass from Churchich: Gregory, pass from Churchich: 2:50 left in fourth quarter).

ALABAMA: Ray Perkins (21. pass from Steve Sloan: Dave Ray kick; 9:36 left in first quarter); Les Kelley (4, run: Ray kick: 7:11 left in second quarter): Perkins (11, pass from Sloan; Ray kick; 1:42 left in second quarter); Ray [18, field goal: 0:34 left in second quarter): Steve Bowman (1, run; Perkins, pass from Sloan; 4:29 left in third quarter); Bowman (3. run: Ray kick: 8:13 left in fourth quarter).



Ben Gregory (22) scores on a 49-yard TD toss from Bob Churchich to cut 'Bama's lead to 24-13 lead in the third quarter.

1967 SUGAR BOWL ALABAMA 34, NEBRASKA 7

Never ones to duck a challenge, coach Bob Devaney and his Cornhuskers accepted a bid for a rematch with Alabama and Bear Bryant in the Sugar Bowl. It turned out to be a little too much of a challenge as No. 3 'Bama handed the No. 7 Huskers a 34-7 thumping. The Tide rolled up a 17-0 first quarter advantage and led at halftime. 24-0, behind the passing of Kenny Stabler. Sophomore fullback Dick Davis prevented a complete whitewashing with a 15-yard TD catch of a Bob Churchich pass on the first play of the fourth quarter. Husker QB Churchich sparkled again against the Tide, completing 21 of 34 passes for 201 yards. With the loss, the Huskers joined Alabama in holding the dubious distinction of being the only teams to lose in all four major bowls.

Nebraska		(
Statistics		
	NU	AU
First Downs	16	19
Rushing, Net	84	157
Passes, Att., Comp., Int	22-38-5	15-26-1
Passing, Net	213	279
Total Offense	297	436
LEADING NU RUSHER: Dick	Davis, 43.	

LEADING NU PASSER: Bob Churchich, 21 of 34— 201.

ATTENDANCE: 82,000

Scoring
NERPASKA: Diek Deute (12 page from Be

NEBRASKA: Dick Davis (15, pass from Bob Churchich; Larry Wachholtz kick; 14;51 left in fourth quarter).

ALABAMA: Les Kelley (1, run; Steve Davis kick; 11:05 left in first quarter); Kenny Stabler (14, run; Davis kick; 7:28 left in first quarter); Davis (30, field goal; first quarter); Wayne Trimble (6, run; Davis kick; second quarter); Davis [40, field goal; 3:31 left in third quarter); Ray Perkins (45, pass from Stabler; Davis kick; 11:40 left in fourth quarter).



Alabama QB Wayne Trimble completes first-quarter pass over outstretched hand of Husker Carel Stith (72).

1969 SUN BOWL NEBRASKA 45, GEORGIA 6

Golden-toed Paul Rogers booted a Nebraska and Sun Bowl record four field goals—in the first quarter—and coach Bob Devaney's Cornhuskers romped to a 45-6 win over Georgia in the 35th edition of El Paso's Sun Bowl. Rogers booted FG's of 50, 32, 42 and 37 yards and sophomre I-back Jeff Kinney added a TD run of 11 yards to give Nebraska an 18-0 lead at the end of the first quarter and the Huskers were never threatened. For his record-setting effort, Rogers was named the game's outstanding offensive player. The Big Eight co-champion Cornhuskers rolled up a 355-185 total offense advantage over the outmanned Bulldogs. Dan Schneiss led Husker rushers with 63 yards and Van Brownson completed 11 of 18 passes for 109.

Nebraska	0	14	13-45
Georgia 0	0	0	6— 6

Statistics NU GU First Downs 17 1.1 Rushing, Net..... 190 55 Passes, Att., Comp., Int. 18-35-2 11-35-6 Passing. Net 165 130 Total Offense 355 185

LEADING NU RUSHERS: Dan Schneiss, 63: Mike Green, 46; leff Kinney, 44.

LEADING NU PASSERS: Van Brownson, 11 of 18—109: Jerry Tagge, 6 of 12—53.

ATTENDANCE: 31,728.

Scoring

NEBRASKA: Paul Rogers (50, field goal: 11:14 left in first quarter): Rogers (32, field goal: 9:40 left in first quarter): leff Kinney (11, run: 2-point PAT no good: 7:21 left in first quarter): Rogers (42, field goal: 4:54 left in first quarter): Mike Green (8, pass from Van Brownson: Rogers kick: 11:30 left in third quarter): Brownson (1, run: Rogers kick: 10:30 left in third quarter): Dan Schneiss (1, run: Rogers kick; 13:06 left in fourth quarter): Jerry Tagge (2, run: Rogers kick: 4:10 left in fourth quarter).

GEORGIA: Paul Gilbert (2, run; Jim McCullough kick no good: 6:20 left in fourth quarter).



Jeff Kinney breaks free for Huskers' first TD against Georgia.

1971 ORANGE BOWL NEBRASKA 17, LOUISIANA STATE 12

Playing under the lights in Miami's Orange Bowl for the first time in five years, Coach Bob Devanev's Nebraska Cornhuskers won the first of two straight national titles by virtue of a 17-12 win over LSU and some fortunate circumstances. Earlier in the day, top-ranked Texas was upset by Notre Dame, 24-11, in the Cotton Bowl, and No. 2 Ohio State was shocked by Stanford, 27-17 in the Rose. That left the doors to the title wide open for No. 3 Nebraska. The Huskers responded by building a 10-0 first-quarter lead on a 25-yard field goal by Paul Rogers and a three-yard TD run by Joe Orduna. But a pair of Mark Lumpkin FG's and a 31-yard Buddy Lee to Al Coffee TD pass on the last play of the third quarter gave the aroused Tigers a 12-10 lead. Nebraska showed its grit by driving 67 yards, Jerry Tagge stretching the ball over from the one with 6:10 left and the whole world knew Nebraska was No.

Statistics		Sco	ring
LSU 0	3	9	0-12
Nebraska	0	0	7-17

	NU	LSU
First Downs	18	20
Rushing, Net	132	51
Passes, Att., Comp., Int.	14-28-2	17-32-1
Passing. Net	161	227
Total Offense	293	278
LEADING NU RUSHERS: Joe	Orduna.	63; Jerry

Tagge, 45. LEADING NU PASSER: Jerry Tagge. 12 of 25-

ATTENDANCE: 80.699

NEBRASKA: Paul Rogers (25, field goal; 2:40 left in first quarter); Joe Orduna (3, run; Rogers kick; 2:06 left in first quarter); Jerry Tagge (1, run; Rogers kick; 8:50 left in fourth quarter).

LSU: Mark Lumpkin (36, field goal: 0:49 left in second quarter): Lumpkin (25, field goal; 11:49 left in third quarter); Al Coffee (31, pass from Buddy Lee; Lumpkin kick no good; end of third quarter).



History: Jerry Tagge stretches the ball across the goal line for national-title clinching TD.

1972 ORANGE BOWL NEBRASKA 38, ALABAMA 6

It was supposed to be another "Game of the Century" rivaling Nebraska's 35-31 win over Oklahoma a few weeks earlier. The 12-0 Huskers were No. 1, the 11-0 Alabama Crimson Tide were No. 2 and the OB had a dream game—for a little less than a quarter. The Huskers struck early on a two-yard TD run by Jeff Kinney before Johnny Rodgers broke the Tide's back with a 77-yard TD punt return on the last play of the first quarter. The Huskers added two more scores in the second stanza, and by halftime there was no doubt about who was No. 1—Nebraska led, 28-0. The Huskers continued to dominate and rolled to a 38-6 win, giving the Huskers a second straight national title and coach Bob Devaney a satisfying first win in three tries over 'Bama coach Bear Bryant.

Statistics		Sco	ring
Alabama 0	0	6	0— 6
Nebraska	14	3	7—38

Statistics		
	NU	AU
First Downs	15	16
Rushing, Net	183	241
Passes, Att., Comp., Int	11-20-0	3-13-2
Passing, Net	159	47
Total Offense	342	288
LEADING NU RUSHER: Jeff K	inney, 99.	

LEADING NU RUSHER: Jeff Kinney, 99. LEADING NU PASSER: Jerry Tagge, 11 of 19—

ATTENDANCE: 78,151.

NEBRASKA: Jeff Kinney (2, run: Rich Sanger kick no good: 3:01 left in first quarter): Johnny Rodgers (77, punt return; Maury Damkroger, pass from Jerry Tagge: end of first quarter): Tagge (1, run: Sanger kick; 12:43 left in second quarter): Gary Dixon (2,

lagge; end of first quarter); Tagge (t. 1011. Sanger kick; 12:43 left in second quarter); Gary Dixon (2, run) Sanger kick; 8:49 left in second quarter); Sanger (21, field goal; end of third quarter); Van Bronson (1, run; Sanger kick; 4:45 left in fourth quarter).

ALABAMA: Terry Davis (3, run; Joe LaBue run no good; 5:49 left in third quarter).



Apparently hemmed in, Johnny Rodgers eludes this swarm of Tide defenders and breaks game open with 77-yard TD punt return.

1973 ORANGE BOWL NEBRASKA 40, NOTRE DAME 6

Heisman Trophy winner Johnny Rodgers went wild, scoring four touchdowns and passing for another, as the Cornhuskers became the first team to ever win three straight Orange Bowls, romping over Notre Dame, 40-6. In his last game as a Cornhusker, Rodgers was moved to I-back from his usual wingback position, and on the game's first play he took a pitchout for a 13-yard gain. It was a sign of things to come. "Johnny R" capped his career by scoring on runs of eight, four and five yards, caught the Irish defense by surprise with a 52-yard TD pass to Frosty Anderson in the second quarter, and scored the last of his record 50 career TDs by taking a sideline pass from Dave Humm in the third quarter and scampering 50 yards to paydirt.

Nebraska	7	13	20	0-40
Notre Dame	U	0	0	6— 6
taustics			Sco	ring

	NU	NDU
First Downs	30	13
Rushing, Net.	300	104
Passes, Att., Comp., Int.	26-17-1	23-9-3
Passing, Net	260	103
Total Offense	560	207
LEADING NU RUSHER: John	y Rodgers	. 81.

LEADING NU PASSER: Dave Humm, 13 of 19—

ATTENDANCE: 80,010.

NEBRASKA: Johnny Rodgers, 8 run (Rich Sanger kick: 11:19 left in first quarter); Gary Dixon, 1 run (Sanger kick, 14:29 left in second quarter); Frosty Anderson, 52 pass from Rodgers (kick blocked: 12:20 left in second quarter); Rodgers, 4 run (pass failed: 11:17 left in third quarter); Rodgers, 5 run (Sanger kick, 7:33 left in third quarter); Rodgers, 50 pass from Daye Humm (Sanger kick; 6:00 left in third quarter).

NOTRE DAME: Pete Demmerle, 5 pass from Tom Clements (pass failed: 13:51 left in fourth quarter).



Johnny Rodgers outraces Irish defenders on a 50-yard TD pass from Dave Humm.

1974 COTTON BOWL NEBRASKA 19, TEXAS 3

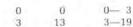
Nebraska's Cornhuskers broke open a tight scoring contest in the third quarter with a pair of game-breaker plays to chalk up a 19-3 win over the mighty Texas Longhorns in the 1974 Cotton Bowl game at Dallas. The chilled New Year's Day crowd of 67,500 saw the Big Eight runnerup and the Southwest Conference champions battle to a 3-3 tie at halftime, thanks to a brilliant Longhorn one-yard-line stand just before the gun. But the Huskers weren't to be denied and midway through the third quarter, safety Bob Thornton returned a Texas field goal try 41 yards to set up the clinching touchdown. Ritch Bahe got the final 12 yards on a reverse and Rich Sanger kicked the point to make it 10-3. Four plays later, John Bell recovered a Texas fumble at the Longhorn 19 and three plays later Tony Davis ripped in from the three to make it 16-3. Sanger kicked a 43-yard field goal with 8:09 left to complete the scoring. Texas had scored first on a 22-yard field goal by Bill Schott in the wake of a Husker fumble, but early in the second quarter defensive end Steve Manstedt picked up a Roosevelt Leaks' fumble in mid-air and raced 65 yards to the eight. But a stiff Longhorn defense forced a 24-yard field goal by Sanger.

. 3

	, 0
NU	TU
21	11
240	106
7-17-2	7-17-2
91	80
331	196
Davis, 10	5.
	21 240 7-17-2 91 331

LEADING NU RUSHER: Tony Davis, 106. LEADING NU PASSER: David Humm, 5 of 13—

ATTENDANCE: 76,500.



Scoring

NEBRASKA: Rich Sanger (24, field goal), 9:05 left in second quarter: Rich Babe (12, run: Sanger kick), 4:18 left in third quarter: Tony Davis [3, run: Sanger kick blocked], 1:23 left in third quarter: Sanger (43, field goal), 8:02 left in fourth quarter.

TEXAS: Billy Schott (22, field goal), 9:30 left in first quarter.



Nebraska's I-Back Tony Davis is stopped at the Texas one yard line by Longhorn linebacker Wade Johnston as first half action comes to a close in the 1974 Cotton Bowl Game.

1974 SUGAR BOWL NEBRASKA 13, FLORIDA 10

Rallying from a 10-0 halftime deficit, Nebraska scored three times in the second half to defeat the tough Florida Gators 13-10. It was the Cornhuskers' sixth straight bowl victory, tying Nebraska with Georgia Tech for consecutive bowl wins.

From the very start, it was a tough, uphill climb for the Huskers. Florida scored once in the first quarter and kicked a field goal in the second, while holding

Nebraska's usually strong offense to 138 total vards.

But in the second half, fullback Tony Davis, quarterback Terry Luck, kicker Mike Coyle and the Black Shirt defense took over for the Huskers and led Nebraska to victory. Although it wasn't until the fourth quarter when the Huskers really got rolling.

Freshman sensation, I-Back Monte Anthony, scored the Huskers first touchdown, with 13:24 left in the game, when he ran straight up the middle for two yards and the score. Coyle's kick was good, and the Huskers trailed 10-7.

Setting up the next two Husker scores was the fanatical running of Davis. Overall he ran for 126 yards on 17 carries, including the longest run of the game for 40 yards. For his performance, Davis was named the game's Most Valuable Player, an award which he had also received in the Cotton Bowl the previous year.

Nebraska's final scores came on field goals by Coyle. Coyle tied the score on a successful 37-yard boot with only 7:13 left in the game and with only 1:46 remaining, Coyle's 39-yard kick was good, and the Huskers had won their sixth post-season game.

Nebraska		, 0	
Statistics			
	NU	FU	NE
owns	18	13	game
g. Net	304	178	Coyle
Att Corner Int.	1101	300 = 1	FL

Florida 7

18	13
304	178
14-2-4	10-5-1
16	97
320	275
Davis, 126.	
	304 14-2-4 16

LEADING NU PASSER: Dave Humm, 2-12-4. ATTENDANCE: 67,850. Scoring
NEBRASKA: Monte Anthony (2, run), 13:24 left in
me: Mike Coyle (37, field goal), 7:13 left in game;
yle (39, field goal), 1:46 left in game.

13 - 13

FLORIDA: Tony Green (21 run), 9:49 in first quarter: Dave Posey (40, field goal), :02 left in second quarter.



Freshman 1-Back Monte Anthony picks up some of his 64 yards during Nebraska's 13-10 Sugar Bowl victory over Flordia.

1975 FIESTA BOWL ARIZONA STATE 17, NEBRASKA 14

Nebraska's six bowl game winning streak was snapped by Arizona State in the 1975 Fiesta Bowl, when the Sun Devils edged the Huskers 17-14, before 51,396 fans in Tempe, Ariz.

The final blow came with 4:50 remaining in the game, when ASU kicker Dan Kush successfully booted a 29-yard field goal, giving the Sun Devils a 17-14 lead.

Fighting till the very end, Nebraska then took the ensuing kickoff and drove to the Arizona State 31 yard line with less than two minutes to play. The Huskers first two plays from there were incomplete passes, but on third down, quarterback Terry Luck hit fullback Tony Davis with a pass at the ASU 21 yard line. However, Davis was hit hard by two Arizona State players and fumbled the ball. The Sun Devils recovered it and went on to kill the clock and claim their 17-14 win.

So Nebraska ended the 1975 season at 10-2 and ranked No. 9 in the country. The Huskers lost their last two games of the year to No. 1 ranked Oklahoma 35-10

and to the No. 2 ranked Sun Devils.

Nebraska	0	7	7	0-14
Arizona State		3	0	11-17
				200

Satistics

	NU	ASU
First Downs	20	20
Rushing, Net	198	162
Passes, Att., Comp., Int.	23-12-1	37-15-2
Passing, Net	90	173
Total Offense	288	335
LEADING AIL DUCLIED, Tong	Decie 60	

LEADING NU PASSER: Terry Luck, 12-22-0-90.

ATTENDANCE: 51,396.

7	7	0-14
3	0	11-17

Scoring

NEBRASKA: Monte Anthony (1. run; Mike Coyle kick good), 7:50 left in second. Anthony (4, run: Coyle kick good), 5:49 left in third.

ARIZONA STATE: Dan Kush (27, field goal). 10:48 left in first. Kush (33, field goal), 0:00 left in second. John Jefferson (10, pass from Fred Mortensen; Pass good from Mortensen to Mucker), 13:03 left in fourth. Kush (29, field goal). 4:50 left in fourth.



Husker fullback Tony Davis churns for some of the 60 yards he gained in Nebraska's 17-14 loss to Arizona State in the Fiesta Bowl.

1976 ASTRO-BLUEBONNET BOWL NEBRASKA 27, TEXAS TECH 24

In the most exciting bowl game of the year, the Nebraska Cornhuskers edged past a determined Texas Tech team, 27-24, in the Astro-Bluebonnet Bowl.

Twice Nebraska rallied to overcome 10-point deficits. With Texas Tech ahead 17-7 and time running out in the second quarter, quarterback Vince Ferragamo moved the Cornhuskers 80 yards in less than two minutes to score on a 22-vard touchdown pass to Mark Dufresne. But Texas Tech running back Billy Taylor countered early in the third quarter with an eight-yard touchdown run to put Nebraska down 24-14.

Once again, the Cornhuskers started to work on the Texas Tech lead, I-back Rick Berns broke around right end and dashed untouched 18 yards into the end zone to put Nebraska within three. The Huskers then took the lead when Ferragamo connected with split end Chuck Malito-who gained 107 yards in three catches to earn most-valuable-lineman honors in the game-for a 23-yard touchdown pass. That score, which would prove to be the winning touchdown, was set up by a partially blocked punt by defensive backs Ted Harvey and Kent Smith.

The final score was in doubt until with 1:34 left in the game, defensive end Reg Gast recovered a Red Raider fumble, killing a Tech threat and allowing Nebraska to

run out the clock.

Statistics		Scor	ing
Texas Tech3	14	7	0-24
Nebraska 7	7	13	0-27

Statistics

NU	TT
First Downs	24
Rushing, Net	191
Passes, AttCompInt	23-15-0
Passing, Net	193
Total Offense	384

LEADING NU RUSHER: Rick Berns, 118.

LEADING NU PASSER: Vince Ferragamo, 13-23-0 - 183.

ATTENDANCE: 48.618

NEBRASKA: Rick Berns (1, run; Al Eveland kick). 5:42 left in first quarter. Mark Dufresne (22, pass from Vince Ferragamo; Al Eveland kick), 0:33 left in second quarter. Rick Berns (18, run; Al Eveland kick failed), 9:19 left in third quarter, Chuck Malito (23, pass from Vince Ferragamo: Al Eveland kick). 7:01 left in third quarter.

TEXAS TECH: Brian Hall (28, field goal), 1:22 left. in first quarter. Billy Taylor (14, pass from Rodney Allison: Brian Hall kick), 12:08 left in second quarter. Billy Taylor (11, pass from Rodney Allison: Brian Hall kick). 2:14 left in second quarter. Billy Taylor (8, run: Brian Hall kick), 11:32 left in third quarter.



Nebraska defensive end Reg Gast recovers Texas Tech's late fourth quarter fumble to seal the Huskers' win over the Red Raiders

1977 LIBERTY BOWL NEBRASKA 21, NORTH CAROLINA 17

Nebraska scored twice in the fourth quarter on two Randy Garcia touchdown passes to rally from a 17-7 deficit and defeat the University of North Carolina 21-17 in the 19th annual Liberty Bowl.

Following a scoreless opening quarter, North Carolina opened the scoring in the second period, on a 12-yard pass from quarterback Matt Kupec to tight end Brooks Williams, with 13:52 left in the quarter. The extra point was good and NC led 7-0.

But Nebraska came right back with nine minutes left in the half and scored on a 15-yard run by fullback Dodie Donnell, Billy Todd's extra point tied it at 7-all.

However, the Tar Heels took a 14-7 lead into the lockerrooms when with 3:11 left in the half, Kupec passed 10 yards to fullback Bob Loomis for the touchdown and with the extra point, NC led 14-7.

At the 4:17 mark of the third period, North Carolina got its final score, a 47-yard

field gold by Tom Biddle, making it NC 17-NU 7.

Garcia entered the game in the fourth quarter and threw two touchdown passes, leading the Huskers to the win. The first came with 10:51 left, a 10-varder to Curtis Craig, and the second, with 3:16 left, a 34-varder to split end Tim Smith.

For the game, Garcia completed all three of his passes for 56 yards and two touchdowns, and for his effort, he was named the Nebraska Offensive Player of the game.

Malanalan

Nebraska		٠			ě.				U	
North Carolina		4		÷				4	0	

STATISTICS

NU	NG
First Downs	17
Rushing, Net	169
Passes. Net-Comp. Int 14-17-0	8-13-1
Passing, Net	93
Total Offense	262

LEADING NU RUSHER: Dodie Donnell, 59 LEADING NU PASSER: Tom Sorley, 11-13-105

ATTENDANCE: 49,456

7	0	14-	-21
1.1	2	0	17

Scoring

NEBRASKA: Dodie Donnell (15, run: Billy Todd kick), 11:00 in second quarter, Curtis Craig (10, pass from Randy Garcia: Billy Todd kick), 10:51 in fourth. Tim Smith (34, pass from Randy Garcia: Billy Todd kick), 3:16 in fourth.

NORTH CAROLINA: Brooks Williams (12, pass from Matt Kupec; Tom Biddle kick); 13:52 in second. Bob Loomis (10, pass from Matt Kupec; Tom Biddle kick), 3:11 in second Tom Biddle (47, field goal), 4:17 in third.



Nebraska defensive end George Andrews, the Huskers' Defensive Player of the Game, sacks North Carolina quarterback Matt Kupec.

1979 ORANGE BOWL OKLAHOMA 31, NEBRASKA 24

In a rematch of the Big Eight kings—Nebraska had beaten Oklahoma 17-14 just one month earlier—Oklahoma held off a furious Husker fourth quarter rally and defeated Nebraska 31-24, under the lights at the 45th annual Orange Bowl game in Miami.

At the start of the final period, Oklahoma held what seemed to be a comfortable 31-10 lead—when the Hukers caught fire. With 9:12 left, senior I-Back Rick Berns scored on a one yard plunge—Billy Todd's extra point was good—capping a 78 yard drive in 15 plays, to make it OU 31-NU 17.

The Huskers got another break with 8:07 remaining, when Sooner senior quarterback Tomas Lott fumbled the ball, and Husker sophomore tackle David Clark recovered it on the OU 42 yard line. Nebraska then drove 35 yards in eight plays and was faced with a fourth and one situation at the Sooner seven yard line. Husker sophomore I-Back Craig Johnson tried the middle for the first down, but was stopped by Oklahoma junior linebacker George Cumby. Time was beginning to run out for Nebraska.

Nebraska made its one more scoring opportunity count. Starting at the Nebraska 41-yard line, the Huskers drove 58 yards in 10 plays as senior quarterback Tom Sorley passed two-yards to junior tight end Junior Miller. Todd's extra point was good—with no time remaining—making the final score OU 31-NU 24.

Oklahoma	7	7	17	0-31
Nebraska		0	3	14 - 24

STATISTICS

OU	NU
First Downs	27
Rushing, Net	217
Passes, Net-Comp, Int 2-3-0-47	18-31-2-220
Total Offense	437

LEADING NU RUSHER: Rick Berns, 99 yards

LEADING NU PASSER: Tom Sorley, 18-31-2—220 yards

ATTENDANCE: 66,365

Scoring

OKLAHOMA: Billy Sims (3, run: Uwe von Schamann kick), :01 in first: Thomas Lott (3 run. von Schamann kick) 6:22 in second; Sims (11 run, von Schamann kick) 13:30 in third: von Schamann (26 field goal) 9:18 in third: Lott (2 run, von Schamann kick) :15 in third.

NEBRASKA: Tim Smith (21 pass from Tom Sorley, Billy Todd kick) 8:29 in first: Todd (31 field goal) 4:24 in third: Rick Berns (1 run, Todd kick) 9:12 in fourth: Junior Miller (2 pass from Sorley, Todd kick) 0:00.



Early in the second quarter, Nebraska's defense—led by Lee Kunz (38), George Andrews (96) and Bruce Dunning (40)—stops Oklahoma's Heisman Trophy winner, junior halfback Billy Sims.

1980 COTTON BOWL HOUSTON 17, NEBRASKA 14

It came down to a game of seconds as Houston, the Southwestern Conference champion, defeated Nebraska, runnerup in the Big Eight. 17-14 in the 44th annual

Cotton Bowl game in Dallas.

Before a CBS-TV national audience and a crowd of 72,032 in the famed bowl, the Huskers struck first, with 5:13 left in the opening quarter, when junior I-Back Jarvis Redwine scored on a nine-yard run and with Dean Sukup's extra point, NU led 7-0.

But Houston came back strong in the second period and marched 71 yards in six plays and one penalty, to score with 12:17 left in the first half, on an eight yard run by sub-quarterback Terry Elston. With the Cougars' extra point, the game was tied 7-7 at the half.

Neither team scored in the third period, but with 8:25 left, UH kicker Ken Hatfield boot a 41-yard field goal, to give the Cougars a 10-7 lead. However, Nebraska then rallied, and with 3:56 left in the contest, scored on a six-yard pass from quarterback Jeff Quinn to junior tight end Jeff Finn. And with Sukup's PAT. Nebraska held on to a 14-10 lead with only 3:39 left to play.

Houston then took the kickoff and drove 60 yards in 12 plays, down to the NU six yard line. With only seconds remaining, and with a fourth and goal situation, Elston threaded the ball between three Nebraska defenders in the end zone and Eric Herring caught it for the winning score with 12 seconds left to play.

Nebraska	. 7	0	0	7-14
Houston	0	7	0	10—17

STATISTICS

NU	UH
First Downs	18
Rushing, Net	206
Passes, Net-Comp. Int 11-22-1	9-19-0
Total Offense	325

LEADING NU RUSHER: Jarvis Redwine. 58 yards LEADING NU PASSER: Jeff Quinn. 10-19—1 78 yards

ATTENDANCE: 72.032

Scoring

NEBRASKA: Jarvis Redwine (9. run: Dean Sukup kick), 5:13 in first: Jeff Finn (6. pass from Quinn. Sukup kick) 3:56 in fourth.

HOUSTON: Terry Elston (8, run; Ken Hatfield kick) 12:17 in second; Hatfield (41 field goal) 8:25 in fourth: Eric Herring (6 yard pass from Terry Elston-Hatfield kick) :12 in fourth.



The Huskers purse Cougars' quarterback Terry Elson, sprinting between Derrie Nelson (92) and Tom Vering (47).

1980 SUN BOWL NEBRASKA 31, MISSISSIPPI STATE 17

A great passing performance by senior Jeff Quinn and a stout defensive effort enabled Nebraska to enjoy a successful return to the Sun Bowl by downing Mississippi State 31-17. The 1980 Classic marked a reunion of sorts, since it was in the 1969 Sun Bowl that the Huskers started their present streak of 13 straight bowl appearances.

The Huskers drew first blood, when Todd Brown took a pitch on an end around play and ran 23 yards for the score with only 2:30 gone in the game. Brown's score was set up on a fumbled punt by MSU's Mardye McDole on the previous play.

The Huskers added 10 points in the second quarter—on a 22-yard Kevin Seibel field goal and an eight yard Jeff Quinn to Jeff Finn pass—to take a 17-0 lead into the

dressing room at halftime.

MSŬ finally scored in the third quarter on a 47 yard field goal and appeared to be gaining momentum when Husker defensive end Jimmy Williams recovered a

fumble at the Bulldog 25 to set up a 2 yard run by Andra Franklin.

After State scored to open the final quarter, Williams again thwarted any further MSU chances with a sack and another fumble recovery. The Huskers then iced the game with a 52 yard Jeff Quinn to Tim McCrady pass late in the game. For their efforts, Williams and Quinn were named the outstanding players of the 1980 Sun Bowl.

Nebraska	10	7	7-31
Mississippi St0	0	3	14-17
CORNEL A SPECIAL CORNEL - CORNEL			

STATISTICS NU MSU First Downs .16 15 Rushing, Net .159 93 Passes, Net-Comp, Int. .9-19-1 7-19-2

 Passes, Net-Comp. Int.
 .9-19-1
 7-19-2

 Total Offense
 .318
 195

 LEADING NU RUSHER: Andra Franklin, 67

LEADING NU PASSER: Jeff Quinn. 159 yards ATTENDANCE: 34,723 NEBRASKA: Todd Brown [23, run; Kevin Seibel kick], 12:30 in tirst; Kevin Seibel [22 field goal] 3:23 in second; Jeff Finn [8, pass from Jeff Quinn; Seibel kick] 1:57 in second; Andra Franklin [2, run; Seibel kick] 2:16 in third; Tim McCrady [52, pass from Quinn; Seibel kick] 3:21 in fourth.

Scoring

MISSISSIPPI STATE: Dana Moore (47 field goal) 7:12 in third: John Bond (1, run: Bob Morgan kick) 11:44 in fourth: Mike Maddix (3, pass from Bond: Morgan kick) 1:00 in fourth.



Nebraska's Toby Williams sacks MSU quarterback John Bond as Dan Lindstrom moves in for the assist.

1982 ORANGE BOWL CLEMSON 22, NEBRASKA 15

Coach Tom Osborne's Cornhuskers went into their 13th consecutive bowl game in Miami against No. 1-ranked Clemson, hoping New Year's magic would work the same wonders for them as it had for their Big Red counterparts 11 years earlier—and for a while, it looked like it would. First, Texas toppled No. 3 Alabama, 14-12, in the Cotton Bowl, and while fourth-ranked Nebraska battled Clemson. Pitt was knocking off No. 2 Georgia in the Sugar Bowl, leaving it up to the Huskers and Tigers to settle the national title.

The dream of a third championship in 12 years was not to be for the Huskers, though, as their own errors, plus standout performances by Clemson quarterback Homer Jordan and the Tiger defense gave the South Carolina school its first nation-

al title and a 12-0 season with a 22-15 victory.

The Tigers scored first on a 41-yard Donald Igwebuike field goal to take a 3-0 lead, but Nebraska came back with a bit of razzle-dazzle and took a 7-3 lead midway in the first quarter on a 25-yard TD pass from I-back Mike Rozier to

wingback Anthony Steels.

For the next two-and-a-half quarters, though, it was almost all Clemson, as the opportunistic Tigers took advantage of Husker errors to score 19 unanswered points and take a 22-7 lead after three periods. Early in the fourth quarter, the Huskers came back on a 26-yard TD run and a two-point conversion by Roger Craig, cutting the margin to 22-15, but an eighth untimely penalty stopped another promising drive moments later and the elusive Jordan ate up all but six seconds of the last 5:24.

Clemson		0	
Statistics			
	NU	CU	1
First Downs	13	17	Ro
Rushing, Net	193	155	Ro
Passes, Att., Comp., Int.	17-6-0	22-11-1	qu

Nebraska 7

 Passing, Net
 63
 134

 Total Offense
 256
 289

 LEADING NU RUSHERS: Roger Craig 87, Mike

LEADING NU PASSER: Mark Mauer, 5 of 15—38. ATTENDANCE: 72,748.

0	0	8-15
6	10	0 - 22

Scoring

NEBRASKA: Anthony Steels (25, pass from Mike Rozier: Kevin Seibel kick: 6:43 left in first quarter). Roger Graig (26, run: Craig run: 9:15 left in fourth quarter).

CLEMSON: Donald Igwebuike (41. field goal; 11:39 left in first quarter): Igwebuike (37. field goal; 1:03 left in first quarter): Cliff Austin (2. run; pass failed; 3:56 left in second quarter): Perry Tuttle (13. pass from Homer Jordan; Bob Paulling kick; 6:12 left in third quarter): Igwebuike (36, field goal; 2:36 left in third quarter).



Husker players celebrate after Ric Lindquist (15) intercepts a Homer Jordan pass.

1983 ORANGE BOWL NEBRASKA 21, LOUISIANA STATE 20

The 1983 Orange Bowl game between Nebraska and Louisiana State started out like the one-sided contest the oddsmakers had predicted. The Husker defense held the Tigers to three yards on three plays after the opening kickoff, forcing a punt, then the NU offense drove 51 yards in six plays to take a 7-0 lead on Mark Schellen's 2-yard run 4:03 into the game.

At that point, however, Murphy's Law went into effect. On the first play after Toby Williams intercepted an LSU pass at the Husker 7, Nebraska fumbled the ball away to set up a tying Tiger TD. The Huskers then fumbled the ball away at the LSU 15, forced a punt, and fumbled it at their own 45 to set up another Tiger TD. A fake punt then went awry, LSU forced another punt, and the Huskers threw an interception, before heading to the locker room thankful to be down only 14-7 at halftime.

The second half didn't start out any better as NU missed a field goal, then fumbled again to set up a field goal that gave LSU a 17-7 lead. But once down 10 points, the Husker offense suddenly came alive, driving 80 yards in 12 plays to score on an 11-yard pass from Turner Gill to Mike Rozier, and going 47 yards in seven plays to finally regain the lead, 21-17, early in the fourth quarter on a 1-yard run by Gill.

A dropped pass on a faked field goal prevented another score, and another interception set up an LSU field goal that cut the margin to 21-20, but the Husker offense sealed the win by eating up the final 5:05, moving from its own 20 to the LSU 16 on 12 plays.

Nebraska	7	0	7	7-21
Louisiana State	7	7	3	3-20

Statistics

	NU	LSU
First Downs	22	12
Rushing, Net	214	38
Passes, Att., Comp., Int.	30-14-2	23-13-2
Passing, Net	184	173
Total Offense	403	211

LEADING NU RUSHERS: Mike Rozier, 118. LEADING NU PASSER: Turner Gill, 13 of 22— 184.

ATTENDANCE: 54,407.

Scoring

NEBRASKA: Mark Schellen (5, run; Kevin Seibel kick; 10:57 left in first quarter); Mike Rozier (11, pass from Turner Gill: Seibel kick; 1:25 left in third quarter); Gill (1, run; Seibel kick; 11:14 left in fourth quarter).

LOUISIANA STATE: Dalton Hilliard (1, run; Juan Betanzos kick; 4:24 left in first quarter); Hilliard (1, run: Betanzos kick; 9:32 left in second quarter); Betanzos (28, field goal; 6:40 left in third quarter); Betanzos (49, field goal; 5:05 left in fourth quarter).



Todd Brown's crucial fourth-down catch set up the winning touchdown.

UNIVERSITY OF NEBRASKA BOWL GAME RECORDS

INDIVIDUAL GAME RECORDS

Rushing yards-126; Tony Davis, 1974 Sugar Bowl.

Passes attempted-34; Bob Churchich, 1967 Sugar Bowl.

Passes completed-21; Bob Churchich, 1967 Sugar Bowl.

Completion percentage-846; Tom Sorley (11-13), 1977 Liberty Bowl.

Passing vards-230; Bob Churchich, 1966 Orange Bowl.

Touchdown passes-3; Bob Churchich, 1966 Orange Bowl.

Touchdowns-4: Johnny Rodgers, 1973 Orange Bowl.

Longest touchdown run-68; Dennis Claridge, 1964 Orange Bowl.

Longest touchdown pass-52; Johnny Rodgers to Frosty Anderson, 1973 Orange Bowl, Jeff Quian to Tim McCrady, 1980 Sun Bowl.

Pass receptions-6: Tom Penney, 1967 Sugar Bowl; Bobby Thomas, 1975 Fiesta Bowl.

Pass reception yards-107; Chuck Malito, 1976 Astro-Bluebonnet Bowl, Tim McCrady, 1980 Sun Bowl.

Pass reception touchdowns-2; Tony Jeter, 1966 Orange Bowl.

Longest pass play, no TD-56; Jerry Tagge to Johnny Rodgers, 1972 Orange Bowl.

Longest punt return-77; Johnny Rodgers, 1972 Orange Bowl.

Longest kickoff return-92; Willie Ross, 1962 Gotham Bowl.

Field goals-4; Paul Rogers, 1969 Sun Bowl.

Longest field goal-50; Paul Rogers, 1969 Sun Bowl.

PAT kicks—4: Paul Rogers, 1969 Sun Bowl; Rich Sanger, 1973 Orange Bowl, Kevin Seibel, 1980 Sun Bowl. Points scored-24: Johnny Rodgers, 1973 Orange Bowl.

TEAM OFFENSIVE HIGHS AND LOWS

First downs-30; 1973 Orange Bowl. Fewest: 6; 1955 Orange Bowl.

Rushing yards-304; 1974 Sugar Bowl. Fewest: 58; 1941 Rose Bowl.

Passes Attempted-38; 1967 Sugar Bowl. Fewest: 9; 1955 Orange Bowl, 1964 Orange Bowl.

Passes Completed-22: 1967 Sugar Bowl, fewest: 1: 1955 Orange Bowl.

Completion percentage -- 824; (14-17), 1977 Liberty Bowl. Lowest; .111; (1 of 9) 1955 Orange Bowl.

Passes had intercepted-5; 1967 Sugar Bowl.

Passing yards-260: 1973 Orange Bowl. Fewest: 16: 1974 Sugar Bowl.

Total offense yards-560: 1973 Orange Bowl. Fewest: 110: 1955 Orange Bowl.

Touchdowns rushing-4: 1969 Sun Bowl. 1972 Orange Bowl. 1973 Orange Bowl.

Touchdowns passing-3; 1966 Orange Bowl.

Touchdowns-6; 1973 Orange Bowl.

Points scored 45: 1969 Sun Bowl, Fewest; 7: 1955 Orange Bowl, 1965 Cotton Bowl, 1967 Sugar Bowl,

TEAM DEFENSIVE HIGHS AND LOWS

First downs-11: 1965 Cotton Bowl, 1969 Sun Bowl, 1974 Cotton Bowl, Most: 34: 1962 Gotham Bowl, Rushing vards-38: 1983 Orange Bowl. Most: 292; 1979 Orange Bowl.

Passes attempted - 13; 1941 Rose Bowl, 1955 Orange Bowl, 1972 Orange Bowl, 1977 Liberty Bowl. Most: 46; 1962 Gotham Bowl.

Passes completed-2; 1979 Orange Bowl. Most; 24; 1962 Gotham Bowl.

Completion percentage -.. 231: (3 of 13) 1972 Orange Bowl. Highest: .690; (20 of 29) 1966 Orange Bowl.

Passes intercepted—6; 1969 Sun Bowl.

Passing yards-47, 1979 Orange Bowl; 1972 Orange Bowl. Most: 321; 1962 Gotham Bowl.

Total offense vards-176: 1965 Cotton Bowl, Most: 518: 1966 Orange Bowl.

Touchdowns-0: 1974 Cotton Bowl. Most: 5; 1955 Orange Bowl, 1962 Gotham Bowl. 1966 Orange Bowl.

Points scored-3: 1974 Cotton Bowl. Most: 39: 1966 Orange Bowl.

COMBINED TEAM OFFENSIVE HIGHS AND LOWS

First downs-46: 1962 Gotham Bowl, 1966 Orange Bowl, Low: 22, 1965 Cotton Bowl. Rushing yards-509: 1979 Orange Bowl, Low: 145: 1965 Cotton Bowl.

Passes attempted-70; 1969 Sun Bowl. Low: 22; 1955 Orange Bowl.

Passes completed-37; 1967 Sugar Bowl. Low: 7; 1974 Sugar Bowl.

Completion percentage—.677; (21-31) 1977 Liberty Bowl. Low: .292; (7 of 24) 1974 Sugar Bowl.

Pass interceptions-8: 1969 Sun Bowl. Lowest: 0: 1976 Astro-Bluebonnet Bowl.

Passing yards-528; 1966 Orange Bowl. Low: 108; 1955 Orange Bowl.

Total offense yards-895; 1966 Orange Bowl. Low: 344; 1965 Cotton Bowl.

Touchdowns—10: 1962 Gotham Bowl. Low: 2: 1964 Orange Bowl, 1965 Cotton Bowl, 1974 Sugar Bowl. Points scored—70: 1962 Gotham Bowl. Low: 17: 1965 Cotton Bowl.

HUSKER TV LOG—1953-1983

Date	Game	Network	Place	Type	Result
Sept. 19, 1953	Nebraska-Oregon	NBC	Lincoln	N	L 20-12
Jan. 1, 1955	Nebraska-Duke (OB)	NBC	Miami	N	L 34-7
Nov. 9, 1957	Nebraska-lowa State	NBC	Ames	R	L 13-0
Oct. 25, 1958	Nebraska-Colorado	NBC	Boulder	R	L 27-16
Nov. 8, 1958	Nebraska-Kansas	NBC	Lawrence	R	L 29-7
Nov. 3, 1962	Nebraska-Missouri	CBS	Lincoln	R	L 16-7
Dec. 20, 1962	Nebraska-Miami (GB)	ABC-(D)	New York	N	W 36-34
Jan. 1, 1964	Nebraska-Auburn (OB)	NBC	Miami	N	W 18-7
Sept. 26, 1964	Nebraska-Minnesota	NBC	Minneapolis	N	W 26-21
Jan. 1, 1965	Nebraska-Arkansas (CB)	CBS	Daltas	N	L 10-7
Nov. 25, 1965	Nebraska-Oklahoma	NBC	Lincoln	N	W 21-9
Jan. 1, 1966	Nebraska-Alabama (OB)	NBC	Miami	N.	L 39-28
Oct. 29, 1966	Nebraska-Missouri	ABC	Lincoln	R	W 35-0
Nov. 24, 1966	Nebraska-Oklahoma	ABC	Norman	N	L 10-9
Jan. 1, 1967	Nebraska-Alabama (SB)	ABC	New Orleans	N	L 34-7
Nov. 23, 1967	Nebraska-Oklahoma	ABC	Lincoln	N	1. 21-14
Nov. 23, 1968	Nebraska-Oklahoma	ABC	Norman	N	L 47-0
Sept. 27, 1969	Nebraska-Texas A&M	ABC	Lincoln	R	W 14-0
Dec. 21, 1969	Nebraska-Georgia (Suu B)	CBS	El Paso	N	W 45-6
Oct. 31, 1970	Nebraska-Colorado	ABC	Boulder	R	A
Jan. 1, 1971	Nebraska-LSU (OB)	NBC	Miami	N	W 29-13
Oct. 30, 1971	Nebraska-Colorado	ABC	Lincoln	N	W 17-12
Nov. 25, 1971	Nebraska-Oklahoma	ABC	Norman	N	W 31-7
Jan. 1, 1972	Nebraska-Oklahoma (OB)				W 35-31
Sept. 23, 1972	Nebraska-Army	NBC ABC	Miami	N	W 38-6
Nov. 4, 1972	Nebraska-Colorado		West Point	R	W 77-7
Nov. 23, 1972	Nebraska-Colorado Nebraska-Oklahoma	ABC	Boulder	N	W 33-10
Jan. 1, 1973	Nebraska-Notre Dame (OB)	ABC	Lincoln	N	L 17-14
Sept. 8, 1973	Nebraska-Notre Dame (OB)	NBC	Miami	N	W 40-6
Nov. 23, 1973		ABC	Lincoln	N.	W 40-13
lan. 1, 1974	Nebraska-Oklahoma Nebraska-Texas (CB)	ABC	Norman	N	L 27-0
Sept. 21, 1974	Nebraska-Visconsin	CBS	Dallas	N	W 19-3
Nov. 2, 1974	Nebraska-Colorado	ABC	Madison	R	L. 21-20
Dec. 31, 1974		ABC	Boulder	R	W 31-15
Nov. 1, 1975	Nebraska-Florida (SB)	ABC	New Orleans	N	W 13-10
Dec. 26, 1975	Nebraska-Missouri	ABC	Columbia	N	W 30-7
Oct. 23, 1978	Nebraska-Arizona St. (FB)	CBS	Phoenix	N	L 17-14
Nov. 26, 1976	Nebraska-Missouri	ABC	Lincoln	N	L 34-24
	Nebraska-Oklahoma	ABC	Lincoln	N	L 20-17
Dec. 31, 1976	Nebraska-Texas Tech (ABB)	TVS	Houston	N	W 27-24
Sept. 17, 1977 Oct. 29, 1977	Nebraska-Alabama	ABC	Lincoln	R	W 31-24
	Nebraska-Oklahoma State	ABC	Stillwater	R	W 31-14
Nov. 25, 1977 Dec. 19, 1977	Nebraska-Oklahoma	ABC	Norman	N	1. 38-7
	Nebraska-North Carolina (LB)	ABC	Memphis	N	W 21-17
Sept. 2, 1978	Nebraska-Alabama	ABC	Birmingham	N	L 20-3
Sept. 30, 1978 Nov. 11, 1978	Nebraska-Indiana	ABC	Bloomington	R	W 69-17
Jan. 1, 1979	Nebraska-Oklahoma	ABC	Lincoln	N	W 17-14
	Nebraska-Oklahoma (OB)	NBC	Miami	N	L 31-24
Sept. 22, 1979	Nebraska-lowa	ESPN	Iowa City	D	W 24-21
Sept. 29, 1979	Nebraska-Penn State	ABC	Lincoln	R	W 42-17
Nov. 17, 1979 Nov. 24, 1979	Nebraska-Iowa State	ESPN	Lincoln	D	W 34-3
Jan. 1, 1980	Nebraska-Oklahoma	ABC	Norman	R	L 14-17
Sept 20, 1980	Nebraska-Houston (CB)	CBS	Dallas	N	L 14-17
	Nebraska-lowa	ESPN	Lincoln	D	W 50-0
Sept. 27, 1980	Nebraska-Penn State	ABC	Univ. Park	N	W 21-7
Nov. 15, 1980	Nebraska-Iowa State	ESPN	Ames	10	W 35-0
Nov. 22, 1980 Dec. 27, 1980	Nebraska-Oklahoma	ABC	Lincoln	R	L 17-21
	Nebraska-Mississippi St. (SunB)	CBS	El Paso	N	W 31-17
Sept. 19, 1981	Nebraska-Florida State	ESPN	Lincoln	D	W 34-14
Sept. 26, 1981	Nebraska-Penn State	ESPN-(D)	Lincoln	D	L 24-30
Oct. 24, 1981	Nebraska-Missouri	ABC	Columbia	R	W 6-0
Nov. 7, 1981	Nebraska-Oklahoma State	ABC	Stillwater	R	W 54-7
Nov. 21, 1981 Jan. 1, 1982	Nebraska-Oklahoma	ESPN	Norman	D	W 37-14
Sept. 11, 1982	Nebraska-Clemson (OB) Nebraska-Iowa	NBC	Miami	N	I. 15-22
Sept. 25, 1982		ESPN	Lincoln	D	W 42-7
Supr. 40, 1902	Nebraska-Penn State	CBS	Univ. Park	N	L 24-27
	1	OB			

198

Oct. 23, 1982	Nebraska-Missouri	ABC	Lincoln	R	W 23-19
Nov. 26, 1982	Nebraska-Oklahoma	CBS	Lincoln	N	W 28-24
Jan. 1, 1983	Nebraska-LSU (OB)	NBC	Miami	N	W 21-20

Key: ABB-Astro-Bluebonnet Bowl, CB-Cotton Bowl, D-Delay, FB-Fiesta Bowl, GB-Gotham Bowl. L-Lost, LB-Liberty Bowl, N-National, OB-Orange Bowl, R-Regional, SB-Sugar Bowl, SunB-Sun Bowl, W-Won. Nebraska's record on TV: 43-28-0 (home 14-9-0, away, 16-11-0, bowls 12-8-0).

NEBRASKA, GEORGIA TECH, ALABAMA TIED AT SIX FOR BOWL WIN STREAK RECORD

Nebraska, Georgia Tech and Alabama are currently tied for the bowl victory

streak record, the teams winning six post-season classics in a row.

The Huskers' string was constructed like this: 1969-beat Georgia 45-6 in the Sun Bowl (played in December); 1971—beat LSU 17-12 in the Orange Bowl; 1972—beat Alabama 38-6 in the Orange Bowl; 1973—beat Norte Dame 40-6 in the Orange Bowl; 1974—beat Texas 19-3 in the Cotton Bowl and 1974—beat Florida 13-10 in the Sugar Bowl (Dec. 31). Nebraska was after the title outright in 1975 when the Huskers met Arizona State in Fiesta Bowl on Dec. 26, but lost to the Sun Devils 17-14.

Georgia Tech won six games from 1952-57, while Alabama tied the record from

1976-81 until losing in the 1982 Cotton Bowl.

NEBRASKA'S MULTI-PURPOSE 'PRESS BOX' RANKS AMONG THE NATION'S FINEST

Sportswriters and broadcasters who work in Nebraska's spacious and functional Information Center (opened in 1967) are unanimous in tabbing the Cornhusker press box one of the finest in the nation.

Financed by the Athletic Department in cooperation with dedicated Cornhusker fans who helped secure a first-class press-radio facility, the Nebraska Information Center cost more than \$500,000. No tax money was involved in the construction or operation.

The first level is where the working press and radio people labor. On the front row, some 50 writers can be accommodated, while the second and third rows are

devoted to over-flow writers, scouts and statisticians.

Also located on the first level are radio booths, coaches booths, scoreboard and clock booths, the public address booth, statistics center, office, rest rooms, maintenance room and a communications room.

The second level of the heated and air-conditioned structure contains two movie and news photo wings and Section 300, which includes 316 theater seats for Husker Achievement Award Contributors who helped make the press box a real-

itv.

Husker Award members who agreed to contribute \$1,000 per year for five years in addition to their regular \$1,000 gift for scholarships, have the option to purchase four seats at premium price in the area. The area also includes a snack bar (regular stadium fare at regular prices and no liquor), rest rooms and film change rooms.

Level No. 3 is restricted to television, movie and news photographers, stadium

security personnel and visiting radio stations.

JOHNNY RODGERS WON 1972 HEISMAN TROPHY



Nebraska's Johnny Rodgers, an All America wingback in 1971 and 1972, won the 1972 Heisman Trophy in a landslide over Oklahoma's Greg Pruitt and his own teammate, Rich Glover.

Rodgers was the 38th recipient of the coveted Heisman, presented each year since 1935 to the outstanding football player in the nation by the New York Downtown Athletic Club.

The Husker 1-3 finish of Rodgers and Glover was the best teammate finish since Glenn Davis and Doc Blanchard of Army went 2-3 in 1944, then 1-2 in 1945 and 1-4 in 1946.

Nebraska, by the way, is one of only three schools of ever to produce a Heisman Trophy and an Outland Trophy winner in the same season-Johnny Rodgers (Heisman, 1972) and Rich Glover (Outland, 1972). And for good measure, Glover added the Lombardi Trophy in 1972 to become the only man ever to win both the Outland and the Lombardi in the same year.

The 1972 Heisman Trophy voting:

	1st	2nd	3rd	Total
1. JOHNNY RODGERS, NEBRASKA	301	151	105	1,310
2. Greg Pruitt, Oklahoma	117	223	169	966
3. RICH GLOVER, NEBRASKA	99	125	105	652

Previous Heisman Trophy winners:	
1935—Jay Berwanger, Chicago 1936—Larry Kellev, Yale 1937—Clint Frank, Yale 1938—Davey O'Brien, TCU 1939—Nick Kinnick, Jowa 1940—Tom Harmon, Michigan 1941—Bruce Smith, Minnesota 1942—Frank Sinkwich, Georgia 1943—Angelo Bertelli, Notre Dame 1944—Les Horvath, Ohio State 1945—Felix Blanchard, Army 1946—Glenn Davis, Army 1947—John Lujack, Notre Dame 1948—Doak Walker, SMU 1949—Leon Hart, Notre Dame 1950—Vic Janowicz, Ohio State 1951—Dick Kazmaier, Princeton 1952—Billy Vessels, Oklahoma 1953—John Lattner, Notre Dame 1954—Alan Ameche, Wisconsin 1955—Howard Cassady, Ohio State	1959—Bill Cannon, LSU 1960—Joe Bellino, Navy 1961—Ernie Davis, Syracuse 1962—Terry Baker, Oregon State 1963—Roger Staubach, Navy 1964—John Huarte, Notre Dame 1965—Mike Garrett, USC 1966—Steve Spurrier, Florida 1967—Cary Beban, UCLA 1968—O. J. Simpson, USC 1969—Steve Owens, Oklahoma 1970—Jim Plunkett, Stanford 1971—Pat Sullivan, Auburn 1972—JOHNNY RODGERS, NEBRASKA 1973—John Cappelletti, Penn State 1974—Archie Griffin, Ohio State 1975—Archie Griffin, Ohio State 1976—Tony Dorsett, Pittsburgh 1977—Earl Campbell, Texas 1978—Billy Sims, Oklahoma 1979—Charles White, USC
1956—Paul Hornung, Notre Dame 1957—John Crow, Texas A&M 1958—Peter Dawkins, Army	1980—George Rogers, South Carolina 1981—Marcus Allen, USC 1982—Herschell Walker, Georgia

OUTLAND, LOMBARDI WINNERS







DAVE RIMINGTON

RICH GLOVER

LARRY IACOBSON

In 1981 and 1982, Nebraska center Dave Rimington became the first player to ever win the Outland Award twice and as a senior, he also won the Lombardi Trophy, joining middle guard Rich Glover (1972) as the only Huskers to win that award.

Rimington joins defensive tackle Larry Jacobson (1971) and Glover (1972) as Huskers who have won the Outland. With Jacobson and Glover, Nebraska is the only school to have back-to-back winners, and the Huskers have done it twice. NU is the only school to have produced four Outland winners within the last 19 years.

Outland Award winners:

1946-George Connor, Notre Dame

1947-Joe Steffy, Army

1948-Bill Fischer, Notre Dame

1949-Ed Bagdon, Michigan State

1950-Bob Gain, Kentucky

1951-Jim Weatherhall. Oklahoma 1952-Dick Modzeiewski, Maryland

1953-I. D. Roberts, Oklahoma

1954-William (Bud) Brooks, Arkansas

1955-Calvin Jones, Iowa

1956-Iim Parker, Ohio State

1957-Alex Karras, Iowa

1958-Zeke Smith, Auburn

1959-Mike McGee, Duke

1960-Tom Brown, Minnesota

1961-Merlin Olson, Utah State

1962-Bobby Bell, Minnesota

1963-Gordon Scott Appleton, Texas

1964-Steve DeLong, Tennessee

Lombardi Trophy winners:

1970-lim Stillwagon, Ohio State

1971-Walt Patulski, Notre Dame 1972-RICH GLOVER, NEBRASKA

1973-John Hicks, Ohio State

1974-Randy White, Maryland

1975-Leroy Selmon, Oklahoma

1976-Wilson Whitley, Houston

1965-Tommy Nobis, Texas

1966-Lloyd Phillips, Arkansas

1967-Ron Yary, Southern California

1968-Bill Stanfill, Georgia

1969-Mike Reid, Penn State

1970-Jim Stillwagon, Ohio State

1971-LARRY JACOBSON, NEBRASKA

1972-RICH GLOVER, NEBRASKA

1973-John Hicks, Ohio State

1974-Randy White, Maryland

1975-LeRoy Selmon, Oklahoma 1976-Ross Browner, Notre Dame

1977—Brad Shearer, Texas

1978-Greg Roberts, Oklahoma

1979-Jim Ritcher, NC State

1980-Mark May, Pittsburgh

1981—DAVE RIMINGTON, NEBRASKA

1982—DAVE RIMINGTON, NEBRASKA

1977-Ross Browner, Notre Dame

1978-Bruce Clark Penn State

1979-Brad Budde, Southern Cal

1980-Hugh Green, Pittsburgh

1981-Kenneth Sims, Texas

1982—DAVE RIMINGTON, NEBRASKA



Vic Halligan Tackle—1914



Guy Chamberlin End—1915



Ed Weir Tackle—1924-25



Dan McMullen Guard—1928



Ray Richards Tackle—1929



Hugh Rhea Tackle—1930



Lawrence Ely Center—1932



George Sauer Fullback—1933



Sam Francis Fullback—1936




Fred Shirey Tackle—1937



Charles Brock Center—1937



Warren Alfson Guard—1940



Forrest Behm Tackle—1940



Tom Novak Center—1949



Bob Reynolds Halfback—1950



Jerry Minnick Tackle—1952



Bob Brown Guard-1963



Larry Kramer Tackle-1964



Walt Barnes Tackle-1965



Tony Jeter End-1965



Freeman White End-1965



LaVerne Allers Guard-1966



Larry Wachholtz Defensive Back-1966



Wayne Meylan Middle Guard-1966-67



Joe Armstrong Guard-1968



Jerry Murtaugh Linebacker-1970



Bob Newton Tackle-1970



Jeff Kinney I-Back-1971



Larry Jacobson Tackle-1971



Jerry Tagge Quarterback-1971



Rich Glover



Willie Harper Middle Guard-1971-72 Defensive End-1971-72



Johnny Rodgers Wingback—1971-72



Daryl White Tackle—1972-73



John Dutton Tackle—1973



Rik Bonness Center—1974-75



Marvin Crenshaw Tackle—1974



Dave Humm Quarterback—1974



Bob Martin Defensive End—1975



Wonder Monds Defensive Back—1975



Dave Butterfield Defensive Back—1976



Mike Fultz Tackle—1976



Vince Ferragamo Quarterback—1976



Tom Davis Center—1977



Kelvin Clark Tackle-1978



George Andrews Defensive End—1978



Junior Miller Tight End—1979



Randy Schleusener Guard—1980



Derrie Nelson Defensive End—1980



Jarvis Redwine I-Back—1980



Jimmy Williams Defensive End—1981



Dave Rimington Center—1981-82



Mike Rozier I-Back—1982



ACADEMIC ALL-AMERICANS University of Nebraska

(Selected by the College Sports Information Directors of America)



Don Fricke 1960



Pat Clare 1960



Jim Huge 1962



Dennis Claridge 1963



Jim Osberg 1965



Tony Jeter 1965



Marvin Mueller 1966



Randy Reeves



Jeff Kinney 1971



Larry Jacobson 1971



Frosty Anderson 1973



Rik Bonness 1975



Tom Heiser 1975



Vince Ferragamo 1976



Ted Harvey 1976, 1977



Jim Pillen 1978

ACADEMIC ALL-AMERICANS University of Nebraska



George Andrews 1978



Rod Horn 1979



Randy Schleusener 1979, 1980



Kelly Saalfeld 1979



Jeff Finn 1980



Ric Lindquist 1981



Randy Theiss 1981, 1982



Dave Rimington 1981, 1982



Kris Van Norman 1982



Bill Weber 1982

NCAA POST-GRAD SCHOLARSHIP WINNERS

1970	Randy Reeves	Football	1976	Eugene (Scott) Mackey	Gymnastics
1971	John Decker	Football	1977	Vince Ferragamo	Football
1972	Larry Jacobson	Football	1978	Ted Harvey	Football
1972	Allen Nissen	Basketball	1979	Jim Pillen	Football
1973	Dave Mason	Football	1980	Tim Smith	Football
1974	Dan Anderson	Football	1981	Randy Schleusener	Football
1976	Tom Heiser	Football	1981	Jeff Finn	Football

Nebraska Winners of National Football Foundation and Hall of Fame Post-Graduate Scholarships

1959—Harry Tolly 1969—Randy Reeves 1973—Frosty Anderson 1957—Tom Heiser 1980—Randy Schleusener 1982—Dave Rimington

ALL-AMERICA STRENGTH TEAM

Nebraska placed four seniors on the 1982 All-America strength team, including defensive end Tony Felici, tight end Mitch Krenk, cornerback Allen Lyday and center Dave Rimington. The four selections raised Nebraska's total number of honorees to 15 in the five years the team has been selected.

Huskers named to the All-America strength team, 1978-82:

Player	Pos.	Year	Player	Pos.	Year
George Andrews	DE	1978	Phil Bates	FB	1981
Kelvin Clark	OT	1978	Curt Hineline	MG	1981
Frank Lockett	SE	1978	Rodney Lewis	CB	1981
John Havekost	OG	1979	Tony Felici	DE	1982
I.M. Hipp	IB	1979	Mitch Krenk	TE	1982
Rod Horn	DT	1979	Allen Lyday	CB	1982
Junior Miller	TE	1979	Dave Rimington	C	1982
Russell Gary	S	1980	200		

NEBRASKA WEIGHTLIFTER-OF-THE-YEAR

Senior middle guard Mike Tranmer was named the Huskers' 1983 weightlifterof-the-year at the end of spring practice.



MIKE TRANMER

The 6-foot, 230-pounder has a vertical jump of 30 inches, a 40-yard time of 4.92 seconds and a bench press of 405 pounds which ranks him among the all-time top 10 at Nebraska. Those figures represent improvements from 25 inches, 5.26 seconds and 310 pounds when he walked on as a freshman in 1979. In that time, he has also added 20 pounds of solid body weight.

PREVIOUS WINNERS

1974—Rik Bonness, C 1975—Rik Bonness, C 1976—Rod Horn, DT 1977—Lawrence Cooley, OG I.M. Hipp, IB 1978—Kelvin Clark, OT

John Havekost, OG 1980—Russel Gary 1981—Dave Rimington, C

1979-Bill Barnett, DT

ALL CONFERENCE CORNHUSKERS (321)

(Consensus selections from wire services and Omaha World-Herald)

MISSOURI VALLEY (73)

1907—Bill Chaloupka, tackle; S. T. Frum, guard; Harold Cook, back; John Weller, back.

1908-Ernest Kroger, back,

1909-LeRoy Temple, tackle: Owen Frank, back.

- 1910—W. F. Chauner, end: Sylvester Shonka, tackle: LeRoy Temple, tackle: Leon Warner, back: Owen Frank, back.
- 1911—W. F. Chauner, end; Sylvester Shonka, tackle; E. B. Elliott, guard; E. Z. Hornberger, guard; Leon Warner, back

1912-J. D. Harmon, tackle; J. T. M. Pearson, guard; Leonard Purdy, back; Vic Halligan, back.

- 1913—Guy Mastin, end; Charles Beck, end; Vic Halligan, tackle; Max Towle, back; Richard Rutherford, back; Leonard Purdy, back.
- 1914—Warren Howard, end; Vic Halligan, tackle; H. H. Corey, tackle; E. L. Abbott, guard; Roy Cameron, center; Richard Rutherford, back; Guy Chamberlin, back.

1915—Guy Chamberlin, end: H. H. Corey, tackle: Paul Shields, guard: E. L. Abbott, guard; Richard Rutherford, back

1916-H. H. Corey, tackle; Hugo Otopalik, back,

1917—Roscoe Rhodes, end; Edson Shaw, tackle; E. H. Schellenberg, back; John Cook, back; Paul Dobson, back.

1921—Clarence Swanson, end: John Pucelik, guard; Gleu Preston, back; Chick Hartley, back.

1922—Leo Scherer, end; Bub Weller, tackle; Adolph Wenke, tackle; Joy Berquist, guard; Glen Preston, back; Dave Noble, back; Chick Hartley, back.

1923-Joy Berquist, guard; Ross McGlasson, guard; Dave Noble, back; Rufus Dewitz, back.

1924-Ed Weir, tackle; Choppy Rhodes, back.

1925-Ed Weir, tackle; Harold Hutchinson, center; Choppy Rhodes, back.

1926-Lon Stiner, tackle; Glenn Presnell, back.

1927-Roy Randels, tackle; Dan McMullen, guard; Ted James, center; Glenn Presnell, back; Blue Howell, back.

BIG SIX (81)

1928—Marion Broadstone, tackle: Dan McMullen, guard; Ted James, center; Clair Sloan, back; Blue Howell, back; Clifford Ashburn, end: Glen Munn, tackle; Lafayette Russell, back.

1929-Steve Hokuf, end; Ray Richards, tackle; Clair Sloan, back.

- 1930—Steve Hokuf, end: Hugh Rhea, tackle; Elmer Greenberg, guard; Herald Frahm, back; Marion Broadstone, tackle.
- 1931—Hugh Rhea, tackle; George Koster, guard; Lawrence Ely, center; George Sauer, back; Everett Kreizinger, back.
- 1932—Steve Hokuf, end; Corwin Hulbert, tackle; Lawrence Ely, center, Chris Mathis, back; George Sauer, back; Lee Penney, end.
- 1933—Lee Penney, end; Bruce Kilbourne, end; Gail O'Brien, tackle; Warren DeBus, guard; Frank Meier, center; George Sauer, back; Bernie Masterson, back; Hubert Boswell, back; Clair Bishop, guard.

1934—Bernard Scherer, end: Frank Meler, center: Henry Bauer, back; Lloyd Cardwell, back,

- 1935—Bernard Scherer, end; Fred Shirey, tackle: Lloyd Cardwell, back; Jerry LaNoue, back; Sam Francis, back.
- 1936—Les McDonald, end; Fred Shirey, tackle: Lloyd Cardwell, back; Sam Francis, back; Charles Brock, center; Ron Douglas, back.
- 1937—Elmer Dohrmann, end: Johnny Howell, back; Ted Doyle, tackle: Fred Shirey, tackle: Bob Mehring, guard.

1938-Charles Brock, center: Jack Dodd, back.

1939-Warren Alfson, guard; Herman Rohrig, back; Harry Hopp, back.

1940—Ray Prochaska, end; Forrest Behm, tackle; Warren Alfson, guard; Harry Hopp, back; Walter Luther, back; Roy Petsch, back; Ed Schwartzkopf, guard; Vike Francis, back.

1941-Fred Preston, end; George Abel, guard; Dale Bradley, back.

1942-Vic Schleich, tackle; Charles Duda, guard.

1945-Gerald Moore, back; John Sedlacek, tackle.

1946-Carl Samuelson, tackle; Sam Vacanti, back; Tom Novak, back; Dick Hutton, back,

1947-Carl Samuelson, tackle: Tom Novak, center.

BIG SEVEN (28)

1948-Tom Novak, center.

1949-Charles Toogood, tackle; Tom Novak, center,

1950—Charles Toogood, tackle: Don Strasheim, guard; Fran Nagle, back; Bob Reynolds, back.

1951-Frank Simon, end; Bill Schabacker, end; Dennis Emanuel, end; Jerry Minnick, tackle.

1952—Dennis Emanuel, end; Bill Schabaker, end; Jerry Minnick, tackle; Don Boll, guard; Clayton Curtis, guard.

ALL-CONFERENCE CORNHUSKERS (CONT.)

1953-Jerry Minnick, tackle; Ted Connor, tackle; John Bordogna, back.

1954-Don Glantz, tackle: Charles Bryant, guard; Bob Smith, back.

1955-Jon McWilliams, end: LaVerne Torczon, tackle: Rex Fischer, back; Willie Greenlaw, back.

1956-LaVerne Torczon, guard; Jerry Brown, back.

BIG EIGHT (139)

1959-Don Olson, guard.

1960-Don Purcell, end.

1961-Bill Thornton, back.

1962-Dennis Claridge, back; Tyrone Robertson, tackle: Bob Brown, guard.

1963-Dennis Claridge, back, Lloyd Voss, tackle: Bob Brown, guard.

1964—Lyle Sittler, center; Tony Jeter, end; Freeman White, end; Ted Vactor, defensive halfback; Walt Barnes, defensive middle guard; Kent McCloughan, halfback; Larry Kramer, tackle.

1965—Frank Solich, fullback: Tony Jeter, end: Freeman White, end: Larry Wachholtz, defensive back: Mike Kennedy, linebacker; Walt Barnes, defensive tackle; Dennis Carlson, offensive tackle; LaVerne Allers, offensive guard.

1966—LaVerne Allers, offensive guard: Kelly Petersen, center: Bob Churchich, quarterback; Harry Wilson, halfback; Bob Pickens, offensive tackle: Kaye Carstens, defensive back; Wayne Meylan, defensive guard; Lynn Senkbeil, linebacker; Carel Stith, defensive tackle; Larry Wachholtz, defensive back.

1967—Dennis Richnafsky, offensive end; Dick Davis, fullback; Wayne Meylan, middle guard; Jim McCord, defensive tackle.

1968—Ken Geddes, linebacker: Dana Stephenson, defensive back; Joe Armstrong, offensive guard.

1969—Jim McFarland, tight end: Bob Liggett, defensive tackle; Ken Geddes, middle guard: Jerry Murtaugh, linebacker; Dana Stephenson, defensive back.

1970—Joe Orduna, halfback; Jerry Murtaugh, linebacker. Bob Newton, offensive tackle; Donnie McGhee, offensive guard; Johnny Rodgers, halfback; Bill Kosch, defensive back; Dave Walline, defensive tackle; Ed Periard, middle guard; Paul Rogers, placekicker.

1971—Jerry Tagge, quarterback; Johnny Rodgers, halfback; Carl Johnson, offensive tackle; Dick Rupert, offensive guard; Jeff Kinney, halfback; Willie Harper, defensive end; Larry Jacobson, defensive tackle; Rich Glover, middle guard; Bob Terrio, linebacker; Jim Anderson, defensive back; Bill Kosch, defensive back; Joe Blahak, defensive back.

1972—Joe Blahak, defensive back; Rich Glover, middle guard; Willie Harper, defensive end; Johnny Rodgers, halfback; Daryl White, offensive tackle.

1973—Frosty Anderson, split end; John Dutton, defensive tackle: Steve Manstedf, defensive end; Daryl White, offensive tackle.

1974—Dave Humm, quarterback; Marvin Crenshaw, offensive tackle: Rik Bonness, center: Tom Ruud, line-backer; Bob Martin, defensive end.

1975—Rik Bonness, center; Bob Martin, defensive end; Wonder Monds, defensive back; Dave Butterfield, defensive back; Mike Fultz, defensive tackle.

1976—Vince Ferragamo, quarterback: Clete Pillen, linebacker: Ray Phillips, defensive end: Dave Butterfield, defensive back: Mike Fultz, defensive tackle; Bob Lingenfelter, offensive tackle; Dan Schmidt, offensive guard.

1977-Tom Davis, center; Greg Jorgensen, guard; I. M. Hipp, I-back; Jim Pillen, monster.

1978—Rick Berns, I-Back: Junior Miller, tightend: Steve Lindquist, guard; Kelvin Clark, offensive tackle; Kenny Brown, wingback; George Andrews, defensive end: Jim Pillen, monster; Rod Horn, defensive tackle.

1979—Tim Smith, split end; Junior Miller, tight end; John Havekost, guard; Jarvis Redwine, I-Back; Dean Sukup, kicker; Derrie Nelson, defensive end; Rod Horn, defensive tackle; Kerry Weinmaster, middle guard; Kenny Brown, wingback; Kelly Saalfeld, center.

1980—Jarvis Redwine, I-Back; Derrie Nelson, defensive end; Randy Schleusener, Guard; Russell Gary, safety; David Clark, defensive tackle; Andra Franklin, Fullback; Dave Rimington, Center.

1981—Roger Craig, I-back; Tony Felici, defensive end; Turner Gill, quarterback; Dan Hurley, offensive tackle: Jeff Krejci, safety; Ric Lindquist, cornerback; Dave Rimington, center; Mike Rozier, I-back; Sammy Sims, monster; Jamie Williams, tight end; Jimmy Williams, defensive end.

1982—Steve Damkroger, LB: Tony Felici, DE: Turner Gill, QB: Mike Mandelko, OG: Dave Rimington, C: Randy Theiss, OT: Jamie Williams, TE.



CHEVROLET—NCAA SCHOLARSHIPS

The University of Nebraska Foundation has received \$1,000 scholarships, (and \$5,000 in 1972 when Johnny Rodgers was named Player of the Year) in the name of each of the following Cornhusker players, from Chevrolet, which sponsors the NCAA football telecasts. The scholarship money is awarded to needy NU students and in seven years, Chevrolet has contributed \$34,000 in scholarship money to Nebraska students, the record among all schools,

1971

Jeff Kinney—Offensive (Colorado); Rich Glover—Defensive (Colorado). Jerry Tagge—Offensive (Oklahoma); Rich Glover—Defensive (Oklahoma).

1972

Dave Humm—Offensive (Army); Rich Glover—Defensive (Army).
Johnny Rodgers—Offensive (Colorado); Jim Branch—Defensive (Colorado).
Johnny Rodgers—Chevrolet Player of the Year.

1973

Steve Runty-Offensive (UCLA); John Dutton-Defensive (UCLA).

1974

David Humm—Offensive (Colorado); Thomas Ruud—Defensive (Colorado).

1975

Vince Ferragamo—Offensive (Missouri); Dave Butterfield—Defensive (Missouri).

1976

Mike Fultz—Defensive (Missouri); Clete Pillen—Defensive (Oklahoma).

1977

Rick Berns—Offensive (Alabama); Jim Pillen—Defensive (Alabama).
Tom Sorley—Offensive (Oklahoma State); Lee Kunz—Defensive (Oklahoma State).

1978

George Andrews—Defensive (Alabama).

I.M. Hipp—Offensive (Indiana); Rick Berns—Offensive (Oklahoma); Jim Pillen—Defensive (Oklahoma).

1979

Tim Hager—Offensive (Penn State); Andy Means—Defensive (Oklahoma).

1980

Jarvis Redwine (Penn State), (Oklahoma).

1981

Todd Brown (Missouri); Mike Rozier (Oklahoma State).

1982

Turner Gill (Penn State); Mike Rozier (Missouri); Doug Wilkening (Oklahoma).

GILL AWARDED 1982 HINKY DINKY TROPHY

Turner Gill was awarded the Hinky Dinky Husker Trophy last December. The grocery chain's customers voted him the Most Popular Cornhusker Player for the 1982 season.

A \$1,600 scholarship in Gill's name was presented to the Nebraska School of

Previous winners of the award were Tony Davis, 1975 fullback, Vince Ferragamo, 1976 quarterback, I. M. Hipp, 1977 I-back, Rick Berns, 1978 I-back, Jarvis Redwine, 1979-80 I-back, and Roger Craig, 1981, I-back.

McWHIRTER WINS NOVAK TROPHY

Linebacker Steve McWhirter was voted the 1982 winner of the Tom Novak Trophy presented annually by Roberts Dairy of Omaha.

The trophy, established by J. Gordon Roberts in 1950, is presented to the Husker senior who "best exemplifies courage and determination despite all odds in the manner of Nebraska All-America center Tom Novak." Sportswriters and broadcasters who cover all Nebraska games vote on the award.

Winners of the Tom Novak Trophy:

1950—Charles Toggood (Tackle) 1951—Frank Simon (End) 1952—Ed Husmann (Tackle) 1953—Ted Connor (Tackle) 1953—Ted Connor (Tackle) 1955—Rex Fischer (Guard) 1955—Rex Fischer (Halfback) 1956—La Verne Torczon (Guard) 1957—Jerry Brown (Fullback) 1958—Dick McCashland (Fullback)

1958—Dick McCashland (Fullback) 1959—Harry Tolly (Quarterback) 1960—Pat Fischer (Quarterback)

1961—Don Purcell (End) 1962—Dwain Carlson (Guard) 1963—Dennis Claridge (Quarterback)

1964—Lyle Sittler (Center) 1965—Tony Jeter (End)

1966—Larry Wachholtz (Defensive Back)

1967-Wayne Meylan (Middle Guard)

1968—Ernie Sigler (Quarterback) 1969—Al Larson (Defensive Back)

1970—Joe Orduna (Halfback) 1971—Jeff Kenney (Halfback)

1972—Rich Glover (Middle Guard) 1973—John Bell (Middle Guard)

1974—Tom Ruud (Linebacker) 1975—Tony Davis (Fullback)

1976—Clete Pillen (Linebacker) 1977—Monte Anthony (Fullback) 1978—Rick Berns (I-Back)

1976—Rick Berns (I-Back) 1979—Tim Wurth (Running Back) 1980—Jeff Quinn (Quarterback)

1981—Mark Mauer (Quarterback) 1982—Steve McWhirter (Linebacker)

DAVE RIMINGTON GIVEN CHAMBERLIN TROPHY

Center Dave Rimington of Omaha was the recipient of the 16th annual Guy Chamberlin Trophy, presented last winter at the Huskers' awards banquet.

The award, inaugurated in 1967 in memory of the former great Nebraska All American football player who went to both the college and pro halls of fame, is presented to the senior player who has shown by the play and contributions to the betterment of the University of Nebraska football squad that he has the qualities and dedication of Guy Chamberlin to the great Cornhusker tradition.

Lincoln Radio Station KFOR donated the permanent trophy and each recipient will receive a replica through funds contributed by the Chamberlin family and the Champ's many friends following his death in 1967. The Chamberlin Memorial Fund is administered by the University of Nebraska Foundation.

Past winners of the Chamberlin trophy: Marv Mueller, 1967; Ernie Sigler, 1968; Dana Stephenson, 1969; Guy Ingles, 1970; Jeff Kinney, 1971; Rich Glover, 1972; Maury Damkroger, 1973; Ritch Bahe, 1974; Bob Martin, 1975; Clete Pillen, 1974; Ed Burns, 1977; Rick Berns, 1978; Tim Smith, 1979; Jarvis Redwine, 1980; and Anthony Steels, 1981.

Members of the board of election are: Press—Wally Provost, sports columnist of the World-Herald; Radio—Lyell Bremser, play-by-play announcer for KFAB Radio in Omaha and the Nebraska Radio Network; Television—Dave Webber, sports director of WOWT in Omaha; Alumni N Club President—Don Strasheim; Athletic Department—Don Bryant, Sports Information Director and Assistant Athletic Director.

ANNUAL OPTIMIST AWARD WINNERS

Mike Mandelko, Roger Craig, Jeff Merrell and Allen Lyday were presented with the 11th annual Optimist Awards last January at the annual Husker football ban-

quet.

Since 1972, the Optimists have presented the awards to Nebraska's top offensive and defensive linemen and backs. The first two years of the awards, the presentations were made at the awards banquet, then from 1974-80 at halftime of the Spring Game, before going back to the banquet in 1981.

OPTIMIST AWARD WINNERS

1972

Offensive Line—Jerry List Offensive Back—Johnny Rodgers Defensive Back—Bill Janssen Defensive Back—Joe Blahak

1973

Offensive Line—Daryl White Offensive Back—Maury Damkroger Defensive Line—John Bell Defensive Back—Randy Borg

1974

Offensive Line—Mark Doak Offensive Back—Ritch Bahe Defensive Line—Tom Pate Defensive Back—George Kros

1975

Offensive Line—Rik Bonness Offensive Back—Tony Davis Defensive Line—Bob Martin Defensive Back—Wonder Monds

1976

Offensive Line—Dan Schmidt Offensive Back—Vince Ferragamo Defensive Line—Mike Fultz Defensive Back—Dave Butterfield

1977

Offensive Line—Ken Spaeth Offensive Back—Curtis Craig Defensive Line—Tony Samuel Defensive Back—Ted Harvey

1978

Offensive Line—Barney Cotton Offensive Back—Rick Berns Defensive Line—George Andrews Defensive Back—Jim Pillen

1979

Offensive Line—Junior Miller Offensive Back—Tim Hager Defensive Line—Kerry Weinmaster Defensive Back—Mark LeRoy

1980

Offensive Line—Randy Schleusener Offensive Back—Andra Franklin Defensive Line—Derrie Nelson Defensive Back—Russel Gary

1981

Offensive Line—Dan Hurley Offensive Back—Phil Bates Defensive Line—Jimmy Williams Defensive Back—Jeff Krejci

1982

Offensive Line—Mike Mandelko Offensive Back—Roger Craig Defensive Line—Jeff Merrell Defensive Back—Jeff Krejci

HUSKER POST-SEASON GAME PARTICIPANTS

SHRINE EAST-WEST

- 1925-Harold Hutchison, center.
- 1926-Lonnie Stiner, tackle.
- 1927-Glenn Presnell, halfback: Roy Randels, tackle.
- 1928-Dan McMullen, guard: Blue Howell, halfback.
- 1929-Clair Sloan, back: Ray Richards, tackle.
- 1930-Marion Broadstone, tackle; Elmer Greenberg, guard.
- 1931-Charles Justice, guard; George Koster, guard.
- 1932-Lawrence Ely, center: Steve Hokuf, end
- 1933-Gail O'Brien, tackle; George Sauer, fullback.
- 1934-Frank Meier, center.
- 1935-Jerry La Noue, halfback; Bernard Scherer, end.
- 1936-Lloyd Cardwell, halfback; Sam Francis, fullback; Les McDonald, end.
- 1937-Elmer Dohrmann, end; Fred Shirey, tackle.
- 1938-Charles Brock, center.
- 1939-Sam Schwartzkopf, tackle.
- 1941-George Abel, guard; Vike Francis, fullback.
- 1944-Bob DeFruiter, halfback.
- 1949-Tom Novak, center.
- 1950-Fran Nagle, quarterback; Charles Toogood, tackle,
- 1951-Frank Simon, end.
- 1952-Ed Husmann, tackle; Bob Reynolds, halfback,
- 1953-Ted Connor, tackle.
- 1955-Rex Fischer, fullback.
- 1962-Bill Thornton, fullback.
- 1968-Dick Davis, fullback; Joe Armstrong, guard (Head Coach: Bob Devaney).
- 1977-Tom Davis, center; Stan Waldemore, offensive tackle.
- 1978-Barney Cotton, guard.
- 1979-Tim Smith, split end-punter.
- 1980-Russell Gary, safety.
- 1981-Rodney Lewis, cornerback; Ric Lindquist, cornerback; Sammy Sims, safety.
- 1982-Steve Damkroger, linebacker; Randy Theiss, offensive tackle; Toby Williams, defensive tackle.

COLLEGE ALL-STAR

- 1934-George Sauer, fullback; Bernie Masterson, quarterback.
- 1937-Sam Francis, fullback; Lloyd Cardwell, halfback.
- 1938-Fred Shirey, tackle.
- 1939-Charles Brock, center.
- 1940-Bob Seeman, end.
- 1941-Herman Rohrig, halfback: Ray Prochaska, end; Warren Alfson, guard.
- 1942-Clarence Herndon, tackle; George Abel, guard.
- 1944-Ted Kenfield, fullback
- 1950-Tom Novak, center.
- 1951-Fran Nagle, quarterback.
- 1963-Bill Thornton, fullback.
- 1964-Lloyd Voss, tackle: Dennis Claridge, quarterback,
- 1966-Walt Barnes, tackle.
- 1967-Carel Stith, tackle.
- 1968-Wayne Meylan, middle guard.
- 1971-Bob Newton, offensive tackle.
- 1972—Jeff Kinney, halfback; Van Brownson, quarterback; Jerry Tagge, quarterback; Larry Jacobson, defensive tackle; Bob Devaney, head coach; Assistant coaches; Mike Corgan, Cletus Fischer, Carl Selmer, Tom Osborne, Monte Kiffin, John Melton, Warren Powers.
- 1973-Bill Olds, fullback; Joe Blahak, defensive back; Rich Glover, middle guard.
- 1975-Tom Ruud, linebacker; Bob Nelson, linebacker; Tom Alward, offensive guard.

BLUE-GRAY

- 1948-Fred Lorenz, guard.
- 1960-Ron McDole, tackle.
- 1962-Dennis Stuewe, halfback; Warren Powers, lullback; Dwain Carlson, guard.
- 1965-Kent McCloughan, halfback.
- 1968-Barry Alvarez, linebacker; Jim McCord. defensive tackle; Wayne Meylan, middle guard.

1969-Bob Liggett, defensive tackle.

1977-Rene Anderson, defensive back.

HULA BOWL

1965-Kent McCloughan, halfback.

1966-Walt Barnes, tackle; Freeman White, end.

1967-LaVerne Allers, guard.

1968-Wayne Meylan, middle guard: Ben Gregory, halfback.

1969-Joe Armstrong, guard.

1970-Glenn Patterson, center; Mike Wynn, defensive end.

1971-Jerry Murtaugh, linebacker: Joe Orduna, halfback.

1972-Dick Rupert, guard; Jerry Tagge, quarterback; Jeff Kinney, halfback; Bob Devaney, head coach,

1973-Johnny Rodgers, halfback; Bill Olds, fullback.

1974-Steve Manstedt, defensive end.

1975-Tony Davis, fullback; Bob Martin, defensive end.

1976-Vince Ferragamo, quarterback; Dave Butterfield, defensive back.

1977-Tom Davis, center.

1978—Kelvin Clark, offensive tackle; Rick Berns, I-Back; George Andrews, defensive end.

1979-Junior Miller, tight end; I.M. Hipp, I-Back.

1980-Jarvis Redwine, I-Back; Derrie Nelson, defensive end.

1981-Dan Hurley, offensive tackle; Jimmy Williams, defensive end.

1982-Roger Craig, I-back; Dave Rimington, center; Jamie Williams, tight end.

SENIOR BOWL

1953-Joe Bordogna, quarterback: Jerry Minnick, tackle.

1954-Don Glantz, tackle.

1961-Mick Tinglehoff, center.

1963-Lloyd Voss, tackle: John Kirby, guard.

1964-Larry Kramer, tackle; Bob Hohn, halfback.

1965-Tony Jeter, end; Walt Barnes, tackle.

1966—Pete Tatman, fullback; Harry Wilson, halfback: Larry Wachholtz. defensive back: Carel Stifh. defensive tackle.

1967-Barry Alvarez, linebacker: Jim McCord, defensive tackle.

1969-Dana Stephenson, defensive back; Ken Geddes, linebacker; Jim McFarland, light end.

1971-Dave Walline, defensive tackle; Bob Newton, offensive tackle.

1972-Larry Jacobson, defensive tackle.

1973-Willie Harper, defensive end; Doug Dumler, center.

1974—Daryl White, offensive tackle; John Dutton, defensive tackle; Rich Sanger, kicker.

1975—Tom Rudd, linebacker: Bob Nelson, linebacker: Dave Humm, quarterback: Rik Bonness, center; Wonder Monds, defensive back.

1976—Bob Lingenfelter, offensive tackle; Mike Fultz, defensive tackle.

1977-Greg Jorgensen, offensive guard; Ken Spaeth, tight end; Stan Waldemore, offensive tackle.

1979-Kelly Saalfeld, center; Bill Barnett, defensive tackle; Rod Horn, defensive tackle.

1980-Russell Gary, safety.

1982-Allen Lyday, cornerback; Dave Rimington, center.

SHRINE NORTH-SOUTH

1950—Don Strasheim, guard.

1953-John Bordogna, back.

1960-Pat Fischer, quarterback.

1969-Al Larson.

ALL-AMERICAN BOWL

1962-Mick Tinglehoff, center.

1969—Dana Stephenson, defensive halfback; Sherwin Jarmon, defensive end; Jim McFarland, tight end.

1971—Guy Ingles, split end: Paul Rogers, kicker; Dan Schneiss, fullback.

1972-Van Brownson, quarterback; Keith Wortman, guard; Carl Johnson, tackle.

1973—Rich Glover, middle guard; Bill Janssen, defensive tackle: Joe Blahak, defensive back: Jerry List, tight end; Gary Dixon, halfback; Monte Johnson, defensive tackle.

1974—Bob Thornton, defensive back; Zaven Yaralian, defensive back; John Bell, middle guard.

COACHES' ALL-AMERICA GAME

1961-Roland McDole, tackle.

1963-Dwain Carlson, guard; Bill Thornton, fullback.

1964—Dennis Claridge, quarterback; Lloyd Voss, tackle; Bob Brown, guard.

1965-Larry Kramer, tackle; Lyle Sittler, center.

POST SEASON PLAYERS

Continued

1966-Freeman White, end; Tony Jeter, end; Walt Barnes, tackle.

1967-Kelly Petersen, center; Larry Wachholtz, defensive back; Harry Wilson, halfback.

1968-Wayne Meylan, middle guard.

1970-Bob Liggett, defensive tackle; Jim McFarland, tight end; Ken Geddes, linebacker.

1971—Jerry Murtaugh, linebacker: Joe Orduna, halfback; Bob Newton, offensive tackle; Dan Schneiss, full-back.

1972—Jeff Kinney, halfback; Jerry Tagge, quarterback: Larry Jacobson, defensive tackle.

1975-Dave Humm, quarterback; Marvin Crenshaw, offensive tackle,

CHALLENGE BOWL

1962-Tyrone Robertson, tackle; Gary Toogood, guard; Dwain Carlson, guard; Bill Thornton, fullback.

TAPAN BOWL

1975-Tony Davis, fullback: Bob Martin, defensive end.

1976-Vince Ferragamo, quarterback; Dave Butterfield, defensive back.

1977-Tom Davis, center.

1978-Rick Berns, I-Back; George Andrews, defensive end.

1979-Tim Smith, split end; Junior Miller, tight end; LM. Hipp, I-Back.

1980-Jarvis Redwine, I-Back; Derrie Nelson, defensive end.

1981-Dan Hurley, offensive tackle: Jimmy Williams, defensive end.

1982-Roger Craig, I-back; Randy Theiss, offensive tackle; Jamie Williams, tight end.

OLYMPIA GOLD BOWL

1981-Rodney Lewis, cornerback; Sammy Sims, saftey; Henry Waechter, defensive end.

CANADIAN-AMERICAN BOWL

1978-Jim Pillen, monster

CHALLENGE BOWL (Seattle Wash.)

1978—Tom Sorley, quarterback; Jim Pillen, monster; Kelvin Clark, offensive tackle: Barney Cotton, guard; Billy Todd, kicker; Bruce Dunning, linebacker.



ED WEIR NAMED TO ALL-TIME ALL AMERICA CENTENNIAL TEAM

Nebraska's two-time All-American from the glory days of the 1920s, Ed Weir, in 1969 was named to the All-Time All-America team, selected in conjunction with the College Football Centennial in 1969.

The modern era (1941 to the present) and the early-era (1906-1940) teams were selected by veteran sportswriters from across the nation.

Weir, a Hall of Fame member, was named to a tackle spot on the early-era team, along with such college greats as Don Hutson of Alabama, Bronko Nagurski of Minnesota, Benny Friedman of Michigan, Sammy Baugh of TCU, Red Grange of Illinois, Ernie Nevers of Stanford, Chris Cagle of Army and Tom Harmon of Michigan.

Nebraska's new track stadium was named in Weir's honor in 1974 and in 1980 he was inducted into the Drake Relays Hall of Fame.

NEBRASKA FOOTBALL CAPTAINS

	ALLI			100	Thirt		LAL I.	T T T T	10	
1890—Eb					1941-		16	"		
1891—Jai	mes H. J	ohnsto	n**		1942 -			"		
1892—Jai	mes H. J	ohnsto	n		1943-		·u	"		
1893—Ik	e E. Pac	В			1944-		"	11		
1894—Ge	eorge H.	Dern			1945-		"	0.		
1895-W	ilmer W	. Wilso	on		1946-	"	W.	"		
1896-OI	rley B. T	horpe			1947-	. "	: in:	11		
1897-Ge					1948-	11.	"	-11		
1898-W	illiam C	. Melfo	ord		1949-		-H:	11		
1899-Cl	narles E.	Willia	ms		1950-	-Charley	Toogo	od, I	Bill Mueller,	
1900-Fr							Mullen,			
1901-Jo					1951-				Mullen	
1902—Jo					1952-					
1903—Jo			r			Ed Hus			Brusee	
1904-M					1953-	Bill Sch		Bure.	0.237.0	
1905—Cl						Jerry M				
1906—Jo						-Appoin		h Gan	ne	
					1955-		"	"	10	
1907—John H. Weller 1908—J. B. Harvey					1956-		"	"		
1909—O. A. Beltzer					1957—		**	n		
1910—LeRoy Temple							oo Dick	McC	achland	
1911—Slyvester V. Shonka				1958—Mike Lee, Dick McCashland 1959—Appointed Each Game						
1911—Styvester V. Shonka 1912—Ernest Frank				1960—Roland McDole, Pat Fischer,						
				Don Fricke						
	1913—Leonard Purdy 1914—Vic Halligan				1061			ick T	inglehoff.	
1915—Di			rel		1901-	Pat Cla		ICK I	mgrenou.	
1916—Ti			Iu		1962—Bob Thornton, Dwain Carlson					
1917—Ed		ney			1963—Dennis Claridge, John Kirby					
1917—Et	a	blin			1964—Lyle Sittler, Bobby Hahn					
1910—El					1965—Frank Solich, Mike Kennedy					
					1966—Bob Churchich,					
1920—Bi			72.		1900-					
1921—Cl			nson		4005	Larry V			C.off.	
1922—Cl		1000000				-Ben Gr				
1923—V		vellen			1968-	-Tom Pe	enney, J	ım Ha	wkins	
1924—Ec									ephenson	
1925—E									Murtaugh	
1926—Lo						-Jerry Ta				
1927—Jo				** .		-Doug D				
1928—E			-Elme	r Holm		-Daryl V				
1929—G						-David I				
1930—A	ppointe	d Each	Game			-Terry L				
1931—		"							ete Pillen	
1932—		<i>n</i>							Carpenter	
1933—	"	11	0						Andrews	
1934—	10-	- 24	9			-Tim Sn				
1935—	.0	**			1980-	-Randy	Schlue	sener	Derrie Nel-	
1936-		11	"			son				
1937—	n	0	0						Williams	
1938-	-96	- 11	Je.		1982-	-Dave R	limingto	on, St	eve Damkro-	
1939—	n.	- 24	.fr			ger				
1940-	W.	. 11	0					ed and	became manager.	
				**Replaced	Mockett af	ter first ga	me.			

SIX PLAYERS, ONE COACH SELECTED FOR NEBRASKA FOOTBALL HALL OF FAME

Six players and one coach will be inducted into the Nebraska Football Hall of Fame in a halftime presentation at the Nebraska-Syracuse football game at Memorial Stadium, Oct. 1.

The six players include five former Huskers—Paul Amen, Willie Harper, Bob Mehring, Dave Rimington and Herm Rohrig—and Jack Peterson, a standout at the University of Omaha in the early 1960's. The coach is the late Al Wheeler of Peru State.

Amen and Mehring, teammates from 1935-37, were tabbed from players in the pre-1940 era. Amen earned eight letters in three sports at NU, playing football for D.X. Bible and Biff Jones. Mehring was an All-Big Six guard for the 1937 Huskers. Herman Rohrig, the selection from the 1940-62 era, was a standout back for Biff Jones from 1938-40 and capped his career by throwing a 33-yard touchdown pass to Allen Zikmund (a 1977 NHOF selection as a coach) in the 1941 Rose Bowl. The Husker selections from the post-1962 period were Harper, a consensus All-America defensive end in 1971 and 1972, and Rimington, a two-time All-American who won the Outland Trophy in 1981 and 1982, the Lombardi Trophy in 1982, and was recently named the best center in the history of college football by The Sporting News.

Peterson, an Omaha North grad, was 6-5, 270-pound NAIA All-America tackle for Omaha U. in 1963, and was also named to Little All-America teams by both the Associated Press and United Press International.

Wheeler was an outstanding coach for Peru State from 1938-63, a period that saw the Bobcats compile a 133-51-12 record and win seven Nebraska College Conference titles. In seven years as the school's basketball coach, he took his teams to the NAIA national tournament five times.

1983 NEBRASKA NHOF INDUCTEES

PHOTO NOT AVAILABLE

Al Wheeler

(1963)-1983+



Paul Amen (1937)—1983†



Willie Harper (1972)—1983†



Bob Mehring (1937)—1983†



Jack Peterson (1963)—1983†



Dave Rimington (1982)—1983†



Herm Rohrig (1940)-1983†

Nebraska Football Hall of Fame

HUSKER PLAYERS



Ed Weir (1925)*-1971†



George Sauer (1933)*-1972†



Guy Chamberlin (1915)*-1971†



Bobby Reynolds (1952)-1972†



Roy Lyman (1922)-1972†



Tom Novak (1949)-1972†



Lloyd Cardwell (1936)-1972†



Charles Brock (1938)-1972†



Dave Noble (1924)-1972+



Sam Francis (1936)-1972†



Vic Halligan (1914)-1973†



Glen Presnell (1927)–1973†



Johnny Rodgers (1972)-1973+



Rich Glover (1972)-1973†



Pat Fischer (1960)-1974†



Dr. George Flippin (1894)-1974†

(Note: Final Year in Parenthesis.) (†Indicates Year Inducted. *Denotes National Hall of Fame Membership.)

Continued next page

HALL OF FAME (CONT.) HUSKER PLAYERS



Clarence Swanson (1922)*-1974†



Warren Alfson (1940)-1975+



Johnny Bender (1904)-1975†



Verne Lewellen (1923)-1975†



Dennis Claridge (1963)-1976†



Fred Shirey (1937)-1976+



Bob Brown (1963)–1977†



Bernie Masterson (1933)-1977†



Sylvester V. Shonka (1922;—1978†



Edward E. 'Blue' Howell (1928)—1978†



Jerry Tagge (1971)—1978†



Cletus Fischer (1948)-1979†



Wayne Meylan (1967)-1979†



Larry Jacobson (1971)-1979†



Dan McMullen (1929)-1979†



Elmer Greenburg (1930)-1979†

HALL OF FAME (Cont.) HUSKER PLAYERS (Cont.)



Elmer Dohrmann (1937)-1980†



Forest Behm (1940)-1980+



Steve Hokuf (1932)-1980†



Mick Tinglehoff (1961)-1980†



Ed Schwartzkopf (1940)-1981†



Jeff Kinney (1971)-1981+



John Dutton (1973)-1981+



Rik Bonness (1975)-1981+



Jerry Minnick (1953)-1981+



Roy "Cowboy" Petsch



Carl Samuelson (1947)-1982†



Larry Wachholtz (1966)-1982†



Freeman White (1965)-1982+



Ted James (1928)-1982†

HALL OF FAME (Cont.) STATE COLLEGE PLAYERS



Oscar Wiberg Nebraska Wesleyan (1926)–1973†



Virgil Lindahl Wayne State (1940)–1973†



Bill Englehardt Omaha U. (1956)-1974†



Randy Rasmussen Kearney State (1967)-1974†



Johnny Knolla Creighton (1940)–1975*



Cliff Squires Nebraska Wesleyan (1949)–1976*



Joe Arenas Omaha U. 1977*



Marlin Briscoe Omaha U. (1967)-1978*



Arthur Stevenson Hastings (1937)-1979†



Burt Mattheis Wayne State (1965)-1980+



Rudy Rotella Omaha U. (1955)-1981*



Phil Wise Nebraska-Omaha (1970)-1982†

COACHES



Bob Devaney Nebraska (1972)-1971†



D. X. Bible* Nebraska (1936)–1971† 222



L. McC. Jones* Nebraska (1941)–1971†

HALL OF FAME (Cont.) COACHES



E. N. Robinson* Nebraska (1897)-1971†



Fielding Yost* Nebraska (1898)–1971†



Fred Dawson Nebraska (1924)–1973†



Allen H. Zikmund Kearney State (1971)-1977+



Al Caniglia Omaha U. (1974)-1979+



Al Papik Doane (1970)–1980†



Tom McLaughlin Hastings (1963)-1982+

NEBRASKA HALL OF FAME CHAPTER IS ROLLING IN HIGH GEAR

The Nebraska Football Hall of Fame Chapter, which is affiliated with the National Football Foundation and Hall of Fame, is one of the most active in the nation.

Officers of the Nebraska Football Hall of Fame are H. W. Monsky of Omaha, president; Dean G. Kratz of Omaha, vice president; Bob Billings, treasurer; Don Bryant of Lincoln, secretary; Richard Huber of Grand Island and Irving Veitzer of Omaha, membership chairmen; Don Summerside, historian; and Jack Payne, public relations.

NEBRASKA HALL OF FAME

Players

Name	Years of Play	School	Year Installed
Ed Weir*	1923-1925	Nebraska	1971
George Sauer*	1931-1933	Nebraska	1971
Guy Chamberlin*†	1913-1915	Nebraska	1971
Bobby Reynolds	1950-1952	Nebraska	1972
Roy (Link) Lyman†	1919-1922	Nebraska	1972
Tom Novak	1946-1949	Nebraska	1972
Lloyd Cardwell	1934-1936	Nebraska	1972
Charlie Brock	1936-1938	Nebraska	1972
Dave Noble	1922-1924	Nebraska	1972
Sam Francis	1934-1936	Nebraska	1972
Virgil (Joe) Lindahl	1937-1940	Wayne State	1973
Oscar Wiberg		Neb. Wesleyan	
	1923-1926		1973
Vic Halligan	1912-1914	Nebraska	1973
Glenn Presnell	1925-1927	Nebraska	1973
Johnny Rodgers	1970-1972	Nebraska	1973
Rich Glover	1970-1972	Nebraska	1973
Dr. George Flippin	1891-1894	Nebraska	1974
Lawrence Ely	1930-1932	Nebruska	1974
Pat Rischer	1958-1960	Nebraska	1974
Randy Rasmussen	1964-1967	Kearney State	1974
Bill Engelhardt	1953-1956	Omaha U.	1974
Clarence Swanson*	1919-1922	Nebraska	1974
Johnny Bender	1900-1904	Nebraska	1975
Verne Lewellen	1921-1923	Nebraska	1975
Warren Alfson	1938-1940	Nebraska	1975
Johnny Knolla	1938-1940	Creighton	1975
Dennis Claridge	1961-1963	Nebraska	1976
Fred Shirey	1935-1937	Nebraska	1976
Cliff Squires	1946-1949	Neb. Weslevan	1976
Bernie Masterson	1931-1933	Nebraska	1977
Bob Brown	1961-1963	Nebraska	1977
Joe Arenas	1947-1950	Omaba U.	1977
Slyvester V. Shonka	1909-1911	Nebraska	1978
Edward E. 'Blue' Howell	1926-1928	Nebraska	1978
Jerry Tagge	1969-1971	Nebraska	1978
Marlin Briscoe	1963-1967	Omaha U.	1978
Arthur Stevenson	1935-1937	Hastings	1979
Cletus Fischer	1945-1948	Nebraska	1979
Wayne Meylan	1965-1967	Nebraska	1979
Larry Jacobson	1969-1971	Nebraska	1979
Elmer Greenberg		Nebraska	
Daniel McMullen	1927-1930		1979
Elmer Dohrmann	1925-1928	Nebraska	1979
Forrest Behm	1934-37	Nebraska	1980
	1937-40	Nebraska	1980
Steve Hokuf	1929-32	Nebraska	1980
Mick Tinglehoff	1951-54	Nebraska	1980
Burt Mattheis	1962-65	Wayne State	1980
Ed Schwartzkopi	1937-40	Nebraska	1981
Jerry Minnick	1950-53	Nebraska	1981
Rudy Rotella	1952-55	Omaha U.	1981
Jeff Kinney	1969-71	Nebraska	1981
John Dutton	1970-73	Nebraska	1981
Rik Bonness	1972-75	Nebraska	1981
Roy "Cowboy" Petsch	1938-40	Nebraska	1982
Carl Samuelson	1945-47	Nebraska	1982
Larry Wachholtz	1964-66	Nebraska	1982
Freeman White	1963-65	Nebraska	1982
Phil Wise	1968-70	Nebraska-Omaha	1982
	Coaches		
Fielding Yost	and the state of t	Making	47584
Dana X. Bible*	1898	Nebraska	1971
L. McC. (Biff) Jones*	1929-1936 1937-1941	Nebraska	1971
re mry (pm) limes	1937-1941	Nebraska	1971

E. N. Robinson*	1896-1897	Nebraska	1971
Fred Dawson	1921-1924	Nebraska	1971
Bob Devaney*	1962-1972	Nebraska	1971
Allen H. Zikmund	1955-1971	Kearney State	1977
Al Caniglia	1960-1974	UNO	1979
Al Papik	1955-70	Doane	1980
Tom McLaughlin	1949-63	Hastings	1982

CLARENCE E. SWANSON MEMORIAL AWARD

Dr. Norman Carlson	Lincoln	1972
Phil Gerelick	Omaha	1973
Otto Baumann	San Gabriel, Calif.	1974
Herman Dinklage	Wisner	1975
Irv Veitzer	Omaha	1976
York A. Hinmam, Jr.	North Platte	1977
Emmett J. Junge	Lincoln	1978
Wally Provost	Omaha	1979
Lyell Bremser	Omaha	1980
M. G. (Mutt) Volz	Lincoln	1981
Jim Beltzer	Grand Island	1982

VEDBACKA HALL OF FAME CCHOLADCHID

NEBRASKA H	TALL OF PAME SCHOLARSHIP	
Mike Beran-NU	Ord	1973
Jeff Hill—NU	LaGrange, III.	1974
Mike O'Holleran-NU	Sidney	1974
Dan Anderson—NU	Fremont	1975
Marvin Beck-UNO	Omaha	1975
Mike Covle—NU	Omaha	1976
John Thomsen—UNO	Omaha	1976
Carl Anderson III—UNO	Omaha	1977
Duane Fritz-Chadron State	Chadron	1977
Ted Harvey—NU	Lexington	1978
Steve Bates-Kearney State	Kearney	1978
Iim Pillen—NU	Monroe	1979
leff Finn—NU	Grand Island	1981
Mark Christensen—Doan	Crete	1981
Ric Lindquist—NU	Plattsmouth	1982

NEBRASKA HALL OF FAME SPECIAL MERIT AWARD

Lloyd Grimm	Omaha	1974
Gregg McBride	Omaha	1975
Frederick Ware	Omaha	1975
*Charles S. 'Cy' Sherman	Lincoln	1975
lim Ross	Lincoln	1976
Ralph Beechner	Lincoln	1976
Maurice 'Skip' Palrang	Omaha	1976
Floyd Bottorff	Lincoln	1977
Paul Schneider	Lincoln	1978
Ursula Walsh	Lincoln	1979
John K. Selleck	Lincoln	1980
Charles Washington	Omaha	1980
Burton Newton	Lincoln	1981
Helen Ruth Wagner	Lincoln	1982

^{*}Presented posthumously.



^{*}Also member of the Pro Football Hall of Fame.

*Also members of the National Football Hall of Fame

NFL Draft RIMINGTON BECOMES HUSKERS' SIXTEENTH FIRST-ROUND SELECTION: SIX OTHERS SELECTED IN '83 DRAFT.

All-America center Dave Rimington, a two-time winner of the Outland Award and the 1982 Lombardi Trophy winner, became the 16th University of Nebraska player to be selected in the first round of the National Football League draft when

he was tabbed by Cincinnati Bengals last April.

Six other 1982 Huskers went in the draft, including running back Roger Craig, to San Francisco in the second round (he was the 49ers' first pick), and tight end Jamie Williams, to the New York Giants in the third. Detroit picked split end Todd Brown in the sixth round, but he chose to sign with Montreal of the Canadian Football League. Three other Huskers went in the 10th round—nose tackle Jeff Merrell to the 49ers, defensive end Toby Williams to the New England Patriots and quarterback Bruce Mathison to the San Diego Chargers.

Earlier, Brad Johnson. Rimington's alternate at center, had signed with the

Boston Breakers of the fledgling United States Football League.

Three 1982 Huskers signed free-agent contracts with NFL teams following the draft—tight end Mitch Krenk with the Seattle Seahawks, defensive back Allen Lyday with the Kansas City Chiefs and defensive back Kris Van Norman with the Atlanta Falcons.

Huskers Taken In The 1983 NFL Draft

Player	Pos.	Round	Team
Dave Rimington	C	1	Cincinnati Bengals
Roger Craig	RB	2	San Francisco 49ers
Jamie Williams	TE	3	New York Giants
Todd Brown	WR	6	Detroit Lions
Jeff Merrell	NT	10	San Francisco 49ers
Toby Williams	DE	10	New England Patriots
Bruce Mathison	QB	10	San Diego Chargers

NEBRASKA FIRST-ROUND DRAFTEES

(NATIONAL FOOTBALL LEAGUE)

Year	Player	Position	Team
1937	Lloyd Cardwell	Halfback	Detroit Lions
1937	Sam Francis	Fullback	Philadelphia Eagles
1937	Les McDonald	End	Chicago Bears
1964	Bob Brown	Guard	Philadelphia Eagles
1964	Lloyd Voss	Tackle	Green Bay Packers
1972	Jeff Kinney	Halfback	Kansas City Chiefs
1972	Jerry Tagge	Quarterback	Green Bay Packers
1972	Larry Jacobson	Tackle	New York Giants
1973	Johnny Rodgers	Halfback	San Diego Chargers
1974	John Dutton	Tackle	Baltimore Colts
1975	Tom Ruud	Linebacker	Buffalo Bills
1979	George Andrews	Linebacker	Los Angeles Rams
1979	Kelvin Clark	Tackle	Denver Broncos
1980	Junior Miller	Tight End	Atlanta Falcons
1982	Jimmy Williams	Linebacker	Detroit Lions
1983	Dave Rimington	Center	Cincinnati Bengals
		226	

NEBRASKA CORNHUSKERS IN PROFESSIONAL FOOTBALL—1982

NATIONAL FOOTBALL LEAGUE

AMERICAN FOOTBALL CONFERENCE

Baltimore—

Dave Humm

Buffalo—None

Cincinnati—None Cleveland—None

Denver—None

Houston-

Tim Smith

Kansas City—None

Miami— Bill Barnett Andra Franklin

New England—

None

New York (Jets) Stan Waldemore Los Angeles (Raid-

ers)-

Bob Nelson

Pittsburgh— Jeff Quinn

San Diego— None

Seattle-None

NATIONAL FOOTBALL CONFERENCE

Atlanta-

Junior Miller

Chicago-

Henry Waechter

Dallas-

John Dutton

Detroit-

Jimmy Williams

Green Bay-None

Los Angeles (Rams)— George Andrews Vince Ferragamo Minnesota— Jarvis Redwine

New Orleans— Russell Gary

Kelvin Clark Rodney Lewis

New York (Giants)— None

None

Philadelphia—None

St. Louis— None

San Francisco—

None

Tampa Bay—None

Washington-None

UNITED STATES FOOTBALL LEAGUE (1983)

Boston-

Tony Davis Dan Hurley Brad Johnson Oudious Lee Frank Lockett Ray Phillips Anthony Steels

RECENT DRAFTEES FROM NEBRASKA

Player	Round 1975	Team
Tom Ruud	1975	Destrole 1911
Bob Nelson	1 2	Buffalo Bills Buffalo Bills
John Starkebaum	4	2
Dave Humm	5	New Orleans Saints
Don Westbrook	6	Oakland Raiders
Mark Doak	6	Baltimore Colts
Tom Alward	6	Washington Redskins
Marvin Crenshaw	6	New York Jets
Ardell Johnson	11	Pittsburgh Steelers Washington Redskins
Ritch Bahe	14	St. Louis Cardinals
Dennis Pavelka	16	Washington Redskins
Stan Hegener	17	Pittsburgh Steelers
N. Y. C. S. W. C. S.	1976	Thornas Burgarata
Rik Bonness	3	Oakland Raiders
Tony Davis	4	Cincinnati Bengals
Wonder Monds	4	Pittsburgh Steelers
Bob Martin	6	New York lets
Jim Burrow	8	Green Bay Packers
Dean Gissler	11	Washington Redskins
John O'Leary	12	Chicago Bears
Brad Jenkins	13	Tampa Bay Buccaneers
John Lee	13	San Diego Chargers
Larry Mushinskie	14	Dallas Cowboys
Rich Costanzo	16	Dallas Cowboys
	1977	
Mike Fultz	2	New Orleans Saints
Vince Ferragamo	4	Los Angeles Rams
Ray Phillips	5	Cincinnati Bengals
Ron Pruitt	6	Buffalo Bills
Bob Lingenfelter	7	Cleveland Browns
Dave Butterfield	11	New York Jets
	1978	
Brett Moritz	2	Tampa Bay Buccaneers
Stan Waldemore	3	Atlanta Falcons
Dodie Donnell	4	New York Jets
Ken Spaeth	5	Buffalo Bills
Tom Davis	6	Oakland Raiders
Mark Dufresne	7	Pittsburgh Steelers
Monte Anthony	8	Baltimore Colts
Greg Jorgensen	10	New York Giants
	1979	
George Andrews	1	Los Angeles Rams
Kelvin Clark	1	Denver Broncos
Barney Cotton	3	Cincinnati Bengals
Rick Berns	-3	Tampa Bay Buccaneers
Steve Lindquist	6	Miami Dolphins

Lee Kunz	7	Chicago Bears
Frank Lockett	11	Green Bay Packers
Randy Poeschl	11	Cleveland Browns
	1980	
Junior Miller	1	Atlanta Falcons
Tim Smith	3	Houston Oilers
Rod Horn	3	Cincinnati Bengals
Bill Barnett	3	Miami Dolphins
I.M. Hipp	4	Atlanta Falcons
Dan Pensick	5	Kansas City Chiefs
John Havekost	7	Denver Broncos
Kelly Saalfeld	9	Green Bay Packers
Mark Goodspeed	9	Miami Dolphins
Kenny Brown	10	Minnesota Vikings
	1981	
Russell Gary	2	New Orleans Saints
Andra Franklin	2	Miami Dolphins
Jarvis Redwine	2	Minnesota Vikings
Derrie Nelson	4	Dallas Cowboys
John Noonan	9	Miami Dolphins
Randy Schleusener	9	Cleveland Browns
Joe Adams	12	St. Louis Cardinals
	1982	
Jimmy Williams	1	Detroit Lions
Rodney Lewis	3	New Orleans Saints
Henry Waechter	7	Chicago Bears
Phil Bates	7	Detroit Lions
Tom Carlstrom	12	New York Jets

NEBRASKA PLAYERS IN PRO FOOTBALL

Adduci, Nick-Washington Redskins 1954-55.

Alfson, Warren-Brooklyn Dodgers 1941.

Andrews, George-Los Angeles Rams, 1979-80-81-82.

Alward, Tom-Birmingham Vulcans, 1975; Tampa Bay Buccaneers, 1976.

Anthony, Monte-Baltimore Colts, 1978.

Ashburn, Cliff-New York Giants 1929; Chicago Bears 1930.

Barnes, Walt-Washington Redskins, 1966-67-68-69-70-71; Denver Broncos, 1973.

Barnett, Bill-Miami Dolphins, 1980-81-82.

Bassett, Henry—Kansas City Cowboys 1924.

Berns, Rick-Tampa Bay Buccaneers, 1979-80.

Berquist, Joy-Kansas City Cowboys 1924 & 26; Chicago Cardinals 1927.

Blahak, Joe—Houston Oilers, 1973: Minnesota Vikings, 1974-75; New England Patriots, 1976: Minnesota Vikings, 1977.

Bloodgood, Elbert—Kansas City Cowboys 1925-26; Cleveland Bulldogs 1927; New York Giants, 1928; Green Bay Packers, 1930.

Boll, Don-Washington Redskins 1953-54-55-56-57-58-59; New York Giants 1960.

Bonness, Rik-Oakland Raiders, 1976; Tampa Bay Buccaneers, 1977-78-79-80.

Bristow, George-Providence Steamrollers 1925.

Broadstone, Marion-New York Giants 1931.

Brock, Charles-Green Bay Packers 1939-40-41-42-43-44-45-46-47.

Brown, Bob—Philadelphia Eagles 1964-65-66-67-68; Los Angeles Rams, 1969-70, Oakland Raiders, 1971-72-73.

Burns, Ed-New Orleans Saints, 1978-79.

Burrow, Jimmy-Montreal Alouettes (CFL), 1977-78-79.

NEBRASKA PLAYERS IN PRO FOOTBALL.....

Continued

Byler, Joe-New York Giants 1946.

Callihan, Bill-Detroit Lions 1940-45.

Cardwell, Lloyd-Detroit Lions 1937-38-39-40-41-42-43.

Chamberlin, Guy—Decatur Staleys, 1920; Chicago Staleys, 1921; Canton Bulldogs, 1922-23; Cleveland Bulldogs, 1924; Frankford Yellowjackets, 1925-26; Chicago Cardinals, 1927.

Claridge, Dennis-Green Bay Packers 1964-65; Atlanta Falcons 1966.

Clark, Kelvin-Denver Broncos, 1979-80-81; New Orleans Saints, 1982.

Connor, Ted-Toronto, 1954; Hamilton, 1955.

Cotton, Barney-Cincinnati Bengals, 1979; St. Louis Cardinals, 1980-81.

Damkroger, Maury-New England Patriots, 1974-75.

Davis, Dick-Cleveland Browns, 1969; Denver Broncos, 1970.

Davis, Tom-Toronto (CFL) 1978-79; Ottawa Rough Riders, 1979.

Davis, Tony—Cincinnati Bengals, 1976-77-78; Tampa Bay Buccaneers, 1979-80-81; Boston Breakers (USFL), 1983.

DeFruiter, Bob-Washington Redskins 1945-47; Detroit Lions 1947; Los Angeles Rams 1948.

DeWitz, Herbert-Cleveland Bulldogs, 1927.

DeWitz, Rufus-Kansas City Cowboys, 1924-26.

Dixon, Gary-Southern California, 1975.

Doak, Mark-Birmingham Vulcans, 1975.

Doyle, Ted—Pittsburgh Pirates. 1938: Pittsburgh Steelers 1939-42, 1945: Philadelphia-Pittsburgh 1943: Chicago-Pitts. 1944.

Dumler, Doug-New England Patriots, 1973-74-75; Minnesota Vikings, 1976-77.

Dutton, John-Baltimore Colts, 1974-75-76-77-78; Dallas Cowboys, 1979-80-81-82.

Ferragamo, Vince-Los Angeles Rams, 1977-78-79-80-82; Montreal Alouettes (CFL), 1981.

Fischer, Cletus-New York Giants 1949-50.

Fischer, Pat—St. Louis Cardinals 1961-62-63-64-65-66-67; Washington Redskins, 1968-69-70-71-72-73-74-75-76-77.

Frahm, Harold—Staten Island Stapeltons, 1932; Philadelphia Eagles 1935; Boston Redskins, 1935; Brooklyn Tigers, 1936.

Francis, Sam-Chicago Bears 1937-38; Pittsburgh Steelers 1939; Brooklyn Dodgers 1939-40.

Franklin, Andra-Miami Dolphins 1981-82.

Fultz, Mike-New Orleans Saints, 1977-78-79-80; Baltimore 1981.

Gary, Russell-New Orleans 1981-82,

Geddes, Ken-Los Angeles Rams, 1971-75; Seattle Seahawks, 1976-77-78.

Glantz, Don—Edmonton Eskimos 1955. Glover, Rich—New York Giants, 1973; Shreveport (WFL), 1974; Philadelphia Eagles, 1975.

Goodspeed, Mark—St. Louis Cardinals, 1980. Gregory, Ben—Buffalo Bills, 1968-69.

Harper, Willie-San Francisco 49ers, 1973-74-75-76-77-78-79-80-81.

Hohn, Bobby-Pittsburgh Steelers, 1965-66-67-68-69.

Hokuf, Steve—Boston Redskins 1933-35.
 Hopp, Harry—Detroit Lions 1940-41-42-43; Miami Seahawks 1946; Buffalo Bisons 1946; Los Angeles Dons 1947.

Horn, Rod-Cincinnati Bengals, 1980-81.

Howell, John-Green Bay Packers 1938.

Humm, Dave—Oakland Raiders, 1975-76-77-78-79; Buffalo Bills, 1980; Baltimore Colts, 1982.

Hurley, Dan-Boston Breakers (USFL), 1983.

Husmann, Ed—Chicago Cardinals 1953-56-57-58-59; Dallas Cowboys 1960; Houston Oilers 1961-62-63-64-65; Edmonton Eskimos 1966.

Jacobson, Larry-New York Giants, 1972-73-74-75.

James, Ted-Frankfort Yellowjackets 1929.

Janssen, Bill-Charlotte (WFL), 1974.

Jarmon, Sherwin-Chicago (WFL), 1974; San Antonio (WFL), 1975.

Jeter, Tony-Pittsburgh Steelers 1966.

Johnson, Bill-Boston Patriots, 1966-67-68-69.

Johnson, Brad-Boston Breakers (USFL), 1983.

Johnson, Carl-New Orleans Saints, 1972-73; Portland (WFL), 1974

Johnson, Monte-Oakland Raiders, 1973-74-75-76-77-78-79-80,

Johnson, Rudy-New York Jets 1964; San Francisco 49ers 1964-65.

Jones, Bob-Washington Redskins 1964.

Kahler, Bob-Green Bay Packers, 1940-41-42-43-44.

Kahler, Royal-Pittsburgh Steelers 1941; Green Bay Packers 1942.

Kiffin, Monte-Winnipeg Blue Bombers 1965.

Kinney, Jeff-Kansas City Chiefs. 1972-73-74-75; Buffalo Bills, 1976.

Kirby, John-Minnesota Vikings 1964-64-66-67-68: New York Giants 1969-70-71.

Kirkland, Ron-Winnipeg Blue Bombers, 1967.

Kunz, Lee-Chicago Bears, 1979-80.

Lee, Jeff-St. Louis Cardinals, 1980.

Lee, John-San Diego Chargers, 1976-77-78-79-80.

Lee, Oudious-St. Louis Cardinals, 1980; Boston Breakers (USFL), 1983.

Lewellen, Verne-Green Bay Packers 1924-25-26-27-28-29-30-31-32; New York Yankees 1927.

Lewis, Rodney-New Orleans Saints, 1982.

Liggett, Bob-Kansas City Chiefs, 1970; British Columbia Lions, 1971.

Lingenfelter, Bob-Cleveland Browns, 1977; Minnesota Vikings, 1978, 1979.

Lockett, Frank-Boston Breakers (USFL), 1983.

Longwell, Brent-Memphis (WFL) 1974-75.

Luck, Terry-Cleveland Browns, 1977; Winnipeg Blue Bombers, 1978.

Lyman, Roy—Canton Bulldogs 1922-23, 1925; Cleveland Bulldogs, 1924; Frankford Yellowjackets, 1925; Chicago Bears 1926-28, 1930-31, 1933-34.

Manstedt, Steve-Birmingham (WFL), 1974-75; Washington Redskins, 1976.

Martin, Bob-New York Jets, 1976-77-78-79; San Francisco 49ers, 1979.

McCloughan, Kent-Oakland Raiders, 1966-67-68-69-70.

McDole, Ron—St. Louis Cardinals 1961; Houston Oilers 1962; Buffalo Bills 1963-64-65-66-67-68-69-70; Washington Redskins, 1971-72-73-74-75-76-77-78.

McDonald, Les-Chicago Bears 1937-38-39; Philadelphia Eagles 1940.

McFarland, Jim-St. Louis Cardinals, 1970-71-72-73-74; Miami Dolphins, 1975.

McMullen, Dan-New York Giants 1929; Chicago Bears 1930-31; Portsmouth Spartans 1932.

McPherson, Forrest-Philadelphia Eagles 1935-37; Green Bay Packers 1943-45.

Mason, Dave-New England Patriots, 1973; Green Bay Packers, 1974.

Masterson, Bernie-Chicago Bears 1934-35-36-37-38-39-40.

Meylan, Wayne-Cleveland Browns, 1968-69; Minnesota Vikings, 1970.

Miller, Junior-Atlanta Falcons, 1980-81.

Monds, Wonder-Ottawa Rough Riders (CFL), 1976-77, 1979; San Francisco 49ers, 1978.

Moritz, Brett-Tampa Bay Bucaneers 1978.

Mullen, Verne—Evansville Crimson Giants 1922; Canton Bulldogs 1923; Chicago Bears 1924-26; Chicago Cardinals 1927; Pottsville Maroons, 1927-28.

Munn, Monte-Kansas City Cowboys 1925.

Munn, Wayne-Kansas City Cowboys 1925.

Nelson, Bob—Buffalo Bills, 1975-76-77; Oakland/Los Angeles Raiders 1978, 1980-81-82; Seattle Seahawks, 1979.

Newton, Bob-Chicago Bears, 1971-72-73-74-75; Seattle Seahawks, 1976-77-78-79-82.

Noble, Dave-Cleveland Indians 1924-25; Cleveland Panthers 1926.

O'Brien, Gail-Boston Redskins 1935-36; Los Angeles Bulldogs, 1937.

O'Leary, John-Montreal Alouettes (CFL), 1977-78-79.

Oehlrich, Arnold-Frankford Yellowjackets 1928-29.

Olds, Bill—Baltimore Colts, 1973-74-75; Seattle Seahawks, 1976; British Columbia, 1979.

Orduna, Joe-New York Giants, 1972-73; Baltimore Colts, 1974.

Pate, Tom-Hamilton Tiger-Cats 1975.

Patrick, Frank-Green Bay Packers, 1970-71-72.

Patton, Jerry-Philadelphia Eagles, 1974.

Phillips, Ray—Cincinnati Bengals, 1977; Philadelphia Eagles, 1978-79-80-81; Boston Breakers (USFL), 1983.

Pickens, Bob-Chicago Bears, 1967-68-69; Edmonton Eskimos, 1971.

Presnell, Glenn-Portsmouth Spartans 1931-32-33; Detroit Lions 1935-36-37.

Powers, Warren-Oakland Raiders 1963-64-65-66-67-68.

Prochaska, Ray-Cleveland Rams 1941.

Quinn, Jeff-Pittsburgh Steelers, 1982.

Redwine, Jarvis-Minnesota Vikings, 1981-82.

Rhea, Hugh-Brooklyn Dodgers, 1933; Brooklyn Tigers, 1936.

Richards, Ray-Frankford Yellowjackets 1930; Chicago Bears 1933 and 35; Los Angeles Bulldogs, 1937

Rodgers, Johnny-Montreal Alouettes, 1973-74-75-76; San Diego Chargers, 1977-78.

Rohrig, Herman-Green Bay Packers 1941-46-47.

Ross, Willie-Buffalo Bills 1964-65; Calgary Stampeders, 1966.

Ruud, Tom-Buffalo Bills, 1975-76-77; Cincinnati, 1979.

Saafeld, Kelly, Green Bay Packers, New York Giants, 1980.

Samuelson, Carl-Pittsburgh Steelers 1948-49-50-51.

Sauer, George-Green Bay Packers 1935-36-37.

Scherer, Bernard-Green Bay Packers 1936-37-38; Pittsburgh Steelers 1939.

Schleich, Vic-New York Yankees 1947.

Schmit, Bob-Portland (WFL), 1974; New York Giants, 1975-76.

Scott. Phil-Orange Tornados, 1929.

Scott, Verl-Edmonton Eskimos, 1956.

Seeman, George-Green Bay Packers 1940.

Shaw, Ed-Rock Island Independents, 1920: Canton Bulldogs, 1922-23; Akron Pro's, 1923.

Shirey, Fred-Cleveland Rams 1940-41.

Smith, Bob-Cleveland Browns 1955-56; Philadelphia Eagles 1956.

Smith, Tim, Houston Oilers, 1980-81-82.

Steels, Anthony-Boston Breakers (USFL), 1983.

Stith, Carel-Houston Oilers, 1967-69.

Tagge, Jerry—Green Bay Packers, 1972-73-74; San Antonio (WFL), 1975; British Columbia Lions (CFL), 1977-78-79.

Tatman, Pete-Minnesota Vikings, 1967.

Theisen, Dave-Toronto Argonauts, 1964; Winnipeg Blue Bombers, 1965.

Thomsen, Russell-Chicago Bears 1936-37-38-39; Philadelphia Eagles 1940.

Thompson, Fred-Rock Island Independents, 1924.

Thornton, William-St. Louis Cardinals 1963-64-65-66-67-68.

Tingelhoff, Mick-Minnesota Vikings. 1962-63-64-65-66-67-68-69-70-71-72-73-74-75-76-77-78.

Tomlinson, Larry-Montreal Alouettes 1964-65; Hamilton Tiger-Cats, 1966.

Toogood, Charles-Los Angeles Rams 1951-52-53-54-55-56: Chicago Cardinals 1957.

Torczon, LaVerne—Buffalo Bills, 1960-62; New York Titans, 1962; New York Jets, 1963-65; Miami Dolphins, 1966.

Vacantí, Sam-Chicago Rockets 1947-48; Baltimore Colts 1948-49.

Vactor, Ted-Washington Redskins, 1970-71-72-73-74; Chicago Bears, 1975.

Voss, Lloyd—Green Bay Packers, 1964-65; Pittsburgh Steelers, 1966-67-68-69-70-71; Denver Broncos, 1972; New York Stars-Charlotte Hornets, 1974.

Waechter, Henry—Chicago Bears, 1982.

Waldemore, Stan—New York Jets 1978-79-80-81.

Weir, Ed-Frankford Yellowjackets 1926-27-28.

Weir, Joe-Frankford Yellowjackets 1927.

Weller, Ray—St. Louis Browns 1923; Milwaukee Badgers 1924; Chicago Cardinals 1926-27; Frankford Yellow-jackets 1928.

Wenke, Adolph-Milwaukee Badgers 1923.

Wostoupal, Joe-Kansas City Cowboys 1926; Detroit Wolverines 1928; New York Giants 1929-30.

Westbrook, Don-New England Patriots, 1977-78-79-80-81.

White, Daryl-Detroit Lions, 1974; Ottawa Rough Riders, 1975; Hamilton Tiger-Cats, 1976.

White, Freeman-New York Giants, 1966-67-68-69; Ottawa Rough Riders, 1970.

Wilder, Harold—St. Louis Browns 1923.

Williams, Jimmy-Detroit Lions, 1982.

Wilson, Harry—Philadelphia Eagles, 1967-68-69.

Wolfe, Bob-Birmingham (WFL), 1974-75.

Wortman, Keith-Green Bay Packers, 1972-73-74-75; St. Louis Cardinals, 1976-77-78-79-80-81

Yaralian, Zaven-Philadelphia (WFL), 1974.

Zaruba, Carroll-Dallas Texans 1960.

Zuver, Merle-Green Bay Packers 1930.

SPORTSWRITERS COVERING NEBRASKA FOOTBALL

Covering all Nebraska games home and away are the Omaha World–Herald and the Lincoln Journal–Star.

Omaha World—Herald sports editor Michael Kelly oversees a staff that includes Wally Provost, Dave Sittler, Steve Sinclair, Lee Barfknecht, Larry Porter and Tom Allen.

Virgil Parker's Lincoln Journal-Star contingent is Randy York, Mike Babcock and Chuck Sinclair.

Huskers Illustrated Editor Tom Ash also covers all Nebraska games.

HUSKERS ON TV

Nebraska television sports directors staffing Husker games at home and on the road are Dick Janda, KOLN-TV-Lincoln; Terry Yeager, KMTV-Omaha; Bob Cullinan, KETV-Omaha; Dave Webber, WOWT-Omaha; Kevin Rader, NTV-Kearney; and Russ Batenhorst, KHAS-TV-Hastings.

1982 SENIORS

SEVEN TAKEN IN 1983 NFL DRAFT

TODD BROWN-Split End

6-0 . . . 175 . . . Holdrege, Neb. . . . 4L



Sixth-round draft choice of the Detroit Lions, Brown signed instead with Montreal of the CFL . . . Starer at split end for three consecutive seasons and a rare four-year letterman . . . Playing for run-oriented team in 1982, Brown caught at least one pass in each game and finished as the Huskers' second-leading receiver behind Irving Fryar with 23, but his 399 yards and four TD receptions led the squad . . . Finished with 65 career catches (seventh all-time at NU) for 1,092 yards (third) and 12 TDs (tied for fourth) . . . Includ-

ing 1982 and 1983 Orange Bowls, Brown caught passes in his last 17 games, 23 of 25 over two seasons, 32 of 37 in his career as a starter . . . Brown redshirted as a freshman in 1978 . . . At Holdrege High School, Brown was a three-sport star, winning all-state honors in football plus state Class B long jump, triple jump, 100-yard dash titles . . . Born July 16, 1960 . . . Son of Jim and Millie Brown.

BROWN'S CAREER STATS

	R	ECEIVING			
Year	No.	Yards	Avg.	LG	TD
1979	None				
1980	28	416	14.9	56	5
1981	14	277	19.8	45t	3
1982	23	399	17.3	58t	4
Totals	65	1.092	16.8	581	12

1980 Sun Bowl: Rushing 1/23, 1 TD, receiving 2/16

1982 Orange Bowl: Receiving 1/13

1983 Orange Bowl: Receiving 4/51

GRANT CAMPBELL—Punter

6-2 . . . 295 . . . Southfield, Mich. . . . 2L



Nebraska's single-season record-holder for punting average (43.3 yards in 1981), Campbell was plagued by inconsistency in his final four games and saw his season average drop from 42.5 to 38.1 . . . With his late slump, Campbell just missed NU's career punting record (41.5 by Jack Pesek from 1946 to 1947) . . . Because of Huskers' strong offense in 1982, Campbell didn't punt at all against Kansas State, only once against New Mexico State and Kansas, only twice vs. Auburn . . . Best day of senior year was against Auburn

(50.5 average) . . . In 1981, Campbell was a key factor in Huskers' 6-0 win at Missouri, nailing five of seven punts inside the MU 15 . . . Came to Nebraska from Ricks Junior College in Rexburg, Idaho, where he average 48.6 yards per punt . . . Originally recruited by Brigham Young as a quarterback out of high school, but shoulder injury ended his career with the Cougars . . . Born Feb. 17, 1959 . . . Son of Roger and Jackie Campbell.

Continued next page

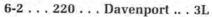
CAMPBELL'S CAREER STATISTICS

PUNTING Yds. LG Blkd Avg. 1981 42 1.821 43.4 68 1 1982 35 1,336 38.1 60 1 77 3.157 41.0 69 2

*Nebraska record.

1982 Orange Bowl: Punting 6/42,0. 1983 Orange Bowl: Punting 1/31.0.

ROGER CRAIG—I-Back





Second-round NFL draft pick of the San Francisco 49ers, Craig wound up as Nebraska's No. 4 career rusher with 2,466 yards—just three yards back of No. 3 Rick Berns... Suffered through a variety of injuries in senior year which nixed early-season experiment that had him playing full-back in same backfield with All-America I-Back Mike Rozier... Gained over 100 yards only once as senior (127 in finale vs. Hawaii), still ended up NU's second-leading rusher behind Rozier with 586 yards... Best career day

was 234-yard effort vs. Florida State in 1981 (fourth best-ever at NU), which included school-record-tying 94-yard run . . . That performace earned him national back-of-week honors from Associated Press, Sports Illustrated, plus Big Eight offensive player-of-week . . . Named All-Big Eight in 1981 . . . As sophomore, Craig was dubbed "the best third-string running back in the country" when he scored 15 TDs and rushed for 769 yards . . . Older brother, Curtis, was a standout wingback for Huskers in 1975-77 . . . High school All-American at Davenport Central High School, where he was also a fine wrestler and hurdler . . . Born July 10, 1960 . . . Son of Ernestine Craig.

RUSHING							RECEIVING				
. Gain	Loss	Net	Avg.	LG	TD	No.	Yds.	Avg.	LG	TD	
7 31	0	31	4.4	24	0	None				3.00	
788	19	769	7.1	69	15	None					
3 1,070	10	1,060	6.1	941	6	12	87	7.3	17	0	
604	18	586	4.9	34	5	4	15	3.8	11	0	
	47	2,446	6.0	941	26	16	102	6.4	17	0	
	t. Gain 7 31 8 788 3 1,070 9 604 7 2,493	t. Gain Loss 7 31 0 8 788 19 3 1,070 10 9 604 18 7 2,493 47	t. Gain Loss Net 7 31 0 31 8 788 19 769 3 1,070 10 1,060 9 604 18 586 7 2,493 47 2,446	t. Gain Loss Net Avg. 7 31 0 31 4.4 8 788 19 769 7.1 3 1,070 10 1,060 6.1 9 604 18 586 4.9 7 2,493 47 2,446 6.0	t. Gain Loss Net Avg. LG 7 31 0 31 4.4 24 8 788 19 769 7.1 69 3 1,070 10 1,060 6.1 941 9 604 18 586 4.9 34 7 2,493 47 2,446 6.0 941	t. Gain Loss Net Avg. LG TD 7 31 0 31 4.4 24 0 8 788 19 769 7.1 69 15 3 1,070 10 1,060 6.1 941 6 9 604 18 586 4.9 34 5 7 2,493 47 2,446 6.0 941 26	I. Gain Loss Net Avg. LG TD No. 7 31 0 31 4.4 24 0 None 8 788 19 769 7.1 69 15 None 3 1.070 10 1.060 6.1 94t 6 12 9 604 18 586 4.9 34 5 4	t. Gain Loss Net Avg. LG TD No. Yds. 7 31 0 31 4.4 24 0 None 8 788 19 769 7.1 69 15 None 3 1,070 10 1,060 6.1 941 6 12 87 9 604 18 586 4.9 34 5 4 15 7 2,493 47 2,446 6.0 941 26 16 102	t. Gain Loss Net Avg. LG TD No. Yds. Avg. 7 31 0 31 4.4 24 0 None 8 788 19 769 7.1 69 15 None 3 1,070 10 1,060 6.1 941 6 12 87 7.3 9 604 18 586 4.9 34 5 4 15 3.8 7 2,493 47 2,446 6.0 941 26 16 102 6.4	t. Gain Loss Net Avg. LG TD No. Yds. Avg. LG 7 31 0 31 4.4 24 0 None 8 788 19 769 7.1 69 15 None 3 1,070 10 1,060 6.1 94t 6 12 87 7.3 17 9 604 18 586 4.9 34 5 4 15 3.8 11 7 2,493 47 2,446 6.0 94t 26 16 102 6.4 17	t. Gain Loss Net Avg. LG TD No. Yds. Avg. LG TD 7 31 0 31 4.4 24 0 None 8 788 19 769 7.1 69 15 None 3 1,070 10 1,060 6.1 941 6 12 87 7.3 17 0 9 604 18 586 4.9 34 5 4 15 3.8 11 0 7 2,493 47 2,446 6.0 941 26 16 102 6.4 17 0

1980 Sun Bowl: Rushing 3/13 1982 Orange Bowl: Rushing 10/87, 1 TD

1983 Orange Bowl: Rushing 6/12.

STEVE DAMKROGER—Linebacker



6-1 . . . 230 . . . Lincoln, Neb. . . . 4L

Finished career at Nebraska as the Huskers' all-time leader in assisted tackles with 157, fourth in total tackles with 269 . . . Led NU in tackles in 1981 (116) and 1982 (79) Best day as senior came against Colorado when he made seven tackles and set up pair of Husker TDs with the only two interceptions of his career . . . Recorded his career high of 13 tackles twice—vs. Florida State in 1981, Missouri in 1982 . . A rare four-year letterman, Damkroger was the third member of his family to play at Nebraska, joining his father,

Ralph, an end in the late 1940's, and his brother, Maury, a fullback during the Huskers' national championship years in the early 1970's . . . High School All-American at Lincoln Northeast High School . . . Born Jan. 25, 1960.

		DAMKR	OGER'S	CAREER STAT	ISTICS			
Year	UT	AT	TT	For Loss	Sacks	FR	INT	PBU
1979	11	5	16	2/25	NA	1	0	1
1980	37	21	58	2/10	NA	0	0	3
1981	59	57	116	7/17	2/18	0	0	3
1982	50	29	79	5/8	2/15	2	2	2
Totals	157	112	269	16/60	2/33	3	2	9

1980 Sun Bowl: 4 UT. 1 AT. 5 TT. 1982 Orange Bowl: 9 UT. 2 AT. 11 TT.

1983 Orange Bowl: 4 UT, 4TT.

BRENT EVANS-Linebacker



6-2 . . . 225 . . . Chesterfield, Mo. . . . 3L

Backed up both Steve Damkroger and Steve McWhirter as a senior after starting for the injured McWhirter as a junior in 1981 when he was the Huskers' second-leading tackler with 107 total tackles ... Finished career with 155 total stops ... Set up winning touchdown in 23-19 win over Missouri in 1982 when he intercepted Tiger pass and returned it to the MU 16 with the Huskers leading, 16-13, and 3:48 to go ... Career high for tackles was 19 in win over Kansas in 1981 ... Converted fullback who rushed for 101

yards on 17 carries for 1978 freshman team . . . All-stater in football and baseball at Hazelwood West High School where he also lettered in basketball . . . Born Jan. 30, 1960 . . . Son of Tom and Marlene Evans.

		EV	NS' CAR	EER STATIST	ICS			
Year	UT	AT	TT	For Loss	Sacks	FR	INT	PBU
1980	9	6	15	1/6	NA	0	0	0
1981	54	53	107	4/9	1/7	3	0	Ð
1982	23	10	33	0/0	1/9	0	1	0
Totals	86	69	155	5/15	2/16	3	1	O

1982 Orange Bowl: 2 UT, 2 TT. 1982 Orange Bowl: 1 UT, 1 TT.

TONY FELICI—Defensive End



6-2 . . . 205 . . . Omaha, Neb. . . . 3L

All-Big Eight selection as a junior (Omaha World-Herald) and senior (UPI an World-Herald) after starting junior season as third-stringer... Came off bench vs. Florida State in 1981 to record six tackles, one sack, score a TD with an intercepted fumble in Huskers' win over Siminoles, earned Big Eight defensive player-of-week honors... Earned that honor again in 6-0 win at Missouri that year when he recorded 12 tackles, including five sacks... Led Husker linemen in tackles (65) and tied for team lead in sacks (six) in

1982, led Huskers in sacks over two-year period with 14 ... Named to 1982 All-America strength team ... Came to Nebraska from Omaha Central High School where he was quarterback ... Born Jan. 3, 1960 ... Son of Mr. and Mrs. Angelo Felici.

		FEL	ICI'S CAR	EER STATIST	TICS			
Year	UT	AT	TT	For Loss	Sacks	FR	INT	PBU
1980	6	3	9	1/9	NA	1	0	0
1981	39	27	66	9/30	8/63	3	0	3
1982	41	24	65	4/10	6/52	0	0	2
Totals	86	54	140	14/49	14/115	4	0	5

1982 Orange Bowl: 3 UT, 2 AT, 5 TT; for loss 1/5, 1983 Orange Bowl: 5 UT, 5 TT; sack 1/7; 1 PBU.

TOM GDOWSKI-Defensive Tackle



6-3 . . . 255 . . . Fullerton, Neb. . . . 3L

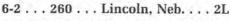
Backup to Toby Williams as a senior, Gdowski started the Oklahoma game when Williams was sidelined with a strained knee . . . Was in one three tackles (two unassisted) against the Sooners for his season high . . . Also picked up three unassisted tackles in 1982 Orange Bowl loss to Clemson and has a quarterback sack . . . Filled in for Williams as junior when Toby was sidelined early by illness and injury . . . Starter for 1978 freshmen, redshirt in 1979, reserve letterman in 1980 . . . All-state football player at Fullerton

High School, also lettered in basketball, track and golf . . . Born Sept. 21, 1960 . . . Son of Eddie and Mary Lou Gdowski.

GDOWSKI'S CAREER STATISTICS								
Year	UT	AT	TT	For Loss	Sacks	FR	INT	PBU
1980	3	2	5	1/5	NA	0	0	0
1981	3	10	13	2/4	1/9	0	0	0
1982	9	2	11	1/1	0/0	0	0	0
Totals	15	14	29	4/10	1/9	0	0	0

1982 Orange Bowl: 3 UT, 3TT; sack 1/4.

KURT GLATHAR-Offensive Guard





Backup to starter Mike Mandelko as a senior, Glathar still saw plenty of playing time for Huskers in 1982 an started New Mexico State game . . . One of strongest and faster members of the 1982 offensive line, bench-pressed 375 pounds, covered 40 yards in 5.0 seconds . . . Started for 1978 freshmen, redshirted in 1979, then was unlettered squad member in 1980 . . . Backed up Tom Carlstrom as junior in 1981 . . . All-stater at Lincoln High School where he also lettered in wrestling, track . . . Born Oct. 19, 1959

. . Son of Dale and Murial Glathar.

DAN HILL—Tight End





Talented athlete who spent his career playing behind Jamie Williams and Mitch Krenk . . . Gave Huskers three solid senior tight ends in 1982 . . . Only pass reception of his career was 19-yarder to set up Huskers' fifth touchdown in 41-7 romp at Auburn in 1981 . . . Started for 1978 freshmen, redshirted in 1979, then was non-lettered reserve in 1980 and 1981 . . . All-stater at Falls City Sacred Heart High School . . . Born Jan. 9, 1960 . . . Son of Mr. and Mrs. James W. Hill.

TIM HOLBROOK—Monster

5-10 . . . 190 . . . Lexington, Neb. . . . 2L



Backup to Kris Van Norman for Huskers at monster in 1982, Holbrook was named academic All-Big Eight for his 3.22 grade-point in business administration . . . Best day as senior came against Oklahoma State when he was in on three tackles, including a 16-yard sack that halted an OSU drive . . . Picked off two passes in 1982, returned one 23 yards vs. New Mexico State . . . Teamed with defensive tackle Doug Herrmann to record a safety vs. OSU as a junior, set a Nebraska record for longest non-scoring in-

terception return with 65-yarder vs. Kansas State in 1980 . . . Walkon from Lexington High School, played for 1978 freshmen, redshirted in 1979 . . . Born Nov. 29, 1959 . . . Son of Gene Holbrook.

		HOLBE	OOK'S C	AREER STAT	ISTICS			
Year	UT	AT	TT	For Loss	Sacks	FR	INT	PBU
1980	1	0	1	0/0	NA	0.	1	0
1981	5	4	9	0/0	3/33	0	0	0
1982	10	5	15	0/0	1/16	1	2	0
Totals	16	9	25	0/0	3/49	1	3	0

BRAD JOHNSON—Center

6-4 . . . 263 . . . Harvard, Neb. . . . 3L



Talented enough to start for most schools, Johnson was fated to play out his career behind one of the greatest centers in college football, Dave Rimington, the 1982 Lombardi Trophy winner and the only two-time Outland Trophy winner . . . Played extensively throughout the season and figured to be a fairly-high NFL draft pick, but signed with the USFL Boston Breakers shortly after the Orange Bowl . . . Walked on at Nebraska in 1978 and started for freshman team while Rimington redshirted, redshirted himself in

1979, then lettered three times behind Rimington . . . Honorable-mention all-state at Harvard High School . . . Born Aug. 18, 1959 . . . Son of Virgil and Nadine Johnson

MITCH KRENK—Tight End

6-4 . . . 225 . . . Nebraska City, Neb. .. . 3L



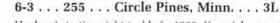
Krenk played a vital role in Husker fortunes in 1982 . . . Only start was at Hawaii, but he split-time with starter Jamie Williams as part of the Husker messenger service . . . Came back from off-season surgery to remove a cancerous middle toe and was fifth in receiving on a run-oriented team with nine catches for 124 yards. including spectacular finger-tip grab of 37-yard pass from wingback Irving Fryar to set up go-ahead touchdown in Huskers' 28-24 Big Eight title-clinching win over Oklahoma . . . Member of All-

America strength team . . . Signed with Seattle Seahawks as free agent . . . Walkon from Nebraska City High School . . . Born Nov. 19, 1959 . . . Son of Ray and Sally Noyes.

KRENK'S CAREER STATISTICS

	R	ECEIVING			
Year	No.	Yds.	Avg.	LG	TD
1981	9	126	14.0	24	2
1982	9	124	13.8	37	0
Totals	18	250	13.9	37	2

JEFF KWAPICK—Offensive Tackle

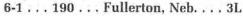




Huskers' starting right tackle in 1982, Kwapick was one of the mainstays on an offensive line that helped Nebraska lead the nation in rushing (394.3 yards per game), total offense (518.6 yards per game) and scoring (41.1 points per game) . . . Spent two seasons (1980 and 1981) backing up Randy Theiss at left tackle before moving over to the right side for his senior season . . . Redshirted in 1979 after starting for the 1978 freshman squad . . . All-state performer at defensive tackle at Centennial High School . . . Born Dec.

29, 1959 . . . Son of Clifford and Marcella Kwapick.

PAT LARSEN—Safety





Alternate behind starter Bret Clark as senior, Larsen in finished 1982 with 14 total tackles, and had an interception with a 14-yard return vs. Oklahoma State . . . Walked on in 1978 and played for the Husker freshman that year, redshirted in 1979, then lettered three years as a valuable reserve . . . All-conference at Fullerton High School where he teamed with fellow senior, defensive tackle Tom Gdowski . . . Born Sept. 22, 1960 . . . Son of Glen and Mary Larsen.

ALLEN LYDAY—Cornerback

5-11 . . . 185 . . . Wichita, Kan. . . . 2L



Second-team All-Big Eight selection in 1982, Lyday led the Huskers with three interceptions, topped defensive backs with five tackles behind the line of scrimmage . . . Had his best day vs. Kansas State when he was in on seven tackles (five unassisted) . . . Also returned punts for the Huskers, with the longest 41 yards—also against Kansas State in 1982 . . . Intercepted three passes as part-time starter as a junior . . . Signed with Kansas City Chiefs as free agent . . One of best athletes on 1982 squad, Lyday has school rec-

ord with 39½-inch vertical jump... Transferred to Nebraska form Texas Southern... Also fine wrestler, won Kansas State title for Wichita South... Born Sept. 16, 1960... Son of Mrs. Marilynne Alexander.

		LYD	AY'S CAR	EER STATIST	ICS
ear	177	AT	data	For Lose	C

Year	1	UT	AT	TT	For Loss	Sacks		FR	INT	PBU
1981		14	3	17	0/0	0/0		1	3	4
1982		27	12	39	5/11	0/0	0/0 2		3	7
Totals		41	51	56	5/11	0/0		3	6	11
	Inte	rception	Returns				Pur	nt Retur	ns	
Year	No.	Yds.	Avg.	LG	TD	No.	Yds.	Avg.	L	G TD
1981	3	48	16.0	20	0	9	79	8.8	25	0
1982	3	47	15.7	29	0	6	90	15.0	4:	0
Totals	6	95	15.8	29	0	15	169	11.3	43	0
1002 Orange P	Section 1	ATT & TOT	Secret has	Acres 2 175 2						

1982 Orange Bowl: 1 AT, 1 TT; punt return 1/12.

1983 Orange Bowl: 3 AT, 3 TT: 1 PBU.

MIKE MANDELKO-Offensive Guard

6-2 . . . 255 . . . Lexington, Neb. . . . 3L

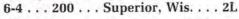
One of three Husker offensive linemen to earn consensus All-Big Eight honors in 1982, Mandelko was a three-year letterman and two-year starter for the Huskers at left guard . . . One of principal reasons the 1982 Huskers were able to

All-Big Eight honors in 1982, Mandelko was a three-year letterman and two-year starter for the Huskers at left guard ... One of principal reasons the 1982 Huskers were able to lead the nation in rushing, total offense and scoring ... Second-team all-conference in 1981 ... Scored a touchdown as a sophomore reserve when he recovered a fumble in the lowa State end zone ... Has offensive line record for Husker agility drill (6.28 seconds) ... All-state as offensive

guard, defensive tackle at Lexington High School, also all-state in basketball . . . Born Nov. 3, 1959 . . . Son of Lawrence and Helen Mandelko.

Continued next page

BRUCE MATHISON—Quarterback





Hero of Huskers' 23-19 win over Missouri in 1982, Mathison came off the bench when starer Turner Gill suffered a concussion to hit five of 10 passes for 35 yards and rushed for 37 more yards—including game-winning 16-yard touchdown—to turn a 13-9 deficit to a 23-13 lead . . . His 61-yard touchdown pass to Ricky Simmons vs. New Mexico State was the Huskers' longest in 1982 . . . Passed for 182 yards, rushed for 105 more as a senior, also ran for 117 yards as a junior . . . 10th-round draft choice of the San Diego Char-

gers . . . Started for 1978 freshman team, threw for 410 yards, two TDs . . . Threesport letterman at Superior High School . . . Born April 25, 1959 . . . Son of Richard and Charlene Mathison.

MATHISON'S CAREER STATISTICS

PASSING							RUSHING							
Year	Att.	Comp	. Int.	Pct.	Yds.	LG	TD	Att.	Gain	Loss	Net	Avg.	LG	TD
1980	None							9	49	1	48	5.3	11	1
1981	4	1	0	25.0	7	7	0	16	118	1	117	7.3	22	2
1982	29	13	1	44.8	182	61t	1	22	128	23	105	4.8	43	2
Totals	33	14	2	42.2	189	611	1	47	295	25	270	5.7	43	5

STEVE McWHIRTER-Linebacker





After battling injuries throughout his career, McWhirter started every game for Huskers in 1982, led defense in unassisted tackles with 53, finished second behind fellow four-year linebacker letterman Steve Damkroger in total tackles with 69... Saved his best for near the end when he was in on 14 tackles (seven unassisted) including a tackle for a loss and a quarterback sack in NU's Big Eight-title-clinching 28-24 win over Oklahoma... Came back from three knee operations in his college career... Redshirted as

freshman, then lettered four-straight years . . . Prep All-American at Fairfield High School, where he also lettered in wrestling, track and baseball . . . Born Dec. 21, 1959 . . . Son of Ed and Betty McWhirter.

McWHIRTER'S CA	KEEK STATISTICS
----------------	-----------------

Year	UT	AT	TT	For Loss	Sacks	FR	INT	PBU
1979	17	3	20	3/12	NA	0	1	2
1980	20	11	31	4/9	NA	0	0	0
1981	11	16	27	0/0	1/6	0	0	0
1982	53	16		4/6	3/15	0	1	1
Totals	101	46	147	11/27	4/21	0	2	3

1980 Sun Bowl: 4 UT, 2 AT, 6 TT.

1982 Orange Bowl: 1 UT, 1 TT.

1983 Orange Bowl: 2 UT, 1 AT, 3 TT.

JEFF MERRELL-Middle Guard

6-4 . . . 260 . . . Huntsville, Ala. . . . 3L



Tenth-round draft choice of the San Francisco 49ers, Merrell earned second-team All-Big Eight honors form both wire services in 1982 when he was second among Husker linemen in total tackles (54) and led the Black Shirts with six tackles for losses totaling 18 yards... Top career game may have been 34-14 win over Florida State in 1981 when he was in on nine tackles (six unassisted) and two quarterback sacks in his first collegiate start... One of the largest middle guards to play at Nebraska, Merrell was also a

strong one with a 365-pound bench press and an 875-pound life on the hip sled . . . All-American as offensive tackle, defensive end at Huntsville Butler High School . . . Born Jan. 14, 1961 . . . Son of Idell Merrell.

MERRELL'S CAREER STA	ATISTICS
----------------------	----------

Year	UT	AT	TT	For Loss	Sacks	FR	INT	PBU
1980	10	12	22	9/0	0/0	2	0	0
1981	30	29	59	4/10	5/32	2	.0	0
1982	38	16	54	6/18	1/5	1	0	2
Totals	78	57	135	10/28	6/37	5	0	2

1982 Orange Bowl: 6 UT, 6 TT.

1983 Orange Bowl: 3 UT. 3 TT: for loss 1/1; sack 1/2/4.

MARK MORAVEC—Fullback

6-2 . . . 210 . . . David City, Neb. . . . 3L



Key reserve who saw plenty of playing time as a senior and started at fullback vs. Oklahoma State . . , Enjoyed his best day in 1982 vs. Kansas when he rushed for 30 yards and scored Huskers' first touchdown of a 52-0 rout with an 18-yard run . . His statistics for all three years as a letterman are remarkably similar (see below) . . . Rushed for 95 yards on 20 carries for the 1978 freshmen, then redshirted in 1979 . . . All-conference in football, all-state in basketball at David City Aquinas . . . Born April 28, 1960 . . . Son of

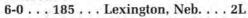
Richard and Maryanne Moravec.

MORAVEC'S CAREER STATISTICS

			CUSHENG				
Year	Att.	Gain	Loss	Net	Avg.	LG	TD
1980	15	97	1	96	6.4	28	1
1981	14	92	0	92	6.6	11	2
1982	19	97	0	97	5.1	19	1
Totals	48	286	1	285	5.9	28	4
	A Value						

1983 Orange Bowl: Rusing 1/10

IIM MURPHY—Cornerback





and Ann Murphy.

Came into fall camp as senior as Huskers' top right cornerback, but a series of injuries kept him out of the starting lineup for most of season . . . Still earned academic All-Big Eight honors . . . Two-year letterman who walked on at Nebraska in 1979, then redshirted in 1978 . . . Unlettered reserve in 1980, lettered behind Rodney Lewis and Allen Lyday in 1981 . . . Outstanding special teams performer as junior and senior . . . Father, Jim Sr., was a Nebraska letterman from 1954-56 . . . Born Aug. 17, 1961 . . . Son of Jim

DAVE RIMINGTON—Center

6-3 . . . 290 . . . Omaha, Neb. . . . 4L



Possibly the most-decorated offensive lineman ever in college football, Rimington in 1982 repeated as consensus All-American, became the first player ever to repeat as the Outland Trophy winner, became the second Husker towin the Lombardi Trophy, was fifth in Heisman Trophy balloting, named national lineman-of-the-year by UPI, became the fourth Nebraska player to have his uniform number (50) retired, and capped the year by becoming the 16th Nebraska player to be tabbed in the first round of the NFL draft

(by the Cininnatti Bengals)... Two-time academic All-American and a member of the 1982 All-American strength team as well... Recipient of the NCAA Top Five Scholarship Award, which is given to the top five scholar-athletes in the nation (all sports)... Named Big Eight player-of-the-year by both wire services as a junior... Incredibly quick, powerful and intelligent, Rimington's crushing blocks were among the main factors in Nebraska leading the nation in rushing, total offensive and scoring in 1982... Redshirted as a freshman in 1978. Rimington played four-straight years with the varsity after that and started three seasons... One of the strongest men ever to play at Nebraska, Rimington bench-pressed 425 pounds... Born May 22, 1960... Son of Emile and Barbara Rimington.

NU'S RETIRED JERSEYS-20, 50, 60, 79

By winning both the Outland Award and the Lombardi Trophy in 1982, All-America center Dave Rimington became the fourth Nebraska player to have his jersey number officially retired to the Husker trophy case.

Rimington's 50 joins Tom Novak's No. 60, Johnny Rodgers' No. 20 and Rich Glover's No. 79 in the case. Novak's jersey was retired following the 1949 season on a vote of the N Club after "Train Wreck" had been a four-time All-Big Seven choice as either a fullback of center and a 1949 All-American. Rodgers' and Glover's jerseys were retired following the 1972 season after Rodgers had won the Heisman Trophy and Glover had claimed both the Outland and Lombardi.

KEVIN SEIBEL—Kicker



6-1 . . . 250 . . . Vermillion, S.D. . . . 4L

The most-accurate extra-point kicker in Nebraska history, Seibel wound up his career with the school record for PAT percentage (.968) on 151 of 156), and the school's two longest strings of consecutive PATs (68 and 56) . . . Also had records for most career PATs (151), points scored by kicking in a season (82 in 1982), and season PAT accuracy (.977 on 43 of 44 in 1981) . . . Renowed for booming kickoffs into the end zone (less that 40 of his 90-odd kickoffs were returned in 1982), the former linebacker was very

aggressive in covering the few kicks that were returned . . . Recovered a key fumble on a kickoff to set up touchdown in 37-14 win at Oklahoma in 1981 . . . Nebraska's No. 4 all-time scorer with 199 points . . . All-America linebacker and fullback at Vermillion High School, set South Dakota prep record with 53-yard field goal . . . Born Jan. 14, 1961 . . . Son of Willie and Lois Seibel.

SEIBEL'S CAREER STATISTICS

		SCORING				
Year	PAT	Pct.	FG	Pct.	LG	TP
1979	2-2	1.000	0-0			2
1980	48-50	.960	5-7	.714	52	63
1981	43-44	.977	3-10	.300	39	52
1982	58-60	.967	8-13	.615	37	82
Totals	151-156	.968	16-30	.533	52	199

1980 Sun Bowl: FG 1-1 (22). PAT 4-4.

1982 Orange Bowl: PAT 1-1.

1983 Orange Bowl: FG 0-1 (39). PAT 3-3.

RANDY THEISS-Offensive Tackle



6-3 . . . 256 . . . St. Louis, Mo. . . . 3L

All-Big Eight and Associated Press third-team All-American as a senior . . . Academic All-American, second-team all-conference as junior . . . Rare three-year starter on the offensive line, he was one of the main reasons why Nebraska led the country in three offensive categories in 1982 (rushing, total offense, and scoring) . . . All-America offensive and defensive tackle at St. Louis Lindbergh High School . . . Born Sept. 4, 1960 . . . Son of Robert and Margie Theiss.

KRIS VAN NORMAN-Monster



6-1 . . . 200 . . . Minden, Neb. . . . 3L

Second-team academic All-American and academic All-Big Eight selection as senior, started every game for Huskers in 1982 . . . Recorded high tackle games (six each) vs. Penn State and Oklahoma . . . His two tackles for losses of 17 yards helped Huskers hold Kansas to just six rushing yards . . Led NU secondary in quarterback sacks with two for 27 yards lost . . . Academic All-Big Eight as a reserve in 1981, intercepted three passes . . . Also had an interception vs. Mississippi State in 1960 Sun Bowl . . . All-state running

Continued next page

back at Minden High School, was, ironically, Class B offensive player-of-the-year ... Played for 1978 freshmen, then redshirted in 1979 ... Born June 30, 1960 ... Son of Mr. and Mrs. Ray Van Norman.

VAN N	ORMAN'S	CAREER	STATISTICS
1. 44	-14.14		

Year	UT	AT	TT	For Loss	Sacks	FR	INT	PBU
1980	6	1	7	0/0	NA	0	1	1
1981	7	1.	8	0/0	0/0	0	3	0
1982	27	11	38	1/1	2/27	0	0	3
Totals	40	13	43	1/1	2/27	0	4	4

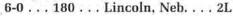
Interception Returns

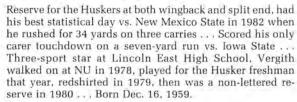
Year	No.	Yds.	Avg.	LG	TD
1980	1	30	30.0	30	0
1981	0	0	2.75	0	0
1982	None				
Totals	1	30	30.0	30	0

1980 Sun Bowl: 1 UT, 1 TT; 1 interception 1/4.

1982 Orange Bowl: 1 UT, 1 TT 1983 Orange Bowl: 2 UT, 2 TT

TOM VERGITH—Wingback

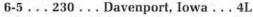






		R	USHING					RECEIVING						
Year	Att.	Gain	Loss	Net	Avg.	LG	TD	No.	Yds.	Avg.	LG	TD		
1981	None							1	14	14.0	14	0		
1982	5	41	10	31	6.2	16	1	None						
Totals.	5	41	10	31	6.2	16	1	4	14	14.0	14	0		

JAMIE WILLIAMS—Tight End





Third-round NFL draft pick by the New York Giants, Williams finished his Husker career as Nebraska's No. 18 all-time receiver with 44 catches for 516 yards and seven touchdowns . . . Two-time All-Big Eight selection by Associated Press . . . Had two four-catch games in 1982, vs. New Mexico State and Kansas, with a 63-yard day—including a 12-yard touchdown—vs. the Jayhawks . . . Caught 22 passes for 282 yards as a junior despite missing nearly two full games due to injury . . . Redshirted as a freshman in

1978, then lettered four-straight years . . . All-American in both football and basketball at Davenport Central High School, which also produced Husker running back Roger Craig . . . Born Feb. 25, 1960 . . . Son of Claude and Bernice Williams.

WILLIAMS' CAREER STATISTICS

Year	No.	Yds.	Avg.	LG	TD
1980	1	12	12.0	12	0
1981	22	282	12.8	55	4
1982	21	222	10.6	33	3
Totals	44	516	11.7	55	7

1982 Orange Bowl: Receiving 2/8 1983 Orange Bowl: Receiving 1/21.

TOBY WILLIAMS—Defensive Tackle





Started Huskers' first 10 games at right defensive tackle in 1982 until a strained knee vs. Iowa State forced him to miss the Oklahoma and Hawaii games . . . Came back strong against Louisiana State in the Orange Bowl, recording five tackles and intercepting a Tiger pass . . . 10-round draft choice of the New England Patriots in the 1983 NFL draft, Williams was a second-team All-Big Eight pick by the Associated Press as a senior . . . Best game came in 23-19 win over Missouri when he recorded nine tackles (five un-

assisted), one quarterback sack for a 10-yard loss . . . Big Eight defensive newcomer-of-the-year as a sophomore, then suffered through injury- and illness-plagued junior season . . . Young brother Jimmy, was a first-team All-American defensive end for the Huskers in 1981 and a first-round draft choice of the Detroit Lions in 1982 . . . Born Nov. 19, 1959 . . . Son of James and Flora Williams.

WILLIAMS' CAREER STATISTICS

Year	UT	AT	TT	For Loss	Sacks	FR	INT	PBU
1980	29	19	48	5/30	NA	3	.0	2
1981	20	24	44	2/6	3/25	0	0	3
1982	26	19	45	3/8	2/16	0	0	1
Totals	75	61	136	10/42	5/41	3	0	6

1980 Sun Bowl: 4 UT, 1 AT, 5 TT.

1982 Orange Bowl: 3 UT, 2 AT, 5 TT.

1983 Orange Bowl: 4 UT, 4 TT; sack 1; interception 1/-2.



Irving Fryar-From Page 18

Named second-team All-Big Eight by both wire services . . . one of the best and fastest athletes ever to play at Nebraska, Fryar's 4.43-second timing at 40 yards is a team record, as is his score of 1,468 on strength coach Boyd Epley's "Athletic Index"... His 37-inch vertical jump is a position record, the second-best all-time. and a nine-inch increase since his freshman year . . . Good strength, too, for a receiver, bench presses 315 pounds, does 700 pounds on hip sled . . . As sophomore in 1981, led the Big Eight and ranked fourth nationally in punt returns with a 13.3-yard average on 24 returns for 318 yards, two touchdowns—the first an 82varder that started a 24-point avalance for the Huskers in their 34-14 win over Florida State, the second a 63-yarder vs. Iowa State . . . On run-oriented team in 1981, he caught three passes for 70 yards and one TD (on his first collegiate catch, 49-yard reception from Turner Gill vs. Kansas State), rushed seven times for 26 yards, one TD, returned three kickoffs for 18.3 average . . . Standout performer for the 1980 freshmen, caught 16 passes for team-record 432 yards, five TDs, averaged 22.3 yards on 10 punt returns, including one score . . . Meteorology major . . . Born Sept. 28, 1962 . . . Son of David and Ailene Fryar.

FRYAR'S CAREER STATISTICS

	RECEIVING											
Year	Att.	Gain	Loss	Net	Avg.	LG	TD	No.	Yds.	Avg.	LG	TD
1980	2	14	0	14	7.0	11	0	None				
1981	7	30	4	26	3.7	9	1	3	70	23.1	491	1
1982	20	253	8	245	12,3	45	2	24	346	14.4	411	2
Totals	29	297	12	285	9.8	45	3	27	416	15.2	491	3

	PU	NT RETU		KICKOFF RETURNS							
Year	No	Yds.	Avg.	LG	TD	No.	Yds.	Avg.	LG	TD	
1980	None					1	26	26.0	26	0	
1981	24	318	13.3	821	2	4	55	18.3	22	0	
1982	18	277	15.4	70t	1	4	125	31.3	58	0	
Totals	42	595	14.2	821	3	9	206	22.9	58	n	

Passing: 1-0-0 in 1981; 1-1-0/37 in 1982.

1982 Orange Bowl: Passing 1-0-0.

1983 Orange Bowl: Rushing 2-12: receiving 5/84; punt returns 2/56; kickoff returns 1/18.

Mike Rozier-From Page 15

ROZIER'S CAREER STATISTICS

Rushing								Receiving							
Year	Att.	Gain	Loss	Net	Avg.	LG	TD	No.	Yds	Avg.	LG	TD			
1981	151	949	6	943	6.2	931	5	4	64	16.0	32	0			
1982	242	1,721	32	1,689	7.0	62	15	6	46	7.7	14	2			
Totals	393	2,670	38	2,632	6.7	931	20	10	110	11.0	32	2			

Passing: 2-0-0 in 1981

Kickoff returns: 5/162, 1 TD in 1981, 4/55 in 1982, Total: 9/217

1982 Orange Bowl: Rushing 15/75; passing 1-1-0, 25 yards, 1 TD; receiving 1/11; kickoff returns 3/78

1983 Orange Bowl: Rushing 26/118; receiving 3/28, 1 TD

Rogier	Game-By	-Game	in	1981

	Att.	Yards	Avg.	LG	TD
lowa	10	41	4.1	7	0
Florida State	11	72	6.5	23	0
Penn State	5	23	4.6	10	0
Auburn	15	76	5.1	15	0
Colorado	11	95	8.6	31	2
Kansas State	19	153	B.1	931	1
Missouri	11	35	3.2	9	0
Kansas	22	179	8.1	49t	1
Oklahoma State	19	102	5.4	16	0
Iowa State	14	62	4.4	14	1
Oklahoma	24	105	4.4	12	0
Clemson*	15	75	5.0	12	0
Totals	151	943	6.2	931	5

Rozier Game-By-Game Rushing in 1982

	Att.	Yards	Avg.	LG	TD
lowa	18	127	7.1	52	0
New Mexico State	14	149	10.6	62	3
Penn State	19	B6	4.5	16	0
Auburn	24	-88	3.7	12t	2
Colorado	32	212	6.6	21	1
Kansas State	21	204	9.7	46t	2
Missouri	17	139	8,2	28	0
Kansas	16	123	7.7	271	2
Oklahoma State	33	251	7.6	371	4
Iowa State	19	103	5.4	22	1
Oklahoma	15	96	6.4	26	0
Hawaii	14	111	7.9	33	0
Louisiana State	26	118	4.5	12	0
Totals	242	1,689	7.0	62	15

^{*}Orange Bowl, statistics not included in totals.

Bill Weber-From Page 39

American, all-state and all-city as defensive end, tight end for Coach Chuck Mizerski at Lincoln Southeast High School . . . Also all-city in basketball, baseball, played in 10 Nebraska Class A championship events in career capped by state prep athlete-of-year honors from Lincoln Journal-Star in 1980 . . . Prep grid teammate of Husker quarterback Craig Sundberg, center Brad Muehling, played his first two years at LSE for Coach Frank Solich, now Husker running backs coach . . . Born Jan. 11, 1962 . . . Son of Mr. and Mrs. Donald Weber.

WERER'S CAREER STATISTICS

Year	UT	AT	TT	For Loss	Sacks	FR	INT	PBU
1981	8	6	14	1/3	0/0	0	1	0
1982	24	16	40	4/7	2/20	1	1	4
Totals	32	22	54	5/20	1	2	4	
tona O BI-	A 2 1775							

247

ELMER DOHRMANN TOP NU LETTERMAN

Elmer Dohrmann, named to Sports Illustrated's 1962 Silver All-America team, is Nebraska's all-time letter champion. Dohrmann won 11 letters during his NU career which spanned 1936-39. He won monograms in football, basketball, track

and baseball in his sophomore and junior years and added football, baseball and basketball letters his senior year before passing up track.



ELMER DOHRMANN

Multiple letter leaders:

Bob Russell	(1919-23)-9	letters	
Steve Hokuf	(1929-33)-9	letters	
Paul Amen	(1936-39)-8	letters	
Bob Cerv	(1946-50)-8	letters	
Tom Novak	(1946-50)-7	letters	
Mike DiBlase	(1946-50)-7	letters	
Chuck Malito	(1972-76)-7	letters	
Lee Kunz	(1975-80)-7	letters	
Steve Elliott	(1978-82)-7	letters	

Those Cornhuskers who have gained six letters during their careers since Dohrmann set the pace include: Lloyd Cardwell, Bob Mills, Ray Prochaska, Vic Schlelch, Ken Hollins, Herb Reese, Bob

Reynolds, Charles Bryant, Bill Hawkins, and Adrian Fiala.


Top letter-winner at Nebraska since WW II is Cerv, who lettered four years in basketball and baseball. The last Husker to match Amen by lettering in three sports during a single year was Hollins. "Buzz" tripled in football, basketball and track during the 1943-44 and 1944-45 campaigns. The latest addition is Steve Elliott, who lettered four times in gymnastics and three times in swimming as a diver.



HUSKERS 10 HIGHEST SCORES VS. BIG 8

- 1. 65, Oklahoma State, 1970
- 2. 63. Kansas, 1978
- 63. Colorado, 1975 4. 62, Missouri, 1972
- 5. 59, Kansas State, 1911

- 59, Kansas State, 1972
- 59. Colorado, 1982
- 8. 56, Kansas, 1974
 - 56, Kansas, 1972
- 10, 55, Kansas, 1971
 - 55. Kansas State, 1980



Husker History, Records

UNIVERSITY OF NEBRASKA INDIVIDUAL RECORDS

(Recalculated excluding Bowl Games)

TOTAL OFFENSE

Most yards (one game)

319-Jerry Tagge vs. Missouri, 1971 (85 rushing-234 passing).

Most vards (season)

2,333-Jerry Tagge, 1971 (314 rushing-2019 passing).

Most vards (career)

5,283-Jerry Tagge, 1969-71 (579 rushing-4,704 passing).

RUSHING

Most net vards (game)

255-Rick Berns vs. Missouri, 1978.

Most net yards (season)

1,689-Mike Rozier, 1982.

Most vards per game (season)

149.1-Bobby Reynolds, 1950.

Most net vards (career)

2,814-I. M. Hipp, 1977-78-79.

Most carries (game)

36-Rick Berns vs. Missouri, 1978.

Most carries (season)

254-Tony Davis, 1973.

Most carries (career)

545-Jeff Kinney, 1969-70-71

Best average per carry (season-min. 100 atts.)

7.17-Jarvis Redwine, 1980 (156-1,119). Best average per carry (career-min. 200 atts.)

7.10-Jarvis Redwine, 1979-80 (304-2,161).

Longest touchdown run

94-Craig Johnson vs. Kansas, 1979; Roger Craig vs Florida State, 1981.

Longest run no score

73-I. M. Hipp vs. Indiana, 1977.

Longest scoring run by lineman

Offense-15-Randy Schleusener vs. Oklahoma, 1979.

Defense-36-Leroy Zentic vs. Oklahoma, 1959.

PASSING

Most yards passing (game)

297-David Humm vs. Wisconsin, 1973.

Most yards passing (season)

2.074-David Humm, 1972.

Most yards passing (career)

5,035-David Humm, 1972-73-74.

Most completions (game)

25-David Humm vs. Wisconsin, 1973.

Most completions (season)

158-Vince Ferragamo, 1976.



Tagge



Hipp



Kinney



Humm

Most completions (career)

353-David Humm, 1972-73-74,

Most attempts (game)

42-David Humm vs. Iowa State, 1972,

Most attempts (season)

266-David Humm, 1972.

Most attempts (career)

637-David Humm, 1972-73-74.

Highest completion percentage (game, min. 10 att.)

917-Turner Gill vs. Kansas State, 1982 (11-12).

Highest completion percentage (game, min. 20 att.)

.852-David Humm vs. Kansas, 1974 (23-27).

Highest completion percentage (season-min. 50 atts.) 653-Van Brownson, 1970 (47-72).

Highest completion percentage (career-min. 100 atts.)

.598-Jerry Tagge, 1969-70-71 (348-581).

Most touchdowns (game)

4-David Humm vs. Kansas, 1972.

4-Vince Ferragamo (twice) vs. TCU, Kansas State, 1976.

4-Turner Gill vs. Colorado, 1981.

Most touchdowns (season)

20-Vince Ferragamo, 1976.

Most touchdowns (career)

41-David Humm, 1972-73-74.

Longest touchdown pass

95-Fred Duda to Freeman White vs. Colorado, 1965.

Lowest interception frequency (season-min. 100 atts.)

1.6% -lerry Tagge, 1971 (4 interceptions in 238 attempts).

Lowest interception frequency (career-min. 200 atts.)

3.3%-Jerry Tagge, 1969-70-71 (19 interceptions in 581 attempts).

Most consecutive attempts without interception

88-Jerry Tagge, 1969.

PASS RECEIVING

Most catches (game)

14-Dennis Richnafsky vs. Kansas State, 1967.

Most catches (season)

55-Johnny Rodgers, 1972. Most catches (career)

143-Johnny Rodgers, 1970-71-72.

Most yards (game)

166-Chuck Malito vs. Hawaii, 1976.

Most vards (season)

942-Johnny Rodgers, 1972.

Most yards (career)

2,474-Johnny Rodgers, 1970-71-72.

Highest average per catch (season-min. 10 catches) 24.15-Frosty Anderson, 1972 (13-314).

Highest average per catch (career-min. 20 catches) 19.95-Frosty Anderson, 1971-72-73 (45-898).

Most touchdowns (game)

3-Clarence Swanson vs. Colorado St., 1921.

3-Johnny Rodgers vs. Minnesota, 1971.

3-Frosty Anderson vs. Minnesota, 1973.

3-Don Westbrook vs. Kansas, 1974.



Ferragamo



Richnafsky



Rodgers



Anderson

RECORDS . . . Continued

Most touchdowns (season)

11-Johnny Rodgers, 1971.

Most touchdowns (career)

26-Johnny Rodgers, 1970-71-72.

Longest Touchdown

95-Freeman White from Fred Duda vs. Colorado, 1965.

SCORING

Most points (game)

30-Bill Chaloupka vs. Doane, 1907 (6 TDs).

30-Harvey Rathbone vs. Peru State Teachers, 1910, Haskell Indians, 1910).

Most points (season)

157-Bobby Reynolds, 1950 (22 TDs-25 PATS).

Most points (career)

270-Johnny Rodgers, 1970-71-72 (45 TDs).

Most touchdowns (game)

6—Bill Chaloupka vs. Doane, 1907.

6-Harvey Rathbone vs. Peru Teachers, 1910, Haskell Indians, 1910.

Most touchdowns (season)

22-Bobby Reynolds, 1950.

Most touchdowns (career)

45-Johnny Rodgers, 1970-71-72

PLACE KICKING

Most points by kicking (season)

82-Kevin Seibel, 1982 (58-60 PAT, 8-13 FG).

Most points by kicking (career)

203-Rich Sanger, 1971-72-73 (149-161 PATs, 18-35 FGs).

Most conversions (game)

17-Owen Frank vs. Haskell Indians, 1910.

Most conversions (season)

60-Rich Sanger, 1971.

Most conversions (career)

151-Kevin Seibel, 1979-80-81-82 (156 att.).

Highest conversion percentage (season-min. 40 atts.)

977-Kevin Seibel, 1981 (43-44).

Highest conversion percentage (career-min. 80 atts.)

.968-Kevin Seilel. 1979-80-81-82 (151 of 156).

Most consecutive conversions

68-Kevin Seibel (1981 Kansas game through 1982 Iowa State game).

Most Field goals (game)

3—By many, most recently by Kevin Seibel vs. Missouri, 1982. (Note: Paul Rögers kicked four FGs in 1969 Sun Bowl vs. Georgia).

Most field goals (season)

12-Billy Todd, 1978 (12-18).

12-Dean Sukup, 1979 (12-16).

Most field goals (career)

22—Billy Todd, 1977-78. (Note: Paul Rogers kicked 25 FGs from 1968-1970 including the 1969 Sun Bowl and the 1971 Orange Bowl).

Most consecutive field goals

7-Eddie Neil, 1981.



Sanger



Rogers



Todd



Sukun

Longest field goal

55-Paul Rogers vs. Kansas, 1969.

55-Billy Todd vs. Kansas, 1977.

Highest field goal percentage (season—min. 5 atts.) .889—Eddie Neil, 1981 (8-9).

Highest field goal percentage (career—min. 10 atts.) .750—Dean Sukup, 1977-79 (12-16).

17-Johnny Rodgers, 1970 (359 yards).

Highest average (season-min. 5 returns)

Highest average (career-min. 10 returns)

25.4-Pat Fischer, 1958-59-60 (31-786).

33.7—Pat Fischer, 1958 (7-236).

35-Frank Solich, 1963-64-65 (821 yards).

35-Johnny Rodgers, 1970-71-72 (847 yards).

PUNTING

Highest average (season—min. 30 punts) 43.4—Grant Campbell, 1981 [42 kicks).

Highest average (career-min. 60 punts)

41.5—Jack Pesek, 1946-47 (62 kicks).

Most punts (season)

69-Dana Stephenson, 1967-68-69 (2.392 yds.-35.1 ave.).

Most punts (career)

150-Randy Lessman, 1974-75-76 (5,962 yds.-39.7 ave.)

KICKOFF RETURNS

Longest return

105-Owen Frank vs. Kansas St., 1911.

Most yards (season)

359-Johnny Rodgers, 1970 (17 returns).

Most yards (career)

847-Johnny Rodgers, 1970-71-72 (36 returns).

Most returns (season)

17-Frank Solich, 1965 (372 yards).

Most touchdowns (season)

1-Held by many (most recently by Mike Rozier, 93 yds. vs. Oklahoma State, 1981).

Most touchdowns (career)

1-Held by many (most recently by Mike Rozier, 1981).

PUNT RETURNS

Longest return

92-Johnny Rodgers vs. Oklahoma St., 1971.

Most returns (season)

39-Johnny Rodgers, 1972.

Most returns (career)

98-Johnny Rodgers, 1970-71-72.

Most yards (game)

170-Johnny Rodgers vs. Oklahoma St., 1971.

Most vards (season)

618-Johnny Rodgers, 1972.

Most yards (career)

Most returns (career)

1,515-Johnny Rodgers, 1970-71-72.

Best average (season—min. 5 returns) 16.6—Johnny Rodgers, 1971 (33-548).

Best average (career—min. 10 returns)

15.5-Johnny Rodgers, 1970-71-72 (98-1515).

Most touchdowns (season)

3-Johnny Rodgers, 1971.

Most touchdowns (career)

7-Johnny Rodgers, 1970-71-72

ALL PURPOSE RUNNING (RUSHING, RECEIVING, KO RETURNS, PUNT RETURNS)

Most yards (game)

289-Rick Berns vs. Missouri, 1978 (255 rushing, 34 receiving, 0 kick returns).

Most yards (season)

2,011—Johnny Rodgers, 1972 (267 rushing, 942 receiving, 618 punt returns, 184 KO returns). Most yards (career)

oss yards (career) 5,586—Johnny Rodgers, 1970-71-72 (745 rushing, 2,479 pass receiving, 1,515 punt returns, 847 KO returns).



Pesek



Lessman



Solich



Fischer

FUMBLE RECOVERIES

Most (game) 2-By many.

Most (season) 5-Dave Butterfield, 1975.

PASS DEFENSE

Most interceptions (game)

3-Dana Stephenson vs. Colorado, 1969.

3—Joe Blahak vs. Kansas St., 1970.

3-Ric Lindquist vs. Kansas St., 1979.

Most interceptions (season) 8-Dana Stephenson, 1969.

Most interceptions (career)

15-Dana Stephenson, 1967-68-69.

Most interception yards (season) 175-Joe Blahak, 1970 (6 ints.).

Most interception yards (career)

233-Bill Kosch, 1969-70-71 (10 ints.).

Most interception touchdowns (season)

3-Dave Mason, 1971 (6 ints.).

Most interception touchdowns (career)

3-Dave Mason, 1969-70-71 (8 ints.).

Longest interception return (touchdown)

95—Willie Greenfield vs. Colorado, 1955.

95-Bill Kosch vs. Texas A&M, 1971.

Longest interception return (no score)

64-Tim Holbrook vs. Kansas St., 1980. Most pass breakups (season)

8-Six players, most-recently by Bret Clark, 1982.

TACKLES

Most unassisted (season)

71-Jerry Murtaugh, 1970.

Most unassisted (career)

157-Steve Damkroger, 1979-80-81-82.

Most assists (season)

95-Lee Kunz, 1977.

Most assists (career)

194-Jerry Murtaugh, 1968-69-70.

Most total tackles (season)

141-Lee Kunz, 1977.

Most total tackles (career)

342-Jerry Murtaugh, 1968-69-70.

Most blocked punts (game)

1-By many (most recently by L. C. Cole vs. Oklahoma St., 1978)

Most blocked punts (season)

3-Wayne Meylan, 1966.

Most blocked punt touchdowns (game)

1-By many (most recently by Larry Young vs. Baylor, 1977).

Most blocked punt touchdowns (season)

2-Wayne Meylan, 1966.



Stephenson



Kosch



Mason



Murtaugh

NEBRASKA TEAM RECORDS (EXCLUDING BOWL GAMES)

OFFENSE

Rushing net yards (game)

677 vs. New Mexico State, 1982

(NCAA record for most yards without a loss).

Rushing net yards (season)

4,732-1982.

Highest rushing average per game

394.3-1982.

Most rushing attempts (season) 764-1982.

Total offense vards (game)

883 vs. New Mexico State, 1982

(NCAA record: 677 rushing, 206 passing).

Total offense vards (season)

6.223-1982 (4.732 rushing, 1.491 passing).

Total offense vards per game

518.6-1982.

Passing net yards (game) 360 vs. Kansas, 1972.

Passing net vards (season)

2.431-1972

Highest passing average per game

221.0-1972 (2,431 yds. in 11 games).

Most pass attempts (game)

42 vs. Iowa State, 1972.

Most pass attempts (season)

306-1972.

Most pass completions (game)

25 vs. Wisconsin, 1973.

Most pass completions (season)

161-1972.

Lowest interception frequency (season-min. 100 atts.) 1.9-1982 (3 in 140).

First downs (game)

43 vs. New Mexico State, 1982 (NCAA record).

First downs rushing (game)

36 vs. New Mexico State, 1982 (NCAA record).

First downs (season)

329-1982.

Most first downs per game (season)

27.4-1982.

Most points (game)

119 vs. Haskell Indians, 1910 (119-0).

Most points (season)

493-1982.

Highest average per game 41.9-1972 (461 points in 11 games).

Fewest points (season)

49-1899 (10 games).

Most consecutive wins

27-1901-1904.

Most consecutive games unbeaten

34-1912-1916.

Longest losing streak

7-1957.

Consecutive games scored in

111-(from 1974 Cotton Bowl to present).

Consecutive games shut out

3-1942.

3-1944.

DEFENSE

Fewest vards rushing (game) Minus 45 yards vs. Kansas St., 1976.

Fewest yards rushing (season) 675-1967 (10 games).

Lowest rushing average per game

67.5-1967 (675 in 10 games). Most yards lost rushing (season)

746 - 1980.

Fewest yards passing season 439-1973 (11 games).

Fewest passing vards per game

39.9-1973 (439 in 11 games). Most interceptions (game)

7 vs. Kansas St., 1970.

Most interceptions (season) 30-1970.

Fewest interceptions (season) 7-1964.

Lowest total offense (season) 1,576-1967 (10 games). Lowest total offense per game (season) 157.7-1976 (10 games). Fewest touchdowns (season)

9 - 1981.

Fewest opponent points (season) 0—1890 (2 game season). 0-1902 (10 game season).

Most shutouts (season) 10-1902.

Most consecutive shutouts (season)

10-1902. Most opponent points (season) 273-1948 (10 games).



TOP NEBRASKA RUSHERS SINCE 1950

(All Positions—Excluding Bowl Games)

(700 Yards or More, Career Total)

Rank	Player	(Last Year)	Att.	Gain	Lost	Net	Avg.
1.	I. M. Hipp	(1979)	495	2.913	99	2.814	5.68
2.	Mike Rozier	()	393	2,670	38	2,632	6.70
3.	Rick Berns	(1978)	440	2,478	29	2,449	5.56
4	Roger Craig	(1982)	407	2,493	47	2,446	6.01
5.	Jeff Kinney	(1971)	545	2,295	51	2,244	4.11
6.	Bobby Reynolds	(1952)	378	2,386	190	2,196	5.80
7.	Javis Redwine	(1980)	304	2,213	52	2.161	7.10
8.	Tony Davis	(1975)	501	2,195	42	2,153	4.29
9.	Monte Anthony	(1977)	463	2,126	49	2.077	4.48
10.	Joe Orduna	(1970)	489	2,070	102	1,968	4.02
11.	Harry Wilson	(1966)	339	1.817	74	1,743	5.14
12,	Andra Franklin	(1980)	324	1.753	15	1,738	5.36
13,	Bob Smith	(1954)	321	1,617	70	1,547	4.81
14.	Dick Davis	(1968)	349	1,564	87	1.477	4.23
15.	John O'Leary	(1975)	293	1,461	37	1,424	4.86
16.	Bill Thornton	(1962)	295	1,388	60	1,328	4.50
17.	Craig Johnson	(1980)	203	1.293	20	1,273	6.27
18.	Willie Ross	(1963)	243	1,265	63	1,202	4.94
19.	Willie Greenlaw	(1956)	214	1,254	90	1.164	5.43
20.	Jerry Brown	(1957)	226	1.094	8	1.088	4.81
21.	Frank Solich	(1965)	209	1.117	32	1.085	5.19
22.	Ben Gregory	(1967)	266	1,107	45	1.062	4.01
23.	Gary Dixon	(1972)	269	1.042	35	1.007	3.74
24.	Rudy Johnson	(1963)	187	1.019	.12	987	5.27
25.	Kent McCloughan	(1964)	202	988	59	929	4.59
26.	Bill Olds	(1972)	148	955	34	921	6.22
27.	Larry Naviaux	(1958)	219	984	76	908	4.14
28.	Dodie Donnell	(1977)	195	881	9	872	4.47
29.	Ron Kirkland	(1966)	139	825	17	808	5.81
30.	Pat Fischer	(1960)	229	984	182	802	3.50
31.	Turner Gill	()	181	944	158	786	4.34
	Jeff Quinn	(1980)	209	989	203	786	3.87
33.	John Bordogna	(1953)	337	1,298	516	782	2.32
34.	Dan Schneiss	(1970)	160	783	4	779	4.86
35.	Tim Wurth	(1979)	127	761	5	756	5.95
36.	Carroll Zaruba	(1959)	161	788	39	749	4.65
37.	Ron Clark	(1954)	112	783	34	749	6.68
38.	Johnny Rodgers	(1972)	130	833	88	745	5.73
39,	Pete Tatman	(1966)	183	730	4	726	3.96
40.	Rex Fischer	(1955)	188	901	182	719	3.82

NEBRASKA RUSHING RECORDS (Modern Times) QUARTERBACKS

CARRIES

Most Carries, One Game-25, John Bordogna vs. Iowa State, 1952

Most Carries, Season-149, John Bordogna, 1952.

Most Carries, Career-337, John Bordogna, 1951-52-53.

Season Carries

149. John Bordogna, 1952
133. Rex Fisher, 1955

108, John Bordogna, 1951

Jeff Quinn, 1980 107, Jerry Tagge, 1971

104. Dennis Claridge, 1962.

Career Carries

337, John Bordogna, 1951-52-53

255, Jerry Tagge, 1969-70-71

236, Dennis Claridge, 1961-62-63

209, Jeff Quinn, 1977-78-79-80

188, Rex Fischer, 1953-54-55

181, Turner Gill, 1980-81-82

161, Turner Gill, 1

VARDAGE

Most Yards, One Game-143, John Bordogna vs. Iowa State, 1952.

Most Yards, Season-599, Rex Fischer, 1955.

Most Yards, Career-786, Jeff Quinn, 1977-78-79-80

Season Yardage

Season Touchdowns

599, Rex Fischer, 1955

576, John Bordogna, 1952.

497. Turner Gill, 1982

370. Dennis Claridge, 1962

348, Jeff Quinn, 1980

314, Jerry Tagge, 1971

Career Yardage

786, Jeff Ouinn, 1977-78-79-80

Turner Gill. 1980-81-82

782. John Bordogna, 1951-52-53 719. Rex Fischer, 1953-54-55

624, Dennis Claridge, 1961-62-63

TOUCHDOWNS

Most Touchdowns, One game-3, Dennis Claridge vs. Iowa State, 1962.

Most Touchdowns, Season-10, Dennis Claridge, 1962.

Most Touchdowns, Career-18, Dennis Claridge, 1961-62-63;

Jerry Tagge, 1969-70-71.

Career Touchdowns

10. Dennis Claridge, 1962

8. Jerry Tagge, 1971 John Bordogna, 1952

7. Dennis Claridge, 1963

6. John Bordogna, 1953 Tom Sorley, 1978

Jeff Quinn, 1980

18. Dennis Claridge, 1961-62-63

16. John Bordogna, 1951-52-53 15. lerry Tagge, 1969-70-71

10. leff Quinn, 1978-79-80

9. Bob Churchich, 1965-67 Tom Sorley, 1978

FULLBACKS

CARRIES

Most Carries, One Game-25, Jerry Brown vs. Baylor, 1956.

Most Carries, Season-162, Dick Davis, 1967.

Season Carries

Most Carries, Career—348, Dick Davis, 1966-67-68.

Career Carries

162. Dick Davis, 1967

158, Dick Davis, 1968

Tony Davis, 1975

129, Jerry Brown, 1956

123, Tony Davis, 1974

120. Andra Franklin, 1980

349. Dick Davis, 1966-67-68

324. Andra Franklin, 1977-78-79-80

281. Tony Davis, 1973-74-75

226. Jerry Brown, 1955-56-57

212. Dodie Donnell, 1975-76-77

187. Rav Novak, 1951-52-53

YARDAGE

Most Yards, One Game-204, Frank Solich vs. Air Force, 1965.

Most Yards, Season-717, Dick Davis, 1967.

Most Yards, Career-1,738, Andra Frankin, 1977-78-79-80.

Season Yardage

717, Dick Davis, 1967

690, Jerry Brown, 1956

678, Andra Franklin, 1980

619, Tony Davis, 1975

606, Dick Davis, 1968 580, Frank Solich, 1965

Career Yardage 1.738. Andra Franklin, 1977-78-79-80

1.477, Dick Davis, 1966-67-68

1.145, Tony Davis, 1974-75

1.088, Jerry Brown, 1955-56-57

1.085, Frank Solich, 1963-64-65

908. Bill Olds. 1970-71-72

TOUCHDOWNS

Most Touchdowns, One Game-2, Ray Novak vs. South Dakota, 1952, Doug Wilkening vs. Oklahoma, 1982.

Most Touchdowns, Season-8, Doug Wilkening, 1982.

Most Touchdowns, Career—11, Pete Tatman, 1964-65-66.

Season Touchdowns

8, Doug Wilkening, 1982

7. Phil Bates, 1981

6, Pete Tatman, 1965

5, Jerry Brown, 1956 4, Ray Novak, 1952

Andra Franklin, 1979

Career Touchdowns

11. Pete Tatman, 1964-65-66

10. Andra Franklin, 1977-78-79-80

8. Doug Wilkening, 1979-81-82

7. Ray Novak, 1951-52-53

Phil Bates, 1980-81

I-BACKS-HALFBACKS

CARRIES

Most Carries, One Game-36, Rick Berns vs. Missouri, 1978.

Most Carries, Season-254, Tony Davis, 1973.

Most Carries, Career-545, Jeff Kinney, 1969-70-71.

Season Carries

Career Carries

254, Tony Davis, 1973

242. Mike Rozier, 1982

222, Jeff Kinney, 1971

198, Bob Reynolds, 1950

197, I. M. Hipp, 1977

187, Joe Orduna, 1970

545, Jeff Kinney, 1969-70-71

495, LM. Hipp, 1927-78-79

489. Joe Orduna, 1967-68-69

463, Monte Anthony, 1974-75-76-77

440, Rick Berns, 1976-77-78

407. Roger Craig. 1979-80-81-82

YARDAGE

Most Yards, One Game—255, Rick Berns vs. Missouri, 1978.

Most Yards, Season-1,689, Mike Rozier, 1982.

Most Yards, Career—2,814, I.M. Hipp, 1977-78-79.

Season Yardage

1,689, Mike Rozier, 1982

1,342, Bob Reynolds, 1950

1,301, I. M. Hipp, 1977

1,119, Jarvis Redwine, 1980

1,060, Roger Craig, 1981

1,042, Jarvis Redwine, 1979

1.037, Jeff Kinney, 1971 1.008, Tony Davis, 1973

Career Yardage

2,814, I.M. Hipp, 1977-78-79

2.632. Mike Rozier, 1981-82

2,449, Rick Berns, 1976-77-78

2,446, Roger Craig, 1979-80-81-82

2,244, Jeff Kinney, 1969-70-71

2.169. Bob Reynolds, 1950-51-52

2.161. Jarvis Redwine, 1979-80

2.077, Monte Anthony, 1974-75-76-77

TOUCHDOWNS

Most Touchdowns, One Game-4, Joe Orduna vs. Kansas State, 1970; Jeff Kinney vs. Oklahoma, 1971;

Rick Berns vs. Hawaii, 1976:

I. M. Hipp vs. Indiana, 1978.

Mike Rozier vs. Oklahoma State, 1982.

Most Touchdowns, Season-20, Bob Reynolds, 1950.

Most Touchdowns, Career-30, Rick Berns, 1976-77-78.

Season Touchdowns

62, Mike Rozier vs. New Mexico State

20. Bob Reynolds, 1950 16. leff Kinney, 1971

15, Roger Craig, 1980 Mike Rozier, 1982

12, Joe Orduna, 1970 Tony Davis, 1973

Longest Run, No TD

39. Phil Bates vs. Kansas

33, Rick Berns vs. Hawaii

73, I. M. Hipp vs. Indiana

48, Rick Berns vs. Colorado

41. Curtis Craig vs. Kansas

58, Bill Olds vs. Iowa State

41. Joe Orduna vs. Missouri

23, Ernie Sigler vs. Wyoming

47. Dick Davis vs. Minnesota

43, Frank Vactor vs. USC

69. Roger Craig vs. Kansas State 50, Andra Franklin vs. Missouri

Kenny Brown vs. Colorado

55, Monte Anthony vs. Colorado

40, Ritch Bahe vs. Wisconsin

72. Ieff Moran vs. Kansas State

Year

1982

1981

1980

1979

1978

1977

1976

1975

1974

1973

1972

1971

1970

1969

1968

1967

Career Touchdowns

30. Rick Berns, 1976-77-78

29, Jeff Kinney, 1969-70-71 27. Bob Reynolds, 1950-51-52

26, Roger Craig, 1979-80-81-82

24. Joe Orduna, 1967-68-70

21, I.M. Hipp, 1977-78-79

Longest TD Run

80. Jeff Smith vs. Iowa

94, Roger Craig vs. Florida State

93. Mike Rozier vs. Kansas State 89. Jarvis Redine vs. Oklahoma

94. Craig Johnson vs. Kansas

82. Rick Berns vs. Missouri.

82, I. M. Hipp vs. Kansas State

56. Rick Berns vs. Hawaii

40. John O'Leary vs. Missouri

48, Monte Anthony vs. Minnesota

43. Tony Davis vs. UCLA

28. Don Westbrook vs. Missouri

67. Bill Olds vs. Texas A&M

67. Joe Orduna vs. So. California

24. Jeff Hughes vs. Minnesota

28, Joe Orduna vs. Kansas

27, Joe Orduna vs. Colorado

(Single-game bests, 1962-82)

Total Offense (550-yard minimum)

883 New Mexico State, 1982 799 Colorado, 1978

719 Colorado, 1981 674 Kansas State, 1981

655 Hawaii, 1976 641 Colorado, 1978 613 Indiana, 1978

612 Kansas State, 1973 611 Kansas, 1979 603 Missouri, 1971

596 Oklahoma State, 1979

587 Minnesota, 1969 587 Kansas, 1977

575 Hawaii, 1982

569 New Mexico St., 1979 565 Iowa State, 1970

563 Northwestern, 1974

560 Oklahoma State, 1980 556 Oklahoma State, 1972

551 Utah State, 1979

Rushing Offense (400-yard minimum)

677 New Mexico State, 1982

550 Kansas, 1977 541 Colorado, 1981

516 Kansas, 1978 479 Hawaii, 1982

463 Colorado, 1978

462 Kansas State, 1981 455 Utah State, 1979

452 Colorado, 1979 446 Colorado, 1982

434 Kansas State, 1973

433 Oklahoma State, 1979

430 Kansas, 1979 428 Hawaii, 1976 426 Kansas, 1982

422 Oklahoma State, 1982

419 Kansas, 1965 415 Indiana, 1978

411 Kansas, 1971 405 Oklahoma State, 1980

403 Colorado, 1980 402 Minnesota, 1974 360 Kansas, 1972

(220-yard minimum) 338 Oklahoma State, 1972

329 Missouri, 1972 314 Utah, 1968

Passing Offense

297 Wisconsin, 1973 283 Kansas, 1978

271 Colorado, 1978 250 Kansas State, 1978

239 Penn State, 1982 232 Penn State, 1979

227 Hawaii, 1976

223 Washington State, 1977

NU'S SINGLE-GAME RUSHING CHART

Sala Sala D	982 (Top 50)		
YARDS 255	PLAYER Rick Berns	OPPONENT	YEAR
254	I. M. Hipp	Missouri Indiana	1978
251	Mike Rozier	Oklahoma State	1977
234	Roger Craig	Florida State	1982
212	Mike Rozier	Colorado	1981
211	Rick Berns		1982
207		Hawaii	1976
206	I. M. Hipp	Kansas State	1977
204	Jarvis Redwine Mike Rozier	Colorado	1979
204	Frank Solich	Kansas State	1982
204		Air Force	1965
192	I. M. Hipp	Kansas	1977
	Craig Johnson	Kansas	1978
189	Jarvis Redwine	Penn State	1980
183	Roger Craig	Kansas State	1980
183	I, M. Hipp	Kansas State	1978
179	Jarvis Redwine	Utah	1980
179	Mike Rozier	Kansas	1981
176	Roger Craig	Colorado	1980
172	I. M. Hipp	Colorado	1977
171	Jeff Kinney	Oklahoma	1971
167	I. M. Hipp	Utah State	1979
165	I. M. Hipp	Iowa State	1977
160	Harry Wilson	Oklahoma	1965
157	Jarvis Redwine	Kansas	1979
157	Monte Anthony	Colorado	1974
154	I. M. Hipp	Californía	1978
153	Jarvis Redwine	Iowa	1980
153	Rick Berns	Washington State	1977
153	Mike Rozier	Kansas State	1981
152	Jarvis Redwine	Oklahoma	1980
149	Mike Rozier	New Mexico State	1982
147	Tony Davis	UCLA	1973
147	Ron Kirkland	Kansas	1965
145	Jarvis Redwine	Florida State	1980
145	Joe Orduna	Oklahoma State	1968
139	Mike Rozier	Missouri	1982
138	Craig Johnson	Kansas	1979
135	Joe Orduna	USC	1970
132	Rick Berns	Colorado	1978
129	Jarvis Redwine	Missouri	1980
129	Jeff Moran	Kansas State	1972
128	Rick Berns	Alabama	1977
127	Roger Craig	Hawaii	1982
127	Mike Rozier	Iowa	1982
127	Rick Berns	Colorado	1976
127	Jeff Kinney	Oklahoma	1969
127	Dick Davis	Oklahoma	1967
126	Jeff Smith	New Mexico State	1982
126	Tony Davis	Florida (Sugar Bowl)	1974
126	Rudy Johnson	Missouri	1963

260

TOP PASSERS SINCE 1950

(200 Yards or More, Career Total-Excluding Bowl Games)

Rank	Player	(Last Year)	Att.	Comp.	Pct.	Int.	Int. Fre.	Yds.	TD
1.	Dave Humm	(1974)	637	353	.554	36	5.6	5,035	41
2.	Jerry Tagge	(1971)	581	348	.598	19	3.2	4,704	32
3.	Vince Ferragamo	(1976)	389	224	.575	13	3.3	3.224	32
4.	Bob Churchich	(1966)	408	220	.539	23	5.6	2,935	19
5.	Tom Sorley	(1978)	256	148	.558	13	4.9	2,230	15
6.	Jeff Quinn	(1980)	254	147	.578	11	4.3	2,005	18
7.	Frank Patrick	(1969)	300	143	.477	18	6.0	1.860	8
8.	Turner Gill	()	258	137	.531	7	2.7	1,801	11
9.	Dennis Claridge	(1963)	307	129	420	14	4.5	1,760	10
10.	John Bordogna	(1953)	271	113	417	20	7.3	1,618	6
11.	Van Brownson	(1971)	237	128	.540	9	3.7	1.455	12
12.	Fred Duda	(1965)	202	84	.416	16	7.9	1,161	8
13.	Ernie Sigler	(1968)	147	74	.503	6	4.0	923	5
14.	Tim Hager	(1979)	106	56	.528	4	3.7	865	7
15.	Fran Nagle	(1950)	95	46	.484	6	6.3	706	9
16,	Randy Garcia	(1978)	114	45	.394	5	4.3	680	3
17.	Steve Runty	(1973)	73	41	.561	9	12.3	649	8
18.	Don Erway	(1956)	100	42	420	6	6.0	648	.5
19.	Terry Luck	(1975)	102	53	.539	2	1.9	637	7
20.	Mark Mauer	(1981)	80	41	.513	4	5.0	537	6
21.	Willie Greenlaw	(1956)	54	22	.407	8	14.8	390	3
22.	Harry Tolly	(1960)	108	38	.352	15	13.8	364	4
23.	Don Norris	(1953)	87	37	.391	9	10.3	360	2
24.	Roy Stinnett	(1958)	44	20	.455	14	31.8	311	1

HUSKER PASSING RECORDS (Modern Times)

QUARTERBACKS

ATTEMPTS

Most attempts, one game-42, Dave Humm vs. Iowa State, 1972. Most attempts, season-266, Dave Humm, 1972. Most attempts, career-637, Dave Humm, 1972-73-74.

Season Attempts

266, Dave Humm, 1972 254, Vince Ferragamo, 1976 239, Jerry Tagge, 1971 196, Dave Humm, 1973

177, Jerry Tagge, 1969 175, Dave Humm, 1974

Career Attempts

637, Dave Humm, 1972-73-74 581, Jerry Tagge, 1969-70-71

408, Bob Churchich, 1964-65-66

389, Vince Ferragamo, 1975-76 307, Dennis Claridge, 1961-62-63

300. Frank Patrick, 1967-68-69

COMPLETIONS

Most completions, one game-25, Dave Humm vs. Wisconsin, 1975. Most completions, season-145, Vince Ferragamo, 1976. Most completions, career—353, Dave Humm, 1972-73-74.

Season Completions

145, Vince Ferragamo, 1976 143. Jerry Tagge, 1971 Dave Humm, 1972

140, Dave Humm, 1973

109, Tom Sorley, 1978 104, Jerry Tagge, 1970

Career Completions

353, Dave Humm, 1972-73-74 348, Jerry Tagge, 1969-70-71 224, Vince Ferragamo, 1975-76

220, Bob Churchich, 1964-65-66

148. Tom Sorley, 1976-77-78 147, Jeff Quinn, 1978-79-80

HUSKER PASSING RECORDS (Modern Times) (Cont.)

PERCENTAGE

Best percentage, one game—.917, Turner Gill vs. Kansas State, 1982 (11-12). Best percentage, season—.653, Van Brownson, 1970 (47-72). Best percentage, career—.598, Jerry Tagge, 1969-70-71 (348-581).

Career Percentage (min. 75 att.)

.598. Jerry Tagge, 1969-70-71 (348-581) .578. Jeff Quinn. 1978-79-80 (147-254) .575. Vince Ferragamo. 1975-76 (224-389) .561. Steve Runty, 1971-72-73 (46-83) .558. Tom Sorley. 1976-77-78 (148-256) .554. Dave Humm, 1972-73-74 (353-637)

YARDS

Most yards, one game—297, Dave Humm vs. Wisconsin, 1973. Most yards, season—2,074, Dave Humm, 1972. Most yards, career—5,035, Dave Humm, 1972-73-74.

Season Yards

2,074. Dave Humm, 1972 2,071. Vince Ferragamo, 1976 2,019. Jerry Tagge, 1971 1,571. Tom Sorley, 1978 1,526. Dave Humm, 1973 1,526. Dave Humm, 1974

Career Yards

5,035, Dave Humm, 1972-73-74 4,704, Jerry Tagge, 1969-1970-71 3,224, Vince Ferragamo, 1975-76 2,935, Bob Churchich, 1964-65-66 2,230, Tom Sorley, 1976-77-78 2,005, Jeff Quinn, 1978-79-80

TOUCHDOWNS

Most TDs, one game—4, Dave Humm vs. Kansas, 1972; Vince Ferragamo vs. TCU, Kansas State, 1976; Turner Gill vs. Colorado, 1981. Most TDs, season—20, Vince Ferragamo, 1976. Most TDs, career—41, Dave Humm, 1972-73-74.

Season TDs

Vince Fertagamo. 1976
 Dave Humm, 1972
 Jerry Tagge. 1971
 Jeff Quinn, 1980
 Tom Sorley, 1978
 Jerry Tagge. 1970
 Dave Humm, 1973-74

Career TDs

41. Dave Humm, 1972-73-74
32. Vince Ferragamo, 1975-76
Jerry Tagge, 1969-70-71
20. Turner Gill. 1980-81-82
19. Bob Churchich, 1964-65-66
18. Jeff Quinn, 1978-78-80

COLLEGE FOOTBALL'S TOP 10 RIVALRIES

Rivalry	Games Played
1. Lehigh-Lafayette	118
2. Princeton-Yale	105
3. Harvard-Yale	99
4. Minnesota-Wisconsin	92
Richmond-William and Mary	92
6. Kansas-Missouri	91
7. Cornell-Pennsylvania	89
Kansas-Nebraska	89
Texas-Texas A&M	89
TCU-Baylor	89

TOP PASS RECEIVERS SINCE 1950

(All Positions—Excludes Bowl Games)

(Minimum 20 receptions)

Rank	Player	(Last Year)	Caught	Yards	Avg./Catch	TD
1.	Johnny Rodgers	(1972)	143	2,479	17.3	26
2.	Jeff Kinney	(1971)	81	864	10.6	:3
3.	Guy Ingles	(1970)	74	1,157	15.6	11
4.	Tim Smith	(1979)	72	1,089	15.1	7
5.	Tom Penney	(1968)	72	988	13.7	2
6.	Dennis Richnafsky	(1967)	67	762	11.4	5
7,	Todd Brown	(1982)	65	1,092	16.8	12
8.	Jerry List	(1972)	61	901	14.8	:5
9.	Bobby Thomas	(1976)	56	1,083	19.3	14
10,	Chuck Malito	(1976)	56	1.057	18.9	8
11	Junior Miller	(1979)	55	1.045	19.0	12
12.	Jim McFarland	(1969)	53	625	11.8	4
13.	Tony Davis	(1975)	53	499	9.4	4.
14.	Freeman White	(1965)	51	871	17.1	8
15.	Frosty Anderson	(1973)	45	898	20.0	13
16.	Dave Shamblin	(1976)	45	806	17.9	4
17.	Ritch Bahe	(1974)	45	620	13.8	2
18.	Jamie Williams	(1982)	44	516	11.7	7
19.	Tony leter	(1965)	42	609	14.5	3.
20.	Ken Spaeth	(1977)	42	563	13.5	6
21.	Kenny Brown	(1979)	41	690	16.8	-4
22.	Dennis Morrison	(1967)	41	553	13.5	2
23.	Bob Revelle	(1973)	41	509	12.4	4
24.	Larry Frost	(1969)	39	560	14.4	2
25.	Harry Wilson	(1966)	36	478	13.3	3
26.	Ben Gregory	(1967)	36	456	12,7	4
27.	Don Westbrook	(1974)	35	528	15.1	7
28.	Dan Schneiss	(1970)	34	322	9.5	3
29.	Frank Simon	(1951)	33	539	16.3	3
30.	Anthony Steels	(1981)	33	486	14.7	3
31.	Woody Cox	(1971)	32	439	13.7	3
32.	Rick Berns	(1978)	31	252	8.1	2
33.	Andy Loehr	(1953)	30	483	16.1	2
34.	Larry Mushinskie	(1975)	28	429	15.3	2
35.	Joe Orduna	(1970)	28	262	9.4	1
36.	Irving Fryar	(1	27	416	15.2	3
37.	Dick Davis	(1968)	27	323	12.0	1
38.	Jeff Finn	(1980)	27	303	11.2	
39.	Curtis Craig	(1977)	26	301	11.6	2
40.	Brent Longwell	(1973)	26	293	11.4	3 2 2
41.	John O'Leary	(1975)	26	255	9.8	3
42.	Kent McCloughan	(1964)	21	346	16.5	4
43.	Dick Callahan	(1963)	20	371	18.5	- 1
44.	Clay White	(1960)	20	263	13.2	1

HUSKER RECEIVING RECORDS (Modern Times) TIGHT ENDS

RECEPTIONS

Most Receptions, One Game—7, Jim McFarland vs. Texas A&M. 1969. Most Receptions, Season—30, Junior Miller, 1978; Jim McFarland, 1969. Most Receptions, Caree—64, Jerry List, 1970-71-72.

Season Receptions

Junior Miller, 1978
 Jim McFarland, 1969

Ken Spaeth, 1977
 Jim McFarland, 1968

22, Dennis Morrison, 1966 Jamie Williams, 1981

Career Receptions

64. Jerry List, 1970-71-72

55, Junior Miller, 1977-78-79

53. lim McFarland, 1968-69

44. Jamie Williams, 1979-80-81-82

Ken Spaeth, 1975-76-77
 Tony Jeter, 1963-64-65

HUSKER RECEIVING RECORDS

(MODERN TIMES) (Cont.)

VARDAGE

Most Yards, One Game-124, Junior Miller vs. Kansas State, 1978.

Most Yards, Season-609, Junior Miller, 1978.

Most Yards, Career-1.045, Junior Miller, 1977-78-79

Season Yardage

560, Junior Miller, 1978

409, Junior Miller, 1979

381, Jim McFarland, 1969

347, Jerry List, 1971

339. lerry List, 1972

300, Ken Spaeth, 1977

Career Yardage

1,045, Junior Miller, 1977-78-79

926. Jerry List, 1970-71-72

625, Jim McFarland, 1968-69

609. Tony Jeter, 1963-64-65.

563, Ken Spaeth, 1975-77

553, Dennis Morrison, 1966-67

TOUCHDOWNS

Most Touchdowns, One Game-2, Tony Jeter vs. Alabama, 1966 Orange Bowl; Junior Miller vs. Kansas, 1978, Penn State, 1979 and Iowa State, 1979.

Most Touchdowns, Season-7, Junior Miller, 1979.

Most Touchdowns, Career-12, Junior Miller, 1977-78-79.

Season Touchdowns

7. Junior Miller, 1979

5, Junior Miller, 1978

Brad Jenkins, 1975 4. Jim McFarland, 1968

Ken Spaeth, 1976

Jamie Williams, 1981

Career Touchdowns 12. Junior Miller, 1977-78-79

7. Jamie Williams, 1979-80-81-82

6. Brad Jenkins, 1974-75

Ken Spaeth, 1975-76-77

5, Jerry List, 1970-71-72

4. Jim McFarland, 1968-69

SPLIT ENDS

RECEPTIONS

Most Receptions, One Game-14, Dennis Richnafsky vs. Kansas State, 1967.

Most Receptions, Season-36, Dennis Richnafsky, 1967.

Most Receptions, Career-74, Guy Ingles, 1968-69-70.

Season Receptions

36. Dennis Richnafsky, 1967

34. Guy Ingles, 1970

30. Chuck Malito, 1976

Dave Shamblin, 1976

Tim Smith, 1979

Bobby Thomas, 1976

Todd Brown, 1980

Career Receptions 74. Guy Ingles, 1968-69-70

72, Tim Smith, 1977-78-79

Tom Penney, 1966-67-68

67. Dennis Richnafsky, 1965-66-67

65. Todd Brown, 1979-80-81-82

56. Bobby, Thomas, 1974-75-76

Chuck Malito, 1974-75-76

YARDAGE

Most Yards, One Game-166, Chuck Malito vs. Hawaii, 1976.

Most Yards, Season-615, Chuck Malito, 1976.

Most Yards, Career-1,157, Guy Ingles, 1968-69-70.

Season Yardage

615, Chuck Malito, 1976

603, Guy Ingles, 1970

561, Bobby Thomas, 1976

504, Frosty Anderson, 1973

501, Bobby Thomas, 1975 486, Dave Shamblin, 1976

Career Yardage

1.157. Guy Ingles, 1968-69-70

1,127, Bobby Thomas, 1974-75-76

1.092, Todd Brown, 1979-80-81-82

1,089, Tim Smith, 1977-78-79

1,083, Bobby Thomas, 1974-75-76

1.057, Chuck Malito, 1974-75-76

TOUCHDOWNS

Most Touchdowns, One Game-3, Frosty Anderson vs. Minnesota, 1973. Most Touchdowns, Season-8, Guy Ingles, 1970; Frosty Anderson, 1973. Most Touchdowns, Career-14, Bobby Thomas, 1974-75-76.

Season Touchdowns

8. Guy Ingles, 1970 Frosty Anderson, 1973

7. Bobby Thomas, 1975 Bobby Thomas, 1976

6. Freeman White, 1965

5. Todd Brown, 1980

Career Touchdowns

14. Bobby Thomas, 1974-75-76 13, Frosty Anderson, 1971-72-73

12. Todd Brown, 1979-80-81-82

11, Guy Ingles, 1968-69-70

9. Chuck Malito, 1974-75-76

8. Freeman White, 1963-64-65

WINGBACKS

RECEPTIONS

Most Receptions, One Game-10, Johnny Rodgers vs. Kansas State, 1971. Most Receptions, Season-55, Johnny Rodgers, 1972. Most Receptions, Career-143, Johnny Rodgers, 1970-71-72,

Season Receptions

55, Johnny Rodgers, 1972

53, Johnny Rodgers, 1971

35. Johnny Rodgers, 1970 33. Don Westbrook, 1974

30. Ritch Bahe, 1973

Career Receptions

143. Johnny Rodgers, 1970-71-72

45. Ritch Bahe, 1972-73-74

41. Kenny Brown, 1975-77-78-79

35. Don Westbrook, 1973-74

33. Anthony Steels, 1979-80-81

YARDAGE

Most Yards, One Game—128, Johnny Rodgers vs. Kansas, 1972. Most Yards, Season-942, Johnny Rodgers, 1972. Most Yards, Career-2.479, Johnny Rodgers, 1970-71-72.

Season Yardage

942 Johnny Rodgers, 1972

872, Johnny Rodgers, 1971 665, Johnny Rodgers, 1970

508, Don Westbrook, 1974

406. Ritch Bahe, 1973

367, Kenny Brown, 1978

Career Yardage

2,479, Johnny Rodgers, 1970-71-72 690, Kenny Brown, 1975-77-78-79

620. Ritch Bahe. 1972-73-74

528. Don Westbrook, 1973-74 486, Anthony Steels, 1979-80-81

416. Irving Fryar, 1981-82

TOUCHDOWNS

Most Touchdowns, One Game-3, Johnny Rodgers vs. Minnesota, 1971. Most Touchdowns, Season-11, Johnny Rodgers, 1971. Most Touchdowns, Career-26, Johnny Rodgers, 1970-71-72.

Season Touchdowns

11, Johnny Rodgers, 1971

8, Johnny Rodgers, 1972 7. Johnny Rodgers, 1970

Don Westbrook, 1974

Career Touchdowns

26. Johnny Rodgers, 1970-71-72

7, Don Westbrook, 1973-74

4. Ritch Bahe, 1972-73-74

Kenny Brown, 1975-77-78-79 3, Anthony Steels, 1979-80-81

Irving Fryar, 1980-81-82

TOP 50 SCORERS SINCE 1950

(Excluding Bowl Games)

Rank	Player	(Last Year)	TD	Extra P Kick—		Field Goal	Total
1.	Johnny Rodgers	(1972)	45	0-0	0	0-0	270
2.	Bobby Reynolds	(1952)	28	40-49	0	1-2	211
3.	Rich Sanger	(1973)	0	149-161	0	18-35	203
4.	Kevin Seibel	(1982)	0	151-156	0	16-30	199
5.	Jeff Kinney	(1971)	32	0-0	1	0-0	194
6.		(1978)	30	0-0	0	0-0	180
7.	Joe Orduna	(1970)	27	0-0	1	0-0	164
8	Roger Craig	(1982)	26	0	0	0	156
9.	Paul Rogers	(1970)	0	89-96	0	20-47	149
10.	Mike Rozier	()	23	0	0	0	138
11.	Billy Todd	(1978)	0	70-71	0	22-34	136
12.	Tony Davis	(1975)	21	0-0	2	0-0	130
13.	I. M. Hipp	(1979)	21	0-0	1	0-0	
14.	Mike Coyle	(1974)	0	78-84	o	15-28	128
15.	Dennis Claridge	(1963)	18	0-0	2	0-0	112
16.	Kent McCloughan	(1964)	18	0-0	1	0-0	
17.	Jarvis Redwine	(1980)	18	0-0	0	0-0	110
	Monte Anthony	(1976)	18	0-0	0	0-0	108
19.	John O'Leary	(1975)	17	0-0	0	0-0	-
	Craig Johnson	(1980)	17	0-0	0	0-0	102
21:	John Bordogna	(1953)	16	4-6	n	0-0	200
22.	Bill Thornton	(1962)	14	0-0			100
23.	Jerry Tagge	(1971)	15	0-0	4	0-0	92
	Bobby Thomas	(1976)	15	0-0	0	0-0	90
	Larry Wachholtz	(1966)	1	60-67		0-0	90
26.	Gary Dixon	(1972)	14	1000	0	8-14	90
200	Harry Wilson		14	0-0	144	0-0	84
28.	Dean Sukup	(1966)		0-0	0	0-0	84
20.	Al Eveland	(1979)	0	46-50	0	12-16	82
30.	Ben Gregory	(1976)	40	46-50	0	12-18	82
31.	Frosty Anderson	(1967)	13	0-0	1	0-0	80
32.	Iunior Miller	(1973)	13	0-0	0	0-0	78
33.	Dave Humm	(1979)	12	0-0	2	0-0	76
33.	Guy Ingles	(1974)	12	0-0	1	0-0	74
35.	Ray Novak	(1970)	12	0-0	1	0-0	74
36.	Willie Greenlaw	(1953)	10	7-9	0	2-2	73
30.		(1956)	12	0-0	0	0-0	72
38.	Don Erway Todd Brown	(1956)	8	15-24	0	3-3	72
39.	Van Brownson	(1982)	12	0	O	0	72
59.	Pete Tatman	(1971)	11	0-0	0	0-0	66
		(1966)	11	0-0	O	0-0	66
	Don Westbrook	(1974)	11	0-0	0	0-0	66
400	Dave Gillespie	(1976)	11	0-0	0	0-0	66
43.	Fred Duda	(1965)	10	0-0	2	0-0	64
44.	Tom Sorley	(1978)	10	0-0	1	0-0	62
72	Rudy Johnson	(1963)	9	8-11	0	0-0	62
46.	Bob Churchich	(1966)	10	0-0	0	0-0	60
	Andra Franklin	(1980)	10	0-0	0	0-0	60
	Jeff Quinn	(1980)	10	0-0	0	0-0	60
49.	Willie Ross	(1963)	9	0-0	2	0-0	58
50.	Ron Meade	(1960)	1	27-38	0	7-7	54
	Frank Solich	(1965)	9	11-0	0	D+0	54
	Irving Fryar	()	9	0	0	0	54



NEBRASKA FROSH SEASON RECORDS

TEAM

(OFFENSE)

Most First Downs-115 in 1975.

Most Yards Rushing-1,787 in 1978.

Most Passes Attempted-108 in 1970.

Most Passes Completed-61 in 1970.

Most Passes Had Intercepted-9 in 1969.

Fewest Passed Intercepted by Opponent-1 in 1966.

Most Yards Passing-1,060 in 1980.

Most Yards, Total Offense-2,580 in 1980.

Most Points-257 in 1980.

Best Punt Average—16 for 41.5 in 1966.

Most fumbles Lost-17 in 1979.

(DEFENSE)

Fewest First Downs-38 in 1966.

Fewest Yards Rushing-248 in 1982.

Fewest Passes Attempted-70 in 1974.

Fewest Passes Completed—23 in 1974.

Fewest Yards Passing-324 in 1974.

Fewest Yards Total Offense-692 in 1974.

Fewest Points per Game (min. 4 games)-3.6 in 1975.

Lowest Punt Average-38 for 29.7 in 1976.

Most Fumbles Lost by Opponent-16 in 1979.

Most Pass Interceptions by Nebraska-13 in 1978 and 1982.

(RUSHING)

Most Attempts-91, Tim Wurth, 1976.

Most Net Yards Rushing-561, Walter Wallace, 1978.

Best Rushing Average—14.2, Tom Vergith, 1978 (7 carries for 110 yards).

(PASSING)

Most Passes Attempted-92, Dave Humm, 1970.

Most Passes Completed-53, Dave Humm, 1970.

Most Yards Passing-771, Dave Humm, 1970.

(TOTAL OFFENSE)

Most Yards, Total Offense-979, Turner Gill, 1980.

(PASS RECEIVING)

Most Passes Caught-19, Rocke Loken, 1973.

Most Yards Pass Receiving-432, Irving Fryar, 1980.

(SCORING)

Most Touchdowns-8, Will Curtis, 1981.

Most PAT Kicks-27, Dean Sukup, 1975.

Best PAT Percentage—1.000; John Starkebaum, (8-8), 1970; King Block (11-11), 1973; Dale Klein (20-20), 1982.

Most Field Goals-6, Dale Klein (8 att.), 1982.

Most Points-48, Will Curtis, 1981.

Continued next page

(FRESHMAN RECORDS (CONT.)

(PASS INTERCEPTIONS)

Most Interceptions—3, Sam Beechner, 1965; Tom McClelland, 1967; Tim Lempke, 1975.

(PUNTING)

Best Average-40.1 (9 punts), Bill Bomberger, 1966.

MEMORIAL STADIUM KEEPS EXPANDING

Boasting one of the largest stadiums in the country and one of the nation's most beautiful press facilities, the University of Nebraska is adding to the Bob Devaneyera improvement program with a huge new weight-training room in the West Stadium and a new visitors' lockerroom in the Schulte Field House.

Here is the chronological order of Memorial Stadium expansions and improve-

ments from the original 38,000-seat structure.

1964—South end zone section installed, making the stadium a horseshoe, raising capacity to the 48,000 mark.

1965—Center portion of north end-zone section added, raising capacity to

more than 53,000.

1966—Both wings of the north end-zone added, raising capacity to more than 65,000 and making Memorial Stadium into a bowl.

1967—New press box, with guest section added, providing a beautiful and practical press facility.

1970-Installation of AstroTurf.

1972—South end zone extended. 9,400 seats added, raising capacity to 73,650.

1973—Athletic office building completed, housing, dressing and training facilities for varsity football.

1977—Installation of new AstroTurf replacing the 1970 turf, and a new scoreboard over the north stadium.

1980—Completed top deck of press box for additional photo and visiting radio-TV space.

1981—New west stadium weight room and new visitor's locker room in Schulte Field House.

1982—Expansion of Schulte Field House practice area.

Interesting Memorial Stadium Facts

Here are some more interesting facts about Nebraska's Memorial Stadium:

- —Nebraska, with the largest Stadium in the Big Eight, has averaged over 75,000 fans per game for 11 years. The Huskers have ranked in the top six nationally, in attendance for years.
- —Nebraska games have been sold out 124 consecutive times, dating back to 1962.
- —All 1983 games are already sold out—six games, with an assured attendance of more than 455,000 fans.
- —Every time Nebraska plays football Memorial Stadium becomes the third largest population area in the State of Nebraska.
- —Every time Nebraska plays football, 6 percent of the state's population gathers to watch the action.

HUSKERS' TOP 10 HOME CROWDS

Attendance	Opponent	Date	Result
76,636	Oklahoma	Nov. 23, 1974	Lost, 14-26
76,587	Oklahoma	Nov. 23, 1972	Lost, 14-17
76,555	Colorado	Nov. 3, 1973	Won, 28-16
76,526	Missouri	Oct. 12, 1974	Lost, 10-21
76,511	Missouri	Oct. 14, 1972	Won, 62-0
76,509	Colorado	Oct. 25, 1975	Won, 63-21
76,503	Iowa State	Nov. 10, 1973	Won, 31-7
76,498	Kansas	Oct. 20, 1973	Won. 10-9
76,486	Colorado	Oct. 22, 1977	Won, 33-15
76,476	Oklahoma State	Oct. 26, 1974	Won, 7-3

TOP CROWD FOR NON-BIG EIGHT OPPONENT:

76,423 Auburn Oct. 3, 1981 Won. 17-3

HUSKERS' TOP 10 SEASON ATTENDANCE FIGURES (All Games*)

Year	Games	Record	Total Attendance	Average Attendance
1981	12	9-3-0	834-785	69,565
1979	12	10-2-0	828,516	69.043
1982	13	12-1-0	888,505	68,347
1974	12	9-3-0	817,008	68,084
1975	12	10-2-0	813,045	67,754
1977	12	9-3-0	810-894	67,575
1980	12	10-2-0	809,065	67,422
1978	12	9-3-0	798.002	66,500
1972	12	9-2-1	785,678	65,473
1976	13	9-3-1	813,334	62,564

Bowl games included.

HUSKER'S TOP 10 SEASON ATTENDANCE FIGURES (Home Games)

Year	Games	Record	Total Attendance	Average Attendance
1974	7	9-3-0	534,388	76,341
1981	6	9-3-0	457,654	76,276
1982	6	12-1-0	457,613	76,269
1975	7	10-2-0	533,368	76,195
1977	7	9-3-0	533,054	76,151
1972	6	9-2-1	456,868	76,145
1973	6	9-2-1	456,726	76,121
1979	6	9-3-1	456,457	76,076
1980	7	10-2-0	532,326	76,047
1976	6	9-3-1	455,856	75,976

HUSKERS HAVE DONE WELL IN 60 YEARS AT MEMORIAL STADIUM

Nebraska football teams for the past 60 years have been glad to call Memorial Stadium home. Evidence for this is a 213-92-13 (.690) record posted by the Huskers in their home since it was opened in 1923.

Attendance	Date	Site	Opponent	Result
92,000	Jan. 1, 1941	Pasadena, Calif. (Rose Bowl)	Stanford	13-21
85,304	Sept. 25, 1982	University Park, Pa.	Penn State	24-27
84,585	Sept. 27, 1980	University Park, Pa-	Penn State	21-7
82,000	Jan. 2, 1967	New Orleans, La. (Sugar Bowl)	Alabama	7-34
80,699	Jan. 1, 1971	Miami, Fla. (Orange Bowl)	Louisiana State	17-12
80,171	Sept. 29, 1955	Columbus, Ohio	Ohio State	20-28
80,010	Jan. 1, 1973	Miami, Fla. (Orange Bowl)	Notre Dame	40-6
79,351	Sept. 24, 1956	Columbus, Ohio	Ohio State	7-34
78,151	Jan. 1. 1972	Miami, Fla. (Orange Bowl)	Alabama	38-6
77,023	Sept. 2, 1978	Birmingham, Ala.	Alabama	3-20

Year	Games	Attendance	Record	Average	
1943	-4	28,872	2-6-0	7.218	
1944	4	16,161	2-6-0	4,040	
1945	4	74,371	4-5-0	18,761	
1946	5	122,072	3-6-0	24,414	
1947	.5	142,410	2-7-0	28,482	
1948	5	171,776	2-8-0	34,355	
1949	5	166,954	4-5-0	33,390	
1950	5	178,881	6-2-1	35,776	
1951	5	179,444	2-8-0	35,888	
1952	5	183,685	5-4-1	36,737	
1953	.5	170,568	3-6-1	36,113	
1954	5	175,144	6-4-0*	35.028	
1955	5	170,975	5-5-0	34,195	
1956	6	197,517	4-6-0	32,919	
1957	.5	157,829	1-9-0	31,565	
1958	5	150,795	3-7-0	30,159	
1959	6	182,565	4-6-0	30,427	
1960	6	199,973	4-6-0	33,328	
1961.	6	181,934	3-6-1	30,322	
1962	6.	199.672	8-2-0*	33,278	
1963	6	226,036	9-1-0"	37,672	
1964	-5	232,384	9-1-0-	46,476	
1965	6	322,255	10-0-0*	53,709	
1966	5	318.446	9-1-0"	63,689	
1967	5	320,932	6-4-0	64.186	
1968	5	335,532	6-4-0	67,106	
1969	6	400,668	8-2-0*	66,778	
1970	6.	403,667	10-0-1	67,277	
1971	7	473,346	12-0-0*	67,621	
1972	6	456,868	8-2-1*	76,145	
1973	6	456,726	B-2-1*	76,121	
1974	7	534,388	8-3-0*	76,341	
1975	7	533,368	10-1-0*	76,196	
1976	В	455,856	8-3-1*	75,976	
1977	7	533,054	8-3*	76,151	
1978	6	455,064	9-2*	75,844	
1979	6	436,457	10-1*	76,076	
1980	7	532,326	9-2-0*	76,047	
1981.	6	455,064	9-2-0*	76,276	
1982	6	457,613	11-1-0*	76,269	
*Does no	t include bowl gan		10.00-1	. 01200	
D065 110	merune nowi gan	itist.			

MEMORIAL STADIUM RECORDS

and the second s	
Largest Crowd, Big Eight Game	
Largest Crowd, Non-Conference Game	
Most Home Games Won by Nebraska	
Fewest Home Games won by Nebraska	
Most Home Games Lost by Nebraska	
Biggest Victory Margin, Big Eight Game	
Biggest Victory Margin, Non-Conference Game 68-0, over New Mexico State, 1982	
Most Points Both Teams, Big Eight Game 96 (Nebraska 65, Oklahoma St. 31), 1970	
Most Points Both Teams, Non-Conference Game	
Most Points by Nebraska Any Game	
Most Points by Nebraska, Big Eight Game	
Most Points by a Big Eight Opponent	
Biggest Losing Margin to a Big Eight Opponent	
Biggest Losing Margin to a Non-Conference Opponent 54. Minnesota (61-7), 1945	
Nebraska Record vs. All Opponents	
Nebraska Record vs. Big Eight Opponents	
Longest Nebraska Win String 23, 1969-72	
Longest Nebraska Win String vs. Big Eight	
Unbeaten Home Seasons 19	
Perfect Home Seasons 14	
Consecutive Sellout Crowds	

NEBRASKA'S TOP 10 COMBINED SCORES

- 1. 133, NU 102, Creighton, 31, 1905
- 2. 119, NU 119, Haskell 0, 1910
- 3. 117, NU 117, Kearney Normal 0, 1911
- 4. 100, NU 100, Nebraska Weslevan 0, 1917
- 5. 96, NU 65, Oklahoma State 31, 1970
- 6. 86. NU 69. Indiana 17, 1978
- 7. 85, NU 85, Doane 0, 1907
- 8. 84, NU 63, Colorado 21, 1975
 - 84, Oklahoma 49, Nebraska 35, 1950
 - 84, NU 77, Army 7, 1972
 - 84, NU 63, Kansas 21, 1978

NEBRASKA'S TOP 10 SCORES

- 1. 119 vs. Haskell, 1910
 - 2. 117 vs. Kearney Normal, 1911
 - 3. 102 vs. Creighton, 1905
 - 4. 100 vs. Nebraska Weslevan, 1917
 - 5. 85 vs. Doane, 1907
 - 6. 81 vs. Bellevue, 1912
 - 7. 77 vs. Army, 1972
 - 8. 76 vs. Hastings, 1898
 - 9. 72 vs. Grand Island, 1904
- 10. 70 vs. Colorado State, 1921

CONFERENCE CHAMPIONS

		MISSOU	JRI VALLEY		
Year	Team	Won	Lost	Tied	Coach
1907	NEBRASKA	3	0	0	W. C. Cole
1908	Kansas	4	0	0	A. R. Kennedy
1909	Missouri	4	0	1	William W. Roper
1910	NEBRASKA	2	0	0	W. C. Cole
1911	NEBRASKA	3	0	1	E. O. Stiehm
1912	NEBRASKA	3	0	0	E. O. Stiehm
1913	NEBRASKA	3	0	0	E. O. Stiehm
1914	NEBRASKA	3	0	0	E. O. Stiehm
1915	NEBRASKA	4	0	.0	E. O. Stiehm
1916	NEBRASKA	3	1	.0	E. J. Stewart
1917	NEBRASKA	2	0	0	E. J. Stewart
1918	(no conference stand	lings)			
1919*	Missouri	4	Ω	1	John F. Miller
1920*	Oklahoma	4	0	1	Bennie Owen
1921	NEBRASKA	3	0	0	Fred T. Dawson
1922	NEBRASKA	5	0	0	Fred T. Dawson
1923	NEBRASKA	3	0	2	Fred T. Dawson
1924	Missouri	5	1	0	Gwinn Henry
1925	Missouri	5	1	0	Gwinn Henry
1926	NEBRASKA	5	1	.0	E. E. Bearg
1927	Missouri	5.	1	0	Gwinn Henry
*Nebraska	a not a member of confere	ence.			
BIG SIX					
Year	Team	Won	Lost	Tied	Coach
1928	NEBRASKA	5	0	0	Ernest Bearg
1929	NEBRASKA	3	0.	2	Dana X. Bible
1930	Kansas	4	1	0	Bill Hargiss
1931	NEBRASKA	5	0	U	Dana X. Bible
1932	NEBRASKA	5	0	0	Dana X. Bible
1933	NEBRASKA	5	0	0	Dana X. Bible
1934	Kansas State	5	0	.0	Lynn Waldorf
1935	NEBRASKA	4	0	1	Dana X. Bible
1936	NEBRASKA	5	0	0	Dana X. Bible
1937	NEBRASKA	3	0	2	Biff Jones
1938	Oklahoma	5	0	0	Tom Stidham
1939	Missouri	5	0	0	Don Faurot
1940	NEBRASKA	5	.0	0	Biff Jones
1941	Missouri	5	0	0	Don Faurot
1942	Missouri	4	0	1	Don Faurot
1943	Oklahoma	5	.0	0.	Dewey Luster
1944	Oklahoma	4	0	3	Dewey Luster
1945	Missouri	5	0	0	Chauncey Simpson
1946	Kansas	4	1	0	George Sauer
0.00	Oklahoma	A	7	()	Jîm Tatum
1947	Kansas	4	0	1	George Sauer
nic con	Oklahoma	4	0	E.	Bud Wilkinson
BIG SEVI		5		100	And a second of
1948	Oklahoma	5	0.	0 .	Bud Wilkinson
1949	Oklahoma	5	0	0	Bud Wilkinson
1950	Oklahoma	6	D.	0	Bud Wilkinson
1951	Oklahoma	6	0	0	Bud Wilkinson
1952	Oklahoma	5	0	1	Bud Wilkinson
1953	Oklahoma Oklahoma	6	Ω.	()	Bud Wilkinson Bud Wilkinson
1954 1955	Oklahoma	6	0	0	Bud Wilkinson
1956	Oklahoma	6	0	0	Bud Wilkinson
1957	Oklahoma	6	n	0	Bud Wilkinson
1937	Cistationia	D.	0.	W	Dud Wilkinson

BIG EIGH	IT				
1958	Oklahoma	6	0	0	Bud Wilkinson
1959	Oklahoma	5	1	0	Bud Wilkinson
1960	Missouri	7	0	0	Dan Devine
1961	Colorado	7	0	0	Sonny Grandelius
1962	Oklahoma	7	0	0	Bud Wilkinson
1963	NEBRASKA	7	0	0	Bob Devaney
1964	NEBRASKA	6	1	0	Bob Devaney
1965	NEBRASKA	7	0	0	Bob Devaney
1966	NEBRASKA	6	1	0	Bob Devaney
1967	Oklahoma	7	0	0	Chuck Fairbanks
1968	Oklahoma	6	1	0	Chuck Fairbanks
	Kansas	6	1	0	Pepper Rodgers
1969	NEBRASKA	6	1	0	Bob Devaney
	Missouri	6	1	0	Dan Devine
1970	NEBRASKA	7	0	0	Bob Devaney
1971	NEBRASKA	7	0	0	Bob Devaney
1972	*NEBRASKA	5	1	1	Bob Devaney
1973	Oklahoma	7	0	0	Barry Switzer
1974	Oklahoma	7	0	0	Barry Switzer
1975	NEBRASKA	6	1	0	Tom Osborne
	Oklahoma	6	1	0	Barry Switzer
1976	Oklahoma State	5	2		Jim Stanley
	Colorado	5	2	0	Bill Mallory
	Oklahoma	5	2	0	Barry Switzer
1977	Oklahoma	7	0	0	Barry Switzer
1978	NEBRASKA	6	1	0	Tom Osborne
	Oklahoma	6	1	0	Barry Switzer
1979	Oklahoma	7	0	0	Barry Switzer
1980	Oklahoma	7	0	0	Barry Switzer
1981	NEBRASKA	7	0	0	Tom Osborne
1982	NEBRASKA	7	0	0	Tom Osborne
1902	NEDRASKA		U		Tom Caborne

*Won title when Oklahoma forfeited three conference games.



CONFERENCE SCORING LEADERS

Year	Name	School	Points
1928	Sloan	Nebraska	35
1929	Young	Nebraska	24
	1. Bausch	Kansas	24
1930	J. Bausch	Kansas	26
1931	Grefe	Iowa State	27
1932	Schaake	Kansas	24
1933	Masterson	Nebraska	25
	Dunlap	Oklahoma	25
1934	Stoner	Kansas State	23
1935	S. Francis	Nebraska	29
1936	Cardwell	Nebraska	36
	Elder	Kansas State	36
1937	Douglass	Kansas	21
1938	Starmer	Missouri	47
1939	Clark	Oklahoma	40
1940	Martin	Oklahoma	60
1941	Steuber	Missouri	68
1942	Steuber	Missouri	121
1943	Brumley	Oklahoma	79
1944	Collins	Missouri	68
	Lebow	Oklahoma	66
1945	Vanable	Oklahoma	48
1946	Golding	Oklahoma	78
1947	Griffith	Kansas	54
1948	Mitchell	Oklahoma	60
1510	Thomas	Oklahoma	
1949	Thomas	Oklahoma	60
1950	Reynolds	Nebraska	117
1951	Laughlin	Kansas	157
1952	Vessels	Oklahoma	78
1953	Grigg		108
1954	Leake	Oklahoma	87
1955	McDonald	Oklahoma	79
1956		Oklahoma	96
1957	Thomas	Oklahoma	108
1958	Stransky	Colorado	7.7
1959	Cook Banfield	Colorado	62
		Oklahoma State	66
1960	Watkins	Iowa State	60
1961 1962	Clinton	Kansas	54
	Roland	Missouri	78
1963	Limerick	Iowa State	59
1964	McCloughan	Nebraska	74
1965	Rogers	Colorado	61
1966	Cooks	Colorado	60
1967	Owens	Oklahoma	72
1968	Owens	Oklahoma	126
1969	Owens	Oklahoma	138
1970	Orduna	Nebraska	92
1971	Mildren	Oklahoma	106
1972	Rodgers	Nebraska	102
1973	Davis	Oklahoma	108
1974	Washington	Oklahoma	84
1975	Washington	Oklahoma	74
1976	Miller	Oklahoma Stale	114
1977	Lott	Oklahoma	74
1978	Sims	Oklahoma	90
1979	Sims	Oklahoma	132
1980	Watts	Oklahoma	108
1981	Crutchfield	Iowa State	104
1982	Rozier	Nebraska	102

NO. 1 FINISHES IN 1970 & 1971 NEBRASKA'S TOP MARKS

		N. W. 11		2.75	nited Pres ternationa	
Associated Press		N.Y. T	errore, and a second	200		
1936 9th			6th			10 m mps
1940 7th			2nd			
1963 6th			4th			
1964 6th	19	82	2nd			
1965 5th						
1966 6th						
1969 11th	1					
1970 1s	t					
1971 1s	t					
1972 4th	1					
1973 7th	1					
1974 9th	1					
1975 9th	1					
1976 9th	1.					
1977 12th	1					
1978 8th	1			1980 .		7th
1979 9th	1			1981 .		9th
1980	1			1982 .		3rd
1981 11th	1					
1982 3rd	ì					
FINAL 1982 AP I	OLL*					
1. Penn State (44)	11-1-0	1,089	11. Louisiana	State	8-3-1	473
2. So. Methodist (9)	11-0-1	1,023	12. Ohio Stat	e	9-3-0	429
3. Nebraska (2)	12-1-0	978	13. Florida S	late	9-3-0	380
4. Georgia	11-1-0	953	14. Auburn		9-3-0	360
5. UCLA	10-1-1	894	15. Southern	Cal	8-3-0	337
6. Arizona State	10-2-0	729	16. Oklahoma	a	8-4-0	250
7. Washington	10-2-0	679	17. Texas		9-3-0	240
8. Clemson	9-1-1	656	18. North Car	rolina	8-4-0	172
9. Arkansas	9-2-1	611	19. West Virg	ginia	9-3-0	154
10. Pittsburgh	9-3-0	593	20. Maryland		8-4-0	147
FINAL 1982 UPI			52.45.7000	0	0.0.4	100
1. Penn State (33)	11-1-0	551	11. Louisiana	4 2 40	8-3-1	169
2. So. Methodist (4)	11-0-1	514	12. Ohio Sta		9-3-0	147
3. Nebraska	12-1-0	468	13. North Ca	rolina	8-4-0	86
4. Georgia	11-1-0	436	14. Auburn		9-3-0	7.0
5. UCLA	10-1-1	406	15. Michigan		8-4-0	53
6. Arizona State	10-2-0	314	16. Oklahom	a	8-4-0	46
7. Washington	10-2-0	293	17. Alabama		8-4-0	45
8. Arkansas	9-2-1	266	Texas		9-3-0	45
9. Pittsburgh	9-3-0	216	19. West Vir		9-3-0	40
10. Florida State	9-3-0	173	20. Maryland	1	8-4-0	31

^{*}First-place votes in parentheses.

NATIONAL RANKINGS (CONT.)

1936

FINAL 1982 NEW YORK TIMES COMPUTER TOP 20

1. Penn State	11-1-0	1.000	11. Texas	9-3-0	.800
2. Nebraska	12-1-0	.903	12. Auburn	9-3-0	.799
3. Georgia	11-1-0	.900	13. Pittsburgh	9-3-0	.798
So. Methodist	11-0-1	.872	14. Ohio State	9-3-0	.785
5. UCLA	10-1-1	.871	15. Washington	10-2-0	.779
Arizona State	10-2-0	.833	16. North Carolina	8-4-0	.769
Southern Cal	8-3-0	.824	17. Alabama	8-4-0	.751
Florida State	9-3-0	.819	18. Maryland	8-4-0	.750
9. Clemson	9-1-1	.805	19. Florida	8-4-0	.740
10. Arkansas	9-2-1	.804	20. Louisiana State	8-3-1	.733

POLL RANKINGS

ASSOCIATED PRESS

1938

1939

1937

1.	Minnesota	1.	Pittsburgh	1.	T.C.U.	1.	Texas A&M	
2.	L.S.U.	2.	California	2.	Tennessee		Tennessee	
3.	Pittsburgh	3.	Fordham	3.	Duke	3.	U.S.C.	
4.	Alabama	4	Alabama	4.	Oklahoma	4	.Cornell	
5.	Washington	5.	Minnesota	5.	Notre Dame	5.	Tulane	
6.	Santa Clara	6.	Villanova	6.	Carnegie Tech	Б.	Missouri	
7.	Northwestern	7	Dartmouth		U.S.C.		U.C.L.A.	
8.	Notre Dame	8:	L.S.U.	8.	Pittsburgh	8.	Duke	
9.	Nebraska	9.	Notre Dame		Holy Cross		Iowa	
10.	Pennsylvania	10.	Santa Clara		Minnesota	10.	Duquesne	
	1940		1941		1942		1943	
1.	Minnesota	1.	Minnesota	1.	Ohio State	t.	Notre Dame	
2.	Stanford	2.	Duke	2.	Georgia	2.	Iowa Pre-Flight	
3.	Michigan	3.	Notre Dame		Wisconsin		Michigan	
4.	Tennessee	4.	Texas	4.	Tulsa		Navy	
5.	Boston College	5	Michigan	5.	Georgia Tech	5.	Purdue	
6.	Texas A&M	6.	Fordham	6.	Notre Dame	6.	Great Lakes	
7.	Northwestern	7.	Missouri	7.	Tennessee	7.	Duke	
8.	Nebraska	B.	Duquesne	8.	Boston College	8.	Del Monte P	
9.	Mississippi State	9.	Texas A&M	9.	Michigan	9.	Northwestern	
10.	Washington	10.	Navy	10.	Alabama	10.	March Field	
	1944		1945		1946		1947	
1.	Army	1.	Army	1.	Notre Dame	Ť.	Notre Dame	
2.	Ohio State	2.	Alabama	2.	Army	2.	Michigan	
3.	Randolph Field	3,	Navy	3.	Georgia	3.	S.M.U.	
4.	Navy	4.	Indiana	4.	U.C.L.A.	4.	Penn State	
5.	Bainbridge	5.	Oklahoma State	5.	Illinois	5.	Texas	
6.	Iowa Pre-Flight	6.	Michigan	6.	Michigan	6.	Alabama	
7.	U.S.C.	7.	St. Mary's	7.	Tennessee	7.	Pennsylvania	
В.	Michigan	8.	Pennsylvania	8.	L.S.U.		U.S.C.	
9.	Notre Dame	9.	Notre Dame	9,	North Carolina	9.	North Carolina	
10.	4th AAF	10.	Texas	10.	Rice		Georgia Tech	

	1948		1949		1950		1951
1.	Michigan	1.	Notre Dame	1.	Oklahoma	1.	Tennessee
	Notre Dame	2.	Oklahoma	2.	Army		Michigan State
	North Carolina	3.	California	3.	Texas	3.	Maryland
	California		Army	4.	Tennessee	4.	Illinois
	Oklahoma		Rice	5.	California	5.	Georgia Tech
	Army	6.	Ohio State	6.	Princeton	6.	Princeton
	Northwestern		Michigan	7.	Kentucky	7.	Stanford
8.	Georgia	8.	Minnesota	-8.	Michigan State	8.	Wisconsin
	Oregon	9.	L.S.U.	9.	Michigan	9.	Baylor
10.	S.M.U.	10.	College Pacific	10.	Clemson	10.	Oklahoma
	1952		1953		1954		1955
	Michigan State		Maryland		Ohio State	1.	Oklahoma
	Georgia Tech	2.	Notre Dame	2.	U.C.L.A.	2.	Michigan State
3.	Notre Dame	3.	Michigan State	3.	Oklahoma		Maryland
4.	Oklahoma	4.	Oklahoma	4.	Notre Dame	4.	U.C.L.A.
	U.S.C.	5	U.C.L.A.	5.	Navy	5.	T.C.U.
6.	U.C.L.A.	6.	Rice	6.	Mississippi	6.	Ohio State
7.	Mississippi	7.	Illinois	7.	Army	7.	Georgia Tech
8,	Tennessee	8.	Georgia Tech		Maryland	8.	Notre Dame
	Alabama	9.	Iowa		Wisconsin		Mississippi
10.	Texas	10	West Virginia	10.	Arkansas		Auburn
	1956		1957		1958		1959
1.	Oklahoma	1.	Auburn	1.	L.S.U.	1.	Syracuse
2.	Tennessee	2.	Ohio State	2.	Iowa		Mississippi
3.	Iowa	3.	Michigan State		Army		L.S.U.
4.	Georgia Tech		Oklahoma		Auburn		Texas
5.	Texas A&M	5.	Navy		Oklahoma		Georgia
6.	Miami		Iowa		Air Force		Wisconsin
7.	Michigan		Mississippi		Wisconsin		T.C.U.
	Syracuse		Rice		Ohio State		Washington
	Michigan State		Texas A&M		Syracuse		Arkansas
	Oregon State		Notre Dame		T.C.U.		Alabama
	1960		1961		1962		1963
i.	Minnesota	1.	Alabama	1:	U.S.C.	9.5	Texas
2.	Mississippi	2.	Ohio State		Wisconsin		Navy
	lowa		Texas		Mississippi		Illinois
	Navy		L.S.U.		Texas		Pittsburgh
	Missouri		Mississippi		Alabama		Auburn
	Washington		Minnesota		Arkansas		Nebraska
	Arkansas		Colorado		L.S.U.		Mississippi
	Ohio State		Michigan State		Oklahoma		Alabama
	Alabama		Arkansas		Penn State		Michigan State
	Duke		Utah State		Minnesota		Oklahoma
	1964		1965		1966		1967
1.	Alabama	d	Alabama	1	Notre Dame	1.	U.S.G.
	Arkansas		Michigan State		Michigan State		Tennessee
	Notre Dame		Arkansas		Alabama		Oklahoma
	Michigan		U.C.L.A.		Georgia		Indiana
	Texas		Nebraska		U.C.L.A.		Notre Dame
	Nebraska		Missouri		Nebraska		Wyoming
	L.S.U.		Tennessee		Purdue		Oregon State
	Oregon State		L.S.U.		Georgia Tech		Alabama
	Ohio State		Notre Dame		Miami, Florida		Purdue
	Server 57 - 523 53.550	91	TOTAL DUTIE	19.	whether retorical		Landage
	U.S.C.	10	U.S.C.	10	S.M.U.	1.75	Penn State

ASSOCIATED PRESS (CONT.)

	1968		1969		1970		1971
1.	Ohio State	1.	Texas	1.	Nebraska	1.	Nebraska
2.	Penn State	2.	Penn State	2.	Notre Dame	2.	Oklahoma
3.	Texas	3.	U.S.C.	3	Texas	3.	Colorado
4.	So. California	4.	Ohio State	4.	Tennessee	4.	Alabama
5.	Notre Dame	5.	Notre Dame	5.	Ohio State	5,	Penn State
6.	Arkansas	6.	Missouri	6.	Arizona State	6.	Michigan
7.	Kansas	7.	Arkansas	7	L.S.U.	7.	Georgia
8.	Georgia	8.	Mississippi		Stanford	8,	Arizona State
9.	Missouri	9.	Michigan	9.	Michigan	9.	Tennessee
10.	Purdue	10.	L.S.U.	10.	Auburn	10.	Stanford
	1972		1973		1974		1975
	Southern Cal		Notre Dame		Oklahoma		Oklahoma
	Oklahoma		Ohio State		Southern Cal		Arizona State
	Texas	3.	Oklahoma		Michigan		Alabama
4.	Nebraska		Alabama	4	Ohio State	4.	Ohio State
	Auburn	5.	Penn State	ã.	Alabama		UCLA
6.	Michigan	6.	Michigan		Notre Dame	6.	Texas
	Alabama		Nebraska		Penn State	7.	Arkansas
8.	Tennessee	8.	Southern Cal	8.	Auburn	8.	Michigan
9.	Ohio State	9.	Arizona State	9.	Nebraska	9.	Nebraska
10.	Penn State	10.	Houston	10.	Miami (O.)	10.	Penn State
	1976		1977		1978		1979
1.	Pittsburgh	1.	Notre Dame	1.	Alabama	11.	Alabama
2.	Southern Cal	2.	Alabama	2.	USC	2.	USC
3.	Michigan	3.	Arkansas	3.	Oklahoma	3.	Oklahoma
4.	Houston	4.	Texas	4.	Penn State	4.	Ohio State
5	Oklahoma	5.	Penn State	5.	Michigan	5.	Houston
6.	Ohio State	6.	Kentucky	6.	Clemson	6.	Florida State
7	Texas A&M	7.	Oklahoma	7.	Notre Dame	7.	Pittsburgh
.8	Maryland	8.	Pittsburgh	В.	Nebraska	В.	Arkansas
9.	Nebraska	9.	Michigan	59.	Texas		Nebraska
10	Georgia	10.	Washington	100	Houston	10.	Purdue
	1980		1981		1982		
1	Georgia	1.	Clemson	1.	Penn State		
2	Pittsburgh	2,	Texas	2.	SMU		
3	Oklahoma	3.	Penn State	3.	Nebraska		
4	Michigan	4.	Pittsburgh	4.	Georgia		
5	Florida State	5.	So. Methodist	5.	UCLA		
6	Alabama		Georgia	6.	Arizona State		
7	Nebraska	7.	Alabama		Washington		
8	Penn State	8.	Miami, Fla.		Clemson		
- 10	North Carolina	0	North Carolina		Arkansas		
9							

	UNITED PRES	S INTERNATION	NAL
1950	1951	1952	1953
i. Oklahoma	1. Tennessee	1. Michigan State	1. Maryland
2. Texas	2. Michigan State	2. Georgia Tech	2. Notre Dame
3. Tennesse	3. Illinois	3. Notre Dame	3. Michigan State
4. California	4. Maryland	4. Oklahoma	4. U.C.L.A.
5. Army	5. Georgia Tech	U.S.C.	Oklahoma
Michigan	6. Princeton	6. U.C.L.A.	6. Rice
7. Kentucky	7. Stanford	7. Mississippi	7. Illinois
8. Princeton	8. Wisconsin	8. Tennessee	8. Texas
9. Michigan State	9. Baylor	9. Alabama	9. Georgia Tech
10. Ohio State	10. T.C.U.	10. Wisconsin	10. Iowa

	1954	1	955	1956		1957
	1. U.C.L.A.	t, Oklahor	nia 1.	Oklahoma	4	Ohio State
	2. Ohio State	2. Michiga		Tennessee		Auburn
	3. Oklahoma	3. Marylan		Iowa		
	4. Notre Dame	4. U.C.L.A		Georgia Tech		Michigan State Oklahoma
	5. Navy	5. Ohio Sta		Texas A&M		lowa
	6. Mississippi	6. T.C.U.				
	7. Army			Miami, Florida		Navy
	B. Arkansas	7. Georgia		Michigan		Rice
	9. Miami. Florida	8. Auburn		Syracuse		Mississippi
		9. Notre D		Minnesota		Notre Dame
., 19	0. Wisconsin	10. Mississi	ppi 10.	Michigan State	10.	Texas A&M
	1958	1	959	1960		1961
	i. L.S.U.	1. Syracus	0 1.	Minnesota	1.	Alabama
	2. Iowa	2. Mississi		Iowa		Ohio State
	3. Army	3. L.S.U.		Mississippl		L.S.U.
	4. Auburn	4. Texas		Missouri		Texas
	5. Oklahoma	5. Georgia		Washington		Mississippi
	5. Wisconsin	6. Wiscons		Navv		
	7. Ohio State	7. Washing		Arkansas		Minnesota
	B. Air Force	8. T.C.U.		Ohio State		Colorado
	T.C.U.	9. Arkansa				Arkansas
	D. Syracuse	10. Clemsor		Kansas		Michigan State
10	J. Syracuse	10. Clemsor		Alabama	10.	Utah State
	1962	1	963	1964		1965
- 3	1. U.S.C.	1. Texas	1.	Alabama	10	Michigan State
- 3	2. Wisconsin	2. Navy		Arkansas		Arkansas
	3. Mississippi	3. Pittsburg		Notre Dame		Nebraska
	1. Texas	4. Illinois		Michigan		Alabama
	5. Alabama	5. Nebrask		Texas		U.C.L.A.
	5. Arkansas	6. Auburn		Nebraska		Missouri
	7. Oklahoma	7. Mississi		L.S.U.		
	B. L.S.U.	8. Oklahon				Tennessee
	Penn State	9. Alabama		Oregon State		Notre Dame
	J. Minnesota			Ohio State		U.S.C.
10). Minnesota	10. Michiga	n 10.	U.S.C.	10.	Texas Tech
	1966	1	967	1968		1969
	I. Notre Dame	1. U.S.C.	i.	Ohio State	1	Texas
- 1	2. Michigan State	2. Tenness		Southern Cal		Penn State
1	3. Alabama	3. Oklahon		Penn State		Arkansas
	. Georgia	4. Notre Da		Georgia		U.S.C.
	U.C.L.A.	5. Wyomin		Texas		Ohio State
	3. Purdue	6. Indiana		Kansas		Missouri
	7. Nebraska	7. Alabama		Tennessee		L.S.U.
	3. Georgia Tech	B. Oregon		Notre Dame		Michigan
	S.M.U.	9. Purdue		Arkansas		
). Miami, Florida	10. U.C.L.A.		Oklahoma		Notre Dame U.C.L.A.
11				Oktanoma	10.	D.Colary.
	1970	1	971	1972		1973
	. Texas	1. Nebrask		Southern Cal	1.	Alabama
2	2. Ohio State	2. Alabama		Oklahoma		Oklahoma
2	3. Nebraska	3. Oklahon		Ohio State		Ohio State
4	1. Tennessee	4. Michigan		Alabama		Notre Dame
	. Notre Dame	5. Auburn		Texas		Penn State
	. L.S.U.	6. Arizona		Michigan		Michigan
	. Michigan	7. Colorado		Auburn		Southern Cal
	3. Arizona State	8. Georgia		Penn State		Texas
	Auburn	9. Tennessi		Nebraska		
	A AMERICAN II	a. remiess		INEDTASKA	9.	UCLA
). Stanford	10. L.S.U.		L.S.U.	4.00	Arizona State

UPI POLLS (CONT.)

Nebraska
 Georgia
 UCLA
 Arizona State
 Washington
 Arkansas
 Pittsburgh
 Florida State

UPI POLLS	(CONT.)		
1974	1975	1976	1977
1. Southern Cal	f. Oklahoma	T. Pittsburgh	1. Notre Dame
2. Alabama	2. Arizona State	2. Southern Cal	2. Alabama
3. Ohio State	3. Alabama	3 Michigan	3. Arkansas
4. Notre Dame	4. Ohio State	4. Houston	4. Penn State
5. Michigan	5. UCLA	Ohio State	5. Texas
6. Auburn	6. Arkansas	6. Oklahoma	Oklahoma
7. Penn State	7. Texas	7. Nebraska	Pittsburgh
8. Nebraska	8. Michigan	8. Texas A&M	8. Michigan
9. N. C. State	9. Nebraska	9. Alabama	9. Washington
10. Miami (O.)	10. Penn State	10. Georgia	10. Nebraska
1978	1979	1980	1981
1. USG	1. Alabama	1. Georgia	1. Clemson
Alabama	2. USC	2. Pittsburgh	Pittsburgh
3. Oklahoma	3. Oklahoma	 Oklahoma 	3. Penn State
4. Penn State	4. Ohio State	4. Michigan	4. Texas
Michigan	5. Houston	5. Florida State	Georgia
6. Clemson	Oklahoma	Alabama	6. Alabama
7: Notre Dame	7. Nebraska	7. Nebraska	7. Washington
8. Nebraska	8. Florida State	8. Penn State	North Carolina
9. Texas	9. Arkansas	9. North Carolina	9. Nebraska
10. Arkansas	10. Purdue	Notre Dame	10. Michigan
1982			
1. Penn State			
2. SMU			

THE NEW YORK TIMES

1979	1980	1981	1982
1. Alabama	1. Pittsburgh	1. Clemson	1. Penn State
2. U.S.C.	2. Nebraska	2. Penn State	2. Nebraska
3. Oklahoma	3. Florida State	3. Pittsburgh	3. Georgia
4. Ohio State	4. Alabama	4. Nebraska	4. SMU
5. Pittsburgh	5. Penn State	5. So. Methodist	5. UCLA
6. Nebraska	6. Michigan	6. Texas	6. Arizona State
7. Houston	7. Georgia	7. Georgia	7. USC
8. Arkansas	8. Oklahoma	8. Michigan	8. Florida State
9. Texas	9. North Carolina	9. Miami, Fla.	9. Clemson
10. Florida State	10. U.G.L.A.	10. Arizona State	10. Arkansas

NEBRASKA GOES FOR 14TH-STRAIGHT TOP 10 RANKING IN 1983

Nebraska's 1982 final ranking of third in the AP and UPI wire service polls made it the 13th-straight time that the Huskers have been ranked in the top 10 of either the UPI or AP poll, dating back to 1970.

The first AP post-bowl voting was after the 1965 season. AP has closed its balloting after the bowls every season beginning with 1968.

Since 1976, UPI has also polled its voters after bowl games for final rankings.

1890-UNIVERSITY OF NEBRASKA-1982 FOOTBALL HISTORY

(Includes Bowls)

Year	W	L	T	Pct.	Pts.	Opp.	Coach	Highlights
1890	2	0	0	1.000	28	0	None	Undefeated, unscored upon
1891	2	2	0	.500	72	40	None	Iowa Couch Lyman assisted team
1892	2	2	1	.500	21	40	None	Omaha J. S. Williams aided.
1893	3	2	1	.583	80	76	Frank Crawford	Contain J. D. Williams alded.
1894	6	2	0	.750	134	48	Frank Crawford	
1895	6	3	0	667	138	62	Charles Thomas	
1896	6	3	1	:650	102	64	E. N. Robinson	
1897	5	1	0					
	7			.833	80	15	E. N. Robinson	
1898		4	0	.636	232	102	Fielding Yost	
1899	2	7	1	.250	49	164	A. E. Branch	
1900	7	1	1	.833	129	20	Walter C. Booth	
1901	7	2	0	.778	166	52	Walter C. Booth	
1902	10	0	0	1.000	187	0	Walter C. Booth	Undefeated, unscored upon
1903	11	0	0	1.000	292	16	Walter C. Booth	Undefeated, 24-game win streak.
1904	8	3	0	.727	310	52	Walter C. Booth	Colorado ended win streak at 27.
1905	9	2	0	.818	316	114	Walter C. Booth	
1906	6	4	0	.600	164	73	Amos Foster	
1907	8	2	0	.800	323	69	W. C. Cole	M.V. co-titlist
1908	7	2	1	.750	165	93	W. C. Cole	W. Y. CO-CILIS
1909	3	3	2	.500	66	53	W. C. Cole	
1910	7	1	0	.875	260	36	W. C. Cole	M. V. champion
1911	5	1	2	.750			E. O. Stiehm	M. V. co-titlist
		1	0		281	33		
1912	7			.875	240	37	E. O. Stiehm	M. V. co-titlist
1913	8	0	0	1.000	138	28	E. O. Stiehm	Undefeated, M. V. champion.
1914	7	0	1	.938	174	28	E. O. Stiehm	Undefeated, M. V. champion: 21 straight games without de- feat; Halligan All America
1915	8	0	0	1.000	282	39	E. O. Stiehm	Undefeated; M. V. champion; 29 straight games without de- feat; Chamberlin All America.
1916	6	2	0	.750	145	51	E. J. Stewart	M. V. co-titlist: Kansas ended win string at 34.
1917	5	2	0	.714	228	33	E. J. Stewart	M. V. champion
1918	2	3	1	.417	53	55	W. G. Kline	w. v. champion
1919	3	3	2	.500	56	60		
1920	5	3	1	.611	151	84	Henry F. Schulte	
	7		0				Henry F. Schulte	14.14.3
1921		1		.875	283	17	Fred T. Dawson	M. V. champion
1922	7	1	0	.875	276	28	Fred T. Dawson	M. V. co-titlist
1923	4	2	2	.625	112	71	Fred T. Dawson	M. V. co-titlist: Memorial Sta- dium opened
1924	5	3	0	.625	118	77	Fred T. Dawson	Weir All America
1925	4	2	2	.625	69	29	E. E. Bearg	Weir All America
1926	6	2	0	.750	123	46	E. E. Bearg	
1927	6	2	0	.750	211	59	E. E. Bearg	
1928	7	1	1	.833	144	31	E. E. Bearg	Big 6 champion; McMullen All America.
1929	4	1	3	.688	93	62	D. X. Bible	Big 6 champion: Richards All America.
1930	4	3	2	.556	119	61	D. X. Bible	Rhea All America
1931	В	2	0	.800	136	82	D. X. Bible	Big 6 champion
1932	7	1	1	.833	105	52	D. X. Bible	Big 6 champion; Ely All America.
1933	8	1	0	.889	136	19	D. X. Bible	Big 6 champion: Sauer All America.
1934	6	3	0	.667	106	89	D. X. Bible	2 marie 20th
1935	1,40	2	-	.722	138	71	D. X. Bible	Big 6 champion
2000	-	-			2,00	7.4	D. A. Dinte	or distribution

HUSKER FOOTBALL HISTORY (Cont.)

Year	W	L	T	PcL	Pts.	Opp.	Coach	Highlights
1936	7	2	()	.778	185	49	D. X. Bible	Big 6 champion: Francis All America
1937	6	1	2	.778	99	42	L. McC. Jones	Big 6 champion; Shirey Brock All America.
1938	3	5	1	.389	68	84	L. McC. Iones	
1939	.7	1	1	.833	115	70	L. McC. Jones	
1940	8	2	()	-ноп	183	75	L McC fones	Big 6 champion: Rose Bowl: Alfson, Behm All Americans.
1941	4	ă	U	.444	.03	81	L. McC. Jones	
1942	3	7	D	.300	55	158	Glenn Presnell	
1943	2	6	()	.250	79	261	A. J. Lewandowski	
1944	.2	6	0	,250	83	210	A. J. Lewandowski	
1945	4	5	0	.444	145	200	George Clark	
1946	3	6	0	.333	126	161	Bernie Masterson	
1947	2	7	0	.222	.73	191	Bernie Masterson	
1948	2	8	0	.200	137	273	George Clark	
1949	4	5	0	.444	124	172	Bill Glassford	Novak All America.
1950	6	2	1	.722	267	217	Bill Glassford	Reynolds All America.
1951	2	8	0	.200	116	253	Bill Glassford	
1952	5	4	1	.550	173	123	Bill Glassford	Minnick All America
1953	3	6	1	.350	119	184	Bill Glassford	
1954	6	5	0	.545	233	202	Bill Glassford	Orange Bowl
1955	5	5	0	.500	127	176	Bill Glassford	
1956	4	6	0	-400	125	206	Pete Elliott	
1957	1	9	0	100	67	243	Bill Jennings	
1958	3	7	0	300	71	235	Bill Jennings	
1959	4	6	0	-400	108	160	Bill Jennings	Broke Oklahoma's conference win streak [74].
1960	4	6	0	400	95	164	Bill Jennings	
1961	3	6	1	350	119	135	Bill Jennings	
1962	9	2	0	.818	293	161	Bob Devaney	Gotham Bowl
1963	10	1	0	.909	273	114	Bob Devaney	Big 8 champion; Orange Bowl; Brown All America.
1964	g	2	0	818	256	85	Bob Devaney	Big 8 champion; Cotton Bowl; Kramer All America.
1965	10	.1	()	.909	349	129	Bob Devaney	Orange Bowl: Big 8 champion: Jeter. White. Barnes. All America: undefeated season.
1966	9	2	.0.	.818	223	118	Bob Devaney	Big B champions: Meylan, Wachholtz, Allers, All Amer- ica; Sugar Bowl.
1967	6	4	0	.600	127	83	Bob Devaney	Meylan, All America
1968	6	4	0	.600	155	161	Bob Devaney	Armstrong, All America.
1969	9	2	0	.818	254	119	Bob Devaney	Rig 8 Co-Champions: Sun Bowl.
1970	11	0	1	.958	426	189	Bob Devaney	National Champions: Big 8 Champions: Orange Bowl: Murtaugh, Newton All America
1971	13	0	0	1,000	507	104	Bob Devaney	National Champions, Big 8 Champions: Orange Bowl: Glover, Harper, Jacobson,
1972	9	2:	i	.792	501	97		Rodgers. Tagge. Kinney All Americans: Jacobson Outland Trophy:
10/2	9	2	1	334	901	97	Bob Devaney	Big 8 champions: Orange Bowl: Glover, Rodgers, Har- per, White All America: Rod- gers Heisman Trophy, Glover Outland and Lombardi Tro- phies. Unbeaten streak snapped
1973	- 4	2	ī	.792	306	163	Tom Osborne	at 32. Cotton Bowl: Dutton, White, All America.

Year	W	L.	T	Pct.	Pts.	Opp.	Coach	Highlights
1974	9	3	0	.750	373	132	Tom Osborne	Sugar Bowl: Humm. Gren- shaw, Bonness All America.
1975	10	2	0	.833	367	137	Tom Osborne	Co-Big 8 Champions, Fiesta Bowl: Bonness, Martin, Monds, All America.
1976	9		1	.731	416	181	Tom Osborne	Astro-Bluebonnet Bowl: Ferraga- mo, Butterfield, Pultz All America.
1977	9		0	.750	315	200	Tom Osborne	Liberty Bowl; Davis All America.
1978			0	.750	444	216	Tom Osborne	Big 8 Co-Champions; Orange Bowl; Clark, Andrews All Americans.
1979			0	.883	380	131	Tom Osborne	Cotton Bowl; Miller All America.
1980		2	0	.833	466	110	Tom Osborne	Sun Bowl: Nelson, Schleusener, Redwine, All America
1981		3	0	.750	364	125	Tom Osborne	Big 8 champions: Orange Bowl; Rimington Outland Award; Rimington, Ji. Williams, All- America.
1982	12	1	0	.923	514	167	Tom Osborne	Big 8 champions; Orange Bowl; Rimington Outland, Lombardi Trophies: Rimington, Rozier, All- America.
Tot.	569	268	39	.672	17,727	9,678		



CAREER RECORDS OF NEBRASKA'S FIRST 25 FOOTBALL COACHES

Coach, era	Years	Won	Lost	Tied	Pct.*	Pts.	Opp.	Conf. Titles
E. O. Stiehm, 1911-15	5	35	2	3	.913	1.115	165	5
W. C. Booth, 1900-05		52	8	1	861	1,400	254	
Bob Devaney, 1962-1972		101	20	2	.829	3.364	1.360	8
Tom Osborne, 1973		96	24	2	.795	3,959	1,563	4
Fred Dawson, 1921-24	4	23	7	2	750	789	193	3
D. X. Bible, 1929-36		50	15	7	.743	1.020	485	6
E. E. Bearg, 1925-28		23	7	3	.742	547	165	- 1
W. C. Cole. 1907-10		25	В	3	736	814	251	2
E. J. Stewart, 1916-17		11	4	0	733	373	84	2
E. N. Robinson, 1896-97		11	4	1	.719	182	79	500
Frank Crawford, 1893-94		9	4	1	679	214	124	***
Charles Thomas, 1895		6	3	0	667	138	62	
L. McC. Jones, 1937-41		28	14	4	652	558	352	2
Fielding Yost, 1898		7	4	0	.636	232	102	
Amos Foster, 1906		6	4	0	600	164	73	*11*
H. F. Schulte, 1919-20	2	8	6	3	559	207	144	-101
Bill Glassford, 1949-55		31	35	3	.471	1,159	1,327	244
W. G. Kline, 1918		2	3	1	.417	53	5.5	
Pete Elliott, 1956		4	6	0	.400	125	206	-100
Bill Jennings, 1957-61		15	34	1	.310	460	937	10.00
George Clark, 1945, 1948	******** 2	6	13	0	.316	282	473	****
Glenn Presnell, 1942		3	7	0	.300	55	158	
Bernie Masterson, 1946-47.		5	13	0	.278	199	352	
A. J. Lewandowski, 1943-4-	4 2	4	12	0	.250	162	471	-44-
A. E. Branch, 1899	department of	2	7	1	.250	49	164	-000
*Time count one half out-	- C 10 1 1	Allendary Victoria	~ ~ ~ ~ ~ ~ ~ ~ ~ ~ ~ ~ ~ ~ ~ ~ ~ ~ ~ ~					

^{*}Ties count one-half win, one-half loss in determining percentages.

PAST NEBRASKA COACHES



Frank Crawford 1893-1894



Charles Thomas 1895



E. N. Robinson 1896-1897



Fielding H. Yost 1898



A. E. Branch 1899



W. G. Booth 1900-1905



Amos Foster 1906



W. C. Cole 1907-1910



Jumbo Stiehm 1911-1915



E. J. Stewart 1916-1917



W. H. Kline 1918



H. F. Schulte 1919-1920



Fred T. Dawson 1921-1924



E. E. Bearg 1925-1928



D. X. Bible 1929-1936



Jones 1937-1941



Presnell 1942



Lewandowski 1943-1944



Clark 1945 & 1948



B. E. Masterson 1946-1947



Bill Glassford 1949-1955



Pete Elliott 1956 284



Bill Jennings 1957-1961



Bob Devaney 1962-1972

NEBRASKA'S RECORD ACROSS THE NATION

	BIG EIGHT			Iowa Pre-flight	_0	1	
	W	L	T	Iowa State	62	13	
Colorado	29	11	1	Kansas	65	21	
Iowa State	62	13	2	Kansas City Medics	1	2	
Cansas	65	21	3	Kansas State	55	10	
Cansas State		10	2	Kearney Normal	1	0	
Missouri	41.	32	3	Kirksville Osteopaths	1	0	
Oklahoma	26	34	3	Knox	5	0	
)klahoma S	tate 20	2	1	Lincoln High	7	0	
				Louisiana State*	3	0	
Totals	298	123	15	Miami (Fla.)*	4	1	
	BIG TEN			Michigan	1	2	
	W	L	т	Michigan State	2 16	0 29	
linois	5	2	1	Minnesota		0	
ndiana	7	9	3	Mississippi State*	41	32	
owa	24	12	3	Missouri	2	0	
lichigan	1	2	1	Montana State	1	0	
lichigan St		0	0	Morningside		0	
finnesota	16	29	2	Nebraska Wesleyan New Mexico State	8 2	0	
orthwester		1	0	New York U.	2	0	
hio State	0	2	0	North Carolina*	1	0	
urdue	0	1	0		2		
Visconsin	3	2	0	No. Carolina State North Dakota	1	0	
· re-minaiti	9	4	12	North Dakota Northwestern	2	1	
Totals	60	60	10	Notre Dame*	6	7	
- worth	COMPLETE SERIES LIST		10	Ohio State	0	2	
	W		Т	Oklahoma*	26	34	
		L		Oklahoma State	20	2	
drian	1	0	0	Omaha Balloon	1	0	
ir Force	1	1	0	Omaha Univ. Club	1	0	
labama*	2	3	0	Omaha YMCA	3	0	
rizona	0	0	1	Oregon	3	1	
rizona Stat		1	D	Oregon State	7	2	
rkansas*	0	1	0	Ottawa	1	0.	
rmy	3	2	(1)	Penn State	4	6	
uburn*	3	0	0	Peru State	3	0	
aker	0	0	1			-	
aylor	2	.1	D	Pittsburgh	4 D	15	
ellevue	3	0	0	Purdue	1	0	
utte (Mont		2	0	Rutgers	1	0	
alifornia-B		.0	0	Sioux City A. C.	1	0	
amp Dodge		1	0	South Carolina			
arlisle Indi		1	0	South Dakota	14	1	
hicago	1	1	D	South Dakota State	1	0	
incinnati	1	0	0	Southern California	0	1	
lemson*	- 0	1	0	Southern Methodist	1	0.	
olgate		0	0	Stanford*	0	1	
olorado	29	11	1	St. Louis U.	0	1	
olorado Sta		.0	0	Syracuse	4	6	
reighton	3	0	0	Tarkio	3	0	
enver A. C		1	0	Texas*	3	1	
enver U.	4	0	0	Texas A&M	4	1	
loane	16	2	0	Texas Christian	5	1	
rake	6	2	0	Texas Tech*	1	0	
uke*	.0	1	0	U.C.L.A.	1	3	
lorida*	1	0	0	Utah	2	0	
lorida State		1	0	Utah State	3	.0	
eorgia*	1	0	0	Wabash	1	0.	
rinnell	7	2	0	Wake Forest	1	0	
rand Island		0	0	Washburn	4	.0	
lawaii	5	1	0	Washington	1	1	
laskell	7	2	0	Wash. (St. Louis)	1	1	
lastings	2	0	0	Washington State	0.	3	
louston*	0	1	0	William Jewell	0	1	
llinois	5	2	1	Wisconsin	3	2	
ndiana	7	9	3	Wyoming	2	0	
nama							

NON-CONFERENCE SERIES RECORDS

	AIR FORCE		(INCINNATI		1976	68	3 (
	(1-1)			(1-0)	1978	56 37	10 (
1963	13	17 (H)	1906	41	0	Total	256	16 (
1965	27	17 (A)		CLEMSON		TOTAL	200	30
Total	40	34					HOUSTON	
1371111	4.0	. 200		(0-1)				
	ALABAMA		1981	15	22.		(0-1)	
	(2-3)		*1982 Ora	nge Bowl.		1980	14	17*
		39*				*1980 Cc	tton Bowl	
1965	28	84**		COLGATE			ILLINOIS	
1966		6†		(1-0)				
1972	38	24 (11)	1924	33	7 (H)		(5-2-1)	
1977	3	20***	1324	3.5	£ (11)	1892	6	0
1978	107	123	COL	ORADO STA	TE	1903	16	11
l'otal		123	COL			1904	16	10
	range Bowl.			(3-0)		1905	24	6
	Sugar Bowl.		1920	7	0 (H)	1923	7	24 (
	range Bowl		1921	70	7 (H)	1924	6	.9 (
Birm	ingham.		1931	20	7.0	1925	1.4	0 (
	ARIZONA		Total	97	14	1953	21	21 (
			*at Denve			Total	110	70
	(0-0-1)							
1961	1.4	14		DRAKE			INDIANA	
				(6-2)			(7-9-3)	
A	RIZONA STA	TE	V = 4.0	Marin and American	100	1000	A	0.1
	(0-1)		1898	-5	- 65	1936	13	9 (
	4,,	0.00	1899	12	Th.	1937	7	0 (
1975	14	17*	1900	В	D	1938	0	0 (
*1975 Fiesta Bowl.			1906	-5	0	1939	7	7 (
			1915	48	13	1940	13	7 (
	ARKANSAS		1916	53	0	1941	13	21 (
	(0-1)		1925	0	14 (A)	1942	- O	12 (
1964	7	10*	1926	21	0 (H)	1943	1.3	54 (
	otton Bowl	10	Total	152	39	1944	D	54 (
1900 C	otton bowl					1945	1.4	54 (
	ARMY			DUKE		1946	7	27 (
				(0-1)		1947	D	17 (
	(3-2)		1954	7	34*	1950	20	20 (
1929	-3	13 (A)		mge Bowl.		1956	14	19 (
1957	0	42 (A)	1955 On	inge bown		1959	7	23 (
1960	14	9 (H)		FLORIDA		1975	45	0 (
1970	28	D (H)		T. Carrier Co.		1976	45	13 (
1972	77	7 (A)		(1-0)		1977	31	13 (
Total	122	71	1974	13	10*	1978	69	17 [
			*1974 Su	gar Bowl.		Total	318	367
	AUBURN							
	(3-0)		FL	ORIDA STA	TE		IOWA	
				(1-1)			(24-12-3)	
1963	13	7*	1000	1 1		1891	D	22
1981	17	3 (H)	1980	14	18 (H)	1891	10	10
1982	41	7 (A)	1981	.34	14 (H)			
Total	71	17	Total	48	32	1893 1894	20 36	18
*1964 O	range Bowl.					0.000	36	0
				GEORGIA		1895	0	
	BAYLOR			(1-0)		1896		0
	(2-1)		1969	45	6*	1000	0	6
1939	20	0 (H)	*1969 Su		U	1897	6	0
1956	7	26 (H)	1303 311	a DOWL		1898	5	6
1977	31	10 (H)		HAWAII		1899	0	30
Total	58	36				1903	17	6
rotar	38	90		(5-1)		1904	17	6
	CALIFORNI		1954	50	0 (A)	1908	11	B
	Carl and Carlot Tree	1	1955	0	6 (H)	1909	B	6
	(1-0)		1971	45	3 (A)	1913	12	0
						1914	16	7.

					0.111	No		wik!	
1915 1916	52 34	7	1907	5 0	8 (A) 0 (A)		RTHWESTE	KN	
1917	47	0	1909		14"				
1918	0	12	1910	0	27 (A)	1902	12	0	
1919	0	18 (A)	1911	3	21 (A)	1931	7	19 (A)	
1930	7	12 (A)	1912	0	13 (A)	1974	49	7 (H)	
1931	7	0 (H)	1913	7	D (H)	Total	68	26	
1932	14	13 (A)	1919	6	6 (A)		OTRE DAM	100	
1933	7	6 (H)	1932	6	7 (A)	N		IE.	
1934	14	13. (H)	1934	0	20 (A)		(6-7-1)		
1937	28	0 (H)	1935	7	12 (H)	1915	20	19 (H)	
1938	14	0 (A)	1936	0	7 (A)	1916	0	20 (H)	
1940	14	6 (H)	1937	14	9 (H)	1917	7	0 (H)	
1941	14	13 (H)	1938 1939	7	16 (A) 0 (H)	1918	0	0 (H)	
1942	0	27 (A)	1939	7	13 (A)	1919	9	14 (H)	
1943	13	33 (H)	1941	0	9 (A)	1920	7	16 (H)	
1944 1945	6 13	27 (A) 6 (H)	1942	2	15 (H)	1921	14	7 (A) 6 (H)	
	7	21 (A)	1943	0	54 (A)	1922	14	7 (H)	
1946	24	21 (A)	1944	0	39 (A)	1924	6	34 (A)	
1980	57	0 (H)	1945	7	61 (H)	1925	17	0 (H)	
1981	7	10 (A)	1946	6	33 (A)	1947	0	31 (A)	
1982		7 (H)	1947	13	28 (H)	1948	13	44 (H)	
Total	583	394	1948	13	39 (A)	1973	40	6"	
0.7.10	L.S.U.		1949	6	28 (H)	Total		204	
	(3-0-1)		1950	32	26 (A)	*1973 Ora	inge Bowl.		
	1	10.00	1951	20	39 (A)				
1971	1.7	12"	1952	7	13 (H)		OHIO STAT	E	
1975	10	7 (H)	1954	7	19 (A)		(0-2)		
1976 1983		6 (A)	1959	32	12 (A)	1955	20	28 (A)	
Total	21 54	45	1960	14	26 (H)	1956	7	34 (A)	
	range Bowl.	40	1963	14	7 (A)	Total	27	62	
	Orange Bowl		1964	26	21 (A) 0 (H)				
1000	change bonn		1967 1968	17	14 (A)		OREGON		
	MIAMI, Fla		1969	42	14 (A)		(3-1)		
	(4-1)		1970	35	10 (A)	1952	4	13 (A)	
1,000		22.000	1971	35	7 (H)	1953	28 12	20 (H)	
1951	.7	19 (A)	1972	49	0 (H)	1971	34	7 (H)	
1953	20	16 (H)	1973	48	7 (A)	1974	61	7 (H)	
1962 1975	36 31	34*	1974	54	0 (H)	Total	135	47	
1975	17	16 (H) 9 (H)	Total	584	797				
Total	111	94	*At Omaha			OF	REGON STA	TE	
roidi	111	34					(7-2)		
	MICHIGAN	1	MISSIS	SIPPI ST	ATE	1916	17	7	
	(1-2-1)			(1-0)		1924	14	0 (H)	
a major	0			31	17	1933	22	0 (H)	
1905 1911		31	*1980 Sun B	owl.	- 1	1935	26	20 (11)	
1917	6	6 20				1936	32	14"	
1962	25	13 (A)	NEW M	EXICO S	TATE	1947	6	27 (H)	
Total	31	70		(2-0)		1948	12	28*	
Lotte	0.1		1979	57	0 (H)	1954	27	7 (H)	
M	ICHIGAN ST	ATE	1982	68	0 (H)	1959	7	6 (H)	
	(2-0)		Total	125	0 (11)	Total	163	109	
	4-0		(Otal	160		*at Portlan	nd,		
1914	24	0	NORT	HCAROL	INA				
1920	35 59	7 (H)			******	1	PENN STAT	E	
Total	59	7		(1-0)			(4-6)		
	MINNESOT	A .		21	17*	1920	0	20 (A)	
		Δ.	*1977 Libert	y Bowl		1949	7	22 (A)	
	(16-29-2)		NO. C.	POLINI	CT	1950	19	0 (H)	
1900	12	20 (H)	NO. Ca	KULINA	1.51.	1951	7	15 (H)	
1901	0	19 (A)		(2-0)		1952	0	10 (A)	
1902	6	0 (A)	1962	19					
1904	12	16	1973	31	14 (H)				
1905	0	35 (A)	Total	50	28		2.55		
1906	0	13 (A)				Con	tinued n	ext page	
				222					

NON-CONFERENCE SERIES (CONT.)

14 42	7 (H)		S.M.U.			U.C.L.A.		
			(1-0-1)			(1-3)		
	17 (H)	1929	0	n 1111	1000		40.024	
21	7 (A)	1929	21	0 (H)	1946	0	18 (A)	
24	30 (H)	Total	21	14 (A)	1948 1972	15	27 (H)	
24	27 (A)	Total	21	1.4	1973	17 40	20 (A)	
158	155		STANFORD				13 (H)	
PITTERIDGE	u		(0-1)		Total		(11)	
		1941		21*				
	6.741	*1941 Ro		777	5.000		2.33	
			SYRACUSE					
			(4-6)		Total	86	4	
		1917	9	10	-	TAH STAT	F	
.0		1919	3					
0	0 (H)	1922	6			4		
0	6 (A)	1923	0	7 (11)				
. 6	25 (H)	1927	21	0 (H)				
.0.	6 (A)	1928	7	6 (H)				
6	19 (H)	1929	13	6 (A)	Loral	105	27	
				26 (H)	14	VAVE EODES	Sept.	
		1958	0	38 (A)			5.1	
			- Cura da					
			TEXAS		1970	36	12 (H)	
			(3-1)		4	ar American		
- U	D (A)	1933	26	0 (H)	V	VASHINGTO	N	
E.	14 741	1959	0	20 (H)		(1-1-1)		
		1960	14	13 (A)	1925	6	6 (H)	
		1974	19	3*	1926	6	10 (A)	
			59	36	1967	17	7 (A)	
		*1974 Cot	tton Bowl,		Total	29	23	
113	297		enterior a ser a serior					
ncelled.						Salit Sales and	TATE	
		. Audionia						
PURDUE					1920		21 (H)	
(0-1)								
D	28 (A)							
9	20 (11)				Total	42	74	
RUTGERS		Total.	98			WISCONSIN		
(1-0)				5				
28	0.		T.C.U.		1001		36	
rounds, N.Y	· ·		(5-1)					
		1951	7	28 (H)				
TH CAROL	INA	1965	34	14 (H)	2001.00.00			
(1-0)		1966	14	10 (H)	1974			
28	6 (11)	1967	29	0 (A)	Total	108	58	
20	6 (11)	1975	56	14 (H)	5,000			
UTHERN C	AL.	1976	64	10 (H)		WYOMING		
		Total	204	76		(2-0)		
	21 (11)		EDV AC MESON		1934		0.700	
42	52 (A)		(1-0)		Total	63	10	
34	U.S.	1976	27	24*		-	***	
	PITTSBURGI (4-15-3) 10 13 0 7 0 0 0 0 0 6 0 0 6 7 0 14 9 7 0 14 113 ncelled. PURDUE (0-1) 0 RUTGERS (1-0) 28 Grounds, N.Y JTH CAROL (1-0) 28 OUTHERN C. (0-1-1) 21 21	PITTSBURGH (4-15-3) 10	PITTSBURGH (4-15-3) 10 0 (A) 13 21 (A) 0 0 (H) 7 12 (H) 0 0 (H) 1917 0 40 (A) 1919 0 6 (A) 1923 6 25 (H) 1927 0 6 (A) 1923 6 25 (H) 1927 0 6 (A) 1928 6 19 (H) 1927 0 13 (A) 1957 0 19 (H) 1958 14 13 (A) 9 7 (A) 7 14 (H) 0 6 (A) 1933 6 14 (A) 1957 14 (B) 7 21 (H) 1958 7 21 (H) 1959 7 21 (H) 1959 7 21 (A) 1959 7 21 (A) 1957 ncelled. PURDUE 1930 (0-1) 1955 (1-0) 28 (A) 1971 RUTGERS 1972 rotal. (1-0) 28 0° Grounds, N.Y. PITH CAROLINA 1965 (1-0) 28 (H) 1967 FOUTHERN CAL 1976 DUTHERN CAL 1976	PITTSBURGH (4-15-3) 10 0 (A) 13 21 (A) 0 0 (B) 7 12 (B) 0 0 (B) 7 12 (B) 0 0 (B) 1941 Rose Bowl. SYRACUSE 7 12 (B) 0 0 (B) 1917 9 0 40 (A) 1919 3 0 0 (B) 1922 6 0 6 (A) 1923 0 6 25 (B) 1927 21 0 6 (A) 1928 7 6 19 (B) 1927 21 0 6 (A) 1957 9 10 19 (B) 1958 0 14 13 (A) 9 7 (A) TEXAS 7 14 (B) 0 6 (A) 1933 26 6 14 (A) 1959 0 14 13 (A) 9 7 (A) TEXAS 7 14 (B) 0 6 (A) 1933 26 6 14 (A) 1959 0 14 13 (A) 9 7 (A) TEXAS 7 14 (B) 0 6 (A) 1933 26 6 14 (A) 1959 0 14 13 (A) 9 7 (A) TEXAS 7 14 (B) 0 6 (A) 1933 26 6 14 (A) 1959 0 14 5 (A) 1959 0 TEXAS A&M 197 21 (A) 1974 199 0 34 (A) Total 59 ncelled. PURDUE 1930 13 (0-1) 1960 14 1974 Cotton Bowl. 113 297 ncelled. TEXAS A&M (4-1) PURDUE 1930 13 (0-1) 1969 14 Corounds, N.Y. (5-1) TH CAROLINA 1965 34 (1-0) 28 (A) 1971 34 RUTGERS Total 98 (1-0) 1966 14 28 6 (B) 1967 29 DUTHERN CAL 1966 64 Total 204 TEXAS TECH 21 31 (B) TEXAS TECH 21 21 (A) TEXAS TECH	PITTSBURGH (4-15-3) 1941 13 21 0 0 0 0 13 21 0 0 0 0 14 13 21 0 0 0 0 0 14 1917 9 10 0 0 0 0 0 0 0 1917 9 10 0 0 0 0 0 0 0 0 0 0 0 0 0 0 0 0 0	PITTSBURGH (4-15-3) 10	PITTSBURGH (4-15-3) 1941 Rose Bowl. 1968 31 13 21 (A) 57 12 (H) 0 0 (H) 1917 9 10 0 10 (B) 1940 55 100 0 (H) 1917 9 10 100 0 (H) 1917 9 10 101 0 (A) 1919 3 0 (B) 101 0 (B) 102 0 (B) 103 0 (B) 104 1919 3 0 (B) 105 0 (B) 106 (A) 1923 0 7 (B) 107 13 (A) 1923 0 7 (B) 108 19 (B) 1928 7 6 (B) 1971 100 109 (B) 1958 0 38 (A) 109 7 (B) 109 8 (B) 100 8 (B) 101 101 101 101 101 101 101 101 101 10	PITSBURGH

NEBRASKA FRESHMAN SCORES

(Since 1956) Record: 86-9-0

34 Iowa State 7 (A)

John Melton, Coach

(S	ince 1956) Record	d: 8	6-9-0		
	1956		1967	63	Marshalltown JC 0 (A)
	(2-0)		(4-0)	45	Kearney State IV's 0 (H)
20	Iowa State 14 (A)	24	Kansas State 0 (A)	37	Iowa State Iv'S 18 (H)
15	Kansas State 7 (H)	24	Missouri 10 (A)		Iim Ross, Coach
10	Gene Stauber, Coach	27	lowa State 15 (H)		Jim Ross, Goach
	Octic Stauber, Concil	36			1976
	1957	30	Cletus Fischer, Coach		(4-1)
	(0-2)		Cietus Fischer, Coach	34	Kansas State IV's 6 (H)
19	Iowa State 33 (H)		1968	43	UNO JV's 0 (H)
6	Kansas State 31 (A)		(4-0)	- 33	Missouri IV's 14 (H)
	Dick Monroe, Coach	40	Missouri 21 (H)	18	Kansas IV's 19 (A)
		42	Iowa State 7 (A)	38	Iowa State IV's 15 (A)
	1958	29	Kansas State 0 (H)	-30	Guy Ingles, Coach
	(2-0)	43	McCook JC 6 (A)		Guy ingles, Coach
21	Iowa State 14 (A)	40	Cletus Fischer, Coach		1977
19	Kansas State 2 (H)		Cletus rischer, Coach		(4-1)
	Warren Schmakel, Coach		1969	59	Drake IV's 7 (A)
			(3-1)	21	UNO IV's 0 (A)
	1959	42	Missouri 19 (A)	38	Iowa State JV's 20 (H)
	(2-0)	13	McCook JC 21 (H)	10	Missouri IV's 12 (A)
33	Iowa State 13 (H)	20	Iowa State 7 (A)	43	
19	Kansas State 0 (A)	17	Kansas State 7 (A)	43	
	Warren Schmakel, Coach	4.0	Jim Ross, Coach		Guy Ingles, Coach
	1000		Jim Ross, Coach		1978
	1960		1970		(5-0)
	(2-0)		(4-0)	30	UNO IV's 6 (H)
	Iowa State 6 (A)	23		19	Iowa St. JV's 17 (A)
21	Kansas State 6 (H)	35	McCook JC 6 (A)	39	Kansas St. JV's 13 (H)
	Jack Braley, Coach	49	Iowa State 26 (A)	49	Dodge City CC 6 (A)
	1061	63			Missouri JV's 20 (H)
	1961	00	Jim Ross, Coach	47	Guy Ingles, Coach
	(1-1)		Jilli Ross, Goach		Guy Ingles, Coach
	Iowa State 18 (H)		1971		1979
18			(4-0)		(4-1)
	Jack Braley, Coach	32	Missouri 23 (A)	26	Wyoming 16 (A)
	1962		Wichita 7 (H)	63	Bethany College 0 (H)
	(2-0)		Iowa State 15 (H)	17	Kansas 8 (H)
31			Kansas State 0 (A)		Missouri 19 (A)
33			Jim Ross, Coach		Kansas State 0 (H)
00	John Melton, Coach			3416	Frank Solich, Coach
	John Charletty Country		1972		
	1963		(4-0)		1980
	(2-0)	33	Kansas State 10 (A)		(5-0)
43	Kansas State 22 (A)	24	Missouri 14 (H)	62	Oklahoma State 7 (A)
49	Iowa State 13 (H)	47	Wichita 13 (A)	45	UNO 0 (H)
	John Melton, Coach	40	Iowa State 13 (A)	63	Triton J.C. 34 (H)
	****		Jim Ross, Coach	38	UNO 7 (A)
	1964		1077	49	Waldorff J.C. 21 (H)
	(2-0)		1973		Frank Solich, Coach
	Kansas State 0 (H)		(4-1)		
27			Kansas State 7 (A)		1981
	John Melton, Coach	22	Missouri 24 (A)		(5-0)
	1965	13	Oklahoma 3 (A)	62	
	(3-1)	28	Colorado 15 (H)	14	
38		24			Waldorf J.C. 0 (11)
7	Kansas State 14 (A) Missouri 14 (A)		Jim Ross, Coach	34	
28	Kansas 3 (H)		1074	22	
41	Iowa State 18 (H)		1974		Frank Solich, Coach
41		0.0	(3-0)		1982
	John Melton, Coach		Kansas State 10 (H)		(5-0)
	1966		UNO JV's tt (A)	200	
	(3-1)	26	Iowa State 8 (A)	28	
40	Kansas State 13 (H)		Jim Ross, Coach	34	
12	Missouri 13 (H)		1975	54	
18			(5-0)	38	

30 Kansas State JV's 0 (A)

41 UNO JV's 0 (A)

54 UNO JV 0 (A)

Frank Solich, Coach

93 YEARS OF CORNHUSKER

r	COOTBALL H	S	URY		
	1890		1896		1901
	Dr. Langdon Frothingham*		E. N. Robinson		W. C. (Bummy) Booth
10	(2-0-0) Omaha YMCA 0 (at Omaha)	7171	(6-3-1)		(7-2-0)
18	Doane 0** (A)	20	Doane 0 (H)		Lincoln High 0 (H)
	*Faculty member	18	Nebraska Wesleyan 0 (H) Neb. Wes. 8 (A)	29	The state of the s
	**Played Feb., 1891	6	Butte, Mont. 20 (H)	(and the same of th
		6	K. C. Medics 4 (A)	17	
	1891	12		(7 7 7 7 7 7 7 7 7 7 7 7 7 7 7 7 7 7 7 7
	T. U. Lyman*	0			Missouri 0 (at Omaha)
	(2-2-0)	0	and the first state of the stat	29	
	Doane 4 (H)	8	Missouri 4 (A)	18	
12	The state of the s		Kansas 18 (A)		A STATE OF THE STA
0	and the second s		*Playoff.		W. C. (Bummy) Booth
32	Doane 0 (A)		1897		(10-0-0)
	*Coached Iowa game		E. N. Robinson	28	Lincoln High 0 (H)
	only.		(5-1-0)	51	
	1892	41	Missouri 0 (H)		Colorado 0 (A)
	J. S. Williams*	6	Kansas 5 (H)		Minnesota 0 (A)
in	(2-2-1)	0	Iowa State 10 (A)	17	
	Iowa 10 (at Omaha)	16	Tarkio 0 (H)	12	
1	Kansas 12 (H) Missouri 0** (at Omaha)	6	Iowa 0 (at Omaha)	28	Haskell 0 (H)
-	Illinois 0 (H)	11	Neb. Wes. 0 (H)		Kansas 0 (H)
	Denver A.C. 18 (A)		1898	7	Knox 0 (H)
	*Omaha attorney; one		Fielding H. Yost	12	Northwestern 0 (11)
	game.		(7-4-0)		1903
	**Missouri forfeited	47	Missouri 6 (A)		W. C. (Bummy) Booth
		18	Kansas 6 (A)		(11-0-0)
	1893	23	Iowa State 10 (H)	23	
	Frank Crawford	76	Hastings 0 (H)	-64	
20	(3-2-1)	10	Wm. Jewell 24 (at Kansas	23	South Dakota 0
	Iowa 18 (at Omaha)		City)	10	
0	Missouri 30 (at Kansas City) Kansas 18 (H)	11		16	Tarana and an
	Doane 0 (H)	23	Colorado 10 (A)	31	Colorado 0
-	Baker 10 (H)	24	Tarkio 0 (11)	17	lowa 6
	Denver A.C. 0* (A)	5	Drake 6 (H)	33	1777 777 17
	*Denver, A.C. forfeited	5	Iowa 6 (at Council Bluffs)	6	
	with score, 4-4	0	K. C. Medics 24 (A)	52	Bellevue 0
			1899	16	Illinois D
	1894 Frank Crawford		A. E. Branch		1904
	(6-2-0)		(2-7-1)		W. C. (Bummy) Booth
36	Iowa 0 (at Omahu)	6	Lincoln High 0 (H)		(9-3-0)
14	Missouri 18 (at Kansas City)		Iowa State 33 (A)	7.2	Grand Island 0
12	Kansas 6 (A)		K.C. Medics 6 (H)	17	Lincoln High 0
	YMCA 6 (at Omaha)	0	Missouri 11 (H)	46	
	Doane 12 (H)	0	K. C. Medics 24 (A)	()	Colorado 6
	Grinnell 0 (H)	0	Iowa 30 (H)	39	Creighton 0
6	Ottawa 0 (A)		Drake 6 (A) Kansas 36 (H)	29	Lincoln Medics 0
10			South Dakota 6 (A)	34 12	Knox 0
8	Lincoln High 0 (H)		Grinnell 12 (at Omaha)	17	Minnesota 16 Iowa 6
	1895			6	Haskell 14
	Charles Thomas		1900	51	Bellevue 0
	(6-3-0)		W. C. (Bummy) Booth	16	Illinois 10
6	Iowa 0 (at Omaha)	17	(7-1-1) Lincoln High 0 (H)		
12	Missouri 10 (at Omaha)		Iowa State 0 (H)		1905
4	Kansas 8 (H)		Drake 0 (H)		W. C. (Bummy) Booth
24	Doane 0 (A)	0	K. C. Medics 0 (A)	20	(9-2-0)
0	Grinnell 24 (at Des Moines)	5	Tarkio 0 (A)	20	Grand Island 0 (H)
36	Omaha U. Club 0 (a) Omaha)	12		42	Lincoln High School 0 (H) South Dakota 6 (H)
12	Denver A.C. 4 (A)		Grinnell () (H)	16	Knox 0 (H)
38	Sioux City A.C. n (A)		Kansas O (A)	0	Michigan 31 (A)
6	Butte, Mont. 16 (A)		Minnocata 200/HD	32	minimized (U)

12 Minnesota 20 (H)

Butte, Mont. 16 (A)

	Creighton 31 (A)	0	Minnesota 27 (A)		1916
21	Iowa State 0 (H)	27	Denver 0 (H)		E. J. "Doc" Stewart
18	Colorado U. 0 (H)	6	Doane 0 (H)		(6-2-0)
	Minnesota 35 (A)	6	Kansas 0 (A)	53	Drake 0 (H)
43	Doane 5 (H)	24	Iowa State 0 (H)	1.4	
24	Illinois 6 (H)	119	Haskell 0 (H)	17	Oregon State 7 (A)
				21	Wesleyan 0 (H)
	1906		1911	3	Iowa State 0 (H)
	Amos Foster		Jumbo Stiehm	3	Kansas 7 (H)
	(6-4-0)		(5-1-2)	34	Iowa 17 (A)
56	Hastings 0 (H)		Kearney Normal 0 (H)	()	Notre Dame 20 (H)
4	South Dakota 0 (H)	59	Kansas State 0 (H)		
5	Drake 0 (H)	3			1917
2	Iowa State 14 (H)	34	Missouri 0 (H)		E. J. "Doc" Stewart
28	Doane 0 (H)	6	Iowa State 6 (A)		(5-2-0)
0	Transfer of Train	27	Doane 0 (H)		Wesleyan 0 (H)
17	Creighton 0 (A)	29	Kansas 0 (A)	47	lowa 0 (H)
6	Kansas 8 (H)	.6	Michigan 6 (H)	7	Notre Dame 0 (H)
5	Chicago 38 (A)			0	Michigan 20 (A)
41	Cincinnati 0 (H)		1912	52	Missouri 0 (H)
			Jumbo Stiehm	13	Kansas 3 (A)
	1907		(7-1-0)	9	Syracuse 10 (A)
	W. C. "King" Cole	81	Bellevue 0 (H)		
	(8-2-0)	30	Kansas State 6 (H)		1918
53	Peru O (H)	()	Minnesota 13 (A)		W. G. Kline
39	South Dakota 0 (H)	41	Adrian 0 (H)		(2-3-1)
30	Grinnell 4 (H)	.7	Missouri 0 (A)	0	Iowa U. 12 (H)
5	Minnesota 8 (A)	54	Doane 6 (H)	0	Notre Dame 0 (H)
22	Colorado 8 (H)	14	Kansas 3 (H)	19	Omaha Balloon School 0 (H)
10	Iowa State 9 (H)	13	Oklahoma 9 (H)	20	Kansas 0 (H)
16	Kansas U. 6 (A)			7	Camp Dodge 23 (H)
63	Denver 0 (A)		1913	7	Washington U. 20 (A)
	Doane 0 (H)		Jumbo Stiehm		(St. Louis post-season charity
	St. Louis 34 (A)		(8-0-0)		and the second second
		19	Wasburn t) (H)		1919
	1908	24	Kansas State 6 (H)		H. F. Schulte
	W. C. "King" Cole	7	Minnesota 0 (H)		(3-3-2)
	(7-2-1)	12	lowa 0 (H)	0	Iowa 18 (A)
20	Peru 0 (H)	9	Kansas 0 (A)	y	Notre Dame 14 (H)
43	Doane 0 (H)	42	Wesleyan 7 (H)	6.	Minnesota 6 (A)
20	Grinnell 5 (II)	7	Haskell 6 (H)	7	Oklahoma 7 (H)
0	Minnesota 0 (A)	18	Iowa State 9 (A)	0	Iowa State 3 (H)
10	Haskell Indians 0 (H)			12	Missouri 5 (A)
11	Iowa 8 (A)		1914		Kansas 7 (H)
	Iowa State 17 (Omaha)		Jumbo Stiehm	3	Syracuse 0 (H)
5	Kansas 20 (H)		(7-0-1)	-	1810100 3 100
27	Wabash 6 (H)	14	Washburn 7 (H)		1920
	Carlisle Indians 37 (H)	31	Kansas State 0 (A)		H. F. Schulte
	Carriero inclinia ar (11)	0	South Dakota 0 (H)		(5-3-1)
	1909	24	Michigan State 0 (A)	14	Washburn 0 (H)
	W. C. "King" Cole	20	Iowa State 7 (H)	7	Colorado St. 0 (H)
	(3-3-2)	34	Morningside 7 (H)	7	Notre Dame 16 (H)
6	South Dakota 6 (H)	35	Kansas 0 (H)	20	South Dakota 0 (H)
31	Knox 0 (H)	16	lowa 7 (A)	28	*Rutgers 0
Ô			10110 / (11)	0	Penn State 20 (A)
90	Iowa 6 (H)		1915	54	Kansas 20 (A)
0	Kansas 6 (H)		Jumbo Stiehm	35	Michigan State 7 (H)
6	Denver 5 (H)		(8-0-0)		Washington St. 21 (H)
5	Haskell 16 (A)	48	Drake 13 (H)	100	*at Polo Grounds, N.Y.
	Doane 0 (H)	31	Kansas State 0 (H)		in 1 thu Chountis, 14.11.
14	Dodne o (11)	47	Wasburn 0 (H)		1921
	1910	20	Notre Dame 19 (H)		Fred T. Dawson
	W. C. "King" Cole	21	Iowa State 0 (A)		(7-1-0)
	(7-1-0)	30	Wesleyan 0 (H)	CE.	Nebraska Wesleyan 0 (11)
66	Peru 0 (H)	33	Kansas 0 (A)	41	Haskell 0 (H)
12	South Dakota 9 (H)	52	Iowa 7 (H)	0	
	resent reserved a (11)	32	mana v Itili		Oklahoma 0 (H)
				44	Okianoma o [11]

6 Washington 10 (A)

10	Pittsburgh 0 (A)		1927		1932
28	Kansas 0 (H)		E. E. Bearg		D. X. Bible
35	Iowa State 3 (A)		(6-2-0)		(7-1-1)
70	Colorado St. 7 (H)	6		19	Iowa State 6 (H)
	The second second	6	The state of the s		Minnesota 7 (A)
	1922		Grinnell 0 (H)	-20	
	Fred T. Dawson	21			
	(7-1-0)		Kansas 13 (H)		Kansas State 0 (H)
66	South Dakota 0 (H)	13	Pittsburgh 21 (A)	14	
48	Missouri 0 (H)				Pittsburgh 0 (H)
39	Oklahoma 7 (A)	33			Oklahoma 0 (A)
6	Syracuse 9 (A)	27	New York 18 (H)		Missouri 6 (H)
28	Kansas 0 (A)		1928	21	S.M.U. 14 (A)
21	Kansas State 0 (H)				2400
54	Iowa State 6 (H)		E. E. Bearg		1933
	Notre Dame 6 (H)	12	(7-1-1)		D. X. Bible
	wife Dame o (ri)		A market in Anna	1,00	(8-1-0)
	1923	26	Montana State 6 (H)	26	Texas 0 (H)
	Fred T. Dawson	7	Syracuse 6 (H)	20	Iowa State 0 (A)
	(4-2-2)	24		.59	Treatment or trail
7	Illinois 24 (A)	20	Kansas 0 (A)	16	
	Oklahoma 0 (H)	44	Oklahoma 6 (A)	26	Missouri 0 (A)
		0	Pittsburgh 0 (H)	12	Kansas 0 (H)
0	Kansas (I (H)	3	Army 13 (A)	D	Pittsburgh 6 (A)
7	Control of the last	8	Kansas State 0 (H)	7	lowa 6 (H)
	Notre Dame 7 (H)			22	Oregon State 0 (H)
	Iowa State 14 (A)		1929		4.5
()	Syracuse 7 (H)		D. X. Bible		1934
34	Kansas State 12 (H)		(4-1-3)		D. X. Bible
		0	S.M.U. 0 (H)		(6-3-0)
	1924		Syracuse 6 (A)	50	Wyoming 0 (H)
	Fred T. Dawson	7	Pittsburgh 12 (H)	0	Minnesota 20 (A)
	(5-3-0)	7.		14	lowa 13 (H)
	Illinois 9 (H)	12	Kansas 6 (H)	6	Oklahoma 0 (A)
	Oklahoma 14 (A)		Oklahoma 13 (H)	7	lowa State 6 (H)
33	Colgate 7 (H)	10	Kansas State 6 (A)	6	Pittsburgh 25 (H)
14	Kansas 7 (A)	31			Kansas 0 (A)
14	Missouri 6 (H)		iowa chate 12 (11)	13	
6	Notre Dame 34 (A)		1930		Marie American Marie
24	Kansas State 0 (A)		D. X. Bible	-7	Kansas State 19 (H)
	Oregon State 0 (H)		(4-3-2)		1935
	and the second second	13	Texas A&M 0 (H)		
	1925	7	Oklahoma 20 (A)		D. X. Bible
	E. E. Bearg	14			(6-2-1)
	(4-2-2)		Iowa State 12 (A)		Chicago 7 (H)
14	Illinois 0 (A)	53	The state of the s		Iowa State 7 (A)
	Missouri 9 (A)	0.	Pittsburgh (I)	7	Missouri 12 (H)
	Washington 6 (H)	16	Kansas 0 (A)	-0	Kansas State 0 (A)
	Kansas 0 (H)	()	Missouri 0 (H)		Oklahoma 0 (H)
	Oklahoma 0 (H)	7	Iowa 12 (A)		Missouri 6 (A)
	Drake 14 (A)	· ·	Kansas State 10 (H)	19	Kansas 13 (H)
				11	Pittsburgh 6 (A)
	Kansas State () (A)		1931	26	Oregon State 20 (H)
10	Notre Dame 0 (H)		D. X. Bible		
	1926		(8-2-0)		1936
			South Dakota 6 (H)		D. X. Bible
	E. E. Bearg	7	Northwestern 19 (A)		(7-2-0)
	(6-2-0)	13	Oklahoma 0 (H)	34	Iowa State 0 (H)
21	Drake 0 (H)	6	Kansas 0 (H)	Ω	Minnesota 7 (A)
7	Missouri 14 (H)	10	Missouri 7 (A)	13	Indiana 9 (H)
	Washington, Mo. 6 (A)	7	Iowa 0 (H)	14	Oklahoma 0 (A)
	Kansas 3 (A)		Kansas State 3 (A)	20	Missouri 0 (H)
	Iowa State 6 (H)		Iowa State 0 (H)	26	Kansas 0 (A)
	Kansas State 0 (H)		Pittsburgh 40 (A)	6	Pittsburgh 19 (H)
15	New York 7 (H)		*Colorado State 7	40	Kansas State 0 (11)
- 6	Washington 10 (A)	20	tar Danier	-40	regulada State U [11]

'at Denver

32 *Oregon State 14 *at Portland, Ore,

	1937	1942	1947	
	L. McC. Jones (6-1-2)	Glenn Presnell (3-7-0)	Bernie Masterson (2-7-0)	
1	4 Minnesota 9 (H)	0 Iowa 27 (A)	0 Indiana 17 (H)	
2	0 Iowa State 7 (A)	26 Iowa State 0 (H)	13 Minnesota 28 (H)	
	Oklahoma 0 (H)	0 Indiana 12 (H)	14 Iowa State 7 (A)	
	7 Missouri 0 (A)	2 Minnesota 15 (H)	Notre Dame 31 (A)	
	7 Indiana 0 (H)	7 Oklahoma 0 (A)	14 Kansas State 7 (A)	
1	3 Kansas 13 (H)	14 Kansas 7 (A)	6 Missouri 47 (A)	
	7 Pittsburgh 13 (A)	6 Missouri 26 (H)	7 Kansas 13 (H)	
	8 Iowa 0 (H)	0 Pittsburgh 6 (A)	13 Oklahoma 14 (H)	
	3 Kansas State 0 (A)	0 *Iowa Pre-Fight 46	6 Oregon State 27 (H)	
	4.00	0 Kansas State 19 (H)	22.0	
	1938	*at Iowa City	1948	
	L. McC. Jones		George "Potsy" Clark	
	(3-5-1)	1943	(2-8-0)	
	7 Minnesota 16 (A)	A. J. Lewandowski	19 Iowa State 15 (H)	
	7 Iowa State B (H)	(2-6-0)	13 Minnesota 39 (A)	
	0 Indiana 0 (H)	0 Minnesota 54 (A)	6 Colorado 19 (A)	
	0 Oklahoma 14 (A)	13 Indiana 54 (H) 6 Iowa State 27 (A)	13 Notre Dame 44 (H) 7 Kansas 27 (A)	
	0 Missouri 13 (H) 6 Kansas 7 (A)	TO THE CHARLE BY (12)	7 Kansas 27 (A) 15 U.C.L.A. 27 (H)	
		 Kansas 6 (H) Missouri 54 (A) 	32 Kansas State 0 (H)	
			14 Oklahoma 41 (A)	
	4 Iowa 0 (A)	13 Kansas State 7 (A)	6 Missouri 33 (H)	
1	4 Kansas State 7 (H)	*Pittsburgh (H) 13 Iowa 33 (H)	12 *Oregon State 28	
	1939	7 Oklahoma 26 (H)	*at Portland, Ore	
	L. McC. Jones	game cancelled	at Portland, the	
	(7-1-1)	game cancerten	1949	
	7 Indiana 7 (A)	1944	I. William Glassford	
	6 Minnesota 0 (II)	A. J. Lewandowski	(4-5-0)	
.3	0 Iowa State 7 (A)	(2-6-0)	33 South Dakota 6 (H)	
	20 Baylor 0 (H)	0 Minnesota 39 (A)	6 Minnesota 28 (H)	
- 2	5 Kansas State 9 (A)	0. Indiana 54 (A)	13 Kansas State 6 (A)	
1	3 Missouri 27 (A)	0 Kansas 20 (A)	7 Penn State 22 (A)	
	7 Kansas 0 (H)	24 Missouri 20 (H)	0 Oklahoma 48 (H)	
1	4 Pittsburgh 13 (A)	6 Iowa 27 (A)	20 Missouri 21 (A)	
7	3 Oklahoma 7 (H)	6 Iowa State 19 (f1)	13 Kansas 27 (H)	
		35 Kansas State 0 (H)	7 Iowa State 0 (A)	
	1940	12 Oklahoma 31 (A)	25 Colorado 14 (H)	
	L. McC. Jones			
	(8-2-0)	1945	1950	
	7 Minnesota 13 (A)	George "Potsy" Clark	J. William Glassford	
1	13 Indiana 7 (H)	(4-5-0)	(6-2-1)	
	53 Kansas 2 (A)	0 Oklahoma 20 (H)	20 Indiana 20 (H)	
	20 Missouri 7 (H)	7 Minnesota 61 (H)	32 Minnesota 26 (A)	
	13 Oklahoma 0 (A)	14 Indiana 54 (A)	19 Colorado 28 (A)	
7	14 Iowa 6 (H)	7 Iowa State 27 (A)	19 Penn State 0 (H)	
	9 Pittsburgh 7 (A)	0 Missouri 19 (A)	33 Kansas 26 (A)	
	21 Iowa State 12 (H)	27 Kansas 13 (H)	40 Missouri 34 (H)	
19	20 Kansas State 0 (H)	24 Kansas State 0 (A)	49 Kansas State 21 (H)	
	BOSE BOWI	53 South Dakota 0 (H)	20 Iowa State 13 (H)	
	ROSE BOWL	13 Iowa 6 (H)	35 Oklahoma 49 (A)	
	13 Stanford 21	1946	1951	
	1941	Bernie Masterson	J. William Glassford	
	L. McC. Jones	(3-6-0)	(2-8-0)	
	(4-5-0)	6 Minnesota 33 (A)	7 Texas Christian 28 (H)	
-	14 Iowa State 0 (A)	31 Kansas State 0 (H)	1 *Kansas State 0 (A)	
	32 Kansas 0 (11)	7 Iowa 21 (A)	7 Penn State 15 (H)	
	13 Indiana 21 (H)	16 Kansas 14 (A)	20 Minnesota 39 (A)	
	0 Missouri 6 (A)	7 Indiana 27 (H)	19 Missouri 35 (A)	
	6 Kansas State 12 (A)	20 Missouri 21 (H)	7 Kansas 27 (H)	
	0 Minnesota 9 (A)	33 Iowa State 0 (H)	34 Iowa State 27 (A)	
	7 Pittsburgh 14 (H)	6 Oklahoma 27 (A)	14 Colorado 36 (H)	
	14 lowa 13 (H)	0 U.C.L.A 18 (A)	0 Oklahoma 27 (H)	
	7 Oklahoma 6 (11)		7 Miami 19 (A)**	
	A transmission to A. J.		*Forfeit by Kansas State	
			- Night game	
			Continued next pag	76
		203	Continued next pa	э,

1052 J. William Glassford (5-4-1)

- 46 South Dakota 0 (H)
- 28 Oregon 13 (A)*
- 16 Iowa State 0 (H)
- 27 Kansas State 14 (H) 0 Penn State 10 (A)
- 16 Colorado 16 (A)
- 6 Missouri 10 (H)
- 14 Kansas 13 (A)
- 7 Minnesota 13 (H)
- 13 Oklahoma 34 (A) *Night game

1953

J. William Glassford (3-6-1)

- 12 Oregon 20 (H)
- 21 Illinois 21 (A)
- 0 Kansas State 27 (A)
- 6 Pittsburgh 14 (A)
- 20 Miami, Fla. 16 (H)
- 7 Missouri 23 (A)
- 9 Kansas 0 (H)
- 27 Iowa State 19 (A) 10 Colorado 14 (H)
- 7 Oklahoma 30 (H)

1954

J. William Glassford

- (6-5-0)7. Minnesota 19 (A)
- 39 Iowa State 14 (H)
 - 3 Kansas State 7 (H)
- 27 Oregon State 7 (H)
- 20 Colorado 6 (A)
- 25 Missouri 19 (H)
- 41 Kansas 20 (A)
- Pittsburgh 21 (H)
- 7 Oklahoma 55 (A)
- 50 Hawaii 0 (A)*

ORANGE BOWL

- 7 Duke 34
 - *Night game

1955

J. William Glassford (5-5-0)

- 0 Hawaii 6 (H)
- 20 Ohio State 28 (A)
- 16 Kansas State 0 (A)
- 0 Texas A&M 27 (H)
- 7 Pittsburgh 21 (A) 18 Missouri 12 (A)
- 19 Kansas 14 (II)
- 10 Iowa State 7 (A)
- 37 Golorado 20 (H)
- 0 Oklahoma 41 (H)

1956

Peter R. Elliott (4-6-0)

- 34 South Dakota 6 (H)
- Ohio State 34 (A) 7
- 9 Iowa State 7 (H)

- 7 Kansas State 10 (H)
- 14 Indiana 19 (H) 0 Colorado 16 (A)
- 15 Missouri 14 (H)
- 26 Kansas 20 (A)
- 7 Baylor 26 (H) 6 Oklahoma 54 (A)

1957

Bill Jennings (1-9-0)

- 12 Washington St. 34 (H)
- 0 Army 42 (A)
- 14 Kansas Stale 7 (A)
- 0 Pittsburgh 34 (A)
- 9 Syracuse 26 (H)
- 13 Missouri 14 (A)
- 12 Kansas 14 (H)
- 0 Iowa State 13 (A)
- 0 Colorado 27 (H)
- 7 Oklahoma 32 (H)

1958

Bill Jennings (3-7-0)

- 14 Penn State 7 (H)
 - 0 Purdue 28 (A)
- 7 Iowa State 6 (H)
- 6 Kansas State 23 (H)
- 0 Syranuse 38 (A)
- 16 Colorado 27 (A)
 - 0 Missouri 31 (H)
 - 7 Kansas 29 (A)
- 14 Pittsburgh 6 (H)
- 7 Oklahoma 40 (A)

1959

Bill Jennings (4-6-0)

- 0 Texas 20 (H)
- 32 Minnesota 12 (A) 7 Oregon State 6 (H)
 - 3 Kansas 10 (H)
- 7 Indiana 23 (H)
- 0 Missouri 9 (A)
- 25 Oklahoma 21 (H)
- 6 Iowa State 18 (A) 14 Colorado 12 (H)
- 14 Kansas State 29 (A)

1960

Bill Jennings (4-6-0)

- 14 Texas 13 (A)*
- 14 Minnesota 26 (H)
- 7 Iowa State 10 (H)
- 17 Kansas State 7 (H) 14 Army 9 (H) 5 Colorado 19 (A)

- 0 Missouri 28 (H)
- Kansas 31 (A)
- 6 Oklahoma State 7 (H)
- 17 Oklahoma 14 (A)
 - *Night game

1961

Bill Jennings (3-6-1)

- 33 North Dakota 0 (H)
- 14 Arizona 14 (H)
- 24 Kansas State 0 (A)
- 6 Syracuse 28 (H)
- 6 Oklahoma State 14 (A).
- 0 Missouri 10 (A) 6 Kansas 28 (H) 16 Iowa State 13 (A) 9 Colorado 7 (H)
- 14 Oklahoma 21 (H)

1962

Bob Devaney (9-2-0)

- 53 South Dakota 0 (H) 25 Michigan 13 (A)
- 36 Iowa State 22 (H)
- 19 No. Carolina St. 14 (H)
- 26 Kansas State 6 (A)
 - 31 Colorado 6 (A)
 - 7 Missouri 16 (H)
 - 40 Kansas 16 (A)
 - 14 Oklahoma State 0 (H)
 - 6 Oklahoma 34 (A)

GOTHAM BOWL

38 Miami (Fla:) 34

1963 **Bob Devaney**

- (10-1-0)
- 58 South Dakota St. 7 (H)
- 14 Minnesota 7 (A) 21 Iowa State 7 (H)
- 13 Air Force 17 (H)
- 28 Kansas State 6 (A)
- 41 Colorado 6 (H)
- 13 Missouri 12 (A)
- 23 Kansas 9 (H)
- 20 Oklahoma State 16 (A) 29 Oklahoma 20 (H)

ORANGE BOWL

13 Auburn 7

1964 **Bob Devaney**

- (9-2-0)
- 56 South Dakota 0 (H)
- 26 Minnesota 21 (A)
- 14 Iowa State 7 (A)
- 28 South Carolina 6 (H) 47 Kansas State 0 (H)
- 21 Colorado 3 (A)
 - 9 Missouri 0 (H)
- 14 Kansas 7 (A) 27 Oklahoma State 14 (H) 7 Oklahoma 17 (A)

COTTON BOWL

7 Arkansas 10

ORANGE BOWL 1965 14 Texas A&M 0 (H) 40 Notre Dame 6* **Bob Devaney** 42 Minnesota 14 (A) "Night game (10-1-0)Missouri 17 (A) 34 Texas Christian 14 (H) 21 Kansas 17 (H) 27 Air Force 17 (A) 13. Oklahoma State 3 (H) 1973 Colorado 7 (H) Tom Osborne Iowa State 0 (H) 20 (9-2-1) Wisconsin 0 (H) 17 lowa State 3 (H) 37 40 UCLA 13 (H) 41 Kansas State 0 (A) Kansas State 7 (A) 10 Colorado 13 (H) 31 No. Carolina St. 14 (II) 44 Oklahoma 14 (A) 38 20 Wisconsin 16 (H) 16 Missouri 14 (A) 42 Kansas 6 (H) SUN BOWL 48 Minnesota 7 (A) 45 Georgia 6 12 Missouri 13 (A) 21 Oklahoma State 17 (A) Kansas 9 (H) 21 Oklahoma 9 (H) 1/1 1970 Oklahoma State 17 (A) 17 ORANGE BOWL **Bob Devaney** 28 Colorado 16 (H) 28 Alabama 39* (11-0-1)Jowa State 7 (H) 31 *Night game Wake Forest 12 (H) 50 Kansas State 21 (A) 21 U.S.C. 21 (A)* O Oklahoma 27 (A) 1966 28 Army 0 (H) **Bob Devaney** 35 Minnesota 10 (A) COTTON BOWL 21 Missouri 7 (H) (9-2-0)19 Texas 3 41 Kansas 20 (A) 14 Texas Christian 10 (H) 28 Utah State 7 (H) 65 Oklahoma State 31 (H) 1974 Iowa State 6 (A) Colorado 13 (A) 12 29 Tom Osborne Wisconsin 3 (A) 54 Iowa State 29 (A) 31 (9-3-0) Kansas State 13 (H) 21 Kansas State 10 (11) 51 61 Oregon 7 (H) 28 Oklahoma 21 (H) 21 Colorado 19 (A) 20 Wisconsin 21 (A) 35 Missouri 0 (H) 49 Northwestern 7 (H) ORANGE BOWL 24 Kansas 13 (A) 54 Minnesota 0 (H) 17 LSU 12* 21 Oklahoma State 6 (H) 10 Missouri 21 (H) 'Night game 9 Oklahoma 10 (A) 56 Kansas 0 (A) Oklahoma State 3 (H) SUGAR BOWL 1971 31 Colorado 15 (A) Alabama 34 **Bob Devaney** 23 Iowa State 13 (A) (13-0-0)35 Kansas State 7 (H) 1967 34 Oregon 7 (H) 14 Oklahoma 28 (H) **Bob Devaney** 35 Minnesota 7 (H) Texas A&M 7 (H) (6-4-0)34 SUGAR BOWL. Utah State 6 (H) Washington 7 (A) 42 13 Florida 10" 17 Missouri 0 (A) 7. Minnesota 0 (H) *Night game 16 Kansas State 14 (A) 55 Kansas 0 (H) 0 Kansas 10 (A) 41 Oklahoma State 13 (A) 1975 16 Colorado 21 (H) 31 Colorado 7 (H) Tom Osborne 29 Texas Christian 0 (A) 37 Iowa State 0 (H) (10-2-0) 12 Iowa St. 0 (H) 44 Kansas State 17 (A) 10 LSU 7 (H) Oklahoma St. 0 (H) 35 Oklahoma 31 (A) G 45 Indiana 0 (H) Missouri 10 (A) 45 Hawaii 3 (A)* Texas Christian 14 (11) 56 Oklahoma 21 (H) 31 Miami (Fla.) 16 (H) ORANGE BOWL 16 Kansas 0 (H) 1968 38 Alabama 6* 28 Oklahoma State 20 (A) **Bob Devaney** *Night game 63 Colorado 21 (H) (6-4-0)Missouri 7 (A) 30 12 13 Wyoming 10 (H) 1972 Kansas State 0 (A) Iowa State 0 (H) Utah 0 (H) **Bob Devaney** 52 Minnesota 14 (A) (9-2-1) Oklahoma 35 (A) 13 Kansas 23 (H) 17 UCLA 20 (A)* 14 Missouri 16 (H) 37 Texas A&M 7 (H) Fiesta Bowl 21 Oklahoma State 20 (A) 77 Army 7 (A) 14 Arizona State 17 Iowa State 13 (A) Minnesota 0 (H) 24 49 0 Kansas State 12 (H) 1976 62 Missouri 0 (H) Colorado 6 (A) Kansas 0 (A) Tom Osborne 22 0 Oklahoma 47 (A) 34 Oklahoma State 0 (H) (9-3-1)6 LSU 6 (A)* 33 Colorado 10 (A) 1969 23 Iowa State 23 (A) 45 Indiana 13 (A) **Bob Devaney** 59 Kansas State 7 (11) 64 Texas Christian 10 (H) Oklahoma 17 (H) Miami (Fla.) 9 (H) (9-2-0)14 21 U.S.C. 31 (H) Colorado 12 (A) Kansas State 0 (H) Continued next page

NU FOOTBALL HISTORY..... ... Continued 24 Missouri 34 (H) 53 Kansas 21 (A) SUN BOWL 31 Kansas 3 (A) 17 Oklahoma 14 (H) 31 Mississippi St. 17 14 Oklahoma State 10 (H) 31 Missouri 35 (H) 28 Iowa State 37 (A) 1981 17 Oklahoma 20 (H) ORANGE BOWL Tom Osborne 24 Oklahoma 31° 68 Hawaii 3 (A)* (9-3-0)"Night game 7 Iowa 10 (A) ASTRO-BLUEBONNET BOWL tat Birmingham, Ala. 34 Florida State 14 (H) 27 Texas Tech 24* 24 Penn State 30 (H) *Night game 1070 17 Auburn 3 (H) Tom Osborne 59 Colorado 0 (H) 1977 (10-2-0) 49 Kansas State 3 (A) Tom Osborne 35 Utah State 14 (H) Missouri 0 (A) 6. (9-3-0) 24 Iowa 21 (A) 31 Kansas 15 (H) 10 Washington State 19 (H) 42 Penn State 17 (H) 54 Oklahoma State 7 (A) Alabama 24 (H) 31 57 New Mexico State 9 (H) 31 Iowa State 7 (H) 31 Baylor 10 (H) 42 Kansas (1) 37 Oklahoma 14 (A) 31 Indiana 13 (H) 36 Oklahoma State 0 (A) 26 Kansas State 9 (A) 38 Colorado 10 (H) ORANGE BOWL 21 Iowa State 24 (H) 23 Missouri 20 (A) 15 Clemson 22* 33 Colorado 15 (H) 21 Kansas State 12 (A) *Night game 31 Oklahoma State 14 (A) 34 Iowa State 3 (H) 21 Missouri 10 (A) 1982 14 Oklahoma 17 (A) 52 Kansas 7 (H) Tom Osborne 7. Oklahoma 38 (A) (12-1-0) COTTON BOWL 14 Houston 17 42 Iowa 7 (H) LIBERTY BOWL New Mexico State 0 (11) BB 21 North Carolina 17* 24 Penn State 27 (A) 1980 *Night game 41 Auburn 7 (A) Tom Osborne 40 Colorado 14 (A) (10-2-0) 42 Kansas State 13 (H) 1978 55 Ulah 9 (H) Tom Osborne 57 Iowa 0 (H) 23 Missouri 19 (H) 52 Kansas 0 (A) (9-3-0) 21 Penn State 7 (A) Oklahoma State 10 (H) 3 Alabama 20† 14 Florida State 18 (H) 48 36 48 Iowa State 10 (A) California 26 (H) 54 Kansas 0 (A) Hawaii 10 (H) 56 48 Oklahoma State 7 (H) 28 Oklahoma 24 (H) 45 Colorado 7 (A) 37 Hawaii 16 (A)* 69 Indiana 17 (A) 23 Iowa State 0 (A) 38 Missouri 16 (H) 48 Kansas State 14 (H) Kansas State 8 (11) ORANGE BOWL 21 Louisiana State 20* 35 Iowa State 0 (A) 52 Colorado 14 (A)

HAMPTON, PASKACH HEAD LINCOLN, OMAHA PHOTO CREWS

All Nebraska football games, home and away, are covered pictorially by the Lincoln Sunday Journal and Star and the Omaha World-Hearld.

17 Oklahoma 21 (H)

*Night game.

Randy Hampton heads the Lincoln crew that includes Web Ray, Harald Dreimanis, Humberto Ramirez, Gail Folda and Ted Kirk.

The Omaha World-Herald crew, headed by Bob Paskach, includes Richard Janda, Ed Rath. Rudy Smith, Jim Burnett, Phil Johnson and John J. Gaps III.

NU PHOTO CREW

22 Oklahoma State 14 (11)

Jim Dunlap is head of the University of Nebraska Photo Productions and the game crew that includes moviemen Floyd Sorley—father of former NU quarterback Tom Sorley—and Joe Hamlin, and still photographers Richard Voges and Tom Slocum. NU Photo Phone: 402-472-2666.

NEBRASKA LETTERMEN, 1892-1982

NOTE: The following list is as complete and accurate as we have been able to make it. Corrections and additions will and can be made if documentation is provided. In each entry, the year is listed for each letter won. For example in the listing for Willard Burnham, the years are 1924-26, meaning Burnham lettered in 1924 and 1926, but not in 1925. Letterman lists are not available for the 1890, 1891 and 1895 seasons.

- A -

Abbott, E. L., 1913-14-15 Abel, George, 1939-40-41 Ackerman, Robert, 1947 Adam, Jerry, 1930-31 Adams, Dale, 1947 Adams, Joe, 1979-80 Adduci, Nick, 1949-50-53 Adkins, John, 1970-71 Allen, E. D., 1912 Alfson, Warren, 1938-39-40 Allers, LaVerne, 1964-65-66 Alvarez, Barry, 1965-66-67 Alward, Tom, 1972-73-74 Amen, Paul, 1935-36-37 Anderson, A. M., 1892 Anderson, A. N., 1911 Anderson, Dan, 1972-73 Anderson, Frosty, 1971-72-73 Anderson, Jim, 1969-70-71 Anderson, Rene, 1976-77 Andreson, William, 1936-37-38 Andrews, George, 1976-77-78 Andrews, Harris, 1936-37 Anthony, Monte, 1974-75-76-77 Armstrong, Joe, 1966-67-68 Ashburn, Clifford, 1926-27-28 Ashburn, Jack, 1938-39 Ashman, Carl, 1967-68-69 Athey, Marvin, 1941-42 Austin, Al. 1971-72-73 Avolio, Frank, 1967-68

- B -

Bachman, Forrest, 1942 Baffico, James, 1962 Bahe, Ritch, 1972-73-74 Baker, Kim, 1979-80 Balis, Arthur, 1913-14-15 Ball, Arthur, 1936 Barnes, Walter, 1963-64-65 Barnett, Bill, 1977-78-79 Barkley, I. A., 1892 Barta, F. A., 1904 Barwick, L. H., 1904 Bassett, Henry H., 1920-22-23 Bates, Phil, 1980-81 Bauer, Arthur, 1945-49-50 Bauer, Henry, 1931-34-35 Beck, C. G., 1913 Beck, Victor, 1926 Becker, Harold, 1947 Behm, Forrest, 1938-39-40 Behning, Mark, 1982 Belka, Jim. 1974 Bell, J. H., 1899-1901-02-03 Bell, John, 1972-73 Beltzer, O. A., 1907-08-09 Bender, J. R., 1900-01-02-03-04 Benedict, B. W., 1896 Benedict, M. A., 1902-03-04-05 Benedict, R. E., 1897-98-99 Benson, Robert, 1934-35 Bentley, O., 1908-09 Beran, Mike, 1970-71-72 Berguin, Robert, 1954-55-56 Berkey, Duane I., 1944 Berns, Richard, 1976-77-78 Berquist, Joy, 1921-22-23 Berquist, William, 1944 Bess, Donnie, 1980 Best. Bob. 1966-67-68 Betz, Bill, 1944 Birkner, Hugo, 1908 Bishop, Clair, 1931-32-33 Bishop, Keith, 1976 Blahak, Joe, 1970-71-72 Bloodgood, Elbert L., 1923-24 Bloom, Don, 1949-50 Bloom, Jeff, 1977-78-79 Blue, Wayne, 1940-41 Bohanon, Bill, 1958 Bokenkroger, Wm., 1930 Boll, Don. 1950-51-52 Bomberger, Bill, 1967 Bond, John, 1958-59 Bonness, Rik, 1973-74-75 Bordogna, John, 1951-52-53 Bordy, Phil, 1941 Borg, C. T., 1902-03-04-05 Borg, Randy, 1971-72-73 Boswell, Hubert, 1931-32-33 Bradley, Dale, 1940-41-42 Bradt, F. H., 1894 Braley, Jack, 1954-55

Branch, Jim, 1970-71-72 Brandl, Matt, 1981 Brasee, Carl, 1950-51-52 Bredee, Roger, 1957-59 Brew, F., 1900-01 Brew, R., 1899 Brichacek, Gary, 1964-65-66 Brichacek, Mel. 1966-67-68 Britt, Ted. 1953 Broadstone, Marion, 1928-29-30 Brock, Charles, 1936-37-38 Brock, Dan, 1974-75-76 Bronson, Willard, 1926-27 Brown, Dan, 1952-54 Brown, James, 1964-65 Brown, Jerry, 1955-56-57 Brown, John, 1925-26-27 Brown, Kenny, 1975-77-78-79 Brown, Lewis H., 1930-31 Brown, Robert, 1961-62-63 Brown, Todd. 1979-80-81-82 Brownson, Van. 1969-70-71 Bruce, Mike, 1980 Brungardt, Tim, 1981-82 Brunk, Kenny, 1965-66 Bryant, Bill, 1978 Bryant, Charles, 1953-54 Bryant, Jack, 1944 Bryant, William. 1941-42 Buchanan, Eric, 1982 Buchanan, Wm., 1945 Buckler, George, 1967 Buckley, Winton, 1944 Buda, Joe, 1968-69 Bunker, Willard, 1940-45-46 Burke, Dave, 1982 Burnham, Willard, 1924-26 Burns, D. C., 1905 Burns, Ed. 1977 Burrow, Jim, 1974-75 Burruss, Robert, 1938-39-40 Burt, F. L., 1896 Busch, Tracy, 1949 Bushee, Charles, 1928 Butherus, LeRoy, 1954-55 Butterfield, Dave, 1974-75-76 Byler, Joe, 1941-42

- (;

Cabell, Jake, 1976
Caley, J. L., 1914-15-16
Callahan Richard, 1961-62-63
Callihan, William, 1936-37-38
Cameron, J. P., 1894-96
Cameron, R. F., 1913-14-16
Campbell, Clare, 1931-32
Campbell, Grant, 1981-82
Cardwell, Lloyd, 1934-35-36

Carlson, Dennis, 1964-65 Carlson, Dwain, 1960-61-62 Carlstrom, Tom, 1980-81 Carpenter, Jeff. 1975-76-77 Carroll, Jack, 1950 Carstens, Jim, 1970-71 Carstens, Kaye, 1964-65-66 Carver, (no first name), 1899 Casey, Larry, 1965 Cederdahl, James, 1951-52 Chaloupka, Wm., 1907-08 Chamberlin, Guy B., 1914-15 Chamley, Charles, 1952 Chandler, C. D., 1891-92 Channer, W. F., 1909-10-11 Church, R. D., 1892 Churchich, Robert, 1964-65-66 Cifra, George, 1951-52-55-57 Clare, Patrick, 1960-61 Claridge, Dennis, 1961-62-63 Clark, Bret, 1982 Clark, David, 1978-79-80 Clark, Kelvin, 1976-77-78 Clark, Ron. 1949-50-54 Clark, Victor, 1942 Clay, Bernie, 1960 Cobb. Archie, 1960 Coccia, Tom, 1975 Cochrane, Alex Jr., 1946-47-48 Cole, Lawrence, 1978-79 Coleman, Langston, 1964-65-66 Coleman, Richard, 1965-66 Colerick, Lyle, 1944 Collins, Melvin, 1923-24 Collins, S. M., 1907-08-10 Collopy, Frank Jr., 1944-46-47-48 Comstock, Don, 1954 Comstock, William, 1960-61-62 Connor, Ted. 1952-53 Cook, Clarence, 1956-57 Cook, Hugh, 1896-1900 Cook, John, 1915-16-17 Cooke, H. J., 1906-07-08 Cooley, Lawrence, 1976-77-78 Cooper, Darrell, 1959-60 Cooper, Robert, 1941-42 Copple, Leland, 1933 Corey, H. H., 1914-15-16 Cortelyou, S. V., 1900-01-02 Costanzo, Rich, 1974-75 Costello, Robert, 1945-47-48 Cotton, Barney, 1976-77-78 Cotton, C. E., 1902-03-04-05 Cowgill, H. G., 1896-97-98 Cox, Woody, 1970-71 Coyle, Mike, 1973-74-75 Craig, Curtis, 1975-76-77 Craig, H. W., 1904-06

Craig, Roger, 1980-81-82 Crandall, H. E., 1899-1901 Crandall, L., 1900 Crenshaw, Marvin, 1972-73-74 Cuff, E. W., 1901 Curtis, Clayton, 1950-51-52 Czap, Richard, 1964-65-66

- D -

Dailey, Frank, 1925-26 Dale, Ben. 1916 Dale, Cliff, 1951 Dale, Fred, 1919-20 Damkroger, Maury, 1971-72-73 Damkroger, Ralph, 1947-48-49 Damkroger, Steve, 1979-80-81-82 Dana, H. R., 1919-20 Dasenbrock, J. D., 1900 Daum, Mark, 1982 Davies, Steve, 1978-79-80 Davis, Dick, 1966-67-68 Davis, Tom. 1975-76-77 Davis, Tony, 1973-74-75 Day, W. L., 1917-19-20 DeBus, Warren, 1931-32-33 DeBus, Wm. Howard, 1941-42 Decker, John, 1968-69-70 Decker, Robert, 1951 Dedrick, Jack, 1944 DeFruiter, Robert, 1939 DeLamatre, H. C., 1914 Delaney, Dan, 1966-68 DeLoach, Trev. 1979-80 Denslow, C., 1905-06 Dermann, Kenneth, 1944 Dern, George H., 1893-94 Dervin, John, 1962-63-64 Deviney, Robert, 1941-46 Dewitz, Herbert A., 1921-22-23 Dewitz, Rufus, 1922-23 DiBiase, Michael, 1946-48-49 Didur, Dale, 1971 Dillard, Bennie, 1960 Dixon, Gary, 1971-72 Doak, Mark, 1972-73-74 Dobson, Adna, 1937-38-39 Dobson, Paul, 1916-17-18-19 Dodd, Jack, 1935-37-38 Doepke, Charles, 1963-64 Dohrmann, Elmer, 1935-36-37 Donnell, Dodie, 1975-76-77 Donovan, Larry, 1960-62 Douglas, Ronald, 1934-35-36 Dover, Willard D., 1925 Doyle, L. R., 1914-15-16 Doyle, Theodore, 1935-36-37 Drain, D. O., 1906 Drain, R. A., 1898-99-1900-07 Drakulich, Ron, 1968-69 Drath, Walter, 1928

Drum, Duncan, 1963-64-65 Duda, Charles, 1941-42 Duda, Fred. 1963-64-65 Duda. Rich. 1972-73-74 Dufresne. Mark, 1976-77 Dumler, Doug, 1970-71-72 Dungan, W. G., 1894-96 Dunning, Bruce, 1977-78 Durkee, Bert, 1930-31 DuTeau, Alfred, 1917 Dutton, John, 1971-72-73 Dvorsak, Tony, 1969 Dyer, Dallas, 1959-60-61

- E -

Eager, E. O., 1903-04-05 Eager, Earl, 1943 Edeal, Russell, 1958 Edwards, John, 1954-55 Eger, Mike, 1958-62 Eichelberger, Percy, 1974-75-76 Eisenhart, Kerwin, 1942 Eldridge, Ralph, 1934-35 Elliott, E. B., 1909-10-11 Elliott, Rav. 1898 Ellis, John C., 1935-36 Ellyson, Garold, 1943 Elwell, J. A., 1913 Ely, Lawrence, 1930-31-32 Emanuel, Dennis, 1951-58 Engebritson, Monte, 1981-82 England, Gary, 1979-80 Englehart, Wm., 1902 Englert, Gordon, 1956 English, Lowell, 1935-36-37 Eno, Gordon, 1930 Erway, Don, 1954-55 Erwin, C. W., 1898 Evans, Brent, 1980-81-82 Eveland, Al, 1974-75-76 Everett, Earl, 1974-76 Ewing, H. W., 1907-08-09

- F -

Fahrnbruch, Theodore, 1932
Faiman, John, 1960-62
Fair, R. H., 1894
Farley, George, 1927-28-29
Felici, Tony, 1980-81-82
Ferguson, Gerald, 1948-49-50
Ferragamo, Vince, 1975-76
Fiala, Adrian, 1967-68-69
Fink, Alex, 1945
Finn, Jeff, 1978-79-80
Fischer, Al, 1960
Fischer, Cletus, 1945-46-47-48
Fischer, Kenneth, 1948-49
Fischer, Pat, 1958-59-60

Continued on next page

Fischer, Pat. 1972-73 Fischer, Rex, 1955 Fischer, Richard, 1936 Fischer, Richard, 1962 Fischer, Tim, 1976-77-78 Fisher, Morris, 1928-29 Fleming, Jack, 1955-56 Fletcher, Howard, 1948 Flippin, G. A., 1892-93-94 Flock, William Dean, 1958 Florell, Randy, 1980 Follmer, E. A., 1902 Follmer, H. R., 1898 Fouts, K. C., 1914 Frahm, Harold, 1928-29-30 Francis, Sam. 1934-35-36 Francis, Vike, 1939-40 Frank, Ernest, 1910-11-12 Frank, H. A., 1894 Frank, O. A., 1909-10-11 Franklin, Andra, 1977-78-79-80 Franks, Perry, 1936 Freitag, Albert, 1912 Fricke, Donald, 1958-59-60 Frost, Larry, 1967-68-69 Frum, S. T., 1907-08 Fryar, Irving, 1981-82 Fultz, Mike, 1974-75-76

- G -

Gacusana, Jose, 1958-59 Gade, Gail, 1946 Gallaway, Wm., 1928 Galter, Morris, 1943 Garcia, Randy, 1976-77 Gardner, L., 1915-16 Garrett, H. L., 1896 Garrett, H. M., 1898 Garson, Glen, 1971-72 Gartner, Ludwig, 1931 Gary, Russell, 1978-79-80 Gast, Reg. 1976-77 Gatziolis, Jim, 1967 Gdowski, Tom, 1980-81-82 Geddes, Ken. 1967-68-69 Gemar, Scott, 1980 George, Leo, 1956 Gibson, J. P., 1911 Gilbert, James, 1929-31 Gilbert, M. E., 1898 Giles, William, 1951-54 Gill, Turner, 1981-82 Gillaspie, Tom. 1945 Gillespie, Dave, 1974-75-76 Gissler, Bertyl, 1943 Gissler, Dean, 1973-74-75 Glantz, Don, 1953-54 Glathar, Kurt, 1981-82

Glenn, Steve, 1977-78 Glover, Rich, 1970-71-72 Godfrey, James, 1948 Goeglein, Richard, 1948-49-50 Goeller, Dave, 1972-73 Goetowski, Paul, 1938 Gohde, George, 1953 Golan, Fred, 1947-48 Goldstein, Robert, 1943 Goll. Dick. 1950-51 Goodspeed, Mark, 1979 Gordon, A. E., 1899 Goth, Harvey, 1952 Grace, Mike, 1964-65 Gradoville, Edward, 1944-45 Graeber, Ken. 1982 Graves, E. V., 1903 Green, Mike, 1968-69 Greenberg, Elmer, 1928-29-30 Greenlaw, William, 1955-56 Gregory, Ben, 1965-66-67 Grenfell, Bob, 1969-70 Griesse, Ronald, 1963-64 Grimm, Lloyd, 1937-38 Grimminger, Harry, 1982 Gross, L. 1914 Grow, Lloyd, 1926-27 Grubaugh, Alvin, 1942 Grubaugh, Marvin, 1942 Gutzman, Dennis, 1968

- H -

Hager, Tim. 1978-79 Halbersleben, Paul, 1915 Hall, Gordon, 1946 Halligan, Victor, 1912-13-14 Halstead, M. L., 1897 Haman, Gene, 1957 Hammang, J. C., 1894 Handshy, Wayne, 1950-51 Haney, George, 1959-60-61 Hansen, Albert, 1896-97-98 Hansen, Ed. 1967-68 Hansen, Jeff, 1975-76-77-78 Harman, D. J., 1910-11-12 Harper, Tom, 1950 Harper, Willie, 1970-71-72 Harris, Neil, 1982 Harris, Sylvester, 1955 Harshman, George, 1955-56-58 Harte, L. H., 1907-08-09 Hartley, Harold S., 1920-21-22 Hartman, Cecil L., 1921-22-23 Harvey, J. B., 1907-08 Harvey, Phil, 1970-71 Harvey, Ted. 1975-76-77 Hascall, V. C., 1909 Haug, William, 1963-64-65

Hauge, Bruce, 1970-71 Havekost, John, 1978-79 Hawkins, Earl, 1941 Hawkins, Fred, 1948-49 Hawkins, James, 1967-68 Hawkins, William, 1955-56-57 Hayes, Bob, 1975 Hayward, W. H., 1894-97 Hazard, Frank, 1943 Hazen, lack, 1941-42-46-48 Hegener, Stan, 1972-73-74 Heiser, Tom. 1974-75 Heldt, James, 1934-35 Heller, Tom, 1968 Hendrickson, E. G., 1923 Henry, Stanley, 1919 Herndon, Clarence, 1939-40-41 Herrmann, Doug, 1981-82 Herrmann, William, 1936-38-39 Hewitt, Don. 1954-55 Heydorff, Mark, 1973-74 Higgs, Gary, 1974-75-76 Hilding, Marlin, 1956 Hill, Dan, 1982 Hill, Jeff, 1972-73 Hill, Robert, 1965-66 Hineline, Curt. 1979-80-81 Hipp, I. M., 1977-78-79 Hisey, A. S., 1897 Hoffmann, Hugo, 1937 Hohn, Robert, 1963-64 Hoins, Steve, 1974-75-76 Hokuf, Stephen, 1929-30-32 Holbrook, Tim, 1981-82 Hollins, Kenneth, 1943-44 Holloran, William, 1954 Hollstein, Gary, 1970-71 Holm, Elmer, 1926-27-28 Holmbeck, Harold, 1931-34-35 Holmes, Daryl, 1980 Hopewell, I. O., 1893 Hopp, Cliff, 1951 Hopp. Harry, 1938-39-40 Hopp, Wallace, 1942 Horn, Rod, 1977-78-79 Hornbacher, Bill, 1968-69 Hornberger, E. Z., 1910-11 Hornby, James, 1945 House, Gordon, 1921-22 Howard, Warren, 1912-13-14 Howarth, Harry H., 1918-19-20 Howell, Edward E., 1926-27-28 Howell, John, 1935-36-37 Howerter, Stuart, 1956-57 Hoy, G. D., 1920-21-22 Hov. Rex. 1947-49-50 Hoyt, C. E., 1918 Hubka, Elmer, 1932-33 Hubka, Ernest, 1917-18-19-20 Hubka, L. J., 1923-24

Hubka, Ladas, 1934-35 Huge, James, 1960-61-62 Hughes, Jeff, 1970-71 Hulbert, Corwin, 1930-31-32 Humm, Dave, 1972-73-74 Humphrey, Lawrence, 1976 Hunter, F. M., 1899-1902-03-04 Hurley, Dan, 1979-80-81 Husmann, Ed, 1950-51-52 Hutcherson, James, 1936 Hutchison, Harold, 1923-24-25 Hutton, Richard, 1946-47-48 Hyde, F. D., 1892 Hyland, John, 1970-71-72

- I -

Ingles, Guy, 1968-69-70 Iodence, Brian, 1981 Iverson, William, 1938

- J

Jacobson, Larry, 1969-70-71 Jacupke, Gerald, 1943-46-47 Jamail, Doug, 1970-71 James, Theodore, 1926-27-28 Janik, Leonard, 1965-66-67 Janssen, Bill, 1969-71-72 Jarmon, Sherwin, 1968-69 Jeffries, Ralph, 1928-29 Jenkins, Brad, 1974-75 Jeter, Tony, 1963-64-65 Jobes, Raymond, 1918-19 Johnson, Ardell, 1972-73-74 Johnson, Brad, 1980-81-82 Johnson, Carl, 1970-71 Johnson, Craig, 1978-79-80 Johnson, Doug, 1970 Johnson, F. W., 1907-08-09 Johnson, Harry, 1954-55 Johnson, John, 1944 Johnson, Monte, 1970-71-72 Johnson, Roger, 1945 Johnson, Rudy, 1961-62-63 Johnson, W. M., 1900-04-05 Johnson, William, 1963-64-65 Johnston, Harry, 1943 Johnston, J. H., 1892-93 Jones, A. B., 1892-94 Jones, Chuck, 1974-75 Jones, Glenn, 1933 Jones, Harry, 1896 Jones, Robert, 1960-61-63 Jorgensen, Greg, 1975-76-77 lov. Robert, 1931-32 Justice, Charles, 1929-30-31 Justice, Glenn, 1933-34

- K -

Kahler, Robert, 1938-39-40 Kahler, Royal, 1938-39-40 Kampe, Lester, D., 1955-56-57 Kane, John, 1975 Kathol, Gerald, 1940-41-42 Keeler, Mike, 1981 Kellar, C. E., 1896 Kellogg, Sam, 1917-19 Kelly, Howard, 1940-41 Kennedy, Max, 1951 Kennedy, Michael, 1963-64-65 Keriakedes, John, 1933 Kiffin, Monte, 1961-62-63 Kilbourne, Bruce, 1931-32-33 Kimball, Scott, 1982 Kimmel, Miles, 1966-68 Kingsbury, R. D., 1898-99-1901 Kinnaman, William, 1945 Kinney, Jeff, 1969-70-71 Kinsel, John, 1972 Kipper, Paul R., 1945 Kirby, John, 1961-62-63 Kirkland, Ron, 1964-65-66 Kitzelman, Max, 1952-53-56 Kleiber, Dick, 1957 Klein, Arthur, 1955-56-57 Klemke, G. D., 1922 Klum, Arlo, 1938 Knight, Charles, 1944 Knight, George, 1938-39-40 Knox, Mike, 1981-82 Kobza, Dan, 1967-68 Koehler, J. P., 1899-1900-01 Koenig, Robert, 1944 Koinzan, John, 1963-64 Kops, Lyle, 1943-44 Korinek, Dennis, 1952-53-54 Kosch, Bill, 1969-70-71 Kosier, Richard, 1958-59-60 Kositzky, E. P., 1915-16-17 Koster, George, 1929-30-31 Kotera, Jim, 1978-79-80 Kramer, Larry, 1962-63-64 Kramer, Thomas, 1959 Kreizinger, Everett, 1930-31 Krejci, Jeff, 1979-80-81 Krenk, Mitch, 1981-82 Kriemelmeyer, Walter P., 1917 Kripal, Tom, 1954 Kroger, E. G., 1907-08 Kroger, Roscoe, 1930 Kudrna, Roger, 1965-67 Kuehl, Alan, 1965-66-67 Kunz, Lee. 1976-77-78 Kwapick, Jeff, 1980-81-82 Kyros, George, 1972-73-74

- L -

Lackovic, Tim. 1974 LaNoue, Gerald, 1933-35. Lanphere, Edward E., 1918 Larsen, Pat. 1980-81-82 Larson, Al. 1967-68-69 Lawson, Vinton, 1925-26-27 Layton, Marvin H., 1921 Lee, Evard G., 1925-26-27 Lee, Jeff, 1977 Lee. John, 1973-74-75 Lee, Michael, 1956-57 Lee, Oudious, 1977-78-79 Lehigh, Pat, 1976 Leik, Francis, 1946 Leonardi, Chad, 1973 LeRoy, Mark, 1978-79 Lesh. W. W., 1903 Lessman, Randy, 1974-75-76 Letcher, Paul, 1978-79 Lewandowski, Adolph, 1928-29 Lewellen, Verne, 1921-22-23 Lewis, Rodney, 1979-80-81 Liebman, M. N., 1898 Liegl, Dave, 1978-79-80 Liggett, Bob. 1968-69 Lindell, Don. 1926 Lindquist, Ric. 1979-80-81 Lindquist, Steve, 1975-76-77-78 Lindstrom, Dan, 1978-79-80 Lingenfelter, Bob. 1974-75-76 Linstroth, Tom. 1968 Lints, Bob, 1966 Lipps, Robert, 1946-47-48 List, Jerry, 1970-71-72 Little, E. M., 1906 Lock, Norman, 1943 Locke, Roland A., 1923-24-25 Lockett, Frank, 1977-78 Loehr, Andy, 1952-53 Lofgren, G. A., 1910-11 Loken, Rocke, 1977 Long, Andrew, 1930 Long, Rov. 1941-42-46 Longwell, Brent, 1971-72-73 Lonowski, Jack, 1981 Lord, H. S., 1892 Lorenz, Fred, 1944-45-46-47 Love, Preston, 1963-64 Lowe, Rex, 1969-70 Lucas, Leroy, 1926-27-28 Luck, Terry, 1974-75 Ludwick, Robert, 1939-40-41 Lundin (first name not listed), 1905 Luther, Walter, 1938-39-40 Lux, Dean, 1955 Lyall, Bob, 1956

- M -

Maasdam, Felber, 1929 Magor, O. E., 1909 Magsamen, Raymond, 1948-49 Malito, Chuck, 1974-75-76 Malone, Dan. 1970 Maloney, J. R., 1901 Mandelko, Mike, 1980-81-82 Mandery, Avard, 1924-25-26 Mandery, Roy J., 1924-26 Manley, Robert, 1930-31 Manstedt, Steve, 1971-72-73 Markus, Steve, 1977 Marrow, Wallace, 1926 Martig, Howard, 1941 Martin, Bob, 1973-74-75 Martin, Noel, 1959-60-62 Martz, Max, 1957-58-59 Mason, C. P., 1902-03-04 Mason, Dave, 1971-72 Mason, J. G., 1904-05 Mason, Nate, 1981-82 Masterson, Bernard, 1931-32-33 Mastin, Guy, 1912-13 Mathers, James, 1937 Mathis, Chris, 1930-31-32 Mathison, Bruce, 1981-82 Matters, T. H., 1906-07 Mauer, Mark, 1979-80-81 Maxe, Bill, 1949-50 McAllister, Eugene J., 1922-23 McBride, Clark, 1927-28-29 McCashland, Dick, 1956-57-58 McClelland, Mike, 1982 McCashland, Tom, 1970-71 McCloney, Maurice, 1978 McCloughan, Kent, 1962-63-64 McCord, M. Jim. 1965-66-67 McCrady, Tim. 1978-79-80 McDaniel, Richard, 1959-60-61 McDermott, Donald, 1962 McDole, Roland, 1958-59-60 McDonald, G. B., 1905-06 McDonald, Lester, 1934-35-36 McElroy, Mark, 1981 McFarland, Jim, 1968-69 McGhee, Donnie, 1968-69-70 McGill, Joe, 1950 McGinn, Bernard, 1963-64 McGinnis, Kenneth, 1935-36 McGlasson, Harold, 1919-21 McGlasson, Ross, 1921-22-23 McMahon, Harold, 1917-18 McMullen, Dan, 1926-27-28 McNulty, Joseph, 1963 McNulty, Lawrence, 1964 McNutt, Robert, 1942 McPherson, Forrest, 1930-31

McVay, Howard, 1956 McWhirter, Steve, 1979-80-81-82 McWilliams, James, 1946 McWilliams, Jon. 1953-54-55 Mead, Everett, 1933 Meade, Ron, 1959-60-61 Meagher, Harry, 1967 Means, Andy, 1978-79-80 Means, Arden, 1943-47-48-49 Meginnis, Harry, 1949 Mehring, Neal, 1934 Mehring, Robert, 1935-36-37 Meier, Franklin, 1932-33-34 Meier, Fred, 1939-40-41 Melford, W. C., 1896-97-98 Merrell, Jeff, 1980-81-82 Metheny, Fred, 1941-42-46 Meylan, Wayne, 1965-66-67 Michka, Ron, 1961-62-63 Mickel, O. H., 1902 Mielenz, Frank, 1925-26 Miller, A. H., 1907 Miller, Dan, 1975 Miller, Jack, 1931-32-33 Miller, Junior, 1977-78-79 Miller, Salo, 1945 Miller, William, 1943 Mills, George, 1973-75 Mills, L., 1904 Mills, Robert, 1936-37-38 Milne, James, 1933 Mink, George, 1952 Minnick, Jerry, 1951-52-53 Minor, Harry R., 1907-08-10 Molzen, Cecil, 1924-26 Monds, Wonder, 1973-74-75 Mongerson, Duane, 1957-58-59 Monsky, Hubert, 1939 Montgomery, R., 1900 Montgomery, R. D., 1897 Moomey, William, 1946-47 Moore, Gerald, 1945-46-48 Moore, James, 1959 Moore, Richard, 1955 Moore, Verne, 1920 Moran, Jeff, 1972-73-74 Moravec, Mark, 1980-81-82 Morell, Pat. 1970-71 Morgan, Clifford, 1928-29 Moritz, Brett. 1977 Morock, David, 1968-69-70 Morrison, Dennis, 1966-67 Morrison, Paul, 1929 Morrison, Paul, 1935 Morse, C. L., 1905 Moser, E. 1915-16 Mosher, B. G., 1892 Muehling, Brad, 1982 Mueller, Marvin 1965-66-67

Continued on next page

NEBRASKA LETTERMEN.

. Continued

Mueller, William, 1947-48-49-50 Mullen, Robert, 1948-49-50-51 Mulligan, Harold R., 1912 Munn, Glen B., 1928 Munn, Glenn, 1927 Munn. Monte, 1919-20 Munn, Wade, 1918-19-20 Munn, Wayne, 1917 Murphy, James, 1954-55-56 Murphy, Jerry, 1965 Murphy, Jim. 1981-82 Murtaugh, Jerry, 1968-69-70 Mushinskie, Larry, 1973-74-75 Muskin, Leonard, 1938-40 Myers, Douglas, 1923-24 Myers, James, 1946-47 Myers, Lynn, 1941

- N -

Nagle, Fran. 1949-50 Nappi, Frank, 1956 Narish, Louis, 1966 Naviaux, Larry, 1956-57-58 Neil, Eddie, 1980-81 Nelson, Bob, 1972-73-74 Nelson, Clarence, 1930-31 Nelson, Derrie, 1978-79-80 Nelson, Douglas, 1944 Nelson, T. R., 1905 Neprud, Vernon, 1938 Nesmith, Norris, 1931 Newman, Richard, 1918-19-20 Newton, Bob, 1969-70 Nielson, R., 1900 Nixon, Byron, 1921-22 Noble, Dave, 1921 22-23 Noonan, John, 1980 Norrie, Rod, 1972 Norris, Don. 1951 Norris, W. A., 1916 Novak, Ray, 1951-52-53 Novak, Tom, 1946-47-48-49 Nusz. C. V., 1892 Nyden, Ed. 1941-42-46-47

- 0 -

Oberlin, Bob. 1952-53-54 O'Brien, Gail, 1931-32-33 O'Connell, John, 1972 Oehlrich, Arnold, 1926-27 Ogden, Warren, 1923-24 O'Holleran, Mike, 1973 Ohrt, Tom, 1976-77-78 Olds, Bill, 1970-71-72 O'Leary, John, 1973-74-75 Oliver, Jim, 1952-53 Olson, Don, 1957-59 Orduna, Joe, 1967-68-70 Osberg, James, 1965-66 Osborne, Mike, 1972 Otopalik, Hugo, 1915-16-17 Oury, W. Harry, 1893-94

- P .

Pabis, Bob, 1970 Pace, E. O., 1891-92-93 Packard, L. R., 1895-96 Packer, Berne, 1930 Panneton, Rick, 1974-75 Pappas, Tom, 1966 Parsons, Rollin, 1933-34 Partington, Joe, 1942-46-47 Paschell, Willie, 1962-63-64 Pate, Tom, 1972-73-74 Patrick, Frank, 1967-68-69 Patterson, Glenn, 1967-68-69 Patton, Jerry, 1965-66-67 Patton, Robert, 1943 Paul, Marvin, 1929-30-31 Paulson, Jerry, 1951-52 Pavelka, Dennis, 1974 Paynich, George, 1950-51 Peaker, Harold, 1927-28-29 Pearse, A. S., 1896-97-99 Pearson, I. T. M., 1911-12 Penney, Tom, 1966-67-68 Penny, Thomas Lee, 1931-32-33 Pensick, Dan, 1977-78-79 Periard, Ed. 1968-69-70 Perrin, Dale, 1907 Perry, F. D., 1903 Pesek, Jack, 1946-47 Peters, Gus, 1935-36-37 Peterson, Carl I., 1921-22 Peterson, Jerry, 1954-56 Peterson, John, 1971 Peterson, Kelly, 1965-66 Petsch, Roy, 1938-39-40 Petz, Harold, 1931 Pfeiff, William, 1937 Pflum, Walter, 1932-33-34 Phelps, Thurston, 1936-37-38 Phillips, Ray, 1975-76 Pickens, Robert, 1966 Pillen, Clete, 1974-75-76 Pillen, Iim, 1976-77-78 Pillsbury, M. P., 1898-1901 Pillsbury, R., 1900 Pitts, John, 1970-71-72 Plock, Marvin, 1936-37-38 Poeschl, Randy, 1976-77-78 Poggemeyer, Ronald, 1965-66 Ponseigo, John, 1958-59 Porter, G. M., 1914 Porter, George, 1939 Porter, Morton, 1943

Porterfield, J. C., 1892 Pospisil, Frank, 1924-25 Post, Doran, 1955 Potadle, Paul, 1979 Potter, Herbert, 1911-12-14 Powell, Ralph, 1972-73 Powers, Warren, 1960-61-62 Praeuner, Wade, 1981-82 Presnell, Glenn, 1925-26-27 Preston, Fred, 1939-40-41 Preston, Glen A., 1921-22 Prochaska, George, 1950-51-52 Prochaska, Rav. 1938-39-40 Proctor, Philip, 1915 Prucka, Frank, 1928-29-30 Pruitt, Ron, 1973-74-76 Prusia, Dick, 1957 Pucelik, John, 1919-20-21 Pullen, Jeff, 1975-76-77 Purcell, Donald, 1959-60-61 Purdy, Leonard, 1911-12-13

- 0 -

Quinn, Jeff, 1978-79-80

- R -

Raish, Clarence, 1925-26-27 Ramey, Robert, 1936-37-39 Randels, Ray A., 1925-26-27 Raridon, Scott, 1981-82 Rasmussen, John, 1915 Rathbone, H., 1909-10 Ray, George, 1928-29 Raymond, I. P., 1900 Reasoner, Ira, 1898 Redding, Dave, 1973-74-75 Redwine, Jarvis, 1979-80 Reese, Carroll, 1933-34 Reese, H., 1915 Reese, Herbert, 1948-49-50 Reeves, Randy, 1967-68-69 Regier, Dick, 1949-50-51 Reichel, Henry, 1942 Reninger, Clyde, 1945 Revelle, Bob. 1972 Reynolds, Bob, 1950-51-52 Reynolds, H. Burch, 1918 Rhea, Hugh, 1929-30-31 Rhoda, Donald, 1955-56-57 Rhodes, John R., 1923-24-25 Rhodes, R. B., 1916-17 Rice, Dan, 1979 Rice, J. D., 1906 Richards, Raymond, 1927-28-29 Richardson, John, 1935-36-37 Richnafsky, Dennis, 1965-66-67 Rick, Randy, 1976-77 Riddell, Ted E., 1915-16-17 Ridder, Dave, 1981-82

Rimington, Dave, 1979-80-81-82 Ringer, I. D., 1899-1901-02-03 Ringer, L., 1900 Robbins, J. S., 1896 Robertson, C. H., 1903 Robertson, R. R., 1923 Robertson, Tyrone, 1960-61-62 Robinson, Magnus, 1945 Roby, John, 1931-32-33 Rodgers, Johnny, 1970-71-72 Rogers, Paul, 1968-69-70 Rogers, Terry, 1972-73-74 Rohn, Henry, 1939 Rohrig, Herman, 1938-39-40 Rolfsmeyer, William, 1945 Rolston, Dierks, 1952-54 Rood, Jed, 1961-62 Rooney, Patrick, 1943-46 Ross, C. T., 1913 Ross, Emmett H., 1918 Ross, Willie, 1961-62-63 Rowley, Claude, 1928-29-30 Rozier, Mike, 1981-82 Runty, Steve, 1972-73 Rupert, Dick, 1970-71 Russell, Fay H., 1928 Russell, R. C., 1919-21-22 Rutherford, R. B., 1913-14-15 Ruud, John, 1978-79 Ruud, Tom, 1972-73-74 Rvan, L., 1900

- S -

Saalfeld, Kelly, 1977-78-79 Sack, Duane, 1945 Sailors, Don. 1948 Salerno, Patrick, 1960-61 Salestrom, Darwin, 1947-48-49 Se'sbury, Randall, 1943 Samuel, Tony, 1975-76-77 Samuelson, Carl, 1946-47 Sandage, Gene, 1957 Sanger, Rich, 1971-72-73 Sapp, Guy, 1958 Sauer, George, 1931-32-33 Schabacker, William, 1951-52-53 Schellen, Mark, 1982 Schellenberg, E. H., 1917-18-19 Scherer, Bernard, 1933-34-35 Scherer, Leo V., 1920-21-22 Scherzinger, Victor, 1929 Schleich, Victor, 1940-41-42 Schleiger, Robert, 1946-49 Schleusener, Randy, 1978-79-80 Schlueter, Ulysses, 1932 Schmidt, Dan, 1974-75-76 Schmidt, F. A., 1905 Schmit, Bob, 1972-73

Continued on next page

NEBRASKA LETTERMEN . Continued

Schmitt, Harold, 1931 Schneider, Alec. 1945 Schneider, Gary, 1982 Schneider, Jeff, 1973 Schneider, Robert, 1943-48 Schneiss, Dan. 1968-69-70 Schoeppel, A. F., 1920-21-22 Schoettger, Scott, 1982 Scholz, Walter, 1924-25 Schroeder, Ken. 1951 Schwartzkopf, Ed. 1939-40-46 Schwartzkopf, Sam. 1937-38-39 Scoggan, Warren, 1931 Scott, Verl, 1950-51-52 Sculley, Mike, 1981 Searcev, L. G., 1980 Sears, Edgar, 1934 Sedlacek, John, 1945-46-47-48 Seeman, George, 1936-38-39 Secton, lim. 1974 Seibel, Kevin, 1979-80-81-82 Selko, John, 1976 Seltzer, M. R., 1914-16 Selzer, John, 1944 Senkbeil, Lynn, 1964-65-66 Shamblin, Dave, 1973-75-76 Shaner, George, O., 1925-26-27 Shaw, E. W., 1915-16-17 Shaw, L. I., 1917 Shedd, C. F., 1901-02 Shedd, George, 1896-97-1901 Sherlock, John, 1982 Shields, P. L., 1914-15 Shindo, Kenneth, 1937-38 Shirey, Fred, 1935-36-37 Shonka, S. V., 1909-10-11 Short, Richard, 1945 Shue, J. E., 1893-94 Siemer, Dale, 1959 Sigler, Ernie, 1967-68 Sim. Eugene, 1942 Simmons, Kenneth, 1941 Simmons, Ricky, 1980-82

Simon, Frank, 1949-50-51 Sims, Sammy, 1979-80-81

Sindt, Wayne, 1941

Sittler, Lyle, 1962-63-64 Skewes, Glenn, 1933-34

Skiles, C. M., 1892 Skog, Richard, 1945

Sloan, Clair, 1927-28-29

Sloan, William, 1945 Sloey, Bill, 1971-72

Smail, Bob, 1981

Smidt, Maynard, 1963-64 Smith, Bruce, 1963-64

Smith, Jeff, 1982 Smith, Kent, 1975

Smith, Paul, 1981

Smith, Robert, 1951-52-53-54 Smith, Tim, 1977-78-79 Solich, Frank, 1963-64-65 Sommers, James, 1951-52 Sorley, Tom. 1976-77-78 Spaeth, Ken. 1975-76-77 Spellman, Walt, 1949-50 Spooner, C. R., 1894 Sprague, Leon, 1925-26-27 Spratte, Todd, 1981 Staab, Carlyle, 1931-32 Stacev, Kurt, 1975 Starkebaum, John, 1972-73-74 Steels, Anthony, 1979-80-81 Steiner, Dan, 1978-79 Steinkuhler, Dean, 1981-82 Stephens, Robert M., 1925-26 Stephenson, Dana, 1967-68-69 Stevenson, Donald, 1962 Stevenson, John C., 1944 Steward, Keith, 1976 Stewart, Byron, 1976 Stiner, Alonzo, 1925-26 Stinnett, Roy, 1956-57 Stith, Carel, 1965-66 Story, Charles, 1945 Stranathan, Wayne, 1942 Strasburger, Scott, 1982 Strasheim, Don, 1950 Stringer, L. B., 1897-1901 Strohmyer, John, 1964-65 Stromath, Dave, 1980-81 Stuckey, Rob, 1982 Stuewe, Dennis, 1960-61-62 Sturmer, F. O., 1910

Sturzenegger, A. J., 1909 Sukup, Dean, 1978-79 Sundberg, Craig, 1982

Swanson, Caesar, 1911-12 Swanson, Clarence E., 1918-19-20-21

Swanson, Melvin, 1931 Swanson, Shane, 1982 Swartz, M. T., 1897 Sweeney, F. W., 1894

Tagge, Jerry, 1969-70-71 Talley, Chester, 1975 Tatman, Pete, 1964-65-66 Taucher, Robert, 1965-66-67 Taylor, James, 1946 Taylor, R. S., 1905 Taylor, William, 1954-55 Tegt. Robert, 1946 Temple, LeRoy B., 1908-09-10 Terrio, Bob, 1970-71 Teter, J. F., 1917 Thaver, Bill, 1952

Theisen, David, 1962-63 Theiss, Randy, 1980-81-82 Theissen, Gordon, 1978 Thomas, Anthony, 1982 Thomas, Bobby, 1974-75-76 Thomas, Douglas, 1956-57 Thomas, Tom, 1975 Thompson, Jim, 1982 Thompson, Marvin, 1941-42 Thompson, Richard, 1946-47 Thompson, Robert, 1913 Thompson, Russell, 1933-34 Thompson, Theos, 1940 Thomsen, Fred, 1920-22 Thomson, lames, 1946 Thorell, Dennis, 1965-66 Thornton, Bill, 1960-61-62 Thornton, Bob. 1972-73 Thornton, Willie, 1973-74 Thorpe, O. B., 1894-96-1902 Tinglehoff, Mick, 1959-60-61 Tobin, J. F., 1901-02-03 Todd, Billy, 1977-78 Tolly, Harry, 1957-58-59 Toman, Ray, 1934 Tomlinson, Larry, 1961-62-63 Toogood, Charles, 1947-48-49-50 Toogood, Gary, 1960-61-62 Topliff, Paul, 1967-68-69 Torczon, LaVerne, 1954-55-56 Towle, Max, 1912-13 Tranmer, Mark, 1982 Trant, Allen, 1943 Traynowicz, Mark, 1982 Tripplett, Richard, 1920-21 Tucker, Douglas, 1962-63-64 Tukey, H. A., 1897 Tuning, Bill, 1958 Turner, E. F., 1896-97-98

- U -

Unrath, James, 1966 Uptegrove, Ed, 1934

- V -

Vacanti, Sam, 1946 Vactor, Frank, 1969-70 Vactor, Ted, 1963-64-65 Valasek, Larry, 1975-76-77 Van Norman, Kris, 1980-81-82 VanderMeer, Ron, 1976 Varner, Rich, 1975 Vergith, Tom, 1980-82 Vering, Tom, 1977-78-79 vonGoetz, Herbert, 1941-42 Voss, Lloyd, 1961-62-63

- W -

Wachholtz, Larry, 1964-65-66

Waechter, Henry, 1980-81 Wagner, Bob, 1953-54 Waldemore, Stan, 1975-76-77 Wallace, (no first name listed), 1899 Walline, Dave, 1968-69-70 Walton, Darrell, 1976-77-78 Ward, Gene. 1959-61 Warner, Leon, G., 1910-11 Weber, Bill, 1981-82 Weber, Bruce, 1970-71 Weber, Wayne, 1965-66 Weinman, Bob, 1967 Weinmaster, Kerry, 1976-77-78-79 Weir, Ed. 1923-24-25 Weir, Joe. 1924-25-26 Weller, J. H., 1905-06-07 Weller, Raymond F., 1920-21-22 Wellman, Allen, 1958-60 Wenke, Adolph E., 1920-21-22 Wenstrand, R. T., 1905 Westbrook, Don. 1972-73-74 Westover, John, 1897-99-1901-02 Westover, R., 1900 Wheeler, Jerry, 1955-56-57 Whipple, O. G., 1893-94 White, Clay, 1958-59-60 White, Clyde, 1934 White, Daryl, 1971-72-73 White, Ernest, 1936 White, Freeman, 1963-64-65 White, Herbert, 1917 White, J. B., 1892 White, Roland, 1917 Whitehead, Ralph, 1940 Whitmore, Robert, 1926-27 Wied, Jerry, 1974-75 Wiegand, Delbert, 1947-48 Wieser, Steve, 1972-73-74 Wiggins, F. E., 1894-96-97 Wightman, Jim, 1975-76-77 Wilder, H. F., 1916-17-19 Wilkening, Doug, 1981-82 Wilkie, C. R., 1906 Wilkins, Frank E., 1942-46-47 Wilkins, Walter, 1943 Williams, Brent, 1978-79-80 Williams, C. E., 1897-98-99 Williams, Gale, 1967-68-69 Williams, Jamie, 1979-80-81-82 Williams, Jimmy, 1979-80-81 Williams, John, 1933-34-35 Williams, L., 1899 Williams, Toby, 1980-81-82 Wilson, H. S., 1902-03 Wilson, Harry, 1964-65-66 Wilson, W. W., 1893-94 Winey, Leo P., 1950-51 Wingender, Bill, 1950 Winter, Wally, 1968-69-70

Contined next page

NEBRASKA LETTERMEN Continued

Winters, Charlie, 1965-66 Witte, Willard, 1927-28-29 Wolcott, O., 1909 Wolfe, Bob, 1971-72-73 Woodard, Scott, 1978-79-81 Worel, L., 1900 Worley, Michael, 1965 Wortman, Keith, 1970-71 Wostoupal, Joseph, 1923-24-25 Wright, Charles, 1942 Wright, Floyd, 1919-20-21 Wurth, Tim, 1977-78-79 Wynn, Mike, 1967-68-69

- Y -

Yaralian, Zaven 1972-73 Yeager, Jerry, 1953 Yeisley, James, 1951-52 Yelkin, Vergil, 1933-34-36 Yont, A. E., 1893-94 Yont, J. G., 1892-93 Yost, Richard, 1949 Young, Farley, 1917-19-20 Young, Gene, 1962-63 Young, Larry, 1976-77 Young, Philip, 1948 Young, Robert, 1928-29-30

- Z -

Zabrocki, Dale, 1976 Zanetich, Nick, 1974 Zaruba, Carroll, 1957-58-59 Zentic, LeRoy, 1957-58-59 Ziegler, Mick, 1966-68 Zikmund, Allen, 1940-41-42 Zimmer, Ivan, 1965-67 Zuver, Merle, 1926-27-28





INDEX

Abbott, Glen. 115. Academic awards, 207, 208, All-Americans; academic, 206-207; Nebraska players, 202-205; strength, 208. All-conference Cornhuskers, 209-210. Arthur, Mike, 101. Assistant coaches, 90-99. Athletic directors, Nebraska, 105. Athletic staff roster, 1. Attendance records, 269-70. Band, Cornbusker Marching, 123. Banderas, Tom. 55. Basketball, ibc. Beek, Terry, 112. Behning, Mark, 22. Best all-time team, 8-9. Big Eight officials, 118. Big Eight standings, statistics, 1982, 165-67. Blakeman, Clete, 55. Bourn, Don. 22. Bowl game scores, Nebraska, 175. Bowl history, Nebraska, 176-97 Bowl records, Nebraska, 197, Bowl win strings, 199. Brungardt, Tim. 29. Bryant, Don, 111. Burke, Dave, 35. Captains, 1890-1982, 217, Casterline, Dan. 48. Chamberlin Trophy, 212. Chealey, Gene, 55. Chevrolet-NCAA Scholarships, 211 Clare, Pat, 116-17. Clark, Bret. 34. Clayton, McCathorn, 55. Coaches, Nebraska, 89-99, 283-84. Color section, 65-80. Colorado, Univ. of, 135 Conference champions, 272-73. Conference scoring leaders, 274. Cornhusker legend, 126. Daffer, Chad, 44. Darlingon, George, 91. Daum, Mark, 44. Davidson, Shannon, 55. Davis, June, 112. Dedication, 66. Defense sketches, 33-49, Demmel, Tom, 50. Depth chart, 52. Devaney, Bob, 104-109. Dohrmann, Elmer, 248. DuBose, Doug, 31. Elevator, Press, 2. Engebritson, Monte, 21. Epley, Boyd, 100. Fischer, Cletus, 92. Fisher, Todd, 46 Forch, Steve, 55. Fouraker, Gary, 114.

Frain, Todd, 21.

Freshman sketches, 55-58.

Fryar, Irving, 18, 246.

Future schedules, 12.

Fuenning, Sam. 116-17.

Game-by-game review, 1982 season, 145-57.

General information, ifc. Gill, Turner, 16-17. Graeber, Ken. 42. Greene, Ricky, 47, Grimminger, Harry, 23. Hagerman, Mark, 51. Harris, Neil, 36, Hawkins, Hendley, 55. Heibel, Micah, 56. Heisman Trophy, 200. Herrmann, Doug. 41. Hiemer, Brian, 21. Highest scores; combined, 271; NU vs. all opponents, 271; NU vs. Big 8, 248. Hill, Scott, 56. Hinky Dinky Trophy, 211. History and records, 249-308. History, Univ. of Nebraska, 124-25. Holloway, Tony, 46. Honors, 1982, 168-69. Huey, Gene, 93. Iowa State Univ., 137. Jackson, Novell, 56. Johnson, Walt. 115. Jones, Lee, 56. Kansas, Univ. of, 138. Kansas State Univ., 136. Keeler, Mike, 40. Kelley, John, 56. Kickers and punters, 49-51. Kimball, Scott, 27. Klein, Dale, 51. Knobel, Norma, 114. Knox, Mike, 45. LaRue, Duke, 116-17. Lettermen, All-time Nebraska list, 297-308 Lettermen lost, 54. Lettermen returning, 53. Letter-of-intent signees, 58. Lindstrom, Roger, 32. Livingston, Scott. 50. Locker room policy, 4. Lombardi Trophy, 201. Macias, Bill, 56. Mason, Nate, 28. Massengale, Martin A., 120. McBride, Charlie, 90. McCashland, Mike, 47. McCormick, John, 56-57. McCormick, Kevin, 25. McCov. Dan. 45. Media coverage: print, 232; radio, 311; television. 232. Medical staff, 116-17. Melton, John, 94. Memorial Stadium facts, 268, 269. Memorial Stadium records, 271. Miles, Paul. 30. Minnesota, Univ. of, 130. Missouri, Univ. of, 134. Morrow, Tom, 26. Muehling, Brad, 24. Munford, Marc, 57. Napodano, Joe, 49. Nebraska Football Hall of Fame, 218-25.

NFL draft, 226-29.

Nichols, John, 57 Nickolite, Jack, 116-17. Noonan, Danuy, 57. Novak Trophy, 212. Offense sketches, 13-32. O'Hanlon, Dr. lames, 122. Oklahoma, Univ. of, 139. Oklahoma State Univ., 133. Opponents, 1983, 127-39. Optimist Awards, 213. Orange Bowl, 1983, 173-75. Osborne, Tom, 4, 7, 81-87; best time to reach him. 4; biography, 82-83; bowl record, 84; capsule biography, 84; career record, 86; quotes, 7; record vs. all opponents, 87; record vs. conferences, 84. Outland Award, 201. Parker Stan, 23. Parking press, 4. Parsons, Kevin, 57. Pederson, Steve. 102. Penn State Univ., 128. Photo credits, 29. Photo crews, 296. Photo Day, 3. Pierce, Jack, 95. Pokorny, Brian, 46. Pool, Chuck, 113. Post-graduate scholarship winners, 207-208. Post-season all-stars, 214-16. Praguner, Wade, 48. Press box, 199. Press box credentials and services, 2 Press, radio, TV information, 2-4. Preview, 1983 season, 5-6. Pro football, Huskers in; 1982, 227; all-time, 229-32. Proffitt, Todd, 44. Pronunciation guide, 64. Publicity outlets, 312. Radio network, 311. Raridon, Scott. 25. Rathman, Tom, 29. Records, Nebraska; attendance, 269-70; bowl games, 197; broken, tied in 1982, 162; freshman, 267-68; individual, 250-54; longest runs, 259; Memorial Stadium, 271; passing, since 1950, 261-62; receiving, since 1950, 263-65; rushing, since 1950, 256-59; scoring, since 1950, 266; team, 255, 271; team offensive bests, since 1962, 259; won-lost, Memorial Stadium, 271; won-lost, NU coaches, 283; won-lost, season-by-season, 281-83; won-lost vs. all opponents, 285. Regents, Board of, 119. Retired jerseys, 242. Ridder, Dave, 40. Rivalries, college football's top 10, 262. Roskens, Dr. Ronald W., 121. Ross, Jim, 110. Rosters, alphabetical, 59-61; freshman signees, 58; numerical, 62-64. Roth, Tom. 25. Rozier, Mike, 14-15; 246-47. Schedules; basketball, ibc; freshman, ifc:

Schellen, Mark, 20.

Schneider, Paul. 66.

Schwartzkopf, Ed. in Rose Bowl, 58. Scores, 1982, ifc. Scores, freshman, 1956-82, 289, Scores, varsity, 1890-1982, 290-96. Secretaries, football, 102. Secretaries, sports Information, 113. Seniors, 1982, 233-45. Series histories: Big 8, 140-42; non-conference 143, 286-88. Shead, Ken. 42. Shepard, Bill, 115. Sheppard, Von. 57. Sherlock, John, 22. Sideline control policy, 3. Siebler, Bryan, 47. Simmons, Ricky, 26. Simmons, Robert, track standout, 172, Simons, Tom. 113. Skow, Jim, 42. Smith, Brad, 43. Smith, Jeff, 30. Smith, Rodney, 57. Solich, Frank, 96. Spachman, Chris, 43. Sportswriters covering Nebraska, 232. Statistics; freshman, 1982, 170-72; game-by-game. 1982, 163-64; Nebraska, 1982, 158-61; Nebraska in Big 8 and NCAA, 1982, 165-67. Steinkuhler, Dean, 19. Strasburger, Scott, 37. Stuckey, Rob. 38. Student manager, 115. Sullivan, George, 116-17 Sundberg, Craig, 28. Swanson, Shane, 31, Syracuse Univ., 132. Taylor, Jeff, 58. Televised games, 1953-83, 198-99. Television coverage, 232. Tenopir, Milt. 97. Thayer, Dan. 49. Thomas, Anthony, 23: Thomas, Stephen, 58. Thompson, Jim. 32. Thornton, Bob, 98. Tranmer, Mike, 41. Travel plans, 88. Traynowicz, Mark, 24. Tucker, Scott, 43. Twenty-one-year performances, 10-11. UCLA, 131. University adminstration, 1. Wagner, Helen Ruth, 141. Walsh, Ursula, 103. Weber, Bill, 39, 247. Weber, Jerry, 116-17. Weightlifter-of-year, 208. Weir, Ed. 144. Will-call, elevator location, 2. Wingard, Dan, 49. Winningest active coaches, 85. Wire-service rankings, 275-80. Wyoming, Univ. of, 129. opponents composite, bc; future, 12; varsity, ifc. Yates, Rod. 27. Young, Dan. 99.

Schoettger, Scott, 27.

Nebraska Football Radio Network Features Bremser



BREMSER

PAVELKA

AYNE

The University of Nebraska football and basketball games will be broadcast via an exclusive radio network, starting with the 1983 football season.

Flagship station on the Husker Network is KFAB of Omaha and some 28 Nebraska stations, as well as stations in Iowa, South Dakota, California, Texas, Arizona, Colorado and possibly several other states will carry Nebraska games.

KFAB won the exclusive five-year contract and the football play-by-play announcer will be Nebraska's "Mr. Football," Lyell Bremser, who has been de-

scribing Husker football action for 45 years.

Also on the Nebraska Network air team will be Kent Pavelka—who will do the basketball play-by-play—and Jack Payne, both veteran sportscasters on the Husker scene. In addition, Nebraska Coach Tom Osborne and Athletic Director Bob Devaney, as well as assistant coaches and staff members, will be heard on special pre-game and post-game shows carried on the network.

Members of the Nebraska Network, in addition to KFAB, are:

NERRASKA STATIONS

ALLIANCE, NE KCOW LINCOLN, NE KFO AINSWORTH, NE KBRB McCOOK, NE KZN	1C
	'N
AURORA, NE KIAE-FM NORFOLK, NE KNE	
BROKEN BOW, NE KCNI NORTH PLATTE, NE KOI	Y
CHADRON, NE KCSR OGALLALA, NE KMCX-F	M
COLUMBUS, NE KTTT O'NEILL, NE KBF	X.
COZAD, NE	.V
GRAND ISLAND NE KRGI SCOTTSBLUFF, NE KOI	T
GORDON, NE	RD.
HASTINGS, NE KHAS SIDNEY, NE KS	ID
HOLDREGE, NEKUVR SUPERIOR, NEKRI	FS
KEARNEY, NEKGFW VALENTINE, NEKVS	H
KIMBALL, NEKIMB WAYNE, NEKTC	H
LEXINGTON, NE KRVN YORK, NEKAV	

OTHER STATIONS

ZA KNRY SD KTOQ A KMNS
KWYR

KEY PUBLICITY OUTLETS

NEWSPAPER & WIRE SERVICES		Telephone
*#Michael Kelly, World-Herald, 14th & Dod	ge, Omaha 68102	402/444-1000
	au, P.O. Box 80966, Lincoln 68501	
#Steve Sinclair, World-Herald, 14th & Dod	ge, Omaha 68102	402/444-1000
#Wally Provost, World-Herald, 14th & Dod	ge, Omaha 68102	402/444-1000
#Larry Porter, World-Herald, Lincoln Bure	au, P.O. Box 80866, Lincoln 68501	402/476-3132
	coln 68508	
	oln 68508	
#Mike Babcock, Journal-Star, 926 P St., Lir	icoln 68508	402/473-743
#Chuck Sinclair, Journal-Star, 926 P St., Li	ncoln 68508	402/473-743
 Kim Price, Associated Press, World-Heral 	d Bldg., Omaha68102	402/341-4063
	l Bldg., Omaha 68102	
	il, 926 P St., Lincoln 68508	
	oraska, Lincoln 68508	
	Moines, Iowa 50304	
"#Jerry Kane, Times Herald, 114 E. 4th, All	iance 69301	. 308/762-3060
*#Ron Baldwin, Sun, 7th & Ella, Beatrice 68	3310	402/223-523
*#Craig Reber, Daily Telegram, 1254 27th A	ve., Columbus 68601	402/564-274
	ls City 68355	
*#Kim Heusel, Tribune, P.O. Box 9, Fremor	nt 68205	402/721-5000
*#Pete Letheby, Independent, 1st & Cedar, 0	Grand Island 68801	.308/382-100
#Larry Havranek, Tribune, 908 W. 2nd, Ha	stings 68901	402/462-213
*#Jack Donahue, Citizen, 307 East Ave., Ho.	ldrege 68949	. 308/995-444
*#Ron Richmond, Hub, 13 E. 22nd, Kearney	68847	.308/237-215
*#Paul Mowry, Gazette, W. 1st & E. McCool	k 69001	. 308/345-4500
*#Ken Misfeldt, News-Press, 123 S. 8th, Ne	bracks City 69410	400/079 222
	braska City 00410	402/0/0-000
*#Denny Fuehrer, News, 525 Norfolk Ave.,	Norfolk 68701	402/371-1020
*#Denny Fuehrer, News, 525 Norfolk Ave., *#John Martinez, Telegraph, 621 N. Chestne	Norfolk 68701t, North Platte 69101	402/371-1020
*#Denny Fuehrer, News, 525 Norfolk Ave *#John Martinez, Telegraph, 621 N. Chestnu *#Brent Robinson, Star-Herald, 1405 Broady	Norfolk 68701	402/371-1020 . 308/532-6000 . 308/632-0651
*#Denny Fuehrer, News, 525 Norfolk Ave., *#John Martinez, Telegraph, 621 N. Chestm *#Brent Robinson, Star-Herald, 1405 Broadt *#Mike Pratt, News-Times, P.O. Box 512, Y	Norfolk 68701t, North Platte 69101	402/371-1020 . 308/532-6000 . 308/632-0651
*#Denny Fuehrer, News, 525 Norfolk Ave *#John Martinez, Telegraph, 621 N. Chestnu *#Brent Robinson, Star-Herald, 1405 Broady	Norfolk 68701	402/371-1020 . 308/532-6000 . 308/632-0651
*#Denny Fuehrer, News, 525 Norfolk Ave *#John Martinez, Telegraph, 621 N. Chestni *#Brent Robinson, Star-Herald, 1405 Broadv *#Mike Pratt, News-Times, P.O. Box 512, Y *Sports editor; #writes column.	Norfolk 68701	402/371-1026 308/532-6006 308/632-065 402/362-4478
*#Denny Fuehrer, News, 525 Norfolk Ave *#John Martinez, Telegraph, 621 N. Chestm *#Brent Robinson, Star-Herald, 1405 Broads *#Mike Pratt, News-Times, P.O. Box 512, Y *Sports editor; #writes column. TELEVISION	Norfolk 68701. at, North Platte 69101 way, Scottsbluff 69361 ork 68467. Channel	402/371-1026 308/532-6006 308/632-065 402/362-4478 Telephone
*#Jenny Fuehrer, News, 525 Norfolk Ave., *#John Martinez, Telegraph, 621 N. Chestm *#John Kortinez, Telegraph, 621 N. Chestm *#Miker Robinson, Star-Herald, 1405 Broadw *#Mike Pratt, News-Times, P.O. Box 512, Y *Sports editor; #writes column. TELEVISION Dick Janda, KOLN-TV, 40th & W. Lincoln 68	Norfolk 68701. at. North Platte 69101 way, Scottsbluff 69361 ork 68467. Channel	402/371-1026 308/532-6006 308/632-065 402/362-4478 Telephone 402/467-4321
*#Jenny Fuehrer, News, 525 Norfolk Ave., *#John Martinez, Telegraph, 621 N. Chestm *#John Kortinez, Telegraph, 621 N. Chestm *#Mike Pratt, News-Times, P.O. Box 512, Y *Sports editor; #writes column. TELEVISION Dick Janda, KOLN-TV, 40th & W. Lincoln 68 Terry Yeager, KMTV, 10714 Mockingbird, O	Norfolk 68701. at. North Platte 69101 way, Scottsbluff 69361 ork 68467. Channel 503 (CBS) 10 maha 68127 (NBC) 3	402/371-1026 308/532-600 308/632-065 402/362-4473 Telephone 402/467-4321 402/592-3333
*#Denny Fuehrer, News, 525 Norfolk Ave., *#John Martinez, Telegraph, 621 N. Chestnt *#Brent Robinson, Star-Herald, 1405 Broads *#Mike Pratt, News-Times, P.O. Box 512, Y *Sports editor; #writes column. TELEVISION Dick Janda, KOLN-TV, 40th & W. Lincoln 68 Terry Yeager, KMTV, 10714 Mockingbird, O Bob Cullinan, KETV, 27th & Douglas, Omah	Norfolk 68701. 1t. North Platte 69101 way, Scottsbluff 69361 ork 68467. Channel 5503 (CBS) 10 maha 68127 (NBC) 3 a 68131 [ABC]. 7	402/371-102(308/532-600(308/632-065(402/362-447) Telephone 402/467-4321 402/592-3333(402/345-7777
*#Jenny Fuehrer, News, 525 Norfolk Ave., *#John Martinez, Telegraph, 621 N. Chestm *#John Kortinez, Telegraph, 621 N. Chestm *#Mike Pratt, News-Times, P.O. Box 512, Y *Sports editor; #writes column. FELEVISION Dick Janda, KOLN-TV, 40th & W. Lincoln 68 Ferry Yeager, KMTV, 10714 Mockingbird, O Bob Cullinan, KETV, 27th & Douglas, Omaho Dave Webber, WOWT, 3501 Farnam, Omaho Dave Webber, WOWT, 3501 Farnam, Omaho	Norfolk 68701. at. North Platte 69101 away, Scottsbluff 69361 ork 68467. Channel 503 (CBS) 10 maha 68127 (NBC) 3 a 68131 (ABC) 7 68131 (CBS) 6	402/371-102(308/532-660) 308/632-065 402/362-447(Telephone 402/467-4321 402/345-7777 402/346-6666
*#Denny Fuehrer, News, 525 Norfolk Ave., *#John Martinez, Telegraph, 621 N. Chestm *#John Kortinez, Telegraph, 621 N. Chestm *#Mike Pratt, News-Times, P.O. Box 512, Y *Sports editor; #writes column. FELEVISION Dick Janda, KOLN-TV, 40th & W. Lincoln 68 Ferry Yeager, KMTV, 10714 Mockingbird, O Bob Cullinan, KETV, 27th & Douglas, Omaha Dave Webber, WOWT, 3501 Farnam, Omaha Russ Batenhorst, KHAS-TV, Hastings 68901	Norfolk 68701.	402/371-102(308/532-605) 402/362-4471 Telephone 402/467-4321 402/592-3333 402/345-7777 402/346-6666 402/463-1321
*#Jenny Fuehrer, News, 525 Norfolk Ave., *#John Martinez, Telegraph, 621 N. Chestm *#Brent Robinson, Star-Herald, 1405 Broads *#Mike Pratt, News-Times, P.O. Box 512, Y *Sports editor; #writes column. TELEVISION Dick Janda, KOLN-TV, 40th & W. Lincoln 68 Terry Yeager, KMTV, 10714 Mockingbird, O Bob Cullinan, KETV, 27th & Douglas, Omaho Dave Webber, WOWT, 3501 Farnam, Omaha Russ Batenhorst, KHAS-TV, Hastings 68901 Kevin Rader, KHGI-TV, Kearney 68847 (ABC	Norfolk 68701. 1t. North Platte 69101 way, Scottsbluff 69361 ork 68467. Channel 503 (CBS) 10 maha 68127 (NBC) 3 a 68131 (ABC) 7 68131 (CBS) 6 (NBC) 5)1 13	402/371-102(308/532-600) 308/632-600 402/362-447(402/362-447(402/467-4321 402/345-777 402/346-666 402/463-1321 800/652-9308
*#Jenny Fuehrer, News, 525 Norfolk Ave., *#John Martinez, Telegraph, 621 N. Chestm *#John Martinez, Telegraph, 621 N. Chestm *#Brent Robinson, Star-Herald, 1405 Broadw *#Mike Pratt, News-Times, P.O. Box 512, Y *Sports editor; #writes column. TELEVISION Dick Janda, KOLN-TV, 40th & W. Lincoln 68 Terry Yeager, KMTV, 10714 Mockingbird, O Bob Cullinan, KETV, 27th & Douglas, Omaho Dave Webber, WOWT, 3501 Farnam, Omaha Russ Batenhorst, KHAS-TV, Hastings 68901 Kevin Rader, KHGI-TV, Kearney 68847 (ABC leff Kelly, KDUH-TV, Scottsbluff 69361 (NBC)	Norfolk 68701 11. North Platte 69101 12. North Platte 69101 13. North Platte 69361 14. North 68467 15. North 68467 16. North	402/371-102(308/532-605) 308/632-065; 402/362-447(402/467-4321 402/592-333; 402/345-7777 402/346-6666 402/463-1321 800/652-9308; 308/632-3071
*#Jenny Fuehrer, News, 525 Norfolk Ave., *#John Martinez, Telegraph, 621 N. Chestnu *#John Martinez, Telegraph, 621 N. Chestnu *#Brent Robinson, Star-Herald, 1405 Broadw *#Mike Pratt, News-Times, P.O. Box 512, Y *Sports editor; #writes column. TELEVISION Dick Janda, KOLN-TV, 40th & W. Lincoln 68 Terry Yeager, KMTV, 10714 Mockingbird, O Bob Cullinan, KETV, 27th & Douglas, Omah- Dave Webber, WOWT, 3501 Farnam, Omaha Russ Batenhorst, KHAS-TV, Hastings 68901 Kevin Rader, KHGI-TV, Kearney 68847 (ABC Jeff Kelly, KDUH-TV, Scottsbluff 69361 (NBC Larry Frost, KNOP-TV, North Platte 69101 (K Larry Frost, KNOP-TV, North Platte 69101)	Norfolk 68701.	402/371-102(308/532-605) 402/362-4471 402/362-4471 402/467-4321 402/592-3333 402/435-7777 402/346-6666 402/463-1321 800/632-9309 308/532-2222
*#Jenny Fuehrer, News, 525 Norfolk Ave., *#John Martinez, Telegraph, 621 N. Chestm *#John Martinez, Telegraph, 621 N. Chestm *#Brent Robinson, Star-Herald, 1405 Broad* *#Mike Pratt, News-Times, P.O. Box 512, Y *Sports editor; #writes column. TELEVISION Dick Janda, KOLN-TV, 40th & W. Lincoln 68 Terry Yeager, KMTV, 10714 Mockingbird, O Bob Cullinan, KETV, 27th & Douglas, Omah- Dave Webber, WOWT, 3501 Farnam, Omaha Russ Batenhorst, KHAS-TV, Hastings 68901 Kevin Rader, KHGl-TV, Kearney 68847 (ABC) leff Kelly, KDUH-TV, Scottsbluff 69361 (NBC) Larry Frost, KNOP-TV, North Platte 69101 (NAN) Anne Trujillo, KSTF-TV, Scottsbluff 69361 (BS)	Norfolk 68701.	402/371-102(308/532-606) 402/362-4478 402/362-4478 402/467-4321 402/392-3333 402/345-7777 402/346-6666 402/463-1321 800/652-9309 308/632-3071 308/532-2222 308/632-6107
*#Denny Fuehrer, News, 525 Norfolk Ave., *#John Martinez, Telegraph, 621 N. Chestm *#Brent Robinson, Star-Herald, 1405 Broads *#Mike Pratt, News-Times, P.O. Box 512, Y *Sports editor; #writes column. TELEVISION Dick Janda, KOLN-TV, 40th & W. Lincoln 68 Terry Yeager, KMTV, 10714 Mockingbird, O Bob Cullinan, KETV, 27th & Douglas, Omah. Dave Webber, WOWT, 3501 Farnam. Omaha Russ Batenhorst, KHAS-TV, Hastings 68901 Kevin Rader, KHGl-TV, Kearney 68847 (ABC) Jeff Kelly, KDUH-TV, Scottsbluff 69361 (NBC) Larry Frost, KNOP-TV, North Platte 69101 (NAN) Anne Trujillo, KSTF-TV, Scottsbluff 69361 (BR) Anne Trujillo, KSTF-TV, Scottsbluff 69361 (BR) Anne Trujillo, KSTF-TV, Scottsbluff 69361 (BR)	Norfolk 68701.	402/371-102(308/532-605) 402/362-4478 402/362-4478 402/467-4321 402/592-3333 402/345-7777 402/346-6666 402/463-1321 800/652-9309 308/532-9222
*#John Martinez, News, 525 Norfolk Ave., *#John Martinez, Telegraph, 621 N. Chestnu *#John Martinez, Telegraph, 621 N. Chestnu *#Brent Robinson, Star-Herald, 1405 Broadw *#Mike Pratt, News-Times, P.O. Box 512, Y *Sports editor; #writes column. TELEVISION Dick Janda, KOLN-TV, 40th & W. Lincoln 68 Terry Yeager, KMTV, 10714 Mockingbird, O Bob Cullinan, KETV, 27th & Douglas, Omah- Dave Webber, WOWT, 3501 Farnam. Omaha Russ Batenhorst, KHAS-TV, Hastings 68901 Kevin Rader, KHGI-TV, Kearney 68847 (ABC Jeff Kelly, KDUH-TV, Scottsbluff 69361 (NBC Larry Frost, KNOP-TV, North Platte 69101 (X Anne Trujillo, KSTF-TV, Scottsbluff 69361 (ROC Rod Bates, KUON-TV, 1800 N. 33rd, Lincoln Rod Bates, KUON-TV, 1800 N. 33rd, Lincoln	Norfolk 68701.	402/371-102(308/532-605) 402/362-447(402/362-447(402/362-447(402/362-333) 402/345-7777 402/346-6666 402/463-1321 800/652-9309 308/632-3071 308/632-3071 402/472-3611
*#John N Fuehrer, News, 525 Norfolk Ave., *#John Martinez, Telegraph, 621 N. Chestm *#Brent Robinson, Star-Herald, 1405 Broads *#Mike Pratt, News-Times, P.O. Box 512, Y *Sports editor; #writes column. TELEVISION Dick Janda, KOLN-TV, 40th & W. Lincoln 68 Terry Yeager, KMTV, 10714 Mockingbird, O Bob Cullinan, KETV, 27th & Douglas, Omah- Dave Webber, WOWT, 3501 Farman, Omaha Russ Batenhorst, KHAS-TV, Hastings 68901 Kevin Rader, KHGl-TV, Kearney 68847 (ABC Jeff Kelly, KDUH-TV, Scottsbluff 69361 (NR Larry Frost, KNOP-TV, North Platte 69101 (Nane Trujillo, KSTF-TV, Scottsbluff 69361 (Rod Bates, KUON-TV, 1800 N. 33rd, Lincoln RADIO PLAY-BY-PLAY	Norfolk 68701.	402/371-102(308/532-605) 402/362-4471 Telephone 402/467-4321 402/592-3333 402/345-7777 402/346-6666 402/463-1321 800/652-9309 308/632-3077 308/632-3074 402/472-3611 Telephone
*#Jenny Fuehrer, News, 525 Norfolk Ave., *#John Martinez, Telegraph, 621 N. Chestm *#John Martinez, Telegraph, 621 N. Chestm *#Brent Robinson, Star-Herald, 1405 Broads *#Mike Pratt, News-Times, P.O. Box 512, Y *Sports editor; #writes column. TELEVISION Dick Janda, KOLN-TV, 40th & W. Lincoln 68 Terry Yeager, KMTV, 10714 Mockingbird, O Bob Cullinan, KETV, 27th & Douglas, Omah- Dave Webber, WOWT, 3501 Farnam, Omaha Russ Batenhorst, KHAS-TV, Hastings 68901 Kevin Rader, KHGI-TV, Kearney 68847 (ABC Jeff Kelly, KDUH-TV, Scottsbluff 69361 (NBC Larry Frost, KNOP-TV, North Platte 69101 (K Anne Trujillo, KSTF-TV, Scottsbluff 69361 (ROC ROD Bates, KUON-TV, 1800 N. 33rd, Lincoln RADIO PLAY-BY-PLAY Lyell Bremser, KFAB (Nebraska Network), 5	Channel	402/371-102(308/532-606) 402/362-447(Telephone 402/467-4321 402/592-333 402/345-777 402/346-6666 402/463-1321 800/652-9309 308/632-3071 402/472-3611 Telephone 402/556-8000
*#Jenny Fuehrer, News, 525 Norfolk Ave., *#John Martinez, Telegraph, 621 N. Chestm *#John Martinez, Telegraph, 621 N. Chestm *#Brent Robinson, Star-Herald, 1405 Broadw *#Mike Pratt, News-Times, P.O. Box 512, Y *Sports editor; #writes column. TELEVISION Dick Janda, KOLN-TV, 40th & W. Lincoln 68 Terry Yeager, KMTV, 10714 Mockingbird, O Bob Cullinan, KETV, 27th & Douglas, Omaho Dave Webber, WOWT, 3501 Farnam, Omaha Russ Batenhorst, KHAS-TV, Hastings 68901 Kevin Rader, KHGI-TV, Kearney 68847 (ABC leff Kelly, KDUH-TV, Scottsbluff 69361 (NBC Larry Frost, KNOP-TV, North Platte 69101 (N Anne Trujillo, KSTF-TV, Scottsbluff 69361 (R RADIO PLAY-BY-PLAY Lyell Bremser, KFAB (Nebraska Network), 5 Kent Pavelka, KFAB (Nebraska Network), 5	Norfolk 68701.	402/371-102(308/532-605) 402/362-447(Telephone 402/467-4321 402/345-7777 402/346-6666 402/463-132(308/532-2222 308/532-26107 402/472-3611 Telephone 402/556-8000 402/556-8000
*#Jenny Fuehrer, News, 525 Norfolk Ave., *#John Martinez, Telegraph, 621 N. Chestm *#John Martinez, Telegraph, 621 N. Chestm *#Brent Robinson, Star-Herald, 1405 Broadw *#Mike Pratt, News-Times, P.O. Box 512, Y *Sports editor; #writes column. FELEVISION Dick Janda, KOLN-TV, 40th & W. Lincoln 68 Ferry Yeager, KMTV, 10714 Mockingbird, O Bob Cullinan, KETV, 27th & Douglas, Omaho Dave Webber, WOWT, 3501 Farnam, Omaha Russ Batenhorst, KHAS-TV, Hastings 68901 Kevin Rader, KHGl-TV, Kearney 68847 (ABC leff Kelly, KDUH-TV, Scottsbluff 69361 (NBC Larry Frost, KNOP-TV, North Platte 69101 (N Anne Trujillo, KSTF-TV, Scottsbluff 69361 (R RADIO PLAY-BY-PLAY Lyell Bremser, KFAB (Nebraska Network), 5 Kent Pavelka, KFAB (Nebraska Network), 5	Channel	402/371-102 308/532-605 402/362-045 402/362-447 Telephone 402/467-432 402/345-777: 402/346-6666 402/463-132: 800/652-9309 308/532-222; 308/632-610; 402/472-361; Telephon 402/556-800 402/556-800
*#Jenny Fuehrer, News, 525 Norfolk Ave., *#John Martinez, Telegraph, 621 N. Chestm *#John Martinez, Telegraph, 621 N. Chestm *#Brent Robinson, Star-Herald, 1405 Broads *#Mike Pratt, News-Times, P.O. Box 512, Y *Sports editor; #writes column. FELEVISION Dick Janda, KOLN-TV, 40th & W. Lincoln 68 Ferry Yeager, KMTV, 10714 Mockingbird, O Bob Cullinan, KETV, 27th & Douglas, Omah- Dave Webber, WOWT, 3501 Farnam, Omaha Russ Batenhorst, KHAS-TV, Hastings 68901 Kevin Rader, KHGL-TV, Scottsbluff 69361 (NBC Larry Frost, KNOP-TV, North Platte 69101 (R Anne Trujillo, KSTF-TV, Scottsbluff 69361 (R ROD Bates, KUON-TV, 1800 N. 33rd, Lincoln RADIO PLAY-BY-PLAY Lyell Bremser, KFAB (Nebraska Network), 50 Sports Director, KRNU, U. of Nebraska, Linc Sports Director, KRNU, U. of Nebraska, Linc **Sports Director, KRNU, U. of Nebraska, Linc **Sports Director, KRNU, U. of Nebraska, Linc **Sports Director, KRNU, U. of Nebraska, Linc **Sports Director, KRNU, U. of Nebraska, Linc **Sports Director, KRNU, U. of Nebraska, Linc **Jenese Large	Norfolk 68701.	402/371-102 308/532-605 402/362-045 402/362-447 Telephone 402/467-432 402/345-777: 402/346-6666 402/463-132: 800/652-9309 308/532-222; 308/632-610; 402/472-361; Telephon 402/556-800 402/556-800
*#Jenny Fuehrer, News, 525 Norfolk Ave., *#John Martinez, Telegraph, 621 N. Chestm *#John Martinez, Telegraph, 621 N. Chestm *#Brent Robinson, Star-Herald, 1405 Broadw *#Mike Pratt, News-Times, P.O. Box 512, Y *Sports editor; #writes column. TELEVISION Dick Janda, KOLN-TV, 40th & W. Lincoln 68 Terry Yeager, KMTV, 10714 Mockingbird, O Bob Cullinan, KETV, 27th & Douglas, Omaho Dave Webber, WOWT, 3501 Farnam, Omaha Russ Batenhorst, KHAS-TV, Hastings 68901 Kevin Rader, KHGI-TV, Kearney 68847 (ABC leff Kelly, KDUH-TV, Scottsbluff 69361 (NBC Larry Frost, KNOP-TV, North Platte 69101 (N Anne Trujillo, KSTF-TV, Scottsbluff 69361 (R RADIO PLAY-BY-PLAY Lyell Bremser, KFAB (Nebraska Network), 5 Kent Pavelka, KFAB (Nebraska Network), 5	Norfolk 68701.	402/371-102 308/532-605 402/362-045 402/362-447 Telephone 402/467-432 402/345-777: 402/346-6666 402/463-132: 800/652-9309 308/532-222; 308/632-610; 402/472-361; Telephone 402/556-800 402/556-800

Des Moines Register
Kansas City Star-Times
Daily Oklahoman, Oklahoma City
Tulsa Tribune
Tulsa World
Manhattan Mercury, Manhattan, Kansas
Capital-Journal, Topeka, Kansas
Wichita Eagle
Journal-World, Lawrence, Kansas

St. Louis Globe-Democrat St. Louis Post-Dispatch Tribune. Columbia, Missouri Missourian. Columbia. Missouri Denver Post Rocky Mountain News, Denver Boulder Camera Stillwater News-Press Norman Transcript

Big Eight Service Bureau Director, River Hills/Mark I, 600 E. 8th St., Kansas City, Missouri

HUSKER BASKETBALL HOPES TO BUILD ON NIT SUCCESS

Before the start of the 1982-83 basketball season, not many held great hopes for Nebraska's basketball team, including voters in the Big Eight pre-season poll, who

pegged the Huskers for sixth in the conference race.

When it was all over, though, there were only six teams still alive in college basketball when Nebraska finally bit the dust in the semifinals of the National Invitational Tournament in New York City's Madison Square Garden. Along the way, the Huskers tied a school record for wins in a 22-10 season and led the Big Eight in attendance for the first time ever.

A solid nucleus returns from that team, including 6-11 sophomore center Dave Hoppen, 6-4 senior swingman Stan Cloudy, and senior guards David Ponce (5-10) and Eric Williams (6-2). Add a fine-looking group of recruits, and it's doubtful Coach Moe Iba's team will sneak up on anyone in 1983-84.



DAVE HOPPEN Center



MOE IBA
Head Coach



STAN CLOUDY Guard/Forward

1983-84 NU BASKETBALL SCHEDULE

20		CLIDIALL OCHEDOLL
Wednesday	November 16	BRANDON*
Saturday	November 26	AUGUSTANA (S.D.)
Monday	November 28	TEXAS TECH
Saturday	December 3	CREIGHTON
Monday	December 5	at Wisconsin
Wednesday	Dacember 7	NORTHEAST MISSOURI STATE
Saturday	December 10	ARKANSAS
Saturday	December 17	NORTHERN IOWA
Tuesday	December 20	at Wyoming
Wednesday-	December 29-30	Cotton States Classic at Atlanta, Ga.
Thursday		(Alabama, Georgia Tech, Michigan State, NU)
Wednesday	January 4	COLORADO STATE .
Saturday	January 7	NORTHWEST MISSOURI STATE
Saturday	January 14	EASTERN WASHINGTON
Wednesday	January 18	at Iowa State
Saturday	January 21	MISSOURI
Wednesday	January 25	at Kansas
Saturday	January 28	at Colorado
Wednesday	February 1	OKLAHOMA STATE
Saturday	February 4	at Kansas State
Wednesday	February 8	OKLAHOMA
Saturday	February 11	at Missouri
Wednesday	February 15	KANSAS
Saturday	February 18	IOWA STATE
Wednesday	February 22	at Oklahoma State
Saturday	February 25	COLORADO
Wednesday	February 29	KANSAS STATE
Saturday	March 3	at Oklahoma
Tuesday	March 6	Big Eight first round (campus sites)
Friday	March 9	Big Eight semifinals (Kansas City, Mo.)
Saturday	March 10	Big Eight final (Kansas City, Mo.)
*Exhibition.		translation and the second Marketine
Saturday	March 10	Big Eight final (Kansas City, Mo.)

*EXMIDITION.

NOTE: Nebraska will also host first- and second-round games in the 1984 NCAA Midwest Regional, March 16

and 16.

Home games in boldface. Home games start at 7:35 p.m. in the Bob Devaney Sports Center. For ticket information, call 402-472-3111.

1983 NEBRASKA FOOTBALL MEDIA GUIDE

COMPOSITE SCHEDULE OF NEBRASKA'S 1983 OPPONENTS

OKLAHOMA	KANSAS	IOWA ST.	KANSAS ST.	COLORADO	MISSOURI	OKLAHOMA ST.	SYRACUSE	UCLA	MINNESOTA	WYOMING	PENN STATE	TEAMS
	N. Illinois in Lawrence		L. Beach St. in Manhattan				Temple** at Philadelphia			South Dakota in Laramie	Nebraska* at E. Rutherford	Sepl_3
Stanford	TCU	Iowa	Kentucky	Michigan St.	Illinois	N. Texas St.	Kent St.	Georgia	Rice	Nebraska	Cincinnati	Sept. 16
at	at	in	at	at	in	in	in	at	at	at	in	
Palo Alto	Ft. Worth	Ames	Lexington	E. Lansing	Columbia	Stillwater	Syracuse	Athens	Houston	Lincoln	Univ. Park	
Ohio St.	Wichita St.	Vanderbilt	TCU	Colorado St.	Wisconsin	Cincinnati	Northwestern	Arizona St.	Nebraska	Air Force	lowa	Sept. 17
in	in	at	in	in	at	at	in	in	in	in	in	
Norman	Lawrence	Nashville	Manhattan	Boulder	Madison	Cincinnati	Syracuse	Pasadena	Minneapolis	Laramie	Unity, Park	
Tulsa	So. Cal.	Colorado St.	Wyoming	Oregon St.	Utah St.	Texas A&M	Rulgers	Nehraska	Purdue	Kansas St.	Temple	Sept. 24
in	at	in	in	in	in	at	in	at	in	at	at	
Norman	Los Angeles	Ames	Manhattan	Boulder	Columbia	College Sta.	Syracuse	Lincoln	Minneapolis	Manhattan	Philadelphia	
Kansas St. at Manhattan	OPEN	N. Mexico St. in Ames	Oklahoma in Manhattan	Notre Dame in Boulder	E. Carolina in Columbia	Tulsa in Stillwater	Nebraska at Linouln	BYU in Pasadena	Ohio State at Columbus	Texas-El Paso in Laramie	Rutgers at E. Rutherford	0d. 1
Texas at Dallas	lowa St. at Ames	Kansas in Ames	OPEN	Missouri in Boulder	Colorado at Boulder	Nebraska in Stiliwater	Maryland at College Park	Stanford at Palo Alto	Indiana at Bloomington	BYU in Laramie	Alabama in Univ. Park	Oct. 8
Oklahoma St.	Kansas St.	Colorado	Kansas	Iowa St.	Nebraska	Oklahoma	Penn St.	Washington St.	Wisconsin	Utah	Syracuse	Oct. 15
at	in	in	at	at	in	in	in	at	in	at	at	
Stillwater	Lawrence	Ames	Lawrence	Ames	Columbia	Stillwater	Syracuse	Pullman	Minneapotis	Salt Lake City	Syracuse	
lowa St. in Norman	Oklahoma St. in Lawrence	Oklahoma at Norman	Missouri at Columbia	Nebraska at Lincoln	Kansas St. in Columbia	Kansas al Lawrence	OPEN	California in Pasadena	Northwestern at Evansion	Colgate in Laramie	W. Virginia in Univ. Park	Oct. 22
Kansas in Norman	Oklahoma at Norman	Missouri in Ames	Nebraska in Manhattan	Oklahoma St. in Boulder	lowa St. at Ames	Colorado at Boulder	Pittsburgh at Pittsburgh	Washington in Pasadena	Michigan St. at E. Lansing	OPEN	Boston Coll. at Chestnut Hill	Oct. 29
Missouri	Colorado	Nebraska	Oklahoma St.	Kansas	Oklahoma	Kansas St.	Navy	Oregon	Illinois	New Mexico	Brown	Nov. 5
at	in	at	at	at	in	in	at	at	in	at	in	
Columbia	Lawrence	Lincoln	Stillwater	Lawrence	Columbia	Stillwater	Annapolis	Eugene	Minneapolis	Albuquerque	Univ. Park	
Colorado	Nebraska	Kansas St.	Iowa St.	Oklahoma	Oklahoma St.	Missouri	Boston Coll.	Arizona	Michigan	S. Diego St.	Notre Dame	Nov. 12
in	at	at	in	at	in	at	in	at	in	at	in	
Norman	Lincoln	Manhattan	Ames	Norman	Columbia	Columbia	Syracuse	Tucson	Minneapolis	San Diego	Univ. Park	
Nebraska***	Missouri	Oklahoma St.	Colorado	Kansas St.	Kansas	lowas St.	W. Virgina	Southern Cal.	Iowa	Colorado St.	Pittsburgh	Nov. 19
in	in	in	at	in	at	at	in	at	at	in	at	
Norman	Lawrence	Ames	Boulder	Boulder	Lawrence	Ames	Syracuse	Los Angeles	Iowa City	Laramie	Pittsburgh	
Hawaii**** at Honolulu										Hawaii at Honolulu		Nov. 25

^{*}Aug. 29; **Sept. 2; ***Nov. 26; ****Dec. 3.