

FRIDAY, NOV. 24 • 11 A.M. CT • LINCOLN, NEB. • MEMORIAL STADIUM • FIELDTURF

Nebraska completes the 2023 regular season against Iowa with its traditional Black Friday matchup, and the schools will compete for the Heroes Trophy presented by Pioneer. The contest between border rivals is set for an 11 a.m. kickoff on Friday at Memorial Stadium. The game will be televised to a national audience on CBS, and can be heard on the Huskers Radio Network, the official Huskers App and Huskers.com.

Nebraska will head into the game at 5-6 overall and 3-4 in the Big Ten following a third straight close setback on Saturday at Wisconsin. The Huskers need a victory against the Hawkeyes to secure their first bowl appearance since the 2016 season.

The Huskers took an early 14-point lead in Madison before the Badgers rallied with 17 consecutive points. A Husker field goal in the final seconds forced an extra session, but Wisconsin scored a touchdown on its possession, before stopping the Nebraska offense on downs. Nebraska once again showed a strong running game against the Badgers, putting up 195 yards on the ground.

lowa will enter Friday's game with a 9-2 overall mark, including a 6-2 record in Big Ten Conference play. With their 15-13 victory over Illinois on Saturday, the Hawkeyes clinched the Big Ten West Division and an appearance in the Big Ten Championship Game on Dec. 3. The Hawkeyes are ranked 20th in the Associated Press Poll and No. 19 in the coaches poll heading into the game.

The Hawkeyes feature outstanding defense and special teams, leading the nation in net punting, while ranking in the top 10 in scoring defense (3rd), passing defense (4th) and total defense (7th).

THIS WEEK'S NUMBERS

Nebraska has started three quarterbacks this season, including **Heinrich Haarberg** (8 starts), **Jeff Sims** (2 starts) and **Chubba Purdy** (1 start). This marks the first time since 2013 Nebraska has had three different quarterbacks start games.

34

Friday's game marks Nebraska's 34th consecutive season playing on Black Friday. That streak includes games against Oklahoma (1990-95), Colorado (1996-2010) and Iowa (2011-23).

75

Rover Isaac Gifford has a team-high 75 tackles in 2023. Gifford is the first Nebraska defensive back to record at least 75 tackles in a season since safety Nathan Gerry had 79 tackles in 13 games in 2015.

2023 NEBRASKA FOOTBALL SCHEDULE

Aug. 31	@ Minnesota*	FOX	L, 13-10	Defense limits Gophers to 3.6 yards per play
Sept. 9	@ #22 Colorado	FOX	L, 36-14	Four turnovers costly in road loss in Boulder
Sept. 16	Northern Illinois	FS1	W, 35-11	Defense limits NIU to 149 total yards
Sept. 23	Louisiana Tech	BTN	W, 28-14	Haarberg, Grant each top 100 rushing yards
Sept. 30	#2 Michigan*	FOX	L, 45-7	#2 Wolverines win fourth straight in series
Oct. 6	@ Illinois*	FS1	W, 20-7	Husker defense limits Illinois to 21 rushing yards
Oct. 21	Northwestern*	BTN	W, 17-9	Husker defense records 8 sacks and 13 TFL
Oct. 28	Purdue*	FS1	W, 31-14	Two quick second quarter TDs spur win
Nov. 4	@ Michigan St.*	FS1	L, 20-17	NU rally falls short; -3 in turnover margin
Nov. 11	Maryland*	Peacock	c L, 13-10	Maryland connects on walk-off FG for win
Nov. 18	@ Wisconsin*	NBC	L, 24-17 (ot)	Huskers force OT before falling in Madison
Nov. 24	lowa*	11 a.m.	CBS	Huskers' 34th straight "Black Friday" game

All times Central; Home games in **bold**; *Big Ten Conference game

NEBRASKA

- 2023 Record: 5-6, 3-5 Big Ten
- Last Game: at Wisconsin, L, 24-17 (ot)
- Streak: Lost 3
- AP Rank: Not Ranked
- Coaches Rank: Not Ranked
- Head Coach: Matt Rhule
- Nebraska Record: 5-6 (1st year)
- Collegiate Record: 52-49 (8th year)
- Record vs. lowa: 0-0

IOWA

- 2023 Record: 9-2, 6-2 Big Ten
- Last Game: vs. Illinois, W, 15-13
- Streak: Won 3
- AP Rank: 20
- Coaches Rank: 19
- Head Coach: Kirk Ferentz
- Iowa Record: 195-117 (25th year)
- Career Record: 207-138 (28th year)
- Record vs. Nebraska: 8-6

SERIES HISTORY

- All-Time Series: Nebraska leads, 30-20-3
- At Lincoln: Nebraska leads, 15-7-1
- Last Game: Nebraska, 24-17 (2022)
- Win Streak: Nebraska, 1 game (2022)

TV INFORMATION



Play-by-Play: Tom McCarthy Analyst: Ross Tucker Sidelines: Tiffany Blackmon

HUSKERS RADIO NETWORK



Play-by-Play: Greg Sharpe Analyst: Damon Benning Sidelines: Jessica Coody Pre/Post-Game Shows: Matt Coatney, Zach Potter & Ben McLaughlin

SPANISH BROADCAST Announcers: Kike Morales, Oscar Monterroso & Hannah Bassham Huskers.com & Huskers App

NEBRASKA COMMUNICATIONS

CREDENTIAL REQUESTS

To request a credential for home games visit: http://www.huskers.com/media

FOOTBALL CONTACTS

Associate A.D./Comm	nKeith Mann
Phone	
E-Mail	kmann@huskers.com
Sr. Assoc. Comm. Dir.	Shamus McKnight
E-Mail sn	ncknight@huskers.com
Associate Director	Matt Smith
Phone	
E-Mail	.msmith@huskers.com
Admin. Assoc. (Crede	ntials) Vicki Capazo

MAILING ADDRESS

One Memorial Stadium P.O. Box 880123 Lincoln, NE 68588-0123 (402) 472-2263 sportsinfo@huskers.com

Shipping Address: 600 Stadium Drive

NORMAL WEEK AVAILABILITY

MONDAY

Coach Rhule will be available at a Noon press conference. Live video will be available for free through Nebraska's official social media accounts and on Huskers.com. A complete video and transcript will be made available to media in the afternoon. West Stadium, Level 6.

TUESDAY

Offensive Coordinator Marcus Satterfield, Defensive Coordinator Tony White and selected players will be available after morning practice (approximately 11:30 a.m.-12:45 p.m.) in the Hawks Press room. Rhule or a Husker assistant coach will appear on the Nebraska Football Radio Hour at 6 p.m.

WEDNESDAY.

No Media Availability

THURSDAY

Coach Rhule available after morning practice (approx. 11:40 a.m.). Hawks Media Room.

FRIDAY

No media availability.

SATURDAY

Coach Rhule and requested players will be available post-game in the Hawks Center interview room for home games and in a designated area for road games.

GENERAL MEDIA POLICIES

All player and coach interviews must be arranged at least one day in advance through the Nebraska Communications Office. To request an interview, contact Keith Mann, Shamus McKnight or Matt Smith. All post-practice interviews will be conducted in the Hawks Center interview room or West Stadium Level 6. Interviews will not be conducted in the weight room, Student Life Complex, training room, hallways or the tunnel leading from the locker room to the field. The Nebraska locker room, training room and football office meeting rooms are **OFF LIMITS** to the media.

Student-athlete cell phone numbers will **NOT** be given to the media, and media should not contact or message student-athletes directly through social media platforms. **PRACTICES ARE CLOSED** to the media and to the general public during the season.

After all games, Nebraska's LOCKER ROOM IS CLOSED. Head Coach Matt Rhule and requested players will be brought to the postgame interview room after a brief cooling off period. The post-game interview session will be held in the new media room in the Hawks Championship Center. Media may access the room to set up for post-game beginning 30 minutes prior to kickoff. On the road, Coach Rhule and requested players will be brought to the designated interview area. NO INTERVIEWS will be conducted on the field as the players are returning to the locker room.

MEDIA MAY NOT PROVIDE LIVE COVERAGE OF ANY PRESS CONFERENCE ON ANY DIGITAL PLATFORM OR WEBSITE.

PHONE INTERVIEWS

Media wishing to try to arrange a phone interview with Coach Rhule may contact Keith Mann for availability. Please contact the Communications Office as far in advance as possible. Out-of-town media requesting phone interviews with players should contact Keith Mann or Shamus McKnight with those requests, preferably on Sundays, but no later than 10 a.m. (Central) on Monday of game week. Other than rare exceptions, these interviews will take place on Tuesday or Wednesday.

NEBRASKA FOOTBALL PHOTO REQUESTS

Contact the Nebraska Communications office to request historical photos, facility photos, action photos and head shots.

HUSKERS.COM & COLLEGEPRESSBOX.COM

Huskers.com is the official site of Nebraska Athletics and includes updated stats, game notes, depth charts and extensive quotes and audio and video from Nebraska's Monday press conference. A PDF version of the 2023 Nebraska Media Guide is available on Huskers.com.

Collegepressbox.com is the official media website for Division I football. Access and download game notes, quotes, statistics, media guides, headshots, logos and more for all FBS schools, conferences, postseason games, awards and the College Football Playoff. For access, please register for an account at collegepressbox.com/register.

GAME CREDENTIALS

Media may request credentials for home games at Huskers.com/media. Follow the steps on the website to complete the application. You will receive an e-mail confirming your application and an approval/denial e-mail. Contact Vicki Capazo at (402) 472-2263 with questions. Photo ID will be required to access the stadium on game day and the name on your photo ID and credential must match. Single-game credentials will not be mailed and must be picked up on game day at media will call. Single-game parking passes will be mailed to media.

HUSKERS RADIO NETWORK

The Huskers Radio Network brings Nebraska football to fans across the nation and the world. A list of affiliates can be found at Huskers.com/listen, and all radio broadcasts are available live on Huskers.com and the Official Husker App. Additionally, a Spanish-language broadcast will be available live on Huskers.com for every game of the 2023 season.

MONDAY, NOV. 20	TUESDAY, NOV. 21	WEDNESDAY, NOV. 22	THURSDAY, NOV. 23	FRIDAY, NOV. 24	SATURDAY, NOV. 24
OFF DAY Noon • Head Coach Matt Rhule Press Conference, Hawks Media Room	PRACTICE Morning Practice 11:30 a.m12:45 p.m. • Coordinators, Selected players available, Hawks Center	PRACTICE Morning Practice Time TBDmid-day • Coach Rhule available to media, Hawks Center	HAPPY THANKSGIVING NO MEDIA ACCESS	GAME DAY Nebraska vs. Iowa 11 a.m. (CBS)	OFF
	NEBRASKA FOOTBALL RADIO SHOW • 6-7 p.m., Terrance Knighton			POST-GAME Available after game: • Coach Rhule • Selected players	

Huskers.

NEBRASKA VS. IOWA SERIES HISTORY-LAST 5 MEETINGS

DATE	SITE	NEB RANK	UW RANK	RESULT	SCORE
11/23/2018	lowa City	NR	NR	Loss	28-31
11/29/2019	Lincoln	NR	19	Loss	24-27
11/27/2020	lowa City	NR	NR	Loss	20-26
11/26/2021	Lincoln	NR	17	Loss	21-28
11/25/2022	Iowa City	NR	NR	Win	24-17

SERIES HISTORY: NEBRASKAVS. IOWA

Nebraska and Iowa meet for the 13th consecutive year on Black Friday in a game that will mark the 54th all-time meeting between the schools. Nebraska holds a 30-20-3 overall edge in the series, and ended a seven-game Iowa win streak last November in Iowa City.

- Iowa holds an 8-4 edge in the series since Nebraska joined the Big Ten, including a 5-1 record against the Huskers in Lincoln. Nebraska still maintains an 11-6 edge overall in games at Memorial Stadium.
- The past five meetings between the teams have been decided by a total of 26 points, including last-second field goals in 2018 and 2019.
- The schools met 41 times before Nebraska joined the Big Ten, but played just six times between 1946 and 2011. Nebraska won three of four games in a four-game series between 1979 and 1982, and swept a home-and-home series in 1999 and 2000.

NEBRASKA, IOWA TO BATTLE FOR HEROES TROPHY

Nebraska and Iowa will battle for the Heroes Trophy when they hit the field Friday at Memorial Stadium. The Heroes Game is the annual trophy game between Nebraska and Iowa. The game is sponsored by Pioneer.

- While both teams aim to win the trophy on the field, Nebraska and Iowa wished to make their annual meeting about more than just a football game. The schools partnered to not only create a trophy, but to use their stage to honor a citizen hero from each state. In addition to the trophy claimed by the winner of the game, both an Iowa and Nebraska native will be honored for extraordinary acts.
- Citizen heroes were selected from each state, with Josh Hicks chosen as Nebraska's Hero and Eric Kumm selected as Iowa's Hero. Hicks lives in Lincoln and played a pivotal role in rescuing and pulling a man from a van that tumbled off a highway into a lake near Wichita, Kan., this past July. Kumm, is a vocational agriculture teacher and FFA advisor since 1997 in the South O'Brien (Iowa) school district. Without his guidance, many small towns in northwest Iowa would be without veterinarians, agronomists, welders, ag teachers, farmers and many other ag related jobs.

BIG RED ON BLACK FRIDAY

Nebraska continues its long tradition of playing on the day after Thanksgiving. This Friday's game with Iowa will mark the 34th consecutive season the Huskers have played on Black Friday.

- Nebraska met Oklahoma in the final six seasons of the Big Eight Conference (1990 to 1995), then played Colorado in all 15 of the Huskers' Big 12 Conference years (1996 to 2010), before taking on Iowa each of the 13 seasons it has been a Big Ten member, including this year.
- Nebraska is 10-7 at home in Black Friday games since 1990, including 1-5 against Iowa.
- In addition to playing Iowa on Black Friday the past 12 seasons, Nebraska and Iowa also closed the regular season against each other nine times from 1892 to 1916.

MEMORIAL STADIUM CELEBRATES 100 YEARS

One of the most iconic venues in all of college sports reached a milestone this fall as Nebraska's Memorial Stadium hit the 100-year mark. Nebraska wraps up the celebration of the anniversary of Memorial Stadium at this Friday's game.

- Memorial Stadium was built at a cost of \$450,000 in 1923 and had an original capacity of 31,080.
- The first game in Memorial Stadium occurred on Oct. 13, 1923, with the official dedication of the stadium a week later when Nebraska hosted Kansas on Oct. 20, 1923. Memorial Stadium was dedicated to honor Nebraskans who served in the Civil War and the Spanish-American War, and Nebraskans who died in World War I. Later, the dedication was expanded to honor Nebraskans who died in World War II, the Korean War and the Vietnam War.
- Nebraska owns an all-time record of 431-149-13 at Memorial Stadium.
- The Huskers have posted 33 unbeaten seasons at Memorial Stadium, most recently in 2016.
- Every game at Memorial Stadium since 1962 has been sold out, a streak of 396 consecutive games. The 396-game streak spans nearly two-thirds of all games played at Memorial Stadium, and Nebraska is on track to reach 400 consecutive sellouts in the fourth game of next season against Illinois.
- Nebraska opened the 2023 home season at night against Northern Illinois. The first night game in Memorial Stadium was the 1986 season opener in a win over Florida State. Nebraska is 50-10 all-time in home night games following the win over NIU.

BIG TEN STANDINGS

WEST DIVISION					
Place	Team	Overall	<u>Big Ten</u>		
1.	lowa	9-2	6-2		
2.	Northwestern	6-5	4-4		
	Wisconsin	6-5	4-4		
4.	Nebraska	5-6	3-5		
	Illinois	5-6	3-5		
	Minnesota	5-6	3-5		
7.	Purdue	3-7	2-5		
EAST	DIVISION				
Place	Team	Overall	<u>Big Ten</u>		
1.	Michigan	11-0	8-0		
	Ohio State	11-0	8-0		
3.	Penn State	9-2	6-2		
4.	Rutgers	6-5	3-5		
	Maryland	6-5	3-5		
6.	Michigan State	4-7	2-6		
7.	Indiana	3-8	1-7		
	2023 HUSKE	R HONC	DRS		
BRYCE BENHART, OL • Senior Bowl Watch List BRIAN BUSCHINI, P • Ray Guy Award Watch List • Campbell Trophy Semifinalist ANTHONY GRANT, RB • Senior Bowl Watch List OUINTON NEWSOME, DB • Senior Bowl Watch List • Big Ten Special Teams Player of the Week (Purdue)					
MARCO ORTIZ, LS					

Patrick Mannelly Award Semifinalist

LUKE REIMER, LB

- Lombardi Award Watch List
- Senior Bowl Watch List TY ROBINSON, DL
- Senior Bowl Watch List
- BEN SCOTT, OL
- Rimington Trophy Watch List

Senior Bowl Watch List

JEFF SIMS, QB

Davey O'Brien Award Watch List

2023 HUSKER GAME CAPTAINS

MINNESOTA

• RB Gabe Ervin, OT Bryce Benhart, S Omar Brown, DE Blaise Gunnerson **COLORADO**

 QB Jeff Sims, OG Ethan Piper, LB Luke Reimer, S Isaac Gifford

NORTHERN ILLINOIS

• C Ben Scott, RB Rahmir Johnson, DL Ty Robinson, LB Nick Henrich

LOUISIANA TECH

• RB Anthony Grant, OG Noure Nouili, CB Quinton Newsome, S DeShon Singleton **MICHIGAN**

 OG Ethan Piper, LB M.J. Sherman, S Phalen Sanford, DT Nash Hutmacher ILLINOIS

• WR Marcus Washington, TE Thomas Fidone, CB Tommi Hill, DE Jimari Butler

NORTHWESTERN

• LB Luke Reimer, LB Grant Tagge, OT Turner Corcoran, S Malcolm Hartzog

PURDU

• LB Nick Henrich, LB John Bullock, WR Alex Bullock, FB Janiran Bonner

MICHIGAN STATE

•QB Heinrich Haarberg, OT Bryce Benhart, S Marques Buford Jr.; S Isaac Gifford

MARYLAND

 OT Bryce Benhart, P Brian Buschini, WR Billy Kemp IV, LB Mikai Gbayor WISCONSIN

WISCONSIN

• C Ben Scott, DL Ty Robinson, LB Luke Reimer, PK Timmy Bleekrode



LAST GAME

WISCONSIN 24,	NEBRASKA	17 (OT)
TEAM STATS	NEB	WIS
First Downs	19	19
Rushes-Yards	40-195	40-156
Passes	15-23-1	18-28-0
Passing Yards	169	160
Total Offense	364	316
3rd Downs	5-of-12	7-of-15
Turnovers	1	0
Penalties	7-54	4-45
Time of Possession	31:20	28:40

NU RUSHING LEADERS

Chubba Purdy–14 carries, 105 yards, TD Emmett Johnson–13 carries, 50 yards Anthony Grant–12 carries, 45 yards

NU PASSING LEADER

Chubba Purdy-15-23-1, 169 yards, TD

NU RECEIVING LEADERS

Billy Kemp IV–8 catches, 43 yards Thomas Fidone II–3 catches, 23 yards Jaylen Lloyd–58-yard TD reception

NU DEFENSIVE LEADERS

Marques Buford Jr.–9 UT, AT, 10 TT, 1.5 TFL Isaac Gifford–6 UT, 2 AT, 8 TT Javin Wright–4 UT, 2 AT, 6 TT Nick Henrich–3 UT, 2 AT, 5 TT Luke Reimer–3 UT, 1 AT, 4 TT, 1-6 sack

NU SPECIAL TEAMS LEADERS

Tristan Alvano–2-2 PAT, game-tying FG

NOTING LAST WEEK'S GAME

- Chubba Purdy opened the scoring with a 55-yard touchdown run on the opening drive, giving Nebraska three TD runs of 50 yards or more by quarterbacks this season, one by each of the three starters.
- Purdy had a Nebraska season-high 274 yards of total offense, including 169 passing yards and a career-high 105 rushing yards.
- Nebraska scored 14 points in the first quarter, after entering the game with 13 first-quarter points this season.
- Freshman receiver Jaylen Lloyd caught a 58-yard touchdown pass in the second quarter, marking his second touchdown of the season. Both of his TDs have covered more than 50 yards, with his first TD a 73yard touchdown against Purdue.
- Bryce Benhart made his 40th career start-all at right tackle. Benhart is the third offensive lineman in school history to make 40 career starts, joining Jeremiah Sirles (41) and Brenden Jaimes (40).
- Senior receiver Billy Kemp IV caught eight passes for 43 yards, setting a season high in receptions, bettering his five catches against both Colorado and Louisiana Tech.
- Senior running back **Anthony Grant** rushed 12 times for 45 yards in the game. His 45 rushing yards gave Grant 1,324 rushing yards at Nebraska, moving him into the top 50 on the Husker career rushing list.
- Safety Marques Buford Jr. finished with a career-high 10 tackles, including 1.5 tackles for loss. The TFL total tied his career high, set last week against Maryland.

RHULE IN FIRST SEASON LEADING HUSKER PROGRAM

Matt Rhule is in his first season at Nebraska in 2023. Rhule is in his eighth season as a college head coach and 11th season overall after previously leading programs at Temple (2013-16) and Baylor (2017-19) along with a stint as head coach of the NFL's Carolina Panthers (2020-22).

- Rhule owns a career record of 52-49 as a college head coach. Including his time in the NFL, Rhule is 63-76 as a head coach.
- He has a proven record as a program builder. Rhule led both Temple and Baylor to the highest win totals in program history in his third season at each school.
- Rhule guided Temple to a pair of trips to the American Athletic Conference title game, the first two appearances in the league title game in school history. His 2016 Owl team won the school's first conference title in nearly 40 years.
- Rhule led Temple to back-to-back bowl games for the first time in school history in 2015 and 2016. He built the foundation for Temple to appear in five straight bowls from 2015 to 2019.
- At Baylor, Rhule became the first head coach in Power Five history to take a team from 11 losses to 11 victories in two or fewer seasons.
- The 2019 Baylor team set a school record for wins with 11 and the Bears' 9-0 start was the best in school history.
- Rhule is one of just seven current FBS head coaches to have experience as an NFL head coach.

FORMER NFL HEAD COACHES IN THE FBS

- » Jim Harbaugh, Michigan
- » Chip Kelly, ŪCLA
- » Lane Kiffin, Ole Miss
- » Jim Mora Jr., UConn
- » Matt Rhule, Nebraska
- » Nick Saban, Alabama
- » Greg Schiano, Rutgers

NINE NEW FACES AMONG 10 FULL-TIME ASSISTANTS

Nine of Nebraska's 10 full-time assistant coaches are in their first season on the Husker sideline in 2023, with offensive line coach **Donovan Raiola**, in his second season at Nebraska. Including Head Coach Matt Rhule, nine of 11 full-time coaches have experience at both the college and NFL levels.

- Offensive coordinator Marcus Satterfield also guides the Husker quarterbacks. Satterfield is in his 12th season as an offensive coordinator, including the 2021-22 at South Carolina. He also owns two seasons of experience as a head coach, leading Tennessee Tech in 2016 and 2017.
- Running backs coach **E.J. Barthel** has three seasons of prior experience on Rhule's staffs at Temple and Carolina. Most recently, he guided the UConn running backs in 2022, helping the Huskies rank as one of the most improved teams in the country.
- Josh Martin was promoted to tight ends coach in July of 2023. He boasts previous experience as a tight ends coach at SMU (2018-21) and Arizona State (2015). Martin helped a pair of tight ends become NFL Draft picks in his four seasons at SMU.
- **Garret McGuire** coaches the Husker receivers. McGuire played for Rhule at Baylor and served on his Panthers' staff. Garret is the son of Texas Tech head coach Joey McGuire.
- The defensive staff is led by coordinator **Tony White**. He has 15 seasons as a full-time assistant at the FBS level, including the previous three seasons as the defensive coordinator at Syracuse. White led the Orange to back-to-back top-25 total defense rankings in 2021 and 2022, one of only 12 programs nationally to achieve that statistical milestone.
- Evan Cooper has served on Rhule's staff at each of his four head coaching stops. Cooper served as a defensive backs coach with the Panthers and at Baylor and also brings an extensive player personnel and evaluation background to the staff.
- **Rob Dvoracek** leads the linebackers. He played for Rhule at Temple before coaching with the Owls. Dvoracek also went on to be a part of Rhule's staffs at both Baylor and in the NFL.
- Defensive line coach **Terrance Knighton** spent the past two seasons working on Rhule's staff with the Panthers. Knighton owns the most accomplished playing career among Nebraska's coaches, starting 96 games during his seven-year career as an NFL defensive lineman.
- Ed Foley serves as the Huskers' special teams coordinator. He is the most experienced member of the coaching staff, heading into his 35th year of coaching this fall. Foley has been with Rhule at each of his three previous stops, and Foley also has head coaching experience, leading Fordham for two seasons and twice serving as Temple's interim head coach.



	NATION'S MOST IMPROVED RUSHING DEFENSES					
RK	TEAM	2023 YPG	2022 YPG	DIFFERENCE		
1.	Arizona	101.1	209.1	-108.0		
2.	Texas A&M	102.4	208.8	-106.4		
3.	Nebraska	86.5	189.1	-102.6		
4.	SMU	112.0	203.6	-91.6		

BLACKSHIRTS FLEXING MUSCLES IN 2023

Nebraska's defense has been excellent in 2023, ranking among the Big Ten's best teams in defending the run and pressuring the passer. Nebraska also boasts one of the nation's most improved defenses under first-year Head Coach Matt Rhule and defensive coordinator Tony White.

- The Husker defense ranks sixth in the Big Ten and 15th nationally in total defense, allowing 307.7 yards per game. The total defense average is a 106.7-yard improvement when compared to 2022, when Nebraska allowed 414.4 yards per game.
- Nebraska is on track for its best total defense average in its time in the Big Ten and its best since allowing 306.8 yards per game in 2010.
- Nebraska ranks 10th nationally in allowing only 4.70 yards per play. NU allows 2.83 yards per opponent rushing attempt, which ranks sixth in the country.
- Northern Illinois managed just 149 total yards in the Huskers' 35-11 victory on Sept. 16. The Huskies had just 87 total yards before the final drive of the game. The 149 total yards were the fewest by a Nebraska opponent since Kansas had 87 yards on Nov. 13, 2010.
- Nebraska held a second opponent to less than 200 yards, limiting Purdue to 195 total yards. It
 marked the first conference opponent Nebraska held to fewer than 200 yards since allowing 199
 at Illinois in 2017.
- Purdue rushed for 96 yards and passed for 99 in the 31-14 Nebraska victory on Oct. 28. It marked the first time since a 2012 win over Minnesota that Nebraska held an opponent to less than 100 yards both rushing and passing.
- The Huskers held back-to-back conference foes to single-digit scoring including Illinois (7) and Northwestern (9). That marked the first time NU held consecutive conference opponents to single digits, since Kansas (3) and Texas A&M (9) in November, 2010. The Huskers held three straight opponents (Illinois, Northwestern, Purdue) to less than 15 points for the first time since 2009.
- Nebraska has limited seven of 11 opponents to 14 points or less. That marks the most opponents held to 14 or fewer points since 2009, when Nebraska held 10 of 14 opponents to 14 or less.
- Nebraska held five straight opponents from Oct. 7 to Nov. 11 to 20 or fewer points, marking the first time Nebraska has held five straight opponents to 20 or fewer points since 2009. Wisconsin ended the streak with 24 points against Nebraska, but scored 17 in regulation.
- Opponents have converted 45 percent of red-zone drives into touchdowns. That mark ranks 11th nationally. Nebraska prevented touchdowns on seven straight opponent red zone trips from the Illinois game through the first quarter of the Michigan State game before the Spartans converted a second-quarter trip into a touchdown.

STUFFING THE RUN

The Blackshirt defense has been dominant against the run. Nebraska owns the nation's third-most improved run defense compared to 2022, allowing 102.6 fewer yards per game on the ground.

- Nebraska is second in the Big Ten and fifth nationally in rushing defense, allowing 86.5 rushing yards per game.
- NU has allowed just 25 rushing plays of 10 or more yards, tied for the second fewest nationally.
- Nebraska has held eight opponents to fewer than 100 rushing yards, including five to less than 60 yards–Minnesota (55 yards), Colorado (58), Northern Illinois (26), Louisiana Tech (46), and Illinois (21). Only Michigan, Maryland and Wisconsin have surpassed the century mark.
- Nebraska has held eight opponents to fewer than 100 yards rushing in a season for the first time since holding eight foes to under 100 rushing yards in 2009. The last time Nebraska held nine opponents to under 100 rushing yards was in 1999.
- The four-game streak to start the season was the longest stretch of holding opponents to 100 yards or less rushing since limiting five straight opponents to less than 100 rushing yards in the last two games of the 2003 season and the first three games in 2004.
- Nebraska's four-game streak of holding its opponent to less than 60 yards on the ground was its longest since achieving that milestone in the first four games of the 1999 season.
- Nebraska has 31 sacks, including season-high totals of eight at Colorado and against Northwestern. The 2.82 sacks per game ranks third in the Big Ten and 17th nationally. This marks Nebraska's first season with 30 team sacks since 2013.
- The eight sacks against Colorado and Northwestern were the most by a Nebraska team since the Huskers recorded 9.0 sacks against Texas in the 2009 Big 12 Championship Game.
- Nebraska had 13 tackles for loss against Northwestern, its most since also posting 13 at Illinois in 2019. The last time Nebraska had more than 13 TFL was 16 at Michigan in 2013.

2023	OFFENS	E GAM	E-BY-C	SAME
RUSHIN	G			
GAME	ATT.	YDS.	TD	LONG
MINN	37	181	0	27
CU	41	222	1	57
NIU	44	244	3	20
LT	48	312	3	72
MICH	21	106	1	74
ILL	49	158	2	25
NW	39	163	1	24
PUR	48	155	1	28
MSU	41	154	2	43
MD	40	183	1	29
WISC	40	195	1	55
IOWA				

PASSIN	IG				
GAME	COM-ATT-INT	YDS	TD	LG	SACKS
MINN	11-19-3	114	1	35	3-26
CU	11-22-1	119	1	21	2-14
NIU	14-24-0	158	2	33	1-7
LT	8-18-0	107	1	29	3-24
MICH	14-25-1	199	0	56	4-24
ILL	12-24-1	154	0	39	1-4
NW	8-17-2	85	1	44	0-0
PUR	6-11-0	122	1	73	3-24
MSU	12-28-2	129	0	30	7-41
MD	10-21-4	86	0	25	1-3
WISC	15-23-1	169	1	58	2-10
IOWA					

2023 DEFENSE GAME-BY-GAME

RUSHING	G DEFEN	ISE		
GAME	ATT.	YDS.	TD	LONG
MINN	25	55	0	11
CU	33	58	2	34
NIU	22	26	0	7
LT	21	46	1	14
MICH	51	249	3	21
ILL	19	21	0	10
NW	39	81	0	39
PUR	29	96	0	16
MSU	31	63	0	9
MD	26	101	0	22
WISC	40	156	2	17
IOWA				

PASSING DEFENSE

GAME	COM-ATT-INT	YDS	TD	LG	SACKS
MINN	24-44-1	196	1	20	3-12
CU	32-44-0	396	3	41	8-65
NIU	17-36-1	123	1	18	3-27
LT	27-42-1	292	1	35	0-0
MICH	16-23-0	187	3	29	0-0
ILL	29-47-1	289	1	46	2-5
NW	12-23-1	176	0	66	8-51
PUR	17-33-2	99	1	29	1-11
MSU	15-24-0	232	2	46	3-20
MD	27-40-1	283	1	53	1-11
WISC	18-28-0	160	1	26	2-9
IOWA					

SACKS/	TFL			
GAME	SACKS	YARDS	TFL	YARDS
MINN	3	12	5	19
CU	8	65	11	71
NIU	3	27	5	30
LT	0	0	4	7
MICH	0	0	1	3
ILL	2	5	6	20
NW	8	51	13	62
PUR	1	11	8	35
MSU	3	20	7	29
MD	1	11	8	28
WISC	2	9	5	17
IOWA				



NEBRASKA UNDER RHULE

Overall
vs. AP Ranked Teams0-2
vs. AP Top-10 Teams0-1
vs. Unranked Teams
Home
Road
Neutral0-0
In August
In September
In October
In November
In December
In January0-0
Individual Has 100+ Rushing Yards
Individual Has 100+ Receiving Yards
When Rushing for 200 or More Yards
When Rushing for 300 or More Yards
When Passing for 200 or More Yards 0-0
When Passing for 300 or More Yards 0-0
When Scoring 30 or More Points
When Scoring 40 or More Points
When Allowing 10 or Fewer Points
When Allowing 20 or Fewer Points
When Committing Zero Turnovers
When Winning Turnover Margin
When Scoring First 4-1
When Leading at Halftime
When Trailing at Halftime
Games Decided by 11 Points or More 4-2
Games Decided by 10 Points or Less
Games Decided by 7 Points or Less
Games Decided by 3 Points or Less
Overtime Games0-1

RHULE'S COLLEGE CAREER

Overall 5 vs. AP Ranked Teams. 5 vs. AP Top-10 Teams 7 vs. Unranked Teams. 4 Home 2 Road 2 Neutral. 1 In August 1 In September. 1 In October 1 In November 1 In December. 1 In January 1 Individual Has 100+ Rushing Yards 1 Individual Has 100+ Receiving Yards 1 When Rushing for 200 or More Yards 3 When Rushing for 300 or More Yards 3 When Passing for 300 or More Yards 4 When Scoring 30 or More Points 4 When Scoring 40 or More Points 5 When Allowing 10 or Fewer Points 5 When Committing Zero Turnovers 5 When Committing Zero Turnovers 5 When Noning Turnover Margin 5 When Scoring First 3 When Trailing at Halftime 5 When Traid at Halftime 6 Games Decided by 11 Points or More 3	3-18 0-10 9-31 1-25 2-4 2-2 5-15 8-12 2-4
Games Decided by 11 Points or More 3 Games Decided by 10 Points or Less 1 Games Decided by 7 Points or Less	87-23 5-26 9-22
Games Decided by 3 Points or Less Overtime Games	



POWER FIVE CONFERENCE TEAMS WITH 90+ RUSHING DIFFERENTIAL

TEAM	RUSH OFF.	RUSH DEF.	DIFFERENTIAL
UCLA	202.4	64.6	137.5
Nebraska	186.1	86.5	99.6
Oregon	195.7	96.2	99.5
Penn State	177.9	79.2	98.7
Texas	178.0	82.7	95.3
Utah	178.8	88.5	90.3

DEFENSE KEEPING OPPONENTS OFF SCOREBOARD EARLY IN GAMES

Nebraska's defense has been at its best at the outset of games, making it very difficult for opponents to score in the first quarter. Overall, NU is 19th nationally in scoring defense (18.7 ppg).

- Nebraska has shut out the opponent in the first quarter in seven games this season, holding Minnesota, Colorado, Louisiana Tech, Illinois, Purdue, Maryland and Wisconsin without a firstquarter point. Dating back to last season, Nebraska has shut out 10 of its past 15 opponents in the first quarter.
- Nebraska has allowed a total of 23 first-quarter points this season, which ranks in a tie for sixth in the nation.
- Nebraska allowed just three first-quarter points in five road games this season.
- In its last eight games against Big Ten West opponents, Nebraska has allowed just three firstquarter points (FG by Northwestern, 2023). Nebraska has pitched four first-half shutouts against divisional foes, dating back to last November, including blanking lowa in the first half last season. Nebraska has allowed a total of 26 first-half points in its past eight Big Ten West games.

RUNNING ATTACK POWERS HUSKER OFFENSE

In addition to the success of shutting down the opponents' running game, the Nebraska offense has relied on a powerful running game in 2023. The Huskers are averaging 186.1 rushing yards per game to lead the Big Ten and rank 26th nationally.

- Nebraska rushed for 312 yards in its victory over Louisiana Tech, marking its first 300-yard rushing game since running for 427 yards against Northwestern in 2021.
- The Huskers rushed for 200 yards in three straight games against Colorado, Northern Illinois and Louisiana Tech, marking NU's first time with 200-plus rushing yards in three straight games since 2018 (Northwestern, Minnesota, Bethune-Cookman).
- Nebraska topped 180 rushing yards in each of the first four games, its longest such streak since having five straight games with more than 180 rushing yards in the middle of the 2018 season.
- Quarterback Heinrich Haarberg (157 yards) and running back Anthony Grant (135 yards) each topped the century mark against Louisiana Tech. It marked the first time Nebraska had two players crack 100 rushing yards in the same game since QB Adrian Martinez and RB Dedrick Mills did so against Rutgers in 2020.
- Nebraska has seven rushing plays of 30 yards or more which is tied for fifth nationally. The Huskers had four 30-plus yard runs against Louisiana Tech.
- Nebraska ranks as one of just 10 teams in the nation to rank in the top 30 nationally in both rushing offense and rushing defense. Nebraska is the only Big Ten team in the group.
- Nebraska averages 99.6 more rushing yards per game than it allows to the opposition. Nebraska is one of nine teams in the country and two in the Big Ten (Penn State) with a positive rushing differential of at least 90 yards per game.
- Nebraska's ability to control the football was evident against Purdue when the Huskers opened the scoring with a 15-play, 87-yard drive that consumed 8:52. That was Nebraska's longest drive of the season in terms of plays, yards and time, and it was the longest drive in time for Nebraska since a 9:24 scoring drive against Northwestern in 2017.

PURDY IS THIRD QB TO EARN 2023 START

Nebraska has relied on three starting quarterbacks in 2023, including **Heinrich Haarberg** (8 starts), **Jeff Sims** (2 starts) and **Chubba Purdy** (1 start). Purdy was the most recent starter for the Huskers, compiling a Nebraska individual season-high 274 yards of total offense in an overtime loss at Wisconsin.

- This marks the first time since the 2013 season Nebraska has utilized three different starting quarterbacks in a season. In that year, Taylor Martinez, Tommy Armstrong Jr., and Ron Kellogg III all started games under center.
- Purdy opened the scoring at Wisconsin with a 55-yard touchdown run. It gave each of Nebraska's starting quarterbacks a touchdown run of at least 50 yards this season. Sims had a 57-yard TD run at Colorado and Haarberg scored on a 72-yard scamper against Louisiana Tech.
- Haarberg started the previous eight games before the Wisconsin game, leading Nebraska to a 5-3
 record. He guided wins over Northern Illinois and Louisiana Tech in his first two starts, and was the
 first Husker quarterback to win his first two starts since Tommy Armstrong did the same in 2013.





ACTIVE FBS RECEPTION LEADERS				
RK	PLAYER	TEAM	GAMES	CATCHES
1.	Smoke Harris	Louisiana Tech	61	307
2.	Jacob Cowing	Arizona	56	300
	Joshua Cephus	UTSA	62	300
4.	Zakhari Franklin	Ole Miss	50	266
5.	Malachi Corley	Western Kentucky	47	249
6.	LaJohntay Wester	Florida Atlantic	44	248
7.	Jalon Calhoun	Duke	59	244
	Sam Pinckney	Coastal Carolina	57	244
9.	Tory Horton	Colorado State	44	230
10.	Khaleb Hood	Georgia Southern	62	229
11.	Billy Kemp IV	Nebraska	60	223

- Haarberg accounted for 256 yards of total offense in his first start–a 35-11 win over Northern Illinois, including 98 rushing yards and 158 passing yards. He also had three total touchdowns, two through the air and one rushing score. He was the first Husker quarterback to have three total touchdowns in his first career start at Nebraska since Adrian Martinez had three touchdowns against Colorado in 2018.
- Haarberg had a season-high 264 yards of total offense against Louisiana Tech (157 rushing, 107 passing). His 157 rushing yards were the most by a Husker quarterback since Adrian Martinez also rushed for 157 yards at Rutgers in the 2020 regular-season finale. It was the 18th time in school history a quarterback has topped 150 rushing yards.
- Haarberg had three runs of better than 30 yards against Louisiana Tech, including a 72-yard touchdown run and runs of 43 and 32 yards. He has a total of five runs of 25 yards or more.
- Haarberg is the first Nebraska native to start at quarterback for the Huskers since Noah Vedral started games against Indiana and Minnesota in 2019. Haarberg is just the fourth Nebraska native to start a game at quarterback since 2002 (Vedral, Ryker Fyfe, Ron Kellogg III). Omaha native Eric Crouch started 42 games at quarterback for Nebraska from 1998 to 2001.
- Haarberg was the first Nebraska native to start and win a game since Fyfe led Nebraska to a 28-7 win over Maryland in 2016, and first native Nebraskan to win multiple games at quarterback since Crouch.

KEMP RANKS AMONG ACTIVE LEADERS IN CAREER RECEPTIONS

Virginia transfer **Billy Kemp IV** is in his first season at Nebraska as one of the most experienced and accomplished receivers in the country. Kemp played in 50 games, including 25 starts, in five years at Virginia. He was eligible to play this fall after the NCAA granted all UVA players in their final season of eligibility one additional year after a shooting on the Charlottesville campus that killed three football players and led to the cancellation of the final two games of Virginia's 2022 season.

- Kemp caught 192 passes for 1,774 yards and eight touchdowns in his Virginia career. He ranked fourth all-time at Virginia in receptions and 10th in receiving yards.
- Kemp has a team-high 31 catches this season and is 11th among all active FBS players with 223 career receptions, hitting the 200-catch mark against Northern Illinois. He had a season-high eight catches at Wisconsin.
- Kemp has 2,063 receiving yards, and is one of 43 active receivers in the FBS 2,000-yard receiving club.
- Kemp has two touchdowns this season, a touchdown catch against Northern Illinois and a nineyard TD run against Louisiana Tech. It was his first career collegiate touchdown run, and his 10th overall touchdown.
- Kemp was injured in the second quarter of Nebraska's win over Northwestern and missed the Purdue contest. He returned only for special teams duty against Michigan State, and has returned to the offense the past two games.

REIMER AIMS TO CLIMB NEBRASKA'S ALL-TIME TACKLES LIST

Linebacker **Luke Reimer** was Nebraska's leading tackler in both 2021 and 2022, recording 194 tackles in 22 games in those seasons. Reimer has amassed 283 tackles with 8.0 sacks and 21.5 tackles for loss in his career. Reimer was one of 80 FBS players named to the Lombardi Award preseason watch list. Reimer has 38 tackles in eight games this season, while missing two games (Michigan, Illinois) because of injury.

• With 283 career tackles, Reimer is fourth in career tackles among Big Ten players, trailing only lowa's Nick Jackson, Michigan State's Cal Halady and Northwestern's Bryce Gallagher. Reimer was the only returning Big Ten player with 220 or more tackles entering 2023.

NEBRASKA FOOTBALL FACTS

HISTORY

Season of Football134th	1
All-Time Games Played1,380)
National Ranking in All-Time Wins8th	1
All-Time Bowl Appearances53	3
National Ranking in Bowl Appearances7th	1

CHAMPIONSHIPS

RECORD BREAKDOWN

All-Time Record	917-423-40
All-Time Bowl Record	
Home Games	559-172-20
Memorial Stadium	432-149-13
Record in August	14-3-0
Record in September	
Record in October	
Record in November	310-177-15
Record in December	24-15-0
Record in January	14-21-0
Record in February	
In Overtime	
At Night	105-48-3
When Scoring 35+ Points	377-11
When Allowing 10 Points or Less.	
vs. Big Ten Teams	130-129-9
» In Big Ten Play (since 2011)	50-61
» Home	27-27
» Away	23-32
» Neutral	0-2
vs. Ranked Teams	105-145-3
» Home	51-49-0
» Away	28-69-3
» Neutral	
» as No. 1 Team	46-7-1

STREAKS

Consecutive Games Scoring a Point
Consecutive Home Games Scoring a Point 364
Consecutive Home Sellouts
Record in Sellout Streak
» vs. Ranked Teams47-38

INDIVIDUAL HONORS

College Football Hall of Fame Players20
College Football Hall of Fame Coaches6
First-Team All-Americans
Unanimous All-Americans54
Academic All-Americans*108
NCAA Top Ten Award Winners*9
Heisman Trophy Winners3
Walter Camp Award Winners
Maxwell Trophy Winners1
Outland Trophy Winners*9
Lombardi Trophy Winners5
Butkus Award Winners1
Johnny Unitas Golden Arm Award Winners 1
Davey O'Brien Award Winners1
Rimington Award Winners1
Bednarik Award Winners1
Nagurski Trophy Winners1
Retired Jerseys
First-Team All-Conference Selections 521

*Total leads the nation

CHARTING THE HUSKERS

ALL-TIME WINS				
RK.	SCHOOL	WINS		
1.	Michigan	1,000		
2.	Ohio State	964		
3.	Alabama	963		
4.	Notre Dame	947		
5.	Texas	946		
6.	Oklahoma	943		
7.	Penn State	929		
8.	Nebraska	917		

CONFERENCE TITLES

RK.	SCHOOL	TITLES
1.	Oklahoma	50
2.	Nebraska	46
3.	Michigan	44

AP NATIONAL TITLES

RK.	SCHOOL	TITLES
1.	Alabama	12
2.	Notre Dame	8
3.	Oklahoma	7
4.	Miami	5
	Ohio State	5
	USC	5
t-7.	Nebraska	4

COACHES POLL NATIONAL TITLES

RK.	SCHOOL	TITLES
1.	Alabama	11
2.	Oklahoma	6
3.	USC	5
t-4.	Nebraska	4

BOWL APPEARANCES

RK.	SCHOOL	APP.
1.	Alabama	70
2.	Texas	58
3.	Georgia	57
4.	Oklahoma	56
5.	Tennessee	55
6.	USC	55
t-7.	Nebraska	53

HEISMAN TROPHY WINNERS

RK.	SCHOOL	WINNERS
1.	Notre Dame	7
	Ohio State	7
	Oklahoma	7
	USC	7
5.	Alabama	4
t-6.	Nebraska	3

NFL DRAFT PICKS

RK.	SCHOOL	PICKS
1.	Notre Dame	525
2.	USC	524
3.	Ohio State	485
4.	Oklahoma	414
5.	Michigan	401
	Alabama	401
7.	Penn State	381
8.	LSU	375
9.	Florida	373
10.	Georgia	371
11.	Nebraska	368



RK 1. 2. **4.** 5.

CAREER TACKLE LEADERS AMONG BIG TEN PLAYERS			
C	PLAYER	TEAM	CAREER TACKLES
	Nick Jackson	lowa	441
	Cal Haladay	Michigan State	297
	Bryce Gallagher	Northwestern	287
	Luke Reimer	Nebraska	283
	Tommy Eichenberg	Ohio State	259

• Reimer ranks sixth in school history with his 283 career tackles. With one tackle against Iowa he would move into the top five, and he is just four tackles from the No. 3 spot on the all-time tackles chart.

HUSKERS WITH 300 CAREER TACKLES

- » Barrett Ruud, Linebacker (432 tackles, 2001-04)
- » Jerry Murtaugh, Linebacker (342 tackles, 1968-70)

PROGRESS TRACKER: REIMER ON NEBRASKA'S ALL-TIME TACKLES LIST

- » Current Rank: 6th (283)
- » Tackles Needed to Reach 5th Place: 1 (284)
- » Tackles Needed to Reach 3rd Place: 4 (287)

GIFFORD LEADING NEBRASKA SECONDARY

Safety **Isaac Gifford** has established himself as a difference maker in the Nebraska secondary in 2023, leading the team with 75 tackles, including 6.5 tackles for loss. The Lincoln native is among the Big Ten leaders in pass breakups (10th) and passes defended per game (15th).

- Gifford's 75 tackles this season mark the first time a Nebraska defensive back has totaled 75 or more tackles since safety Nathan Gerry had 79 in 13 games in 2015.
- Gifford has been at his best in recent weeks. He had a five-game stretch with at least seven tackles, including a season-high 10 tackles against Purdue. It marked the second double-figure tackle effort of his career. Gifford has eight games this season with at least seven tackles, most recently an eight-tackle effort at Wisconsin.
- Gifford has a team-high seven pass breakups and 0.73 passes defended per game. He had a career-high three PBU in a 20-7 win at Illinois.
- Gifford's 6.5 tackles for loss rank first among Big Ten defensive backs.
- Gifford was among the top Blackshirts in 2022, recording 70 tackles, including 43 solo stops a year ago.

HUTMACHER A BEAR FOR HUSKER OPPONENTS

Junior nose tackle **Nash Hutmacher** has emerged as one of the Big Ten's most dominant defensive linemen in 2023. The "Polar Bear" has recorded 36 tackles, including four sacks and a team-high 7.5 tackles for loss. Hutmacher's 7.5 tackles for loss are second among Big Ten interior defensive linemen.

- Hutmacher produced perhaps the most dominant game of his career against Northwestern. The South Dakota native had a career-high seven tackles, including 2.5 sacks.
- Hutmacher's sacks against Northwestern made a huge impact for a defense that recorded eight sacks, 13 TFL and limited the Wildcats to 81 rushing yards.
- Overall, Hutmacher had a hand in four sacks in the Northwestern game. The first came on the Wildcats' opening drive, forcing Northwestern out of field goal range. The second came after the Wildcats took possession on the Nebraska 13, and forced Northwestern to settle for a field goal. His final sack of the game came after the Wildcats reached the Nebraska 5 in the fourth quarter and once again forced a field goal to keep Nebraska's lead at eight points.
- Hutmacher had four tackles against Maryland, and was part of two TFL, including a fourth-down stop to end a second-half Maryland scoring threat.

T-ROB A MONSTER FOR HUSKER DEFENSE

Defensive lineman Ty Robinson has been a leader of the Nebraska defense for the past three seasons, and has shown his dominance in 2023.

- The Arizona native has 27 tackles this season, including four tackles for loss and a sack, helping Nebraska rank in the top five nationally in rushing defense.
- Robinson was dominant against Maryland, registering a career-high seven tackles, including 1.5 tackles for loss. He also had two pass breakups and a fumble recovery against the Terrapins.
- Robinson had a pair of quarterback hurries against Maryland and has a team-high nine pressures on the season. He ranks fourth on the team with five pass breakups.
- Robinson has played in 46 career games as a Husker, including 33 career starts for the Blackshirts.

BENHART LEADS VETERAN OFFENSIVE LINE

Nebraska's offensive line was its most veteran group entering 2023. Despite key injuries, the group remains NU's most experienced unit, with 177 career starts, including 150 at Nebraska.

- **Bryce Benhart** has started all 11 games at right tackle and has 40 career starts. The Minnesota native has started 40 of 42 games at right tackle since the start of the 2020 season.
- Benhart made his 40th career start at Wisconsin, the most ever by a Nebraska right tackle, and he is one of just three Nebraska offensive linemen to make 40 career starts. Behnhart joined Jeremiah Sirles (41 career starts from 2010 to 2013), and Brenden Jaimes (40 starts from 2017 to 20) as the only Nebraska linemen in the 40-start category.
- Arizona State transfer Ben Scott and fifth-year senior Nouredin Nouili also bring extensive experience to the line. Scott made 28 starts for the Sun Devils the previous three seasons with starting experience at center (11 starts) and right tackle (17 starts). Scott has started 10 games at center this season. Nouili started the last seven games in 2021 at left guard, before sitting out the 2022 season. He has returned this fall to start 10 of 11 games at right guard, missing only the Purdue game because of an injury.
- Nebraska lost a pair of veterans midway through the season with injuries to **Turner Corcoran** and **Ethan Piper** against Northwestern. Corcoran had started 31 of 32 games through the Northwestern game, including 30 straight, with 26 starts at left tackle, three starts at left guard and two starts at right tackle. Piper has started 25 games at left guard in his career.

NEWCOMERS MAKE IMMEDIATE IMPACT FOR HUSKERS

Nebraska has featured many new faces in prominent roles in the 2023 season. A total of 25 players have made their first starts at NU in 2023, including eight players in their first year in the program.

- Three true freshmen have made at least four starts, place-kicker **Tristan Alvano (11)**, defensive end **Cameron Lenhardt (4)** and receiver **Malachi Coleman (5)**.
- Lenhardt was only the ninth Husker true freshman (excluding kickers) to start a season opener since freshmen regained eligibility in 1972.
- Lenhardt joined Maliek Collins as the only true freshmen defensive linemen to start a game for Nebraska since freshmen regained eligibility in 1972. Collins started one game as a true freshman during the 2013 season, earning a start in the 2014 Gator Bowl.
- Lenhardt made his presence known early in the season, particularly at Colorado. He recorded 2.0 sacks against the Buffs, becoming the first Husker true freshman with two sacks in a game since Barry Turner had two sacks at Baylor in 2005. Lenhardt missed two games because of injury at mid-season but has returned to full speed in recent weeks, and has 15 tackles, 3.0 sacks and 5.0 TFL this season.
- Lenhardt is one of four true freshmen to see action in the defensive front seven. Princewill Umanmielen has made 17 tackles, including seven against Northwestern. He has 3.5 TFL and had his first career sack against Northwestern. Riley Van Poppel split a sack at Colorado and had a key goal-line stop at Illinois, and Sua Lefotu recovered a fourth-quarter fumble against the Buffs.
- Alvano handles the place-kicking duties and shares kickoff chores. The Omaha native has made eight field goals and all 26 of his PAT attempts, while adding 13 touchbacks on 30 kickoffs. Alvano connected on a 55-yard field goal against Purdue, the longest by Nebraska since 2008 and tied for the second-longest in school history.
- True freshman receiver **Malachi Coleman** has started five games and has seven receptions this season. He had a 44-yard TD reception in the fourth quarter against Northwestern.
- True freshman receiver **Jaylen Lloyd** has played in nine games this season, with one start. He has made the most of his five receptions this season, averaging 34.2 yards per catch. He had a 73-yard touchdown catch in the second quarter against Purdue and a 58-yard TD in the first quarter at Wisconsin.
- Redshirt freshman running back Emmett Johnson has earned starts in five of Nebraska's past six games and has become the Huskers' top runner. Johnson has rushed for better than 50 yards in five straight games, including career highs of 17 carries and 84 yards against Maryland. He had 76 yards against Purdue, while running for a game-sealing 29-yard touchdown. He had 73 yards against Northwestern, and a team-high 57 yards and a touchdown at Michigan State.

SINGLE-DIGIT NUMBERS AWARDED TO 'TOUGHEST' HUSKERS

In a tradition new to Nebraska but familiar to **Matt Rhule**, single-digit jersey numbers were awarded to the team's "toughest" players. The single-digit honorees were chosen through a players-only vote and the players then got to choose which single-digit number they wanted.

The tradition of single-digit numbers being reserved for the chosen few dates back to Rhule's time at Temple.

"I got really tired of having a guy in my program who had spent three years at like No. 47... wanted to wear No. 1 or No. 3, and he had earned it and we would give it to a recruit, " Rhule said during the offseason. "What we decided was (numbers) 1-9, now 0-9, would go to the nine or now 10 'toughest' guys on the team. When I say 'toughest', we define that for the guys, but really the guys who best exemplify what it means to be a Cornhusker. To be accountable, to be dependable, to be tough, hard-working, competitive every single day."

CHARTING THE HUSKERS

CONSECUTIVE HOME SELLOUTS		
RK. SCHOOL SELLOUTS		
1.	Nebraska	396
2.	Oklahoma	149

NATIONAL TITLES SINCE 1970

RK.	SCHOOL	TITLES
1.	Alabama	12
2.	Nebraska	5
	Miami	5

WINS SINCE 1970

RK.	SCHOOL	WINS
1.	Ohio State	511
2.	Oklahoma	508
3.	Alabama	500
4.	Nebraska	483
	Michigan	483

9-WIN SEASONS

RK.	SCHOOL	SEASONS
1.	Alabama	53
2.	Nebraska	50
3.	Oklahoma	49

10-WIN SEASONS

RK.	SCHOOL	SEASONS
1.	Alabama	42
	Oklahoma	42
3.	Michigan	31
4.	Ohio State	30
5.	Nebraska	27

WEEKS RANKED IN AP POLL

RK.	SCHOOL	WEEKS
1.	Ohio State	978
2.	Michigan	915
3.	Oklahoma	894
4.	Alabama	869
	Notre Dame	869
6.	USC	812
7.	Texas	769
8.	Nebraska	730
9.	Penn State	691

WEEKS RANKED NO. 1 IN AP POLL

RK.	SCHOOL	WEEKS
1.	Alabama	140
2.	Ohio State	105
3.	Oklahoma	101
4.	Notre Dame	98
5.	USC	91
6.	Florida State	72
7.	Nebraska	70
8.	Miami	68

BIG TEN FUTURE OPPONENTS

In early October, the Big Ten announced future conference opponents for the 2024 through 2028 seasons. Nebraska will play lowa each season in the five-year cycle and will play each of the other 16 Big Ten schools either two or three times in that span.

2024

Home: Illinois, Rutgers, UCLA, Wisconsin Away: Indiana, Iowa, Ohio State, Purdue, USC

2025

Home: Iowa, Michigan, Michigan State, Northwestern, USC

Away: Maryland, Minnesota, Penn State, UCLA

2026

Home: Indiana, Maryland, Ohio State, Washington

Away: Illinois, Iowa, Michigan State, Oregon, Rutgers

2027

Home: Iowa, Minnesota, Oregon, Purdue, Rutgers Away: Northwestern, Ohio State,

Washington, Wisconsin

2028

Home: Northwestern, Penn State, UCLA, Wisconsin

Away: Iowa, Michigan, Minnesota, Purdue, USC

2024 NEBRASKA SCHEDULE

The Big Ten Conference announced its 2024 schedule on Nov. 2. Nebraska will open conference play with a home game for the first time since 2017. Overall, Nebraska plays five of its first six games at Memorial Stadium.

Nebraska will meet two of the four newest members of the Big Ten in 2024, hosting UCLA (Nov. 2) and traveling to USC (Nov. 16). The 2024 season is the first season without divisions since the Huskers joined the Big Ten in 2011.

2024 Nebraska Football Schedule

- Aug. 31—UTEP
- Sept. 7—Colorado
- Sept. 14—Northern Iowa
- Sept. 21—Illinois
- Sept. 28—at Purdue
- Oct. 5—Rutgers Oct. 12—BYE
- Oct. 19—at Indiana
- Oct. 26—at Ohio State
- Nov. 2—UCLA
- Nov. 9—BYE
- Nov. 16—at USC
- Nov. 23—Wisconsin
- Nov. 29—at Iowa (Friday)

COLLEGE GRADUATES ON NEBRASKA'S ROSTER

Quinton Newsome

• Luke Reimer

• Ty Robinson

• Javin Wright

• Phalen Sanford

Garrett Snodgrass

Marco Ortiz (Florida)

• Ben Scott (Arizona State)

- Bryce Benhart
- Timmy Bleekrode (Furman)
- Brian Buschini
- Joshua Fleeks (Baylor)
- Isaiah Garcia-Castaneda
- Blaise Gunnerson
- Nick Henrich
- Billy Kemp IV (Virginia)

The 10 players listed below were selected by their teammates to be worthy of having a singledigit number this season. In addition to the 10 players below, **Ethan Piper** was selected in the first round of team voting to earn a single-digit number, but NCAA rules prevent offensive linemen from wearing a single-digit number.

NEBRASKA SINGLE-DIGIT JERSEY PLAYERS

- » No. 0 Nash Hutmacher, Defensive Line
- » No. 1 Billy Kemp IV, Wide Receiver
- » No. 2 Isaac Gifford, Defensive Back
- » No. 3 Nick Henrich, Linebacker
- » No. 4 Luke Reimer, Linebacker
- » No. 5 John Bullock, Linebacker
- » No. 6 Quinton Newsome, Defensive Back
- » No. 7 Jeff Sims, Quarterback
- » No. 8 DeShon Singleton, Defensive Back
- » No. 9 Ty Robinson, Defensive Line

16 PLAYING 2023 SEASON AS COLLEGE GRADUATES

Sixteen Huskers are playing this season as college graduates, including 11 players who earned their degrees from Nebraska and five players who joined the Husker program as graduate transfers. In addition to the 16 players who have already graduated, 13 Huskers are on track to earn their

degrees in December of 2023.

NEBRASKA FOOTBALL RECENT ACADEMIC HIGHLIGHTS

- » 16 college graduates on the 2023 roster
- » 3.184 team grade-point average in 2023 spring semester (highest in team history)
- » 92% NCAA Graduation Success Rate (highest in team history)
- » 59 Academic All-Big Ten selections in 2022
- » 161 honor roll selections in the 2022-23 fall and spring semesters

HUSKERS FACING 10 POWER FIVE OPPONENTS

Nebraska opened the 2023 season with a Big Ten road game before three non-conference games. This marked the sixth straight year Nebraska has played its Big Ten opener away from Lincoln.

- Nebraska opened its season with a conference matchup (at Minnesota) for just the 16th time in school history, but for the fourth straight season.
- NU opened with back-to-back road games at Minnesota and Colorado. The Huskers began the season with consecutive road games for the first time since 1995, when second-ranked NU won at Oklahoma State (64-21) and Michigan State (50-10).
- Among the 69 Power Five schools, Nebraska and Stanford were the only teams that played consecutive road games to open the 2023 season.
- The Huskers' first home game against Northern Illinois on Sept. 16 was NU's latest home opener since 1981 (excluding 2020 Covid season).
- The Huskers have played two games against teams ranked at game time, including at No. 22 Colorado (Sept. 9) and No. 2 Michigan (Sept. 30).

NEBRASKA AMONG TOP ALL-TIME PROGRAMS

Nebraska is playing its 134th football season this fall, and the Huskers have historically been one of the top programs in college football history.

- Nebraska ranks eighth in NCAA history with 917 wins and seventh with 53 all-time bowl game appearances.
- NU has won five national championships. The Huskers' four AP national titles (1970, 1971, 1994, 1995) are seventh all-time and NU's four coaches poll titles (1971, 1994, 1995, 1997) rank fourth.
- Nebraska's 46 conference titles rank second in NCAA history.
- Nebraska football has produced more Academic All-Americans (108) and NCAA Top 10 Award winners (9) than any other team in any sport in NCAA history.

HOME OF THE HUSKERS



Memorial Stadium celebrates its 100th year in 2023. In the fall of 1922, a drive for \$430,000 in stadium construction funds was undertaken by faculty, students, alumni and friends of the University.

The stadium was named Memorial Stadium to honor all Nebraskans who served in the Civil and Spanish-American Wars; the 751 Nebraskans who died in World War I; the 3,839 in World War II; the 225 in Korea; the 422 in Vietnam; and those in Iraq.

Construction was completed in a few more than 90 working days and Memorial Stadium was dedicated on Oct. 20, 1923, at the Homecoming game in which Nebraska was held to a scoreless tie by Kansas.

The field at Memorial Stadium was named Tom Osborne Field - after the Huskers' legendary Hall-of-Fame coach - in 1998, one year after Osborne's retirement following 25 years and 255 victories as head coach.

TOP 10 HOME CROWDS

RK.	DATE	OPPONENT	ATT.
1.	Sept. 20, 2014	Miami	91,585
2.	Sept. 14, 2013	UCLA	91,471
3.	Aug. 30, 2014	Fla. Atlantic	91,441
4.	Nov. 29, 2013	lowa	91,260
5.	Sept. 27, 2014	Illinois	91,225
6.	Nov. 22, 2014	Minnesota	91,186
7.	Aug. 31, 2013	Wyoming	91,185
8.	Nov. 2, 2013	Northwestern	91,140
9.	Nov. 1, 2014	Purdue	91,107
10.	Oct. 25, 2014	Rutgers	91,088

TOP 5 SEASON ATTENDANCE

RK.	YEAR	GAMES	TOTAL	AVG.
1.	2014	7	638,744	91,249
2.	2013	8	727,466	90,933
3.	2016	7	631,402	90,200
4.	2015	7	629,986	89,998
5.	2017	7	628,583	89,798

LONGEST HOME WIN STREAKS

RK.	BEGAN	ENDED	WINS
1.	Oct. 19, 1991	Oct. 31, 1998	47
2.	Sept. 28, 1901	Oct. 20, 1906	33
3.	Nov. 27, 1998	Nov. 2, 2002	26
4.	Sept. 27, 1969	Nov. 23, 1972	23
5.	Oct. 3, 1981	Nov. 17, 1984	21

All streaks at Memorial Stadium, except for the 33-game streak from 1901 to 1906.

2023 NEBRASKA SEASON NOTEBOOK

SCHEDULE NOTES

- Nebraska has played three opponents ranked at game time (No. 22 Colorado, Sept. 9; No. 2 Michigan Sept. 30; No 20 Iowa, Nov. 24).
- Nebraska plays a total of seven opponents who played in a bowl game in 2022.
- The Huskers opened the season with back-toback road games at Minnesota (Aug. 31) and Colorado (Sept. 9). Nebraska began a season with consecutive road games for the first time since 1995. Nebraska and Stanford were the only two Power Five programs to open the season with back-to-back road games.
- The Huskers recognized the 100-year anniversary of Memorial Stadium against Northwestern on Oct. 21. The first game played in Memorial Stadium was a 24-0 shutout of Oklahoma on Oct. 13, 1923.
- Nebraska was 3-0 in October, marking its first undefeated October since 2001. It was also Nebraska's first three-game win streak at any point since 2016.

COACHING STAFF NOTES

- Matt Rhule is in his first season at Nebraska in 2023. Rhule is in his 11th season as a head coach after previously leading programs at Temple (2013-16) and Baylor (2017-19) along with a stint as head coach of the NFL's Carolina Panthers (2020-22).
- In his last full season at the collegiate level in 2019, Rhule was named the Sporting News National Coach of the Year and the Big 12 Coach of the Year after leading Baylor to appearances in the Big 12 Championship Game and the Sugar Bowl.
- Rhule built winning programs at Temple and Baylor. After laying the foundation in his first two seasons at each stop, Rhule guided both the Owls and Bears to a school-record win total in his third season, when both teams also played in the conference championship game.
- Seven Husker assistants previously coached on a Rhule staff: Marcus Satterfield (offensive coordinator), Ed Foley (special teams coordinator), E.J. Barthel (running backs), Evan Cooper (secondary/defensive pass game coordinator), Rob Dvoracek (linebackers), Terrance Knighton (defensive line) and Garret McGuire (wide receivers).
- Three Husker assistants are serving on a Rhule staff for the first time: Tony White (defensive coordinator), Josh Martin (tight ends) and Donovan Raiola (offensive line).
- Eight of Nebraska's 11 full-time coaches have experience coaching in the National Football League.

ROSTER NOTES

• Nebraska's roster features 137 players. A player's class reflects the fact that the 2020 season did not count as a year of eligibility.

HUSKER ROSTER CLASS BREAKDOWN

CLASS	TOTAL	<u>% OF ROSTER</u>
Total Freshmen	60	44%
Freshmen	44	32%
Redshirt Freshme	n 16	12%
Sophomores	41	30%
Juniors	26	19%
Seniors	10	7%

- The roster features 73 returning players and 64 newcomers. Nebraska returns a total of 14 starters and 36 letterwinners.
- NU added 20 transfers and 44 true freshmen since the end of the 2022 season. Among the 20 transfers are 15 FBS transfers, three junior college players and two Division II transfers.
- The Huskers added 14 transfers from Power Five programs, including: Florida (3), Georgia (3), Arizona State (1), Baylor (1), Georgia Tech (1), Notre Dame (1), Ole Miss (1), Texas A&M (1), Utah (1) and Virginia (1).
- The roster features players from 28 states and two foreign countries (Canada & Germany).
- Nebraska has had a letterwinner from 47 of the 50 states in its history, missing only Idaho, New Hampshire and Rhode Island.
- States with multiple players on the roster include: Nebraska (52), Texas (11), Georgia (9), Iowa (6), California (5), Florida (5), Arizona (4), New Jersey (4), Pennsylvania (4), Michigan (3), Minnesota (3), Missouri (3), South Dakota (3), Tennessee (3), Colorado (2), Illinois (2), Kansas (2), Louisiana (2), New York (2) and Virginia (2).
- The states of Alabama, Hawaii, Maryland, Mississippi, Montana, Oklahoma, Utah and Washington are each represented with one player on Nebraska's 2023 roster.
- The players wearing a single-digit jersey number (0-9) earned the right to wear that number through a team vote. Offensive lineman Ethan Piper was also selected to wear a single-digit number, but NCAA rules prohibited him from wearing a single-digit number.
- Alex (WR) and John Bullock (LB) were the first brothers to start the same game at Nebraska since 2019. They are the first brothers to start a game on the opposite side of the ball for the Huskers since 1987.

ACADEMIC NOTES

• A total of 16 Huskers are playing the 2023 season as graduates, including players who earned their degree at another institution before transferring to Nebraska.

HUSKERS WHO HAVE EARNED DEGREES

- » Bryce Benhart
- » Timmy Bleekrode
- » Brian Buschini
- » Joshua Fleeks
- » Isaiah Garcia-Castaneda » Phalen Sanford
- » Blaise Gunnerson
- » Nick Henrich
- » Billy Kemp IV
- » Garrett Snodgrass » Javin Wright

» Quinton Newsome

» Marco Ortiz

» Luke Reimer

» Ty Robinson

» Ben Scott

COACHING LEDGER

• Head Coach

CAROLINA PANTHERS (2020-22)

• Head Coach

BAYLOR (2017-2019) • Head Coach

TEMPLE (2013-16) • Head Coach

NEW YORK GIANTS (2012)

Assistant Coach (Assistant OL)

TEMPLE (2006-11)

- Offensive Coordinator (TE)/ Recruiting Coordinator (2011)
- Offensive Coordinator (QB) (2008-10)
- Assistant Coach (QB)/ Recruiting Coordinator (2007)
- Assistant Coach (DL) (2006)

WESTERN CAROLINA (2002-05)

- Assistant Head Coach (OL)/ Running Game Coordinator/ Special Teams (2005)
- Assistant Head Coach (Special Teams/LB) (2003-04)
- Assistant Coach (Special Teams/LB) (2002)

UCLA (2001)

• Assistant Coach (Assistant DL)

BUFFALO (1999-2000)

- Assistant Coach (DL) (2000)
- Assistant Coach (Assistant DL) (1999)

ALBRIGHT [PA.] COLLEGE (1998)

• Assistant Coach (LB)

HEAD COACHING RECORDS

YEAR 2013 2014 2015 2016 4 SEASC	TEAM (ROLE) Temple Temple Temple Temple	RECORD 2-10 6-6 10-4 10-3 28-23
2017	Baylor	1-11
2018	Baylor	7-6
2019	Baylor	11-3
3 SEASC	ONS	19-20
2020	Carolina Panthers	5-11
2021	Carolina Panthers	5-12
2022	Carolina Panthers	1-4
2+ SEAS	ONS	11-27
2023	Nebraska	5-6
1 SEASC	N	5-6
11 CARE	ER SEASONS	63-76
8 COLLE	GE SEASONS	52-49



Matt Rhule has a proven track record as a program builder. In his first two collegiate head coaching jobs at Temple (2013-16) and Baylor (2017-19), Rhule led both the Owls and the Bears to their most victories in school history in just his third season. He also took both teams to the conference championship game in year three.

Rhule took Temple from two wins in his first season to a school-record 10 victories in both his third and fourth seasons with an appearance in the conference championship game both seasons. He then took Baylor from one win in his first season to a school-record 11 victories in his third season and an appearence in the Big 12 Championship Game and the Sugar Bowl.

Over his last five collegiate seasons before taking the Nebraska job (2015-19), Rhule won one conference title, three division titles and produced three seasons with double-digit wins.

TAKING TEMPLE TO NEW HEIGHTS

In his tenure at Temple from 2013 to 2016, Rhule took the Owls to new heights.

- In Rhule's second season in 2014, Temple posted the program's first win over an SEC team since 1938, its first win over a ranked opponent in 16 seasons and the program's largest margin of victory in nearly 50 years.
- Rhule won 10 games in both 2015 and 2016. He is responsible for two of the three 10-win seasons in Temple's 124-year history.
- He also took the Owls to back-to-back bowl games in 2015 and 2016, the first time Temple played in a bowl in consecutive seasons.
- In 2015, Rhule led Temple to the American Athletic Conference Championship Game, the first conference title game in program history.
- The next season, Rhule guided the Owls to their second conference title in program history and the first in nearly 40 years.
- Temple has spent a total of 16 weeks ranked in the 87-year history of the Associated Press top-25 poll. More than half of those top-25 rankings (9) came under Rhule in 2015 and 2016.

AN ENCORE AT BAYLOR

At Temple, Rhule led the Owls to their highest season win total in program history, their first conference championship game appearance and an impressive run in the national rankings. He produced an encore by repeating each of those same feats in three seasons at Baylor.

- Baylor finished with 11 losses in Rhule's first season in 2017 but two years later, he guided the Bears to 11 wins in 2019. Baylor became the first Power Five program to go from 11 losses to 11 wins in two or fewer seasons.
- Baylor won its final two games of the 2018 season and its first nine games of the 2019 campaign. The 11 straight victories marked the second-longest winning streak in school history, while Baylor's 9-0 start in 2019 was the best start in program history.
- In 2019, Rhule led Baylor to its most wins (11) in school history, the Bears advanced to their first Big 12 Championship Game and played in the Sugar Bowl for only the second time in program history.
- Baylor finished with a No. 13 ranking in 2019, the Bears' second-highest final ranking since 1951.





ASSOCIATE HEAD COACH / DEFENSIVE COORDINATOR

- 2022 & 2023 Nominee for Broyles Award (Nation's Top Assistant Coach)
- Defensive Coordinator in the ACC, Big Ten & Pac-12
- Syracuse Ranked in the Top 30 in Total Defense in both 2021 & 2022



MARCUS SATTERFIE COORDINATOR

- 12th Season as an Offensive Coordinator, Plus 2 Seasons as a Head Coach
- In 2022, South Carolina Had the 4th-Highest Scoring Offense in Program History
- Tutored the All-Time Leading Passer at Both Temple & Chattanooga

• Experience as a Collegiate Head Coach,

Offensive Coordinator, Special Teams

• His Special Teams Have Ranked in the

• 30 Blocked Kicks in 7 Seasons as a

Collegiate Special Teams Coach

Top 25 in 4 of His Last 5 College Seasons



1ST YEAR



1ST YEAR



1ST YEAR





- 2 Seasons of NFL Coaching Experience Following a 7-Year NFL Career
- Helped the Carolina Panthers Rank 2nd in the NFL in Total Defense in 2021
- Coached the Only 2 Defensive Linemen in Wagner History Who Went on to the NFL



GARRET MCGUIRE

- Has Coached Tight Ends at Nebraska (2023), SMU (2018-21) & Arizona State (2015)
- Developed 2 Tight Ends into NFL Draft Picks in 4 Seasons at SMU
- Helped Kylen Granson Set an SMU Tight End Record with 14 Career Receiving TDs

CH - WIDE RECEIVERS

• 1st College Coaching Job After 2 Seasons in the NFL to Begin His Coaching Career

• Helped Carolina's DJ Moore Rank 15th in

the NFL in Touchdown Catches in 2022

Son of Texas Tech Head Coach Joey McGuire



1ST YEAR

E. J. BARTHFI ISTANT COACH - RUNNING BACKS

SPECIAL TEAMS COORDINATOR

Coordinator & NFL Assistant

FI) FULL

- Boasts Big Ten Experience at Nebraska, Penn State & Rutgers
- UConn ranked 33rd in Rushing in 2022 While Winning Its Most Games Since 2010
- William & Mary Had the Most Improved Rushing Offense in the FCS in 2019





- Experience at Miami, Baylor, Nebraska & as an NFL Assistant
- Carolina Ranked 2nd in the NFL in Total Defense & 4th in Pass Defense in 2021
- Helped Baylor Rank 5th in Interceptions in 2019 & 18th in Pass Efficiency Defense



2ND YEAR



- Experience Coaching the Offensive Line at Nebraska, Notre Dame & in the NFL
- Has Coached at 2 of the 10 Winningest Programs in College Football History
- Helped the Chicago Bears Advance to the NFL Playoffs in 2 of His 4 Seasons



• Helped Lehigh Rank in the Top 20 in the FCS in Scoring Defense in 2019

SISTANT COACH - LINEBACKERS

Power Five Program or in the NFL

6 of His 7 Seasons Have Been Spent at a

• Helped the Carolina Panthers Rank 2nd

in the NFL in Total Defense in 2021

SCOUTING THE IOWA HAWKEYE



Iowa enters Friday's game with a 9-2 overall record and 6-2 mark in Big Ten contests this season after picking up a 15-13 win against Illinois last weekend. The Hawkeyes have clinched the Big Ten West

and a berth in the conference championship game.

Iowa is averaging 245.4 yards per game, with 126.1 yards per game through the air and 119.3 yards per game on the ground. Deacon Hill has completed 86-of-173 passes for 882 yards, five touchdowns and five interceptions. Nico Ragaini leads Iowa with 24 catches for 213 yards.

Leshon Williams leads the Iowa rushing attack with 668 yards and a touchdown in 11 games this season.

9/2

9/9

9/16

9/23

9/30

10/7

10/14

10/21

11/4

11/11

11/18

11/24

Utah State

at Iowa State

at Penn State

at Wisconsin

at Nebraska

Minnesota

Purdue

Rutgers

Illinois

Michigan State

at Northwestern

Western Michigan W, 41-10

W, 24-14

W, 20-13

W, 26-16

W, 20-14

W, 15-6

L, 12-10

W, 10-7

W, 22-0

11 a.m.

W, 15-13

L, 31-0

Defensively, Iowa is allowing 281.4 yards per game and 12.4 points per game this season. Jay Higgins leads the Hawkeyes with 133 tackles in 11 games, followed by Nick Jackson and Quinn Schulte with 87 and 56 tackles, respectively. Joe Evans has recorded a team-high 10 tackles for loss and 5.5 sacks. Sebastian Castro leads the Hawkeyes with three interceptions and seven pass breakups on the year.

2023 IOWA STAT LEADERS

RUSHING Leshon Williams	ATT. 139	YDS 668	YPC 4.8	YPG 60.7	TD 1	PUNT RET. Cooper DeJean	NO. 21	YDS 241	AVG 11.5	TD 1
Kaleb Johnson	94	385	4.1	55.0	3					TD
Jaziun Patterson	50	191	3.8	23.9	2		NO. \			
						Kaden Wetjen		233	23.3	0
PASSING	CMP-ATT-IN	IT PCT	YDS	YPG	TD	Kaleb Johnson	2	77	38.5	0
Deacon Hill	86-173-5	49.7	882	88.2	5					
Cade McNamara	46-90-3	51.1	505	101.0	4	FIELD GOALS	FG-A	TT	PCT	LG
						Drew Stevens	17-2	23	73.9	53
RECEIVING	REC.	YDS	YPC	YPG	TD					
RECEIVING Erick All	REC. 21	YDS 299	YPC 14.2	YPG 42.7	TD 3	TACKLES	TAC	кт	FL	SCK
						TACKLES Jay Higgins	TAC 133		FL 8.5	SCK 1.0
Erick All	21	299	14.2	42.7	3			3		
Erick All Nico Ragaini	21 24	299 213	14.2 8.9	42.7 19.4	3 0	Jay Higgins	133	3	8.5	1.0
Erick All Nico Ragaini Seth Anderson	21 24 10	299 213 141	14.2 8.9 14.1	42.7 19.4 12.8	3 0 1	Jay Higgins Nick Jackson	133 87 56	3 7 2	8.5 7.0	1.0 3.0
Erick All Nico Ragaini Seth Anderson	21 24 10	299 213 141	14.2 8.9 14.1 11.2	42.7 19.4 12.8	3 0 1	Jay Higgins Nick Jackson Quinn Schulte	133 87 56	3 7 2 6	8.5 7.0 2.5	1.0 3.0 -
Erick All Nico Ragaini Seth Anderson Diante Vines	21 24 10 12	299 213 141 134 AVG	14.2 8.9 14.1 11.2	42.7 19.4 12.8 14.9	3 0 1 1	Jay Higgins Nick Jackson Quinn Schulte Sebastian Castro	133 87 56 48	3 7 2 6 4	8.5 7.0 2.5 5.0	1.0 3.0 -

N	2023	STATIS	TICAL RANKING CO	OMPARI	SON	100
NEB	NAT.	<u>B1G</u>	CATEGORY	B1G	NAT.	IOWA
186.1	26th	1st	Rushing Offense	11th	105th	119.3
131.1	126th	13th	Passing Offense	14th	127th	126.1
317.2	113th	9th	Total Offense	14th	130th	245.4
18.7	118th	12th	Scoring Offense	13th	121st	18.5
86.5	5th	2nd	Rushing Defense	4th	18th	108.4
221.2	58th	9th	Pass Defense	5th	10th	173.0
307.7	15th	6th	Total Defense	4th	7th	281.4
18.7	19th	5th	Scoring Defense	3rd	3rd	12.4
37.0%	86th	8th	3rd-Down Offense	14th	122nd	30.8%
37.0%	51st	8th	3rd-Down Defense	4th	18th	31.1%
69.0%	125th	14th	Red Zone Offense	8th	54th	86.2%
84.8%	79th	10th	Red Zone Defense	2nd	6th	70.8%
37.7	88th	12th	Net Punting	1st	1st	44.9
3.0	119th	12th	Punt Returns	3rd	40th	10.4
7.8	72nd	12th	Punt Return Defense	6th	44th	6.2
22.3	29th	5th	Kickoff Returns	4th	23rd	22.8
17.7	42nd	5th	Kick Return Defense	2nd	13th	15.5
5.0	30th	5th	Penalties	3rd	4th	3.3
42.6	22nd	5th	Penalty Yards	3rd	5th	30.6
13	90th	10th	Turnovers Gained	13th	102nd	12
28	130th	14th	Turnovers Lost	7th	61st	15
-1.36	129th	14th	Turnover Margin	10th	91st	-0.27

HEAD COACH INFORMATION

HEAD COACH **KIRK FERENTZ**

• 25th Season at Iowa

- (195-117 Record)
- 28th Career Season (207-138 Record)

Kirk Ferentz is in his 25th season as the head football coach at the University of Iowa and his 34th season overall with the Hawkeyes. Under Ferentz, the Hawkeyes have earned 20 bowl game invitations since 2001.

Ferentz is the longest tenured head football coach in the nation. Ferentz and former Iowa head coach Hayden Fry are the only head coaches to lead a Division I football program for 20 years, consecutively. With a 63-0 win at Illinois in 2018, Ferentz became just the fifth coach in Big Ten Conference history to win 150 games as a Big Ten head coach.

Prior to serving as the head coach of the Hawkeyes, Ferentz was the offensive line coach in the NFL for Baltimore and Cleveland (1993-98) and the head coach at Maine (1990-92). He also served as the offensive line coach for Iowa from 1981-89.

FERENTZ VS. NEBRASKA

Ferentz will face Nebraska for the 15th time as a head coach on Friday.

Ferentz holds an 8-6 record against the Huskers after falling 24-17 to Nebraska in Iowa City in 2022.

IOWA INFORMATION

Iowa has fielded a football team since 1889 and has an all-time record of 693-574-39. The Hawkeyes have claimed five national titles and 11 Big Ten titles.

The Hawkeyes have an overall bowl record of 20-17-1. Most recently, Iowa picked up a 21-0 win against Kentucky in the Music City Bowl in 2022.

- First Year: 1889
- All-Time Record: 693-574-39
- Bowl Record: 20-17-1
- Big Ten Titles: 11
- National Titles: 5
- Stadium: Kinnick Stadium
- Capacity: 69,250
- Playing Surface: FieldTurf
- Location: Madison, Wis.
- Enrollment: 31,656
- Colors: Black & Gold

THE LAST TIME AN INDIVIDUAL...

OFFENSE

100 YARDS RUSHING

Nebraska: Chubba Purdy (105) at Wisconsin (Nov. 18, 2023) Opponent: Kaleb Johnson (109), at Iowa (Nov. 25, 2022)

200 YARDS RUSHING

Nebraska: Ameer Abdullah (225), vs. Rutgers (Oct. 25, 2014) Opponent: Braelon Allen (228), at Wisconsin (Nov. 20, 2021)

300 YARDS RUSHING

Nebraska: Roy Helu Jr. (307), vs. Missouri (Oct. 30, 2010) Opponent: Melvin Gordon (408), at Wisconsin (Nov. 15, 2014)

4 RUSHING TOUCHDOWNS

Nebraska: Ameer Abdullah (4), at Northwestern (Oct. 18, 2014) Opponent: Melvin Gordon (4), at Wisconsin (Nov. 15, 2014)

MORE THAN 4 RUSHING TOUCHDOWNS

Nebraska: Calvin Jones (6), at Kansas (Nov. 9, 1991) Opponent: Chris Brown (6), at Colorado (Nov. 23, 2001)

300 YARDS PASSING

Nebraska: Casey Thompson (354), at Purdue (Oct. 15, 2022) Opponent: Shedeur Sanders (393), at Colorado (Sept. 9, 2023)

400 YARDS PASSING

Nebraska: Tanner Lee, at Purdue (431), Oct. 28, 2017 Opponent: Kyle Vanstrease (409), Georgia Southern (Sept. 10, 2022)

500 YARDS PASSING

Nebraska: Joe Ganz (510), vs. Kansas State (Nov. 10, 2007) Opponent: Tim Rattay (590), Louisiana Tech (Aug. 29, 1998)

30 COMPLETIONS

Nebraska: Tanner Lee (32), at Purdue (Oct. 28, 2017) Opponent: Shedeur Sanders (31), at Colorado (Sept. 9, 2023)

40 COMPLETIONS

Nebraska: Never Happened **Opponent:** Clayton Thorson (41), at Northwestern (Oct. 13, 2018)

4 PASSING TOUCHDOWNS

Nebraska: Ryker Fyfe (4), at Purdue (Oct. 31, 2015) Opponent: Aidan O'Connell (4), at Purdue (Oct. 15, 2022)

MORE THAN 4 PASSING TOUCHDOWNS

Nebraska: Joe Ganz (7), vs. Kansas St. (Nov. 10, 2007) **Opponent:** J.T. Barrett (5), Ohio State, Oct. 14, 2017

TD PASS BY A NON-QUARTERBACK

Nebraska: De'Mornay Pierson-El (WR), at Northwestern (Oct. 18, 2014) Opponent: Brayden Willis (TE), vs. Oklahoma (Sept. 17, 2022)

10 RECEPTIONS

Nebraska: Trey Palmer (10), vs. Oklahoma (Sept. 17, 2022) Opponent: Smoke Harris (10), vs. Louisiana Tech (Sept. 23, 2023)

100 RECEIVING YARDS

Nebraska: Trey Palmer (165), at Iowa (Nov. 25, 2022) Opponent: Cyrus Allen (102), vs. Louisiana Tech (Sept. 23, 2023)

200 RECEIVING YARDS

Nebraska: Trey Palmer (237), at Purdue (Oct. 15, 2022) Opponent: Jaxon Smith-Njigba (240), vs. Ohio State (Nov. 6, 2021)

3 RECEIVING TOUCHDOWNS

Nebraska: Brandon Kinnie (3), at Oklahoma State (Oct. 23, 2010) Opponent: Dezmon Briscoe (3), at Kansas (Nov. 3, 2007)

500 TOTAL OFFENSE YARDS

Nebraska: Joe Ganz (521), at Colorado (Nov. 23, 2007) Opponent: Tim Rattay (568), Louisiana Tech (Aug. 29, 1998)

LONG OFFENSIVE PLAYS

60-69 YARD RUN

Nebraska: Trey Palmer (60), at Purdue (Oct. 15, 2022) Opponent: Dillon Gabriel (61), vs. Oklahoma (Sept. 17, 2022)

70-79 YARD RUN

Nebraska: Josh Fleeks (74, TD), vs. Michigan (Sept. 30, 2023) **Opponent:** Braelon Allen (71, TD), at Wisconsin (Nov. 20, 2021)

80-89 YARD RUN

Nebraska: Zavier Betts (83, TD), vs. Northwestern (Oct. 2, 2021) **Opponent:** Jonathan Taylor (88, TD), at Wisconsin (Oct. 6, 2018)

90-99 YARD RUN

Nebraska: Taylor Martinez (92, TD), at UCLA (Sept. 8, 2012) Opponent: Ell Roberson (91, TD), Kansas St. (Nov. 16, 2002)

60-69 YARD PASS

Nebraska: Thompson to Palmer (64), at Purdue (Oct. 15, 2022) **Opponent:** Sullivan to Kirtz (66), vs. Northwestern (Oct. 21, 2023)

70-79 YARD PASS

Nebraska: Haarberg to Lloyd (73, TD), vs. Purdue (Oct. 28, 2023) Opponent: Stroud to Smith-Njigba (75), vs. Ohio St. (Nov. 6, 2021)

80-89 YARD PASS

Nebraska: Thompson to Palmer (87, TD), at Iowa (Nov. 25, 2022) **Opponent:** Plummer to Bell (89, TD), at Purdue (Dec. 5, 2020)

90-99 YARD PASS

Nebraska: Armstrong Jr. to Enunwa (99, TD), vs. Georgia (Jan. 1, 2014) Opponent: Montez to Nixon (96, TD), at Colorado (Sept. 7, 2019)

DEFENSE

15 TACKLES

Nebraska: Luke Reimer (15), vs. Northwestern (Aug. 27, 2022) Opponent: Nicario Harper (17), at Illinois (Oct. 6, 2023)

20 TACKLES

Nebraska: Lee Kunz (23), at Oklahoma (Nov. 25, 1977) Opponent: Ryan Greenhagen (31), Fordham (Sept. 4, 2021)* *-opponent school record

3.0 OR MORE SACKS

Nebraska: Randy Gregory (3.0), at Michigan (Nov. 9, 2013) Opponent: Mustaf Johnson (3.0), at Colorado (Sept. 7, 2019)

5 OR MORE TFLs

Nebraska: Ciante Evans (5), vs. Northwestern (Nov. 2, 2013) Opponent: A.J. Epenesa (5), Iowa (Nov. 29, 2019)

5 PASS BREAKUPS

Nebraska: Dicaprio Bootle (5), at Michigan (Sept. 22, 2018) Opponent: Never Happened

2 INTERCEPTIONS

Nebraska: Tommi Hill (2), vs. Purdue (Oct. 28, 2023) Opponent: Tarheed Still (2), and Dante Trader Jr. (2) vs. Maryland (Nov. 11, 2023)

MORE THAN 2 INTERCEPTIONS

Nebraska: Matt O'Hanlon (3), vs. Oklahoma (Nov. 7, 2009) Opponent: Anthony Brown (3), at Purdue (Oct. 31, 2015)

RETURNED AN INTERCEPTION FOR A TOUCHDOWN

Nebraska: Cam Taylor-Britt (38 yds), vs. Iowa (Nov. 29, 2019) Opponent: Jalen Graham (45 yards), Purdue (Oct. 30, 2021)

RETURNED A FUMBLE FOR A TOUCHDOWN

Nebraska: Deontai Williams (26 yards) vs. Penn State (Nov. 14, 2020) **Opponent:** Kyrdran Jenkins (55 yards) vs. Purdue (Oct. 28, 2023)

Huskers.

SPECIAL TEAMS

PUNT RETURN TOUCHDOWN

Nebraska: JD Spielman (76 yds), vs. South Alabama (Aug. 31, 2019) Opponent: Jayden Reed (62 yards), at Michigan State (Sept. 25, 2021)

KICKOFF RETURN TOUCHDOWN

Nebraska: JD Spielman (99 yds), vs. Arkansas St. (Sept. 2, 2017) Opponent: Stephen Bracey (91 yards), at Wisconsin (Nov. 20, 2021)

BLOCKED PUNT

Nebraska: Blaise Gunnerson (1), at Illinois (Oct. 6, 2022) Opponent: James Schott (1), at Michigan State (Nov. 4, 2023)

BLOCKED PUNT RETURNED FOR TOUCHDOWN

Nebraska: Malcolm Hartzog (30 yards), vs. Indiana (Oct. 1, 2022) Opponent: Kyle Fisher (14 yds), vs. Iowa (Nov. 26, 2021)

THE LAST TIME A TEAM...

OFFENSE

300 YARDS RUSHING

Nebraska: vs. Louisiana Tech, Sept. 23, 2023 (312) **Opponent:** vs. Oklahoma, Sept. 17, 2022 (312)

400 YARDS RUSHING

Nebraska: vs. Northwestern, Oct. 2, 2021 (427) Opponent: at Minnesota, Nov. 11, 2017 (409)

500 YARDS RUSHING

Nebraska: at Baylor, Oct. 13, 2001 (641) Opponent: at Wisconsin, Nov. 15, 2014 (581)

300 YARDS PASSING

Nebraska: at Purdue, Oct. 15, 2022 (354) Opponent: at Colorado, Sept. 9, 2023 (396)

400 YARDS PASSING

Nebraska: at Wisconsin, Oct. 6, 2018 (407) Opponent: vs. Georgia Southern, Sept. 10, 2022 (409)

500 YARDS PASSING

Nebraska: vs. Kansas State, Nov. 10, 2007 (519) Opponent: Louisiana Tech, Aug. 29, 1998 (590)

600 YARDS OF OFFENSE

Nebraska: vs. Northwestern, Oct. 2, 2021 (657) **Opponent:** at Purdue, Oct. 15, 2022 (606)

700 YARDS OF OFFENSE

Nebraska: vs. Florida Atlantic, Aug. 30, 2014 (784 yards) Opponent: Never accomplished

50 POINTS

Nebraska: vs. Northwestern, Oct. 2, 2021 (Nebraska won, 56-7) Opponent: Ohio State, Oct. 24, 2020 (Ohio State won 52-17)

60 POINTS

Nebraska: vs. Idaho State, Sept. 22, 2012 (Nebraska won, 73-7) Opponent: at Ohio State, Nov. 5, 2016 (Ohio State won 62-3)

TWO 100-YARD RUSHERS

Nebraska: vs. Louisiana Tech, Sept. 23, 2023 (Haarberg, Grant) Opponent: Illinois, Nov. 21, 2020 (Epstein, Brown)

THREE 100-YARD RUSHERS

Nebraska: vs. Minnesota, Oct. 20, 2018 (Ozigbo, Martinez, Washington) Opponent: Wisconsin, Dec. 1, 2012 (Gordon, Ball, White)

TWO 100-YARD RECEIVERS

Nebraska: at Wisconsin, Nov. 20, 2021 (Allen, Toure) Opponent: Ohio State, Oct. 24, 2020 (Wilson, Olave)

BLOCKED PUNT FOR A SAFETY

Nebraska: Marquel Dismuke (1) vs. Illinois (Nov. 10, 2018) Opponent: Keandre Jones (1), Ohio St. (Nov. 3, 2018)

BLOCKED FIELD GOAL

Nebraska: Elijah Jeudy (1), vs. Purdue (Oct. 28, 2023) Opponent: Jalen McKie (1) & Antonio Jones-Davis (1), No. III. (Sept. 14, 2019)

BLOCKED FG RETURNED FOR TOUCHDOWN

Nebraska: Quinton Newsome (68 yards), vs. Purdue (Oct. 28, 2023) **Opponent:** Never Happened

DEFENSE

POSTED A SHUTOUT

Nebraska: vs. Arizona, Dec. 30, 2009 (33-0) Opponent: Arizona State, Sept. 21, 1996 (19-0)

RECORDED A DEFENSIVE SAFETY

Nebraska: vs. Arizona, Dec. 30, 2009 (33-0) Opponent: Minnesota, Oct. 16, 2021 (23-30)

2 DEFENSIVE TOUCHDOWNS

Nebraska: vs. South Alabama, Aug. 31, 2019 (1 IR, 1 fumble return) Opponent: Northern Illinois, Sept. 16, 2017 (2 interception returns)

4 INTERCEPTIONS

Nebraska: vs. Wyoming, Sept. 10, 2016 (5) Opponent: Maryland, Nov. 11, 2023 (4)

15 TFLs

Nebraska: at Michigan, Nov. 9, 2013 (16) **Opponent:** vs. Oklahoma, Dec. 4, 2010 (17)

7 OR MORE SACKS

Nebraska: vs. Northwestern, Oct. 21, 2023 (8) Opponent: at Michigan State, Sept. 25, 2021 (7)

15 PASS BREAKUPS

Nebraska: Kansas, Oct. 2, 2004 (17) Opponent: Never Happened

MISCELLANEOUS

SAFETY OF ANY KIND

Nebraska: Blocked Punt vs. Illinois (Nov. 10, 2018) Opponent: Sack in End Zone by Minnesota (Oct. 16, 2021)

WAS NOT PENALIZED

Nebraska: at Michigan State, Nov. 4, 2023 **Opponent:** Michigan, Sept. 30, 2023

OVERCAME A HALFTIME DEFICIT TO WIN

Nebraska: at Rutgers, Oct. 7, 2022 (trailed, 13-0, won 14-13) Opponent: Wisconsin, Nov. 18, 2023 (trailed, 14-10, won 24-17, OT)

WON WHEN TRAILING AFTER 3 QUARTERS

Nebraska: at Rutgers, Oct. 7, 2022 (trailed 13-7, won 14-13) **Opponent:** vs. Maryland, Nov. 11, 2023 (trailed 10-7, won 13-10)

OVERTIME GAME

at Wisconsin, Nov. 18, 2023 (Wisconsin won, 24-17)

NEBRASKA OVERTIME WIN

at Iowa, Nov. 28, 2014 (Nebraska won 37-34)

NUMERICAL ROSTER

2023 NEBRASKA FOOTBALL ROSTER

Huskert

	NUMERICAL ROSTE	R	202	J NEBRAS	KA	FC		B	ALL RUSTER
NO.	NAME	POS.	NO.	NAME	POS.	HT.	WT.	YR.	HOMETOWN (HIGH SCHOOL/COLLEGE)
0	Nash Hutmacher	DL	30	Alvano, Tristan	PK	6-1	200	Fr.	Omaha, Neb. (Westside)
1	Billy Kemp IV	WR	83	Appleget, Jake	TE	6-4	235	RFr.	Lincoln, Neb. (Southeast)
2	Isaac Gifford	DB	42	Ballard, Cole	RB	5-11	185	Fr.	Elkhorn, Neb. (South)
3	Nick Henrich	LB	35 47	Barnes, D'Andre Becker, Caden	DB TE	6-0 6-4	175 235	Fr. RFr.	Aurora, Colo. (Regis Jesuit) Omaha, Neb. (Skutt Catholic/Wyoming)
4	Luke Reimer	LB	40	Bell, Demitrius	WR	6-0	175	Fr.	Nashville, Tenn. (McGavock)
5	John Bullock	LB	54 ***	Benhart, Bryce	ÖL	6-9	315	Jr.	Lakeville, Minn. (Lakeville North)
6	Quinton Newsome	DB	96	Black, Leslie	DL	6-6	230	Fr.	Statesboro, Ga. (Statesboro)
7	Jeff Sims	QB	38 *	Bleekrode, Timmy	PK	5-8	190	Sr.	Atlanta, Ga. (Marist School/Furman)
8	DeShon Singleton	DB	87 *	Boerkircher, Nate	TE	6-5	245	So.	Aurora, Neb. (Aurora)
9	Ty Robinson	DL	16 43	Bonner, Janiran	FB LB	6-2 6-1	220 210	R⊢r. So.	Ellenwood, Ga. (Cedar Grove) Grand Prairie, Texas (South Grand Prairie)
10	Jimari Butler	DL	21	Booker III, Michael Bootle II, Dwight	DB	5-9	170	50. Fr.	Miami, Fla. (Palmetto)
10	Heinrich Haarberg	QB	73	Borchers, David	ŌĹ	6-2	305	Fr.	Eldridge, Iowa (North Scott)
11	Joshua Fleeks	WR	14	Borders, Chief	DL	6-4	245	So.	Chicago, Ill. (Heard County [Ga.]/Florida)
11	Cameron Lenhardt	DL	53	Bower, Jacob	LB	6-0	195	Fr.	Rancho Santa Margarita, Calif.
12	Omar Brown	DB	39	Pranch Darak	DP	E 11	185	So.	(Santa Margarita Catholic)
12	Chubba Purdy	QB	78	Branch, Derek Brandl, Jacob	DB OL	5-11 6-3	280	50. Fr.	Lincoln, Neb. (Southeast) Omaha, Neb. (Creighton Prep)
13	Malcolm Hartzog	DB	26	Bretz, Koby	DB	6-2	215	So.	Omaha, Neb. (Westside)
13	Marcus Washington	WR	41	Brown, Elliott	WR	5-11	180	So.	Omaha, Neb. (Elkhorn South)
14	Chief Borders	DL	12 *	Brown, Omar	DB	6-1	200	Sr.	Minneapolis, Minn. (North/Northern Iowa)
14	Rahmir Johnson	RB	88	Buckley, Ru'Quan	DL	6-5	295	So.	Wyoming, Mich. (Godwin Heights)
15	Malachi Coleman	WR	46	Buda, Grant	LB	6-0	220	So.	Lincoln, Neb. (Southwest)
15	Tamon Lynum	DB	24 **	Buford Jr., Marques	DB	5-11	190	Jr.	DeSoto, Texas (TrinityChristian/St.ThomasMore[Conn.]Prep)
16	Janiran Bonner	FB	84	Bullock, Alex	WR	6-2	205	So.	Omaha, Neb. (Creighton Prep)
16	Elijah Jeudy	DL	5 **	Bullock, John	LB	6-0	220	Jr.	Omaha, Neb. (Creighton Prep)
17	Ty Hahn	WR	18 *	Buschini, Brian	Р	6-1	225	Jr.	Helena, Mont. (Capital/Montana)
17	Jack Woche	QB	50	Bustard, Noah	LB	6-1	220	Fr.	Omaha, Neb. (Elkhorn South)
18	Brian Buschini	P	10 *	Butler, Jimari	DL	6-4	245	So.	Mobile, Ala. (Murphy)
18	Princewill Umanmielen	LB	55 25	Carroll-Jackson, Vincent Charles, Jeremiah	DL DB	6-5 6-0	270 160	Fr. Fr.	Harrisburg, Pa. (Central Dauphin East) Arlington, Texas (Arlington Martin)
19	Jaylen Lloyd	WR	36	Closman, Blake	DB	5-9	190	So.	Elkhorn, Neb. (Millard North)
19	Luke Longval	QB	15	Coleman, Malachi	WR	6-4	190	Fr.	Lincoln, Neb. (East)
19	Kaine Williams	LB	23	Collier Jr., Corey	DB	6-1	190	So.	Miami, Fla. (Palmetto/Florida)
21	Dwight Bootle II	DB	53	Connealy, Conor	OL	6-3	230	Fr.	Elkhorn, Neb. (Mount Michael Benedictine)
21	Emmett Johnson	RB	69 **	Corcoran, Turner	OL	6-6	310	Jr.	Lawrence, Kan. (Free State)
22	Gabe Ervin Jr.	RB	54 98	Demma, Korver DePooter, Will	LB LS	6-2 6-0	220 195	Fr. Fr.	Gretna, Neb. (Gretna) Omaha, Neb. (Westside)
22	Ashton Hausmann	DB	85	Doss, Jaidyn	WR	5-11	190	Fr.	Raymore, Mo. (Raymore-Peculiar)
23	Corey Collier Jr.	DB	48	Echternach, Cayden	TE	6-3	230	Fr.	Bennington, Neb. (Bellevue West)
23	Anthony Grant	RB	22 *	Ervin Jr., Gabe	RB	6-0	220	So.	Buford, Ga. (Buford)
24	Marques Buford Jr.	DB	51	Evans-Jenkins, Justin		6-1	315	RFr.	East Orange, N.J. (Irvington)
24	Thomas Fidone II	TE	24 29	Fidone II, Thomas Fields, Eric	TE LB	6-6 6-1	250 195	So. Fr.	Council Bluffs, Iowa (Lewis Central) Ardmore, Okla. (Ardmore)
25	Jeremiah Charles	DB	11	Fleeks, Joshua	WR	6-0	205	Sr.	Dallas, Texas (Cedar Hill/Baylor)
25	Kenneth Williams	RB	82	Garcia-Castaneda, Isaiah		6-0	190	Jr.	Twentynine Palms, Calif. (Twentynine Palms/
26	Koby Bretz	DB							Saddleback College/New Mexico State)
26	Roman Mangini	WR	42	Gbayor, Mikai	LB	6-2	230	So.	Irvington, N.J. (Irvington)
28	Kwinten Ives	RB	2 ***	Gifford, Isaac	DB	6-1	205	Jr.	Lincoln, Neb. (Southeast)
28	Ethan Nation	DB	58 46	Goldman, Mason Goodwin, John	OL TE	6-5 6-3	260 245	Fr. Jr.	Gretna, Neb. (Gretna) Lincoln, Neb. (Lincoln High)
29	Eric Fields	LB	77	Gottula, Gunnar	OL	6-5	295	Fr.	Lincoln, Neb. (Southeast)
29	Trevon Kinchen	RB	23 *	Grant, Anthony	RB	5-11		Sr.	Buford, Ga. (Buford/Florida State/
30	Tristan Alvano	PK						_	New Mexico Military Institute)
30	Randolph Kpai	LB	97 *	Gunnerson, Blaise	DL	6-6	265	So.	Carroll, Iowa (Kuemper Catholic)
30	Javon Kinchen	DB	10 17 *	Haarberg, Heinrich Hahn, Ty	QB WR	6-5 6-2	215 200	So. So.	Kearney, Neb. (Catholic) Johnson, Neb. (Johnson-Brock)
31	Tommi Hill	DB	13 *	Hartzog, Malcolm	DB	5-9	175	So.	Silver Creek, Miss. (Jefferson Davis County)
32	Barron Miles Jr.	WR	22	Hausmann, Ashton	DB	5-11		So.	Roca, Neb. (Norris)
32	Rahmir Stewart	DB	88	Hausmann, Cooper	WR	5-11	185	RFr.	Roca, Neb. (Norris)
33	Javin Wright	LB		Henrich, Nick	LB	6-3	235	Jr.	Omaha, Neb. (Burke)
33	Maurice Mazzccua	RB	80	Herbek, Jacob	DL	6-5	260	Jr.	Grand Island, Neb. (Central Catholic)
34	Barret Liebentritt	FB	31 * 90	Hill, Tommi Hohl, Jacob	DB P	6-0 6-2	195 210	Jr. Jr.	Orlando, Fla. (Edgewater/Arizona State) Lincoln, Neb. (Southwest/Nebraska Wesleyan)
34	Garrett Snodgrass	LB	71	Hood, Jacob	OL	6-8	350	RFr.	Nashville, Tenn. (Hillsboro/Georgia)
35	D'Andre Barnes	DB	0 **	Hutmacher, Nash	DL	6-4	330	Jr.	Oacoma, S.D. (Chamberlain)
35	Trevin Luben	RB	28	lves, Kwinten	RB	6-2	185	Fr.	Beverly, N.J. (Palmyra)
36	Blake Closman	DB	16	Jeudy, Elijah	DL	6-3	280	So.	Philadelphia, Pa. (Northeast/Texas A&M)
36	Taveon Thompson	WR	21 14 ****	Johnson, Emmett	RB	5-11		RFr.	Minneapolis, Minn. (Academy of Holy Angels)
37	Phalen Sanford	DB	14	Johnson, Rahmir	RB	5-10	100	Jr.	Harlem, New York City, N.Y. (Bergen Catholic [N.J.])
38	Timmy Bleekrode	PK	49	Jones, Mason	DB	5-11	185	Fr.	Omaha, Neb. (Burke)
38	Cooper Wilson	DB	1	Kemp IV, Billy	WR	5-9	180	Sr.	Richmond, Va. (Highland Springs/Virginia)
39	Derek Branch	DB	30	Kinchen, Javon	DB		180	Fr.	Miami, Fla. (Lovejoy, Ga.)
39	Gage Wager	P	29 45	Kinchen, Trevon	RB	5-11	215	Fr.	Miami, Fla. (Lovejoy, Ga.)
40	Brice Turner	DB	45 75	Klover, Braden Knaak, Tyler	FB OL	6-2 6-6	235 325	So. RFr.	Wymore, Neb. (Southern) Cottonwood Heights, Utah (Brighton/Utah)
40	Demitrius Bell	WR	74	Knutson, Brock	OL	6-7	305	Fr.	Scottsbluff, Neb. (Scottsbluff)
				,					, , , , ,

							•
30		Kpai, Randolph	LB	6-2	210	So.	Sioux Falls, S.D. (Washington)
92		Lefotu, Sua	DL	6-3	300	Fr.	Bellflower, Calif. (St. John Bosco)
11		Lenhardt, Cameron	DL	6-3	250	Fr.	Staten Island, N.Y. (IMG [Fla.] Academy)
34		Liebentritt, Barret	FB	6-0	235	So.	Omaha, Neb. (Skutt Catholic/Notre Dame)
44			TE	6-3	260	RFr.	
19		Lindenmeyer, Luke		5-10			La Vista, Neb. (Papillion-La Vista)
		Lloyd, Jaylen	WR		160	Fr.	Omaha, Neb. (Westside)
19		Longval, Luke	QB	6-2	200	RFr.	Sioux City, Iowa (East/Iowa Western CC)
35		Luben, Trevin	RB	5-11	205	So.	Wahoo, Neb. (Wahoo)
59	*	Lutovsky, Henry	OL	6-6	325	So.	Crawfordsville, Iowa (Mount Pleasant)
15		Lynum, Tamon	DB	6-2	185	So.	Orlando, Fla. (Evans)
95		Maciejczak, Jason	DL	6-2	320	Fr.	Pierre, S.D. (T.F. Riggs)
67		Mancino, Joey	OL	6-1	295	So.	Holmdel, N.J. (Holmdel)
26		Mangini, Roman	WR	5-10	170	RFr.	Mesa, Ariz. (Desert Ridge)
33		Mazzccua, Maurice	RB	5-8	175	Jr.	Philadelphia, Pa.
							(Neumann-Goretti/West Chester University)
70		Menning, Keegan	OL	6-5	330	So.	Fremont, Neb. (Fremont)
32		Miles Jr., Barron	WR	5-10	175	So.	Montreal, Quebec, Canada (Chandler [Ariz.])
28		Nation, Ethan	DB	5-10	160	Fr.	Roswell, Ga. (Roswell)
	****	Newsome, Quinton	DB	6-1	185	Sr.	Suwanee, Ga. (North Gwinnett)
75		Noonan, Maverick	LB	6-4	235	Fr.	Omaha, Neb. (Elkhorn South)
63	*	Nouili, Nouredin	ÖL	6-4	315	Sr.	Frankfurt, Germany (Norris/Colorado State)
45		Ortiz, Marco	LS	6-4	245	Sr.	Richmond, Va. (Benedictine/Florida)
95		Pankratz, Spencer	PK	6-2	205	So.	Highlands Ranch, Colo. (Valor Christian/Furman)
61		Parrott, Dylan	OL	6-5	330	RFr.	Eldridge, Iowa (North Scott)
49		Pasko, Danny	LB	6-1	210	Fr.	Chicago, Ill. (Lyons Township)
57	***	Piper, Ethan	ÖL	6-3	305	Jr.	Norfolk, Neb. (Norfolk Catholic)
65	*	Prochazka, Teddy	ÖL	6-10		So.	Elkhorn, Neb. (South)
12		Purdy, Chubba	QB	6-2	210	So.	Queen Creek, Ariz. (Perry/Florida State)
	****	Reimer, Luke	LB	6-1	225	Sr.	Ashland, Kan. (Lincoln [Neb.] North Star)
9	***	Robinson, Ty	DL	6-6	310	Jr.	Gilbert, Ariz. (Higley)
52		Rogers, Dylan	LB	6-3	235	Fr.	Cypress, Texas (Cypress Woods)
86	*	Rollins, AJ	DL	6-5	245	So.	Omaha, Neb. (Creighton Prep)
		Komina, Aa		00	20	50.	
			FR	6-0	235	RFr	
40		Ruth, Trevor	FB DB	6-0 6-2	235 175	RFr. Fr	Seward, Neb. (Seward/Nebraska-Kearney)
40 44	***	Ruth, Trevor Safeeullah, Syncere	DB	6-2	175	Fr.	Seward, Neb. (Seward/Nebraska-Kearney) Nashville, Tenn. (IMG [Fla.] Academy)
40	***	Ruth, Trevor					Seward, Neb. (Seward/Nebraska-Kearney) Nashville, Tenn. (IMG [Fla.] Academy) Benkelman, Neb.
40 44 37	***	Ruth, Trevor Safeeullah, Syncere Sanford, Phalen	DB DB	6-2 5-11	175 195	Fr. Sr.	Seward, Neb. (Seward/Nebraska-Kearney) Nashville, Tenn. (IMG [Fla.] Academy) Benkelman, Neb. (Dundy County-Stratton/Hastings College)
40 44 37 66	***	Ruth, Trevor Safeeullah, Syncere Sanford, Phalen Scott, Ben	DB DB OL	6-2 5-11 6-5	175 195 305	Fr. Sr. Jr.	Seward, Neb. (Seward/Nebraska-Kearney) Nashville, Tenn. (IMG [Fla.] Academy) Benkelman, Neb. (Dundy County-Stratton/Hastings College) Honolulu, Hawaii (St. Louis/Arizona State)
40 44 37 66 79	***	Ruth, Trevor Safeeullah, Syncere Sanford, Phalen Scott, Ben Seagren, Grant	DB DB OL OL	6-2 5-11 6-5 6-6	175 195 305 260	Fr. Sr. Jr. Fr.	Seward, Neb. (Seward/Nebraska-Kearney) Nashville, Tenn. (IMG [Fla.] Academy) Benkelman, Neb. (Dundy County-Stratton/Hastings College) Honolulu, Hawaii (St. Louis/Arizona State) Oakland, Neb. (Oakland-Craig)
40 44 37 66 79 48	***	Ruth, Trevor Safeeullah, Syncere Sanford, Phalen Scott, Ben Seagren, Grant Sherman, MJ	DB DB OL OL LB	6-2 5-11 6-5 6-6 6-3	175 195 305 260 250	Fr. Sr. Jr. Fr. Jr.	Seward, Neb. (Seward/Nebraska-Kearney) Nashville, Tenn. (IMG [Fla.] Academy) Benkelman, Neb. (Dundy County-Stratton/Hastings College) Honolulu, Hawaii (St. Louis/Arizona State) Oakland, Neb. (Oakland-Craig) Baltimore, Md. (St. John's College[D.C.]/Georgia)
40 44 37 66 79 48 7		Ruth, Trevor Safeeullah, Syncere Sanford, Phalen Scott, Ben Seagren, Grant Sherman, MJ Sims, Jeff	DB DB OL OL LB QB	6-2 5-11 6-5 6-6 6-3 6-4	175 195 305 260 250 220	Fr. Sr. Jr. Jr. Jr. Jr.	Seward, Neb. (Seward/Nebraska-Kearney) Nashville, Tenn. (IMG [Fla.] Academy) Benkelman, Neb. (Dundy County-Stratton/Hastings College) Honolulu, Hawaii (St. Louis/Arizona State) Oakland, Neb. (Oakland-Craig) Baltimore, Md. (St. John's College[D.C.]/Georgia) Jacksonville, Fla. (Sandalwood/Georgia Tech)
40 44 37 666 79 48 7 8	***	Ruth, Trevor Safeeullah, Syncere Sanford, Phalen Scott, Ben Seagren, Grant Sherman, MJ Sims, Jeff Singleton, DeShon	DB DB OL OL LB QB DB	6-2 5-11 6-5 6-6 6-3 6-4 6-3	175 195 305 260 250 220 205	Fr. Sr. Jr. Fr. Jr. Jr. Jr.	Seward, Neb. (Seward/Nebraska-Kearney) Nashville, Tenn. (IMG [Fla.] Academy) Benkelman, Neb. (Dundy County-Stratton/Hastings College) Honolulu, Hawaii (St. Louis/Arizona State) Oakland, Neb. (Oakland-Craig) Baltimore, Md.(St. John's College[D.C.]/Georgia) Jacksonville, Fla. (Sandalwood/Georgia Tech) Amite, La. (St. Helena/Hutchinson [Kan.] CC)
40 44 37 66 79 48 7 8 62		Ruth, Trevor Safeeullah, Syncere Sanford, Phalen Scott, Ben Seagren, Grant Sherman, MJ Sims, Jeff Singleton, DeShon Sledge, Sam	DB DB OL LB QB DB OL	6-2 5-11 6-5 6-6 6-3 6-4 6-3 6-3	175 195 305 260 250 220 205 285	Fr. Sr. Jr. Jr. Jr. Jr. Fr .	Seward, Neb. (Seward/Nebraska-Kearney) Nashville, Tenn. (IMG [Fla.] Academy) Benkelman, Neb. (Dundy County-Stratton/Hastings College) Honolulu, Hawaii (St. Louis/Arizona State) Oakland, Neb. (Oakland-Craig) Baltimore, Md.(St. John's College[D.C.]/Georgia) Jacksonville, Fla. (Sandalwood/Georgia Tech) Amite, La. (St. Helena/Hutchinson [Kan.] CC) Omaha, Neb. (Creighton Prep)
40 44 37 66 79 48 7 8 62 81	*	Ruth, Trevor Safeeullah, Syncere Sanford, Phalen Scott, Ben Seagren, Grant Sherman, MJ Sims, Jeff Singleton, DeShon Sledge, Sam Smith Flores, Ismael	DB DB OL LB QB DB OL TE	6-2 5-11 6-5 6-6 6-3 6-4 6-3 6-3 6-3 6-4	175 195 305 260 250 220 205 285 225	Fr. Sr. Jr. Jr. Jr. Jr. Fr. Fr.	Seward, Neb. (Seward/Nebraska-Kearney) Nashville, Tenn. (IMG [Fla.] Academy) Benkelman, Neb. (Dundy County-Stratton/Hastings College) Honolulu, Hawaii (St. Louis/Arizona State) Oakland, Neb. (Oakland-Craig) Baltimore, Md.(St. John's College[D.C.]/Georgia) Jacksonville, Fla. (Sandalwood/Georgia Tech) Amite, La. (St. Helena/Hutchinson[Kan.] CC) Omaha, Neb. (Creighton Prep) Crowley, Texas (Arlington Martin)
40 44 37 666 79 48 7 8 62 81 34		Ruth, Trevor Safeeullah, Syncere Sanford, Phalen Scott, Ben Seagren, Grant Sherman, MJ Sims, Jeff Singleton, DeShon Sledge, Sam Smith Flores, Ismael Snodgrass, Garrett	DB DB OL UB QB DB OL TE LB	6-2 5-11 6-5 6-6 6-3 6-4 6-3 6-3 6-4 6-3	175 195 260 250 220 205 285 225 230	Fr. Sr. Jr. Jr. Jr. Jr. Fr. Fr. Jr.	Seward, Neb. (Seward/Nebraska-Kearney) Nashville, Tenn. (IMG [Fla.] Academy) Benkelman, Neb. (Dundy County-Stratton/Hastings College) Honolulu, Hawaii (St. Louis/Arizona State) Oakland, Neb. (Oakland-Craig) Baltimore, Md.(St. John'sCollege[D.C.]/Georgia) Jacksonville, Fla. (Sandalwood/Georgia Tech) Amite, La. (St. Helena/Hutchinson[Kan.] CC) Omaha, Neb. (Creighton Prep) Crowley, Texas (Arlington Martin) York, Neb. (York)
40 44 37 66 79 48 7 8 62 81 34 47	*	Ruth, Trevor Safeeullah, Syncere Sanford, Phalen Scott, Ben Seagren, Grant Sherman, MJ Sims, Jeff Singleton, DeShon Sledge, Sam Smith Flores, Ismael Snodgrass, Garrett Stenger, Gage	DB DB OL UB QB DB OL TE LB LB	6-2 5-11 6-5 6-6 6-3 6-4 6-3 6-3 6-4 6-3 6-4 6-3 6-2	175 195 305 260 250 220 205 285 225 230 190	Fr. Sr. Jr. Fr. Jr. Jr. Fr. Fr. Jr. Fr. Jr.	Seward, Neb. (Seward/Nebraska-Kearney) Nashville, Tenn. (IMG [Fla.] Academy) Benkelman, Neb. (Dundy County-Stratton/Hastings College) Honolulu, Hawaii (St. Louis/Arizona State) Oakland, Neb. (Oakland-Craig) Baltimore,Md.(St. John'sCollege[D.C.]/Georgia) Jacksonville, Fla. (Sandalwood/Georgia Tech) Amite, La. (St. Helena/Hutchinson[Kan.] CC) Omaha, Neb. (Creighton Prep) Crowley, Texas (Arlington Martin) York, Neb. (York) Omaha, Neb. (Millard South)
40 44 37 66 79 48 7 8 62 81 34 47 32	*	Ruth, Trevor Safeeullah, Syncere Sanford, Phalen Scott, Ben Seagren, Grant Sherman, MJ Sims, Jeff Singleton, DeShon Sledge, Sam Smith Flores, Ismael Snodgrass, Garrett Stenger, Gage Stewart, Rahmir	DB DB OL LB QB DB OL TE LB LB DB	6-2 5-11 6-5 6-6 6-3 6-4 6-3 6-4 6-3 6-4 6-3 6-4 6-2 5-11	175 195 305 260 220 220 205 285 225 230 190 200	Fr. Sr. Jr. Jr. Jr. Jr. Fr. Fr. Fr. Fr. Fr. Fr. Fr. Fr. Fr. Fr. Fr. Fr. Fr. Fr. Fr. Fr. Fr. Fr. Fr. Fr. Fr. Fr. Fr. Fr. Fr. Fr. Fr. Fr. Fr. Fr. Fr. Fr. Fr. Fr. Fr. Fr. Fr. Fr. Fr. Fr. Fr. Fr. Fr. Fr. Fr. Fr. Fr. Fr. Fr. Fr. Fr. Fr. Fr. Fr. Fr. Fr. Fr. Fr. Fr. Fr. Fr. Fr. Fr. Fr. Fr. Fr. Fr. Fr. Fr. Fr. Fr. Fr. Fr. Fr. Fr. Fr. Fr. Fr. Fr. Fr. Fr. Fr. Fr. Fr. Fr. Fr. Fr. Fr. Fr. Fr. Fr. Fr. Fr. Fr. Fr. Fr. Fr. Fr. Fr. Fr. Fr. Fr. Fr. Fr. Fr. Fr. Fr. Fr. Fr. Fr. Fr. Fr. Fr. Fr. Fr. Fr. Fr. Fr. Fr. Fr. Fr. Fr. Fr. Fr. Fr. Fr. Fr. Fr. Fr. Fr. Fr. Fr. Fr. Fr. Fr. Fr. Fr. Fr. Fr. Fr. Fr. Fr. Fr. Fr. Fr. Fr. Fr. Fr. Fr. Fr. Fr. Fr. Fr. Fr. Fr. Fr. Fr. Fr. Fr. Fr. Fr. Fr. Fr. Fr. Fr. Fr. Fr. Fr. Fr. Fr. Fr. Fr. Fr. Fr. Fr. Fr. Fr. Fr. Fr. Fr. Fr. Fr. Fr. Fr. Fr. Fr. Fr. Fr. Fr. Fr. Fr. Fr. Fr. Fr. Fr. Fr. Fr. Fr. Fr. Fr. Fr. Fr. Fr. Fr. Fr. Fr. Fr. Fr. Fr. Fr. Fr. Fr. Fr. Fr. Fr. Fr. Fr. Fr. Fr. Fr. Fr. Fr. Fr. Fr. Fr. Fr. Fr. Fr. Fr. Fr. Fr. Fr. Fr. Fr. Fr. Fr. Fr. Fr. Fr. Fr. Fr. Fr. Fr. Fr. Fr. Fr. Fr. Fr. Fr. Fr. Fr. Fr. Fr. Fr. Fr. Fr. Fr. Fr. Fr. Fr. Fr. Fr. Fr. Fr. Fr. Fr. Fr. Fr. Fr. Fr. Fr. Fr. Fr. Fr. Fr. Fr. Fr. Fr. Fr. Fr. Fr. Fr. Fr. Fr. Fr. Fr. Fr. Fr.	Seward, Neb. (Seward/Nebraska-Kearney) Nashville, Tenn. (IMG [Fla.] Academy) Benkelman, Neb. (Dundy County-Stratton/Hastings College) Honolulu, Hawaii (St. Louis/Arizona State) Oakland, Neb. (Oakland-Craig) Baltimore,Md.(St. John'sCollege[D.C.]/Georgia) Jacksonville, Fla. (Sandalwood/Georgia Tech) Amite, La. (St. Helena/Hutchinson [Kan.] CC) Omaha, Neb. (Creighton Prep) Crowley, Texas (Arlington Martin) York, Neb. (York) Omaha, Neb. (Millard South) Philadelphia, Pa. (Imhotep Institute)
40 44 37 66 79 48 7 8 62 81 34 47 32 87	*	Ruth, Trevor Safeeullah, Syncere Sanford, Phalen Scott, Ben Seagren, Grant Sherman, MJ Sims, Jeff Singleton, DeShon Sledge, Sam Smith Flores, Ismael Snodgrass, Garrett Stenger, Gage Stewart, Rahmir Tagaloa, Brodie	DB DB OL OL B QB DB OL TE LB LB DB DL	6-2 5-11 6-5 6-6 6-3 6-4 6-3 6-4 6-3 6-4 6-3 6-4 6-2 5-11 6-4	175 195 305 260 250 220 205 285 225 230 190 200 260	Fr. Sr. Jr. Fr. Jr. Jr. Fr. Fr. Fr. Fr. RFr. RFr.	Seward, Neb. (Seward/Nebraska-Kearney) Nashville, Tenn. (IMG [Fla.] Academy) Benkelman, Neb. (Dundy County-Stratton/Hastings College) Honolulu, Hawaii (St. Louis/Arizona State) Oakland, Neb. (Oakland-Craig) Baltimore,Md.(St. John'sCollege[D.C.]/Georgia) Jacksonville, Fla. (Sandalwood/Georgia Tech) Amite, La. (St. Helena/Hutchinson [Kan.] CC) Omaha, Neb. (Creighton Prep) Crowley, Texas (Arlington Martin) York, Neb. (York) Omaha, Neb. (Millard South) Philadelphia, Pa. (Imhotep Institute) Pittsburg, Calif. (De La Salle)
40 44 37 66 79 48 7 8 62 81 34 47 32 87 56	*	Ruth, Trevor Safeeullah, Syncere Sanford, Phalen Scott, Ben Seagren, Grant Sherman, MJ Sims, Jeff Singleton, DeShon Sledge, Sam Smith Flores, Ismael Snodgrass, Garrett Stenger, Gage Stewart, Rahmir Tagaloa, Brodie Tagge, Grant	DB DB OL UB QB DB OL TE LB LB DB DL LB	6-2 5-11 6-5 6-6 6-3 6-4 6-3 6-4 6-3 6-4 6-3 6-4 6-2 5-11 6-4 6-1	175 195 305 260 250 220 205 285 225 230 190 200 260 205	Fr. Sr. Jr. Fr. Jr. Jr. Fr. Fr. Fr. Fr. R Fr. Jr. I. I. I. I. I. I. I. I	Seward, Neb. (Seward/Nebraska-Kearney) Nashville, Tenn. (IMG [Fla.] Academy) Benkelman, Neb. (Dundy County-Stratton/Hastings College) Honolulu, Hawaii (St. Louis/Arizona State) Oakland, Neb. (Oakland-Craig) Baltimore, Md.(St. John's College[D.C.]/Georgia) Jacksonville, Fla. (Sandalwood/Georgia Tech) Amite, La. (St. Helena/Hutchinson[Kan.] CC) Omaha, Neb. (Creighton Prep) Crowley, Texas (Arlington Martin) York, Neb. (York) Omaha, Neb. (Willard South) Philadelphia, Pa. (Imhotep Institute) Pittsburg, Calif. (De La Salle) Omaha, Neb. (Westside)
40 44 37 66 79 48 7 8 62 81 34 47 32 87 56 43	*	Ruth, Trevor Safeeullah, Syncere Sanford, Phalen Scott, Ben Seagren, Grant Sherman, MJ Sims, Jeff Singleton, DeShon Sledge, Sam Smith Flores, Ismael Snodgrass, Garrett Stenger, Gage Stewart, Rahmir Tagaloa, Brodie Tagge, Grant Ternus, Landon	DB DB OL LB QB DB OL TE LB LB DB DL LB FB	6-2 5-11 6-5 6-6 6-3 6-4 6-3 6-4 6-3 6-4 6-2 5-11 6-4 6-1 6-0	175 195 260 250 220 205 285 225 230 190 200 260 205 230	Fr. Sr. Jr. Fr. Jr. Jr. Jr. Fr. Fr. Fr. RFr. Fr. Fr. Fr. Fr. Fr. Fr. Fr. Fr. Fr. Fr. Fr. Fr. Fr. Fr. Fr. Fr. Fr. Fr. Fr. Fr. Fr. Fr. Fr. Fr. Fr. Fr. Fr. Fr. Fr. Fr. Fr. Fr. Fr. Fr. Fr. Fr. Fr. Fr. Fr. Fr. Fr. Fr. Fr. Fr. Fr. Fr. Fr. Fr. Fr. Fr. Fr. Fr. Fr. Fr. Fr. Fr. Fr. Fr. Fr. Fr. Fr. Fr. Fr. Fr. Fr. Fr. Fr. Fr. Fr. Fr. Fr. Fr. Fr. Fr. Fr. Fr. Fr. Fr. Fr. Fr. Fr. Fr. Fr. Fr. Fr. Fr. Fr. Fr. Fr. Fr. Fr. Fr. Fr. Fr. Fr. Fr. Fr. Fr. Fr. Fr. Fr. Fr. Fr. Fr. Fr. Fr. Fr. Fr. Fr. Fr. Fr. Fr. Fr. Fr. Fr. Fr. Fr. Fr. Fr. Fr. Fr. Fr. Fr. Fr. Fr. Fr. Fr. Fr. Fr. Fr. Fr. Fr. Fr. Fr. Fr. Fr. Fr. Fr. Fr. Fr. Fr. Fr. Fr. Fr. Fr. Fr. Fr. Fr. Fr. Fr. Fr. Fr. Fr. Fr. Fr. Fr. Fr. Fr. Fr. Fr. Fr. Fr. Fr. Fr. Fr. Fr. Fr. Fr. Fr. Fr. Fr. Fr. Fr. Fr. Fr. Fr. Fr. Fr. Fr. Fr. Fr. Fr. Fr. Fr. Fr. Fr. Fr. Fr. Fr. Fr. Fr. Fr. Fr. Fr. Fr. Fr. Fr. Fr. Fr. Fr. Fr. Fr. Fr. Fr. Fr. Fr. Fr. Fr. Fr. Fr. Fr. Fr. Fr. Fr. Fr. Fr. Fr. Fr. Fr. Fr. Fr. Fr. Fr. Fr. Fr. Fr. Fr. Fr. Fr. Fr. Fr. Fr. Fr. Fr. Fr. Fr. Fr. Fr. Fr. Fr. Fr. Fr. Fr. Fr. Fr. Fr. Fr. Fr. Fr. Fr. Fr. Fr. Fr. Fr. Fr. Fr. Fr. Fr. Fr. Fr. Fr. Fr. Fr. Fr. Fr. Fr. Fr. Fr. Fr. Fr. Fr. Fr. Fr. Fr. Fr. Fr. Fr. Fr. Fr. Fr. Fr. Fr. F	Seward, Neb. (Seward/Nebraska-Kearney) Nashville, Tenn. (IMG [Fla.] Academy) Benkelman, Neb. (Dundy County-Stratton/Hastings College) Honolulu, Hawaii (St. Louis/Arizona State) Oakland, Neb. (Oakland-Craig) Baltimore, Md.(St. John'sCollege[D.C.]/Georgia) Jacksonville, Fla. (Sandalwood/Georgia Tech) Amite, La. (St. Helena/Hutchinson[Kan.]CC) Omaha, Neb. (Creighton Prep) Crowley, Texas (Arlington Martin) York, Neb. (York) Omaha, Neb. (Millard South) Philadelphia, Pa. (Imhotep Institute) Pittsburg, Calif. (De La Salle) Omaha, Neb. (Westside) Columbus, Neb. (Lakeview)
40 44 37 66 79 48 7 8 62 81 34 47 32 87 56 43 36	*	Ruth, Trevor Safeeullah, Syncere Sanford, Phalen Scott, Ben Seagren, Grant Sherman, MJ Sims, Jeff Singleton, DeShon Sledge, Sam Smith Flores, Ismael Snodgrass, Garrett Stenger, Gage Stewart, Rahmir Tagaloa, Brodie Tagge, Grant Ternus, Landon Thompson, Taveon	DB DB OL DB OL DB OL TE LB DB DL LB FB WR	6-2 5-11 6-5 6-6 6-3 6-4 6-3 6-4 6-3 6-4 6-2 5-11 6-4 6-1 6-0 6-3	175 195 260 250 220 205 285 225 230 190 200 260 205 230 205	Fr. Sr. Jr. Fr. Jr. Jr. Jr. F r. S o.	Seward, Neb. (Seward/Nebraska-Kearney) Nashville, Tenn. (IMG [Fla.] Academy) Benkelman, Neb. (Dundy County-Stratton/Hastings College) Honolulu, Hawaii (St. Louis/Arizona State) Oakland, Neb. (Oakland-Craig) Baltimore, Md.(St. John's College[D.C.]/Georgia) Jacksonville, Fla. (Sandalwood/Georgia Tech) Amite, La. (St. Helena/Hutchinson[Kan.] CC) Omaha, Neb. (Creighton Prep) Crowley, Texas (Arlington Martin) York, Neb. (York) Omaha, Neb. (Millard South) Philadelphia, Pa. (Imhotep Institute) Pittsburg, Calif. (De La Salle) Omaha, Neb. (Westside) Columbus, Neb. (Lakeview) Lincoln, Neb. (Southeast)
40 44 37 66 79 48 7 8 62 81 34 47 32 87 56 43 36 40	*	Ruth, Trevor Safeeullah, Syncere Sanford, Phalen Scott, Ben Seagren, Grant Sherman, MJ Sims, Jeff Singleton, DeShon Sledge, Sam Smith Flores, Ismael Snodgrass, Garrett Stenger, Gage Stewart, Rahmir Tagaloa, Brodie Tagge, Grant Ternus, Landon Thompson, Taveon Turner, Brice	DB DB OL QB DB OL EB DB DB DB DB DB DB DB DB DB DB DB DB DB	6-2 5-11 6-5 6-6 6-3 6-4 6-3 6-4 6-3 6-4 6-2 5-11 6-4 6-1 6-0 6-3 6-0	175 195 305 260 250 220 285 225 230 190 260 260 205 230 205 175	Fr. Sr. Jr. Fr. Jr. Jr. Jr. Fr. Jr. Jr. Fr. Fr. Jr. RFr. Fr. Fr. RFr. Jr. So. Fr.	Seward, Neb. (Seward/Nebraska-Kearney) Nashville, Tenn. (IMG [Fla.] Academy) Benkelman, Neb. (Dundy County-Stratton/Hastings College) Honolulu, Hawaii (St. Louis/Arizona State) Oakland, Neb. (Oakland-Craig) Baltimore,Md.(St. John'sCollege[D.C.]/Georgia) Jacksonville, Fla. (Sandalwood/Georgia Tech) Amite, La. (St. Helena/Hutchinson [Kan.] CC) Omaha, Neb. (Creighton Prep) Crowley, Texas (Arlington Martin) York, Neb. (York) Omaha, Neb. (Millard South) Philadelphia, Pa. (Imhotep Institute) Pittsburg, Calif. (De La Salle) Omaha, Neb. (Lakeview) Lincoln, Neb. (Southeast) Bay City, Texas (Bay City)
40 44 37 66 79 48 7 8 62 81 34 47 32 87 56 43 36 40 18	*	Ruth, Trevor Safeeullah, Syncere Sanford, Phalen Scott, Ben Seagren, Grant Sherman, MJ Sims, Jeff Singleton, DeShon Sledge, Sam Smith Flores, Ismael Snodgrass, Garrett Stenger, Gage Stewart, Rahmir Tagaloa, Brodie Tagge, Grant Ternus, Landon Thompson, Taveon Turner, Brice Umanmielen, Princewill	DB DB OL OL B QB DB OL E B DB DL B B B B B B B B B B B B B B B B	6-2 5-11 6-5 6-6 6-3 6-4 6-3 6-4 6-3 6-4 6-1 6-0 6-3 6-0 6-4	175 195 305 260 250 220 285 225 230 190 200 260 200 200 200 205 175 240	Fr. Sr. Jr. Fr. Jr. J r. J r. Fr. J r. Fr. Fr. Jr. Fr. RFr. Jr. Fr. So. Fr. Fr.	Seward, Neb. (Seward/Nebraska-Kearney) Nashville, Tenn. (IMG [Fla.] Academy) Benkelman, Neb. (Dundy County-Stratton/Hastings College) Honolulu, Hawaii (St. Louis/Arizona State) Oakland, Neb. (Oakland-Craig) Baltimore,Md.(St. John'sCollege[D.C.]/Georgia) Jacksonville, Fla. (Sandalwood/Georgia Tech) Amite,La. (St. Helena/Hutchinson [Kan.] CC) Omaha, Neb. (St. John's College[D.C.]/Georgia) Jacksonville, Fla. (Sandalwood/Georgia Tech) Amite,La. (St. Helena/Hutchinson [Kan.] CC) Omaha, Neb. (Creighton Prep) Crowley, Texas (Arlington Martin) York, Neb. (York) Omaha, Neb. (Millard South) Philadelphia, Pa. (Imhotep Institute) Pittsburg, Calif. (De La Salle) Omaha, Neb. (Lakeview) Lincoln, Neb. (Southeast) Bay City, Texas (Bay City) Austin, Texas (Manor)
40 44 37 66 79 48 7 8 62 81 34 47 32 87 56 43 36 40 18 94	*	Ruth, Trevor Safeeullah, Syncere Sanford, Phalen Scott, Ben Seagren, Grant Sherman, MJ Sims, Jeff Singleton, DeShon Sledge, Sam Smith Flores, Ismael Snodgrass, Garrett Stenger, Gage Stewart, Rahmir Tagaloa, Brodie Tagge, Grant Ternus, Landon Thompson, Taveon Turner, Brice Umanmielen, Princewill Van Poppel, Riley	DB DB OL DB DB OL TE B DB DL B FB WR DB LB DL B DL DL DL	6-2 5-11 6-5 6-6 6-3 6-4 6-3 6-4 6-3 6-4 6-2 5-11 6-4 6-2 6-1 6-4 6-3 6-0 6-4 6-5	175 195 305 260 220 205 285 225 230 200 200 200 200 200 200 200 205 175 240 275	Fr. Sr. Jr. Fr. Jr. Jr. Jr. Jr. Fr. Jr. Fr. Fr. Jr. Fr. So. Fr. So. Fr. Fr.	Seward, Neb. (Seward/Nebraska-Kearney) Nashville, Tenn. (IMG [Fla.] Academy) Benkelman, Neb. (Dundy County-Stratton/Hastings College) Honolulu, Hawaii (St. Louis/Arizona State) Oakland, Neb. (Oakland-Craig) Baltimore, Md.(St. John's College[D.C.]/Georgia) Jacksonville, Fla. (Sandalwood/Georgia Tech) Amite, La. (St. Helena/Hutchinson [Kan.] CC) Omaha, Neb. (Creighton Prep) Crowley, Texas (Arlington Martin) York, Neb. (York) Omaha, Neb. (Millard South) Philadelphia, Pa. (Imhotep Institute) Pittsburg, Calif. (De La Salle) Omaha, Neb. (Lakeview) Lincoln, Neb. (Southeast) Bay City, Texas (Bay City) Austin, Texas (Manor) Argyle, Texas (Argyle)
40 44 37 666 79 48 7 8 62 81 34 47 32 87 56 43 360 40 18 94 39	*	Ruth, Trevor Safeeullah, Syncere Sanford, Phalen Scott, Ben Seagren, Grant Sherman, MJ Sims, Jeff Singleton, DeShon Sledge, Sam Smith Flores, Ismael Snodgrass, Garrett Stenger, Gage Stewart, Rahmir Tagaloa, Brodie Tagge, Grant Ternus, Landon Thompson, Taveon Turner, Brice Umanmielen, Princewill Van Poppel, Riley Wager, Gage	DB DB OL LB QB DB DB DB DB DB DB DB DB DB DB DB DB DB	6-2 5-11 6-5 6-6 6-3 6-3 6-3 6-3 6-3 6-3 6-3 6-3 6-4 6-3 6-4 6-1 6-0 6-4 6-5 5-10	175 195 305 260 250 220 205 285 225 230 200 260 200 205 230 205 175 240 275 185	Fr. Sr. Jr. Fr. Jr. Jr. Jr. Jr. Fr. Jr. Fr. Jr. Fr. Jr. Fr. So. Fr. So. Fr. Fr. Fr.	Seward, Neb. (Seward/Nebraska-Kearney) Nashville, Tenn. (IMG [Fla.] Academy) Benkelman, Neb. (Dundy County-Stratton/Hastings College) Honolulu, Hawaii (St. Louis/Arizona State) Oakland, Neb. (Oakland-Craig) Baltimore, Md.(St. John'sCollege[D.C.]/Georgia) Jacksonville, Fla. (Sandalwood/Georgia Tech) Amite, La. (St. Helena/Hutchinson[Kan.]CC) Omaha, Neb. (Creighton Prep) Crowley, Texas (Arlington Martin) York, Neb. (York) Omaha, Neb. (Millard South) Philadelphia, Pa. (Imhotep Institute) Pittsburg, Calif. (De La Salle) Omaha, Neb. (Westside) Columbus, Neb. (Lakeview) Lincoln, Neb. (Southeast) Bay City, Texas (Bay City) Austin, Texas (Manor) Argyle, Texas (Arlington Martin)
40 44 37 666 79 48 7 8 62 81 34 47 32 87 56 43 36 40 18 94 39 93	* **	Ruth, Trevor Safeeullah, Syncere Sanford, Phalen Scott, Ben Seagren, Grant Sherman, MJ Sims, Jeff Singleton, DeShon Sledge, Sam Smith Flores, Ismael Snodgrass, Garrett Stenger, Gage Stewart, Rahmir Tagaloa, Brodie Tagge, Grant Ternus, Landon Thompson, Taveon Turner, Brice Umanmielen, Princewill Van Poppel, Riley Wager, Gage Wallin, Kai	DB DB OL DB OL DB OL TE LB DB DL LB DB DL LB B B DL DB DL DD DL DL	6-2 5-11 6-5 6-6 6-3 6-4 6-3 6-4 6-3 6-4 6-3 6-4 6-2 5-11 6-4 6-0 6-3 6-0 6-3 6-0 6-5 5-10 6-5	175 195 305 260 250 220 205 285 225 230 190 200 205 230 205 175 240 275 185 250	Fr. Sr. Jr. Jr. Jr. Jr. Jr. Jr. Jr. Fr. Jr. Fr. Fr. Fr. Fr. Fr. Fr. Fr. So. Fr. Fr. So. Fr. So.	Seward, Neb. (Seward/Nebraska-Kearney) Nashville, Tenn. (IMG [Fla.] Academy) Benkelman, Neb. (Dundy County-Stratton/Hastings College) Honolulu, Hawaii (St. Louis/Arizona State) Oakland, Neb. (Oakland-Craig) Baltimore, Md. (St. John's College[D.C.]/Georgia) Jacksonville, Fla. (Sandalwood/Georgia Tech) Amite, La. (St. Helena/Hutchinson[Kan.] CC) Omaha, Neb. (Creighton Prep) Crowley, Texas (Arlington Martin) York, Neb. (York) Omaha, Neb. (Millard South) Philadelphia, Pa. (Imhotep Institute) Pittsburg, Calif. (De La Salle) Omaha, Neb. (Lakeview) Lincoln, Neb. (Southeast) Bay City, Texas (Bay City) Austin, Texas (Manor) Argyle, Texas (Arlington Martin) Sacramento, Calif. (Jesuit/American River CC)
40 44 37 666 79 48 7 8 62 81 34 47 32 87 56 43 366 40 18 94 39 93 13	*	Ruth, Trevor Safeeullah, Syncere Sanford, Phalen Scott, Ben Seagren, Grant Sherman, MJ Sims, Jeff Singleton, DeShon Sledge, Sam Smith Flores, Ismael Snodgrass, Garrett Stenger, Gage Stewart, Rahmir Tagaloa, Brodie Tagge, Grant Ternus, Landon Thompson, Taveon Turner, Brice Umanmielen, Princewill Van Poppel, Riley Wager, Gage Wallin, Kai Washington, Marcus	DB DB OL DB OL DB OL DB DB DB DB DB DB DB DB DB DB DB DB DB	6-2 5-11 6-5 6-6 6-3 6-4 6-3 6-4 6-3 6-4 6-3 6-4 6-3 6-4 6-5 6-4 6-5 6-4 6-5 6-6 6-6 6-7 6-7 6-7 6-7 6-7 6-7 6-7 6-7 6-7 6-7 6-7 6-7 6-7 6-7 6-7 6-7 6-7 6-7 6-7 6-7 6-7 6-7 6-7 6-7 6-7 6-7 6-7 6-7 6-7 6-7 6-7 6-7 6-7 6-7 6-7 6-7 6-7 6-7 6-7 6-7 6-7 6-7 6-7 6-7 6-7 6-7 6-7 6-7 6-7 6-7 6-7 6-7 6-7 6-7 6-7 6-7 6-7 6-7 6-7 6-7 6-7 6-7 6-7 6-7 6-7 6-7 6-7 6-7 6-7 6-7 6-7 6-7 6-7 6-7 6-7 6-7 6-7 6-7 6-7 6-7 6-7 6-7 6-7 6-7 6-7 6-7 6-7 6-7 6-7 6-7 6-7 6-7 6-7 6-7 6-7 6-7 6-7 6-7 6-7 6-7 6-7 6-7 6-7 6-7 6-7 6-7 6-7 6-7 6-7 6-7 6-7 6-7 6-7 6-7 6-7 6-7 6-7 6-7 6-7 6-7 6-7 6-7 6-7 6-7 6-7 6-7 6-7 6-7 6-7 6-7 6-7 6-7 6-7 6-7 6-7 6-7 6-7 6-7 6-7 6-7 6-7 6-7 6-7 6-7 6-7 6-7 6-7 6-7 6-7 6-7 6-7 6-7 6-7 6-7 6-7 6-7 6-7 6-7 6-7 6-7 6-7 6-7 6-7 6-7 6-7 6-7 6-7 6-7 6-7 6-7 6-7 6-7 6-7 6-7 6-7 6-7 6-7 6-7 6-7 6-7 6-7 6-7 6-7 6-7 6-7 6-7 6-7 6-7 6-7 6-7 6-7 6-7 6-7 6-7 6-7 6-7 6-7 6-7 6-7 6-7 6-7 6-7 6-7 6-7 6-7 6-7 6-7 6-7 6-7 6-7 6-7 6-7 6-7 6-7 6-7 6-7 6-7 6-7 6-7 6-7 6-7 6-7 6-7 6-7 6-7 6-7 6-7 6-7 6-7 6-7 6-7 6-7 6-7 6-7 6-7 6-7 6-7 6-7 6-7 6-7 6-7 6-7 6-7 6-7 6-7 6-7 6-7 6-7 6-7 6-7 6 6 7 7 7 7 7 7 7 7	175 195 305 260 250 220 205 225 225 230 190 200 200 205 175 240 275 240 275 185 250 190	Fr. Sr. Jr. F. Jr. J r. Jr. Jr. Fr. F. Fr. Fr. Fr. Fr. Fr. Fr. Fr. Fr. So. Fr. Fr. So. Sr.	Seward, Neb. (Seward/Nebraska-Kearney) Nashville, Tenn. (IMG [Fla.] Academy) Benkelman, Neb. (Dundy County-Stratton/Hastings College) Honolulu, Hawaii (St. Louis/Arizona State) Oakland, Neb. (Oakland-Craig) Baltimore, Md. (St. John's College[D.C.]/Georgia) Jacksonville, Fla. (Sandalwood/Georgia Tech) Amite, La. (St. Helena/Hutchinson[Kan.] CC) Omaha, Neb. (Creighton Prep) Crowley, Texas (Arlington Martin) York, Neb. (York) Omaha, Neb. (Millard South) Philadelphia, Pa. (Imhotep Institute) Pittsburg, Calif. (De La Salle) Omaha, Neb. (Lakeview) Lincoln, Neb. (Southeast) Bay City, Texas (Bay City) Austin, Texas (Manor) Argyle, Texas (Arlington Martin) Sacramento, Calif. (Jesuit/American River CC) St. Louis, Mo. (Trinity Catholic/Texas)
40 44 37 66 79 48 7 8 62 81 34 47 32 87 56 43 36 40 18 94 39 93 33 90	* **	Ruth, Trevor Safeeullah, Syncere Sanford, Phalen Scott, Ben Seagren, Grant Sherman, MJ Sims, Jeff Singleton, DeShon Sledge, Sam Smith Flores, Ismael Snodgrass, Garrett Stenger, Gage Stewart, Rahmir Tagaloa, Brodie Tagge, Grant Ternus, Landon Thompson, Taveon Turner, Brice Umanmielen, Princewill Van Poppel, Riley Wager, Gage Wallin, Kai Washington, Marcus Williams, James	DB DB OL OL B DB OL B DB DL B B DL B B B B DL B B DL B DL	6-2 5-11 6-5 6-6 6-3 6-3 6-4 6-3 6-4 6-2 5-11 6-4 6-3 6-0 6-3 6-0 6-4 6-5 5-5 6-5 6-5 6-5	175 195 305 260 220 205 225 230 190 200 205 230 205 175 240 275 185 250 240 275 1850 240 275 240 250 250 250 250 250 250 250 250 250 250 250 250 250 250 250 250 260 205 230 230 240 250 250 250 250 250 250 250 250 260 260 260 260 260 260 260 260 260 260 260 260 260 260 260 260 260 260 260 260 275 275 175 240 275 185 250 250 250 275 175 250 250 250 275 175 250 250 250 250 275 175 250 250 250 275 175 250 250 250 250 250 250 250 250 250 250 250 250 250 250 250 250 250 250 250 250 250 250 250 250 250 250 250 250 250 250 250 250 250 250 250 250 250 250 250 250 250 250 250 250 250 250 250 250 250 250 250 250 250 250 250 250 250 250 250 250 250 250 250 250 250 250 250 250 250 250 250 250 250 250 250 250 250 250 250 250 250 250 250 250 250 250 250 250 250 250 250 250 250 250 250 250 250 250 250 250 250 250 250 250 250 250 250 250 250 250 250 250 250 250 250 250 250 250 250 250 250 250 250 250 250 250 250 250 250 250 250 250 250 250 250 250 250 250 250 250 250 250 250 250 250 250 250 250 250 250 250 250 250 250 250 250 250 250 250 250 250 250 250 250 250 250 250 250 250 250 250 250 250 250 250 250 250 250 250 250 250 250 250 250 250 250 250 250 250 250 250 250 250 250 250 250 	Fr. Sr. Jr. F. J. Jr. Jr. Jr. Jr. Jr. Jr. Jr. Jr. Jr.	Seward, Neb. (Seward/Nebraska-Kearney) Nashville, Tenn. (IMG [Fla.] Academy) Benkelman, Neb. (Dundy County-Stratton/Hastings College) Honolulu, Hawaii (St. Louis/Arizona State) Oakland, Neb. (Oakland-Craig) Baltimore,Md.(St. John'sCollege[D.C.]/Georgia) Jacksonville, Fla. (Sandalwood/Georgia Tech) Amite, La. (St. Helena/Hutchinson [Kan.] CC) Omaha, Neb. (Creighton Prep) Crowley, Texas (Arlington Martin) York, Neb. (York) Omaha, Neb. (Millard South) Philadelphia, Pa. (Imhotep Institute) Pittsburg, Calif. (De La Salle) Omaha, Neb. (Lakeview) Lincoln, Neb. (Southeast) Bay City, Texas (Bay City) Austin, Texas (Manor) Argyle, Texas (Argyle) Arlington, Texas (Arlington Martin) Sacramento, Calif. (Jesuit/American River CC) St. Louis, Mo. (Trinity Catholic/Texas) Parkville, Mo. (Park Hill South/Iowa Central CC)
40 44 37 666 79 48 7 8 62 81 34 47 32 87 56 43 360 18 94 39 93 3 90 25	* **	Ruth, Trevor Safeeullah, Syncere Sanford, Phalen Scott, Ben Seagren, Grant Sherman, MJ Sims, Jeff Singleton, DeShon Sledge, Sam Smith Flores, Ismael Snodgrass, Garrett Stenger, Gage Stewart, Rahmir Tagaloa, Brodie Tagge, Grant Ternus, Landon Thompson, Taveon Turner, Brice Umanmielen, Princewill Van Poppel, Riley Wager, Gage Wallin, Kai Washington, Marcus Williams, James Williams, Kenneth	DB DB OL OL DB OL DB OL DB DL DB DL B B DL B DL	6-2 5-11 6-5 6-6 6-3 6-3 6-3 6-3 6-3 6-4 6-3 6-2 5-11 6-4 6-3 6-0 6-4 6-5 5-10 6-5 5-10 6-5 5-11	175 195 305 260 220 205 285 230 200 205 230 200 205 230 200 200 205 230 230 200 200 200 200 200 200 205 230 230 230 240 205 230 230 230 240 205 230 230 230 230 230 230 230 230 235 230 230 230 230 235 230 200 200 200 200 200 200 200 200 200 200 200 200 200 200 200 200 200 200 200 200 200 205 230 2175 240 275 185 250 175 250 175 250 175 250 175 250 175 250 175 250 175 250 175 250 175 250 175 250 175 250 175 250 175 250 175 250 175 175 250 175 175 250 175 175 175 175 175 175 175 175 175 175 175 175 175 175 175 175 175 175 175 175 175 175 175 175 175 175 175 175 175 175 175 175 175 175 175 175 175 175 175 175 175 175 175 175 175 175 175 175 175 175 175 175 175 175 175 175 175 175 175 175 175 175 175 175 175 175 175 175 175 175 175 175 175 175 175 175 175 175 175 175 175 175 175 175 175 175 175 175 175 175 175 175 175 175 175 175 175 175 175 175 175 175 175 175 175 175 175 175 175 175 175 175 175 175 175 175 175 175 175 175 175 175 175 175 175 175 175 175 175 175 175 175 175 175 175 175 175 175 175 175 175 175 175 175 175 175 175 175 175 175 175 175 175 175 175 175 175 175 175 175 175 175 175 175 175 175 175 175 175 175 175 175 175 175 175 175 175 175 175 175 175	Fr. Sr. Jr. F. J. J. Fr. J. Fr. J. Fr. S. Fr. S. S. Fr. S. S. Fr. S. S. Fr. Fr. S. S. S. Fr. S.	Seward, Neb. (Seward/Nebraska-Kearney) Nashville, Tenn. (IMG [Fla.] Academy) Benkelman, Neb. (Dundy County-Stratton/Hastings College) Honolulu, Hawaii (St. Louis/Arizona State) Oakland, Neb. (Oakland-Craig) Baltimore, Md.(St. John's College[D.C.]/Georgia) Jacksonville, Fla. (Sandalwood/Georgia Tech) Amite, La. (St. Helena/Hutchinson [Kan.] CC) Omaha, Neb. (Creighton Prep) Crowley, Texas (Arlington Martin) York, Neb. (York) Omaha, Neb. (Millard South) Philadelphia, Pa. (Imhotep Institute) Pittsburg, Calif. (De La Salle) Omaha, Neb. (Lakeview) Lincoln, Neb. (Southeast) Bay City, Texas (Manor) Argyle, Texas (Argyle) Arlington, Texas (Arlington Martin) Sacramento, Calif. (Jesuit/American River CC) St. Louis, Mo. (Trinity Catholic/Texas) Parkville, Mo. (Park Hill South/lowa Central CC) Detroit, Mich. (Lincoln [Neb.] High)
40 44 37 66 79 48 7 8 62 81 34 47 32 87 56 43 36 43 36 40 18 99 3 13 90 25 19	* **	Ruth, Trevor Safeeullah, Syncere Sanford, Phalen Scott, Ben Seagren, Grant Sherman, MJ Sims, Jeff Singleton, DeShon Sledge, Sam Smith Flores, Ismael Snodgrass, Garrett Stenger, Gage Stewart, Rahmir Tagaloa, Brodie Tagge, Grant Ternus, Landon Thompson, Taveon Turner, Brice Umanmielen, Princewill Van Poppel, Riley Wager, Gage Wallin, Kai Washington, Marcus Williams, James Williams, Kenneth	DB DB OL DB OL DB DB DB DB DB DB DB DB DB DB DB DB DB	6-2 5-11 6-5 6-6 6-3 6-4 6-3 6-2 5-4 6-3 6-2 5-4 6-3 6-2 5-5 6-4 6-3 6-2 5-6 6-6 6-3 6-7 6-7 6-7 6-7 6-7 6-7 6-7 6-7 6-7 6-7 6-7 6-7 6-7 6-7 6-7 6-7 6-7 6-7 6-7 6-7 6-7 6-7 6-7 6-7 6-7 6-7 6-7 6-7 6-7 6-7 6-7 6-7 6-7 6-7 6-7 6-7 6-7 6-7 6-7 6-7 6-7 6-7 6-7 6-7 6-7 6-7 6-7 6-7 6-7 6-7 6-7 6-7 6-7 6-7 6-7 6-7 6-7 6-7 6-7 6-7 6-7 6-7 6-7 6-7 6-7 6-7 6-7 6-7 6-7 6-7 6-7 6-7 6-7 6-7 6-7 6-7 6-7 6-7 6-7 6-7 6-7 6-7 6-7 6-7 6-7 6-7 6-7 6-7 6-7 6-7 6-7 6-7 6-7 6-7 6-7 6-7 6-7 6-7 6-7 6-7 6-7 6-7 6-7 6-7 6-7 6-7 6-7 6-7 6-7 6-7 6-7 6-7 6-7 6-7 6-7 6-7 6-7 6-7 6-7 6-7 6-7 6-7 6-7 6-7 6-7 6-7 6-7 6-7 10 10 10 10 10 10 10 10 10 10 10 10 10 10 10 10 10 10 10 10 10 10 10 10 10 10 10 10 10 10 10 10 10 10 10 10 10 10 10 10 10 10 10 10 10 10 10 10 10 10 10 10 10 10 10 10 10 10 10 10 10 10 10 10 10 10 10 10 10 10 10 10 10 10 10 10 10 10 10 10 10 10 10 10 10 10 10 10 10 10 10 10 10 10 10 10 10 10 10 10 10 10 10 10 10 10 10 10 10 10 10 10 10 10 10 10 10 10 10 10 10 10 10 10 10 10 10 10 10 10 10 10 10 10 10 10 10 10 10 10 10 10 10 10 10 10 10 10 10 10 10 10 10 10 10 10 10 10 10 10 10 10 10 10 10 10 10 10 10 10	175 195 305 260 250 220 205 285 230 200 200 205 175 240 205 175 250 190 205 175 215	Fr. Sr. Jr. Jr. Jr. Jr. Jr. Jr. Jr. Fr. Jr. Fr. Fr. Jr. Fr. Jr. Fr. So. Fr. So. Fr. So. Sr. So. Sr. So. Sr. So.	Seward, Neb. (Seward/Nebraska-Kearney) Nashville, Tenn. (IMG [Fla.] Academy) Benkelman, Neb. (Dundy County-Stratton/Hastings College) Honolulu, Hawaii (St. Louis/Arizona State) Oakland, Neb. (Oakland-Craig) Baltimore,Md.(St. John'sCollege[D.C.]/Georgia) Jacksonville, Fla. (Sandalwood/Georgia Tech) Amite, La. (St. Helena/Hutchinson[Kan.]CC) Omaha, Neb. (Creighton Prep) Crowley, Texas (Arlington Martin) York, Neb. (York) Omaha, Neb. (Millard South) Philadelphia, Pa. (Imhotep Institute) Pittsburg, Calif. (De La Salle) Omaha, Neb. (Westside) Columbus, Neb. (Lakeview) Lincoln, Neb. (Southeast) Bay City, Texas (Bay City) Austin, Texas (Manor) Argyle, Texas (Argyle) Arlington, Texas (Arlington Martin) Sacramento, Calif. (Jesuit/American River CC) St. Louis, Mo. (Trinity Catholic/Texas) Parkville, Mo. (Park Hill South/Iowa Central CC) Detroit, Mich. (Lincoln [Neb.] High) Marrero, La. (John Ehret/Alabama)
40 44 37 66 79 48 7 8 287 8 287 56 40 18 94 93 93 13 90 25 19 38	* **	Ruth, Trevor Safeeullah, Syncere Sanford, Phalen Scott, Ben Seagren, Grant Sherman, MJ Sims, Jeff Singleton, DeShon Sledge, Sam Smith Flores, Ismael Snodgrass, Garrett Stenger, Gage Stewart, Rahmir Tagaloa, Brodie Tagge, Grant Ternus, Landon Thompson, Taveon Turner, Brice Umanmielen, Princewill Van Poppel, Riley Wager, Gage Wallin, Kai Washington, Marcus Williams, James Williams, Kenneth Williams, Kaine	DB DB OL DB OL DB OL DB DB DB DB DB DB DB DB DB DB DB DB DB	6-2 5-11 6-5 6-6 6-3 6-4 6-3 6-4 6-3 6-4 6-3 6-4 6-3 6-4 6-3 6-2 5-11 6-4 6-5 6-4 6-5 6-4 6-5 6-4 6-5 6-4 6-5 6-4 6-5 6-4 6-5 6-4 6-3 6-4 6-5 6-4 6-3 6-4 6-3 6-4 6-3 6-4 6-3 6-4 6-3 6-4 6-5 6-5 6-6 6-5 6-7 6-7 6-7 6-7 6-7 6-7 6-7 6-7 6-7 6-7 6-7 6-7 6-7 6-7 6-7 6-7 6-7 6-7 6-7 6-7 6-7 6-7 6-7 6-7 6-7 6-7 6-7 6-7 6-7 6-7 6-7 6-7 6-7 6-7 6-7 6-7 6-7 6-7 6-7 6-7 6-7 6-7 6-7 6-7 6-7 6-7 6-7 6-7 6-7 6-7 6-7 6-7 6-7 6-7 6-7 6-7 6-7 6-7 6-7 6-7 6-7 6-7 6-7 6-7 6-7 6-7 6-7 6-7 6-7 6-7 6-7 6-7 6-7 6-7 6-7 6-7 6-7 6-7 6-7 6-7 6-7 6-7 6-7 6-7 6-7 6-7 6-7 6-7 6-7 6-7 6-7 6-7 6-7 6-7 6-7 6-7 6-7 6-7 6-7 6-7 6-7 6-7 6-7 6-7 6-7 6-7 6-7 6-7 6-7 6-7 6-7 6-7 6-7 6-7 6-7 6-7 6-7 6-7 6-7 6-7 6-7 6-7 6-7 6-7 6-7 6-7 6-7 6-7 6-7 6-7 6-7 6-7 6-7 6-7 6-7 6-7 6-7 6-7 6-7 6-7 6-7 6-7 6-7 6-7 6-7 6-7 6-7 6-7 6-7 6-7 6-7 6-7 6-7 6-7 6-7 6-7 6-7 6-7 6-7 6-7 6-7 6-7 6-7 6-7 6-7 6-7 6-7 6-7 6-7 6-7 6-7 6-7 6-7 6-7 6-7 6-7 6-7 6-7 6-7 6-7 6-7 6-7 6-7 6-7 6-7 6-7 6-7 6-7 6-7 6-7 6-7 6-7 6-7 6-7 6-7 6-7 6-7 6-7 6-7 6-7 6-7 6-7 6-7 6-7 6-7 6-7 6-7 6-7 6-7 6-7 6-7 6-7 6-7 6-7 6-7 6-7 6-7 6-7 6-7 6-7 6-7 6-7 6-7 6-7 6-7 6-7 6-7 6-7 6-7 6-7 6-7 6-7 6-7 6-7 6-7 6-7 6-7 6-7 6-7 6-7 6-7 6-7 6-7 6-7 6-7 6-7 6-7 6 6 6 6 6	175 195 305 260 250 220 205 225 230 190 200 205 230 205 175 240 275 185 250 190 235 175 215 190	Fr. Sr. Jr. Jr. Jr. Jr. Jr. Jr. Jr. Fr. Jr. Fr. Fr. Jr. So. Fr. Fr. Fr. Fr. Fr. Fr. Fr. Fr. Fr. Fr	Seward, Neb. (Seward/Nebraska-Kearney) Nashville, Tenn. (IMG [Fla.] Academy) Benkelman, Neb. (Dundy County-Stratton/Hastings College) Honolulu, Hawaii (St. Louis/Arizona State) Oakland, Neb. (Oakland-Craig) Baltimore, Md.(St. John'sCollege[D.C.]/Georgia) Jacksonville, Fla. (Sandalwood/Georgia Tech) Amite, La. (St. Helena/Hutchinson[Kan.]CC) Omaha, Neb. (Creighton Prep) Crowley, Texas (Arlington Martin) York, Neb. (York) Omaha, Neb. (Millard South) Philadelphia, Pa. (Imhotep Institute) Pittsburg, Calif. (De La Salle) Omaha, Neb. (Westside) Columbus, Neb. (Lakeview) Lincoln, Neb. (Southeast) Bay City, Texas (Manor) Argyle, Texas (Arlington Martin) Sacramento, Calif. (Jesuit/American River CC) St. Louis, Mo. (Trinity Catholic/Texas) Parkville, Mo. (Park Hill South)Iowa Central CC) Detroit, Mich. (Lincoln [Neb.] High) Marrero, La. (John Ehret/Alabama) Bonney Lake, Wash. (Bonney Lake)
40 44 37 66 79 48 7 8 62 87 8 62 87 5 63 87 5 643 36 40 18 93 93 13 90 25 93 89 93 89 6	* **	Ruth, Trevor Safeeullah, Syncere Sanford, Phalen Scott, Ben Seagren, Grant Sherman, MJ Sims, Jeff Singleton, DeShon Sledge, Sam Smith Flores, Ismael Snodgrass, Garrett Stenger, Gage Stewart, Rahmir Tagaloa, Brodie Tagge, Grant Ternus, Landon Thompson, Taveon Turner, Brice Umanmielen, Princewill Van Poppel, Riley Wager, Gage Wallin, Kai Washington, Marcus Williams, James Williams, Kaine Williams, Kaine Wilson, Cooper Witucki, Camden	DB DB OL DB OL DB DB DB DB DB DB DB DB DB DB DB DB DB	6-2 5-11 6-5 6-6 6-3 6-4 6-3 6-4 6-3 6-4 6-3 6-4 6-3 6-4 6-3 6-4 6-3 6-4 6-3 6-4 6-3 6-4 6-5 6-4 6-5 6-4 6-5 6-4 6-5 6-4 6-5 6-4 6-3 6-4 6-3 6-4 6-3 6-4 6-3 6-4 6-4 6-5 6-4 6-5 6-6 6-7 6-7 6-7 6-7 6-7 6-7 6-7 6-7 6-9 6-9 6-9 6-9 6-9 6-9 6-9 6-9 6-9 6-9 6-9 6-9 6-9 6-9 6-9 6-9 6-9 6-9 6-9 6-9 6-9 6-9 6-9 6-9 6-9 6-9 6-9 6-9 6-9 6-9 6-9 6-9 6-9 6-9 6-9 6-9 6-9 6-9 6-9 6-9 6-9 6-9 6-9 6-9 6-9 6-9 6-9 6-9 6-9 6-9 6-9 6-9 6-9 6-9 6-9 6-9 6-9 6-9 6-9 6-9 6-9 6-9 6-9 6-9 6-9 6-9 6-9 6-9 6-9 6-9 6-9 6-9 6-9 6-9 6-9 6-9 6-9 6-9 6-9 6-9 6-9 6-9 6-9 6-9 6-9 6-9 6-9 6-9 6-9 6-9 6-9 6-9 6-9 6-9 6-9 6-9 6-9 6-9 6-9 6-9 6-9 6-9 6-9 6-9 6-9 6-9 6-9 6-9 6-9 6-9 6-9 6-9 6-9 6-9 6-9 6-9 6-9 6-9 6-9 6-9 6-9 6-9 6-9 6-9 6-9 6-9 6-9 6-9 6-9 6-9 6-9 6-9 6-9 6-9 6-9 6-9 6-9 6-9 6-9 6-9 6-9 6-9 6-9 6-9 6-9 6-9 6-9 6-9 6-9 6-9 6-9 6-9 6-9 6-9 6-9 6-9 6-9 6-9 6-9 6-9 6-9 6-9 6-9 6-9 6-9 6-9 6-9 6-9 6-9 6-9 6-9 6-9 6-9 6-9 6 6 -9 6 6 -9 6 -9 6 6 -9 6 -9	175 195 305 260 220 205 225 230 190 200 205 175 240 205 175 240 205 175 240 205 175 240 205 175 240 205 235 175 240 205 235 2 50 2 50 1 75 2 50 1 75 2 185 2 50 1 75 2 155 1 75 2 155 1 75 2 150 1 200 2 25 1 75 2 150 1 200 2 25 1 75 2 150 1 200 2 25 1 75 1 200 2 25 1 75 1 200 2 25	Fr. Sr. Jr. F. Jr. J r. Jr. Jr. Fr. F. Jr. RFr. Fr. Fr. So. Fr. So. So. Fr. So. So. Fr. So. So. So.	Seward, Neb. (Seward/Nebraska-Kearney) Nashville, Tenn. (IMG [Fla.] Academy) Benkelman, Neb. (Dundy County-Stratton/Hastings College) Honolulu, Hawaii (St. Louis/Arizona State) Oakland, Neb. (Oakland-Craig) Baltimore, Md. (St. John's College[D.C.]/Georgia) Jacksonville, Fla. (Sandalwood/Georgia Tech) Amite, La. (St. Helena/Hutchinson[Kan.] CC) Omaha, Neb. (Creighton Prep) Crowley, Texas (Arlington Martin) York, Neb. (York) Omaha, Neb. (Millard South) Philadelphia, Pa. (Imhotep Institute) Pittsburg, Calif. (De La Salle) Omaha, Neb. (Lakeview) Lincoln, Neb. (Southeast) Bay City, Texas (Bay City) Austin, Texas (Manor) Argyle, Texas (Arlington Martin) Sacramento, Calif. (Jesuit/American River CC) St. Louis, Mo. (Trinity Catholic/Texas) Parkville, Mo. (Park Hill South/Iowa Central CC) Detroit, Mich. (Lincoln [Neb.] High) Marrero, La. (John Ehret/Alabama) Bonney Lake, Wash. (Bonney Lake) Grand Blanc, Mich. (Grand Blanc Community)
40 44 37 66 79 48 7 8 62 87 8 62 87 56 43 36 40 18 94 399 13 90 255 19 88 61 7 87 13 90 255 19 88 61 7 87 80 80 80 80 81 80 81 80 80 80 80 80 80 80 80 80 80 80 80 80	* ** *	Ruth, Trevor Safeeullah, Syncere Sanford, Phalen Scott, Ben Seagren, Grant Sherman, MJ Sims, Jeff Singleton, DeShon Sledge, Sam Smith Flores, Ismael Snodgrass, Garrett Stenger, Gage Stewart, Rahmir Tagaloa, Brodie Tagge, Grant Ternus, Landon Thompson, Taveon Turner, Brice Umanmielen, Princewill Van Poppel, Riley Wager, Gage Wallin, Kai Washington, Marcus Williams, James Williams, Keineth Williams, Kaine Williams, Kaine Williams, Kaine Williams, Kaine Williams, Kaine Williams, Kaine Williams, Kaine	DB DB OL OL B QB DB OL E B DB DL B B DL B B DL B B DL B B DL B DL B DL B DL DB DB C E DB DB C E DB DB C E DB DB C E DB DB C E DB DB C E DB DB C E DB DB C E DB DB C E DB DC D E DB DC DC E DB DB C E DB DC DC E DB DC DC E DB DC DB DC DB DC E DB DC E DB DC E DB DC E DB DC E DB DC E DB DC E DB DC E DB DC E DB DC DB DC E DB DC E DB DC E DB DC E DB DC E DB DC E DB DC E DB DC E DB DC E DB DC E DB DC E DB DC E DB DC E DB DC E DB DC E DB DC E DD DC E DD DC E DD DC E DD DC E DD DC E DD DC E DD DC E DD DC E DD DC E DD DC E DC E DC E DD DC E DC DC E DC DC E DC DC DC DC DC DC E DC DC E DC DC DC DC DC DC DC DC DC DC DC DC DC	6-2 5-11 6-5 6-6 6-3 6-3 6-3 6-3 6-3 6-3 6-4 6-3 6-3 6-4 6-3 6-4 6-3 6-4 6-5 5-10 6-5 5-11 6-5 6-5 5-11 6-2 6-3 6-2 6-3 6-2 5-11	175 195 305 260 250 220 205 285 230 190 200 205 230 205 175 240 205 175 240 235 175 240 235 175 240 235 175 240 235 175 240 235 175 240 235 240 235 240 235 236 230 235 235 230 230 230 235 235 235 235 230 235 235 230 235 235 235 235 235 235 235 235 235 235 235 235 235 235 235 235 175 240 235 175 250 235 175 250 235 175 250 235 175 250 235 175 250 235 175 250 235 175 250 235 175 235 175 235 175 235 175 235 175 235 175 235 175 235 175 235 175 235 175 235 175 215 230 235 175 235 175 215 230 235 175 215 210 225 210	Fr. Sr. Jr. F. Jr. Jr. Fr. J. Jr. Jr. Fr. Fr. J.	Seward, Neb. (Seward/Nebraska-Kearney) Nashville, Tenn. (IMG [Fla.] Academy) Benkelman, Neb. (Dundy County-Stratton/Hastings College) Honolulu, Hawaii (St. Louis/Arizona State) Oakland, Neb. (Oakland-Craig) Baltimore, Md. (St. John's College[D.C.]/Georgia) Jacksonville, Fla. (Sandalwood/Georgia Tech) Amite, La. (St. Helena/Hutchinson [Kan.] CC) Omaha, Neb. (Creighton Prep) Crowley, Texas (Arlington Martin) York, Neb. (York) Omaha, Neb. (Millard South) Philadelphia, Pa. (Imhotep Institute) Pittsburg, Calif. (De La Salle) Omaha, Neb. (Lakeview) Lincoln, Neb. (Southeast) Bay City, Texas (Bay City) Austin, Texas (Manor) Argyle, Texas (Arlington Martin) Sacramento, Calif. (Jesuit/American River CC) St. Louis, Mo. (Trinity Catholic/Texas) Parkville, Mo. (Park Hill South/Iowa Central CC) Detroit, Mich. (Lincoln [Neb.] High) Marrero, La. (John Ehret/Alabama) Bonney Lake, Wash. (Bonney Lake) Grand Blanc, Mich. (Grand Blanc Community) Austin, Texas (IMG [Fla.] Academy/Ole Miss)
40 44 37 66 79 48 7 8 62 87 8 62 87 5 63 87 5 643 36 40 18 93 93 13 90 25 93 89 93 89 6	* **	Ruth, Trevor Safeeullah, Syncere Sanford, Phalen Scott, Ben Seagren, Grant Sherman, MJ Sims, Jeff Singleton, DeShon Sledge, Sam Smith Flores, Ismael Snodgrass, Garrett Stenger, Gage Stewart, Rahmir Tagaloa, Brodie Tagge, Grant Ternus, Landon Thompson, Taveon Turner, Brice Umanmielen, Princewill Van Poppel, Riley Wager, Gage Wallin, Kai Washington, Marcus Williams, James Williams, Kaine Williams, Kaine Wilson, Cooper Witucki, Camden	DB DB OL DB OL DB DB DB DB DB DB DB DB DB DB DB DB DB	6-2 5-11 6-5 6-6 6-3 6-4 6-3 6-4 6-3 6-4 6-3 6-4 6-3 6-4 6-3 6-4 6-3 6-4 6-3 6-4 6-3 6-4 6-5 6-4 6-5 6-4 6-5 6-4 6-5 6-4 6-5 6-4 6-3 6-4 6-3 6-4 6-3 6-4 6-3 6-4 6-4 6-5 6-4 6-5 6-6 6-7 6-7 6-7 6-7 6-7 6-7 6-7 6-7 6-9 6-9 6-9 6-9 6-9 6-9 6-9 6-9 6-9 6-9 6-9 6-9 6-9 6-9 6-9 6-9 6-9 6-9 6-9 6-9 6-9 6-9 6-9 6-9 6-9 6-9 6-9 6-9 6-9 6-9 6-9 6-9 6-9 6-9 6-9 6-9 6-9 6-9 6-9 6-9 6-9 6-9 6-9 6-9 6-9 6-9 6-9 6-9 6-9 6-9 6-9 6-9 6-9 6-9 6-9 6-9 6-9 6-9 6-9 6-9 6-9 6-9 6-9 6-9 6-9 6-9 6-9 6-9 6-9 6-9 6-9 6-9 6-9 6-9 6-9 6-9 6-9 6-9 6-9 6-9 6-9 6-9 6-9 6-9 6-9 6-9 6-9 6-9 6-9 6-9 6-9 6-9 6-9 6-9 6-9 6-9 6-9 6-9 6-9 6-9 6-9 6-9 6-9 6-9 6-9 6-9 6-9 6-9 6-9 6-9 6-9 6-9 6-9 6-9 6-9 6-9 6-9 6-9 6-9 6-9 6-9 6-9 6-9 6-9 6-9 6-9 6-9 6-9 6-9 6-9 6-9 6-9 6-9 6-9 6-9 6-9 6-9 6-9 6-9 6-9 6-9 6-9 6-9 6-9 6-9 6-9 6-9 6-9 6-9 6-9 6-9 6-9 6-9 6-9 6-9 6-9 6-9 6-9 6-9 6-9 6-9 6-9 6-9 6-9 6-9 6-9 6-9 6-9 6-9 6-9 6-9 6-9 6-9 6-9 6 6 -9 6 6 -9 6 -9 6 6 -9 6 -9	175 195 305 260 220 205 225 230 190 200 205 175 240 205 175 240 205 175 240 205 175 240 205 175 240 205 235 175 240 205 235 2 50 2 50 1 75 2 50 1 75 2 185 2 50 1 75 2 155 1 75 2 155 1 75 2 150 1 200 2 25 1 75 2 150 1 200 2 25 1 75 2 150 1 200 2 25 1 75 1 200 2 25 1 75 1 200 2 25	Fr. Sr. Jr. F. Jr. J r. Jr. Jr. Fr. F. Jr. RFr. Fr. Fr. So. Fr. So. So. Fr. So. So. Fr. So. So. So.	Seward, Neb. (Seward/Nebraska-Kearney) Nashville, Tenn. (IMG [Fla.] Academy) Benkelman, Neb. (Dundy County-Stratton/Hastings College) Honolulu, Hawaii (St. Louis/Arizona State) Oakland, Neb. (Oakland-Craig) Baltimore, Md. (St. John's College[D.C.]/Georgia) Jacksonville, Fla. (Sandalwood/Georgia Tech) Amite, La. (St. Helena/Hutchinson[Kan.] CC) Omaha, Neb. (Creighton Prep) Crowley, Texas (Arlington Martin) York, Neb. (York) Omaha, Neb. (Millard South) Philadelphia, Pa. (Imhotep Institute) Pittsburg, Calif. (De La Salle) Omaha, Neb. (Lakeview) Lincoln, Neb. (Southeast) Bay City, Texas (Bay City) Austin, Texas (Manor) Argyle, Texas (Arlington Martin) Sacramento, Calif. (Jesuit/American River CC) St. Louis, Mo. (Trinity Catholic/Texas) Parkville, Mo. (Park Hill South/Iowa Central CC) Detroit, Mich. (Lincoln [Neb.] High) Marrero, La. (John Ehret/Alabama) Bonney Lake, Wash. (Bonney Lake) Grand Blanc, Mich. (Grand Blanc Community)

Huskers

Lettermen in Bold; *Indicates Letters Earned

PRONUNCIATION GUIDE

Nate Boerkircher Janiran Bonner Ru'Quan Buckley	juh-NIGH-run ROO-kwan
Marques Buford Jr	marr-KEESE
Brian Buschini	
Jimari Butler	jih-MAR-ee
Malachi Coleman	MAL-uh-kie
Corey Collier Jr.	CALL-yer
Thomas Fidone II	
Isaiah Garcia-Castaneda .	CAST-uh-NAY-duh
Mikai Gbayor	meh-KYE BAY-er
Gunnar Gottula	
Heinrich HaarbergH	IINE-rick HARR-burg
Ashton/Cooper Hausman	
Nick Henrich	
Jacob Hohl	
Nash Hutmacher	
Elijah Jeudy	JUDY

NUMERICAL ROSTER

40	Trevor Ruth	FB
41	Elliott Brown	WR
42	Cole Ballard	RB
42		LB
	Mikai Gbayor	
43	Michael Booker III	LB
43	Landon Ternus	FB
44	Luke Lindenmeyer	TE
44	Syncere Safeeullah	DB
45	Braden Klover	FB
45	Marco Ortiz	LS
46	Grant Buda	LB
46	John Goodwin	TE
47	Caden Becker	TE
47	Gage Stenger	LB
48	Cayden Echternach	TE
48	MJ Sherman	LB
49	Mason Jones	DB
49	Danny Pasko	LB
50	Noah Bustard	LB
51	Justin Evans-Jenkins	OL
52	Dylan Rogers	LB
53	Jacob Bower	LB
53	Conor Connealy	OL
54	Bryce Benhart	OL
54	Korver Demma	LB
55	Vincent Carroll-Jackson	DL
56	Grant Tagge	LB
57	Ethan Piper	OL
58	Mason Goldman	OL
59	Henry Lutovsky	OL
61	Dylan Parrott	OL
62	Sam Sledge	OL
63	Nouredin Nouili	OL
65		OL
	Teddy Prochazka	
66	Ben Scott	OL
67	Joey Mancino	OL
69	Turner Corcoran	OL
70	Keegan Menning	OL
71	Jacob Hood	OL
73	David Borchers	OL
74	Brock Knutson	OL
75	Tyler Knaak	OL
75	Maverick Noonan	LB
77	Gunnar Gottula	OL
78	Jacob Brandl	OL
79	Grant Seagren	OL
80	Jacob Herbek	DL
81	Ismael Smith Flores	TE
82	Isaiah Garcia-Castaneda	WR
83	Jake Appleget	TE
84	Alex Bullock	WR
85	Jaidyn Doss	WR
86	AJ Rollins	DL
87	Nate Boerkircher	TE
87		DL
	Brodie Tagaloa	
88	Ru'Quan Buckley	DL
88	Cooper Hausmann	WR
90	Jacob Hohl	Р
90	James Williams	DL
92	Sua Lefotu	DL
93	Kai Wallin	DL
94	Riley Van Poppel	DL
95	Jason Maciejczak	DL
95	Spencer Pankratz	PK
96	Leslie Black	DL
96 96	Camden Witucki	LS
97	Blaise Gunnerson	DL
98	Will DePooter	LS



CAREER STARTS - OFFENSE

PLAYER	'18	'19	'20	'21	'22	'23	ALL
Benhart	-	0	8	10	11	11	40
Scott	-	0~	4~	13~	11~	10	38
Corcoran	-	-	1	11	12	7	31
Kemp IV	0+	2+	9+	10+	4+	3	28
Piper	-	0	7	3	8	7	27
Sims	-	-	10&	6&	7&	2	25
Nouili	-	7!	0	7	0	10	24
Washington	-	1@	0@	7@	10	3	21
Grant	0\$	0\$	-	-	12	3	15
Boerkircher	-	-	0	0	4	6	10
Prochazka	-	-	-	2	3	5	10
Fidone III	-	-	-	0	0	8	8
Haarberg	-	-	-	0	0	8	8
R. Johnson	-	0	0	7	0	1	8
GCastaned	la -	-	0^	7^	0	0	7
A. Bullock	-	-	-	0	0	6	6
E. Johnson	-	-	-	-	0	5	5
Coleman	-	-	-	-	-	5	5 5 5
Evans-Jenki	ns-	-	-	-	0	5	
Lindenmeye	er -	-	-	-	0	4	4
Fleeks	1*	1*	0*	1*	0*	1	4
Ervin Jr.	-	-	-	2	0	2	4
Purdy	-	-	1\$	0\$	2	0	3 3 3
Lutovsky	-	-	-	0	2	1	3
Bonner	-	-	-	-	0	3	3
Lloyd	-	-	-	-	-	1	1
Mancino	-	-	-	0	0	1	1

~at Arizona State; +at Virginia; &at Georgia Tech; @at Texas; !at Colorado State; \$at Florida State; =^at New Mexico State; *at Baylor;

CAREER STARTS - DEFENSE PLAYER '19 '20 '21 '22 '23 ALL Brown 15* 7* 7* Reimer Newsome Robinson Henrich Gifford Hartzog _ Buford Jr. _ Hutmacher -Hill ^0 7** -Bullock Butler -Singleton --Sherman Sanford Gunnerson Lenhardt Gbayor _ _ Wright Umanmielen -_ Lynum ---

*at FCS Northern Iowa; ^at Arizona State;

**-includes 1 start on offense in 2023

CAREER STARTS - SPECIAL TEAMS								
PLAYER	'19	'20	'21	'22	'23	ALL		
Buschini	0#	2#	13#	12	11	38		
Bleekrode	0*	7*	11*	12	0	30		
Alvano	-	-	-	-	11	11		

*at Furman; #at Montana

OFFENSIVE DEPTH CHART

LT	65 77	Teddy Prochazka Gunnar Gottula	6-10 6-5	325 295	So. Fr.	Elkhorn, Neb. Lincoln, Neb.
LG	51	Justin Evans-Jenkins	6-1	315	RFr.	East Orange, N.J.
	62	Sam Sledge	6-3	285	Fr.	Omaha, Neb.
С	66 51	Ben Scott Justin Evans-Jenkins	6-5 6-1	305 315	Jr. RFr.	Honolulu, Hawaii East Orange, N.J.
RG	63	Nouredin Nouili	6-4	315	Sr.	Frankfurt, Germany
ĸĠ	59	Henry Lutovsky	6-6	325	So.	Crawfordsville, Iowa
RT	54 75	Bryce Benhart Tyler Knaak	6-9 6-6	315 325	Jr. RFr.	Lakeville, Minn. Cottonwood Heights, Utah
	87	Nate Boerkircher	6-5	245	So.	Aurora, NebOR-
TE	24	Thomas Fidone II	6-6	250	So.	Council Bluffs, Iowa
	44	Luke Lindenmeyer	6-3	260	RFr.	LaVista, Neb.
SLOT	1	Billy Kemp IV	5-9	180	Sr.	Richmond, Va.
WR	84 19	Alex Bullock Jaylen Lloyd	6-2 5-10	205 160	So. Fr.	Omaha, Neb. Omaha, Neb.
	15	Malachi Coleman	6-4	190	Fr.	Lincoln, Neb.
WR	17	Ty Hahn	6-2	200	So.	Johnson, Neb.
QB	12	Chubba Purdy	6-2	210	So.	Queen Creek, ArizOR-
QD	10 7	Heinrich Haarberg Jeff Sims	6-5	215	So.	Kearney, NebOR-
	21	Emmett Johnson	6-4 5-11	220 190	Jr. RFr.	Jacksonville, Fla.
RB	23	Anthony Grant	5-11	205	Sr.	Minneapolis, MinnOR- Buford, GaOR-
	11	Joshua Fleeks	6-0	205	Sr.	Dallas, Texas
FB	16	Janiran Bonner	6-2	220	RFr.	Ellenwood, GaOR-
FD	34	Barret Liebentritt	6-0	235	So.	Omaha, Neb.
DEFE	NSI	VE DEPTH CHA	RT			
	9	Ty Robinson	6-6	310	Jr.	Gilbert, Arizona
DE	97	Blaise Gunnerson	6-6	265	So.	Carroll, Iowa
	14 0	Chief Borders Nash Hutmacher	6-4 6-4	245 330	So.	Chicago, Ill.
DT	0 94	Riley Van Poppel	6-4 6-5	275	Jr. Fr.	Oacoma, S.D. Argyle, Texas -OR-
	88	Ru'Quan Buckley	6-5	295	So.	Wyoming, Mich.
	10	Jimari Butler	6-4	245	So.	Mobile, AlaOR-
DE	11	Cameron Lenhardt	6-3	250	Fr.	Staten Island, N.Y.
	90	James Williams	6-5	235	So.	Parkville, Mo.
LB	4 33	Luke Reimer Javin Wright	6-1 6-5	225 215	Sr. Jr.	Ashland, Kan. Chandler, Ariz.
LB	3	Nick Henrich	6-3	235	Jr.	Omaha, NebOR-
	5	John Bullock	6-0	220	Jr.	Omaha, Neb.
JACK	42 48	Mikai Gbayor MJ Sherman	6-2 6-3	230 250	So. Jr.	Irvington, N.J. -OR- Baltimore, Md. -OR-
JACK	18	Princewill Umanmielen	6-4	240	Fr.	Austin, Texas
	31	Tommi Hill	6-0	195	Jr.	Orlando, Fla.
CB	15	Tamon Lynum	6-2	185	So.	Orlando, Fla.
	28	Ethan Nation	5-10	160	Fr.	Roswell, Ga.
ROV	2 26	Isaac Gifford Koby Bretz	6-1 6-2	205 215	Jr. So.	Lincoln, Neb. Omaha, Neb.
6	12	Omar Brown	6-1	200	Sr.	Minneapolis, Minn.
S	23	Corey Collier Jr.	6-1	190	So.	Miami, Fla.
S	24 37	Marques Buford Jr. Phalen Sanford	5-11 5-11	190 195	Jr. Sr.	DeSoto, Texas -OR- Benkelman, Neb.
	6	Quinton Newsome	6-1	185	Sr.	Suwanee, Ga.
CB	13	Malcolm Hartzog	5-9	175	So.	Silver Creek, Miss.
SPEC	IAL	TEAMS DEPTH	CHAI	RT		
DI	30	Tristan Alvano	6-1	200	Fr.	Omaha, Neb.
PK	38	Timmy Bleekrode	5-8	190	Sr.	Atlanta, Ga.
Р	18 38	Brian Buschini Timmy Bleekrode	6-1 5-8	225 190	Jr. Sr.	Helena, Mont. Atlanta, Ga.
КО	30	Tristan Alvano	6-1	200	Fr.	Omaha, NebOR-
KU	18	Brian Buschini	6-1	225	Jr.	Helena, Mont.
Н	18	Brian Buschini	6-1	225	Jr.	Helena, Mont.
LS	45	Marco Ortiz	6-4	245	Sr.	Richmond, Va.
	96 28	Camden Witucki	6-2	255	So.	Grand Blanc, Mich.
KR	28 35	Kwinten Ives Trevin Luben	6-2 5-11	185 205	Fr. So.	Beverly, N.J. Wahoo, Neb.
PR	1	Billy Kemp IV	5-9	180	Sr.	Richmond, Va.
I K	28	Ethan Nation	5-10	160	Fr.	Roswell, Ga.
		PAGE 19				

2023 NEBRASKA GAME-BY-GAME STARTERS

OFFENSIVE STARTING LINEUPS

OPPONENT	WR	WR	WR	TE	RT	RG	С	LG	LT	QB	RB	PK
Minnesota	Fidone II*	Lindenmeyer*	Evans-Jenkins*	Boerkircher	Benhart	Nouili	Scott	Piper	Corcoran	Sims	Ervin	Alvano
Colorado	Fidone II^	Washington	Bullock	Boerkircher	Benhart	Nouili	Scott	Piper	Corcoran	Sims	Ervin	Alvano
Northern III.	Kemp IV	Washington	Bullock	Bonner+	Benhart	Nouili	Scott	Piper	Corcoran	Haarberg	R. Johnson	Alvano
La. Tech	Hill	Coleman	Kemp	Fidone II	Benhart	Nouili	Scott	Piper	Corcoran	Haarberg	Grant	Alvano
Michigan	Bonner+	Washington	Bullock	Lindenmeyer	Benhart	Nouili	Scott	Piper	Corcoran	Haarberg	Grant	Alvano
Illinois	Fidone II*	Lindenmeyer*	Prochazka*	Boerkircher	Benhart	Nouili	Scott	Piper	Corcoran	Haarberg	E. Johnson	Alvano
Northwestern	Fidone II^	Coleman	Bullock	Boerkircher	Benhart	Nouili	Scott	Piper	Corcoran	Haarberg	E. Johnson	Alvano
Purdue	Bonner+	Lindenmeyer*	Bullock	Boerkircher	Benhart	Lutovsky	Evans-Jenkins	Mancino	Prochazka	Haarberg	E. Johnson	Alvano
Michigan St.	Fleeks\$	Coleman	Bullock	Fidone II	Benhart	Nouili	Scott	Evans-Jenkins	Prochazka	Haarberg	Grant	Alvano
Maryland	Fidone II^	Coleman	Lloyd	Boerkircher	Benhart	Nouili	Scott	Evans-Jenkins	Prochazka	Haarberg	E. Johnson	Alvano
Wisconsin	Kemp IV	Coleman	Bullock	Fidone II	Benhart	Nouili	Scott	Evans-Jenkins	Prochazka	Purdy	E. Johnson	Alvano
lowa												

Huskers: -

*NU opened with 3 tight ends & 6 offensive linemen; ^NU opened with 2 tight ends; +NU opened with a fullback; \$NU opened with 2 running backs

DEFENSIVE STARTING LINEUPS

OPPONENT	DE	DT	DE	LB	LB	JACK/LB	CB	ROV	S	S	СВ	Р
Minnesota	Gunnerson	Hutmacher	Robinson	Reimer	Bullock	Lenhardt*	Newsome	Gifford	Brown	Singleton	Hartzog	Buschini
Colorado	Gunnerson	Hutmacher	Lenhardt	Reimer	Bullock	Gbayor	Newsome	Gifford	Brown	Singleton	Hartzog	Buschini
Northern III.	Lenhardt	Hutmacher	Robinson	Reimer	Bullock	Gbayor	Newsome	Gifford	Brown	Singleton	Hartzog	Buschini
La. Tech	Gunnerson	Hutmacher	Robinson	Reimer	Bullock	Gbayor	Newsome	Gifford	Brown	Singleton	Hartzog	Buschini
Michigan	Gunnerson	Hutmacher	Robinson	Sherman	Bullock	Henrich	Newsome	Gifford	Hill	Singleton	Hartzog	Buschini
Illinois	Butler	Hutmacher	Robinson	Sherman	Bullock	Henrich	Newsome	Gifford	Hartzog	Sanford	Hill	Buschini
Northwestern	Butler	Hutmacher	Robinson	Reimer	Bullock	Sherman	Lynum	Gifford	Hartzog	Sanford	Hill	Buschini
Purdue	Butler	Hutmacher	Robinson	Reimer	Bullock	Umanmielen	Newsome	Gifford	Brown	Sanford	Hartzog	Buschini
Michigan St.	Butler	Hutmacher	Robinson	Reimer	Bullock	Sherman	Newsome	Gifford	Hartzog	Sanford	Hill	Buschini
Maryland	Lenhardt	Hutmacher	Robinson	Reimer	Henrich	Gbayor	Hartzog	Gifford	Brown	Buford Jr.	Hill	Buschini
Wisconsin	Butler	Hutmacher	Robinson	Reimer	Henrich	Wright	Newsome	Gifford	Brown	Buford Jr.	Hill	Buschini
lowa												

*Nebraska opened with 4 defensive linemen

2023 NEBRASKA PLAYER PARTICIPATION

PLAYER, POS.	GP	GS	PLAYER, POS.	GP	GS	PLAYER, POS.	GP	GS
Tristan Álvano, PK	11	11	Isaac Gifford, DB	11	11	Roman Mangini, WR	2	0
Jake Appleget, TE	5	0	John Goodwin, TE	2	0	Maurice Mazzccua, RB	1	0
Bryce Benhart, OL	11	11	Gunnar Gottula, OL	3	0	Keegan Menning, OL	1	0
Timmy Bleekrode, PK	2	0	Anthony Grant, RB	10	3	Barron Miles Jr., WR	1	0
Nate Boerkircher, TE	11	6	Blaise Gunnerson, DL	11	4	Javier Morton, DB	2	0
Janiran Bonner, FB	11	3	Heinrich Haarberg, QB	10	8	Ethan Nation, DB	6	0 9
Michael Booker III, LB	7	0	Ty Hahn, WR	11	0	Quinton Newsome, DB	10	9
Chief Borders, DL	11	0	Malcolm Hartzog, DB	11	10	Noure Nouili, OL	10	10
Dwight Bootle II, DB	3	0	Ashton Hausmann, DB	11	0	Marco Ortiz, LS	11	0
Derek Branch, DB	1	0	Cooper Hausmann, WR	1	0	Dylan Parrott, OL	3	0
Koby Bretz, DB	9	0	Nick Henrich, LB	10	4	Ethan Piper, OL	7	7
Elliott Brown, WR	2	0	Jacob Herbek, DL	5	0	Teddy Prochazka, OL	9	5
Omar Brown, DB	11	7	Tommi Hill, DB/WR	11	7	Chubba Purdy, QB	5	
Ru'Quan Buckley, DL	8	0	Jacob Hood, OL	1	0	Luke Reimer, LB	9	9
Margues Buford Jr., DB	3	2	Nash Hutmacher, DL	11	11	<u>Ty Robinson, DL</u>	11	10
Alex Bullock, WR	11	7	Kwinten Ives, RB	3	0	AJ Rollins, DL	3	0 4
John Bullock, LB	11	9	Elijah Jeudy, DL	11	0	Phalen Sanford, DB	11	
Brian Buschini, P	11	11	Emmett Johnson, RB	11	5	Ben Scott, OL	11	10
Jimari Butler, DL	10	5	Rahmir Johnson, RB	3	1	MJ Sherman, LB	11 5	4
Jeremiah Charles, DB	1	0	Billy Kemp IV, WR	10	3	Jeff Sims, QB	-	
Blake Closman, DB	2	0	Braden Klover, FB	1	0	DeShon Singleton, DB	5	5
Malachi Coleman, WR	10	5	Tyler Knaak, OL	8	0	Garrett Snodgrass, LB Rahmir Stewart, DB	1	
Corey Collier Jr., DB	5	0	Sua Lefotu, DL	2	0	Grant Tagge, LB	11	0
Turner Corcoran, OL	7	7	Cameron Lenhardt, DL	9	4	Taveon Thompson, WR	2	0
Jaidyn Doss, WR	4	0	Barret Liebentritt, FB	7	0	Princewill Umanmielen, LB	10	1
Gabe Ervin Jr., RB	3	2	Luke Lindenmeyer, TE	11	4	Riley Van Poppel, DL	10	
Justin Evans-Jenkins, OL	11	5	Jaylen Lloyd, WR	9	1	Kai Wallin, DL	4	0
Thomas Fidone II, TE	11	8	Trevin Luben, RB	5	0	Marcus Washington, WR	6	
Joshua Fleeks, RB/WR	9	1	Henry Lutovsky, OL	11	1	James Williams, DL	4	3
Isaiah Garcia-Castaneda, WR	1	0	Tamon Lynum, DB	11	1	Kaine Williams, LB	4	0
Mikai Gbayor, LB	11	4	Joey Mancino, OL	2	1	Javin Wright, LB	11	0
			· · ·					



NEBRASKA RECORD

• Longest Field Goal by a Freshman: 55 yards

CAREER NOTES

- Set Nebraska all-class records for field goals in a game (5 in 2022 state championship game) and in a season (16 in 2022)
- Made 27 field goals in his career, a Nebraska Class A state record
- Made five field goals in the 2022 state final, including a game-winning walk-off 50-yarder

SEASON HIGHLIGHTS

- Has started every game at place-kicker
- Connected on a 27-yard field goal at Minnesota
- Also kicked off twice, both of which resulted in Minnesota starting drives inside the 20-yard line
- Made two PATs at Colorado and had a touchback
- Made five PATs vs. NIU and had one touchback
- Was 4-of-4 on extra points and had two touchbacks on four kickoffs vs. Louisiana Tech
- Had one PAT and one touchback vs. Michigan
- Made a career-high two field goals at Illinois
- Made a 47-yard field goal vs.Northwestern
- Hit a 55-yard field goal vs. Purdue, tied for the 2nd-longest field in goal school history and the longest by a freshman
- Made a 24-yard field goal at Michigan St.
- Made a 38-yard field goal against Maryland and had three touchbacks on three kickoffs
- Sent the game into overtime at Wisconsin with a 30-yard field goal with four seconds left

GAME-BY-GAME

OPPONENT	XP-ATT	FG-ATT	LG	ВК	PTS
@ Minnesota	1_1	1_1	27	0	4

@ Minnesota	1-1	1-1	27	0	4
@ Colorado	2-2	0-1	-	0	2
Northern Illinois	5-5	0-0	-	0	5
Louisiana Tech	4-4	0-1	-	0	4
Michigan	1-1	0-1	-	0	1
@ Illinois	2-2	2-3	32	0	8
Northwestern	2-2	1-1	47	0	5
Purdue	4-4	1-1	55	0	7
@ Michigan St.	2-2	1-1	24	0	5
Maryland	1-1	1-1	38	0	4
@ Wisconsin	2-2	1-2	30	0	5
lowa					

CAREER STATS							
YEAR	G/S	PAT	FG	PCT.	PTS	LG	
2023	11/11	26-26	8-13	61.5	50	55	
KICKOFFS: 30 att., 13 touchbacks							

CAREER HIGHSField Goal Attempts3 at Illinois (2023)Field Goals Made2 at Illinois (2023)Long Field Goal55 vs. Purdue (2023)Points8 at Illinois (2023)PATs5 vs. Northern Illinois (2023)





6-9 | 315 | JR. | OL LAKEVILLE, MINN.

CAREER HONORS

- Big Ten Distinguished Scholar (2022)
- 3-Time Academic All-Big Ten
- 8-Time Nebraska Scholar-Athlete Honor Roll

NEBRASKA RECORD

• Most Career Starts at Right Tackle: 40

2023 WATCH LIST

Senior Bowl

PERSONAL NOTES

• Earned his degree in criminal justice

CAREER NOTES

- Was the 12th true freshman offensive lineman to play in a game in Nebraska history
- Has made 40 career starts at right tackle, the most at right tackle in program history and the 2nd-most overall starts by an offensive lineman

SEASON HIGHLIGHTS

- Has started every game at right tackle
- Made his 30th career start at right tackle at Minnesota, the fourth Husker to start 30 games at right tackle
- Made his 40th career start at right tackle at Wisconsin, the most starts by a right tackle in school history

CAREER STATS

• Games: 46 (3 in 2019; 8 in 2020; 12 in 2021; 12 in 2022, 11 in 2023)

• Starts: 40

(8 in 2020; 10 in 2021; 11 in 2022; 11 in 2023)

STARTS BY A HUSKER RIGHT TACKLE

RK.	PLAYER	STARTS
1.	Bryce Benhart	40
2	Dan Vili Waldrop	39

STARTS BY AN OFFENSIVE LINEMAN

RK.	PLAYER	STARTS
1.	Jeremiah Sirles	41
2.	Brenden Jaimes	40
	Bryce Benhart	40





CAREER HONORS (2019-21: FCS FURMAN)

- 2-Time Second-Team All-Southern Conference
- Southern Conference Special Teams Player of the Week (2020)
- 2-Time Southern Conf. Academic Honor Roll

PERSONAL NOTES

• Earned his bachelor's degree from Furman and is on track to earn his MBA from NU in December

CAREER NOTES

- Graduate transfer from FCS Furman (2018-21) in his second season at Nebraska
- Earned his degree in business administration
- Was the Palladins' starting place-kicker in each of his final two seasons (2020 & 2021)
- Was also Furman's starting punter in 2020 and 2021, averaging 42.9 yards on 91 career punts

SEASON HIGHLIGHTS

- Has played in three games
- Ran a fake field goal as the holder against Louisiana Tech and had a 10-yard rush on 4th & 4 to keep a touchdown drive alive
- Had a touchback on one kickoff vs. Purdue

GAME-BY-GAME

OPPONENT	XP-ATT F	G-AT	T LO	і ВК	PTS
@ Minnesota	-Did	Not	Play-		
@ Colorado	-Did	Not	Play-		
Northern Illinois	-Did	Not	Play-		
Louisiana Tech	0-0	0-0	-	-	0
Michigan	-Did	Not	Play-		
@ Illinois	-Did	Not	Play-		
Northwestern	-Did	Not	Play-		
Purdue	0-0	0-0	-	-	0
@ Michigan St.	-Did	Not	Play-		
Maryland	-Did	Not	Play-		
@ Wisconsin	0-0	0-0	-	-	0
lowa					

	CAF	REER K	(ICKIN	G STA	TS	
YEAR	G/S	PAT	FG	PCT.	PTS	LG
2018		F	Redshir	t		
2019*^	3/0	1/1	0/0	0.0	1	-
2020^	7/7	16/18	6/7	85.7	34	47
2021^	11/11	30/32	15/18	83.3	75	51
2022	12/12	34/35	9/12	75.0	61	46
2023	3/0	0/0	0/0	0.0	0	-
TOTAL	36/30	81/86	30/37	81.1	171	51

*Redshirt season; ^at FCS Furman Note: 2020 season played in the spring of 2021

KICKOFFS: 93 att., 36 touchbacks PUNTS: 91 att., 42.3 avg, long of 69 yds RUSHING: 1 att., 10 yds, 0 TDs

CAREER HIGHS				
Field Goal Attem	pts	4 twice*		
Field Goals Made	4 at Tenne	ssee Tech (2021)*		
Long Field Goal	51 at Tenne	ssee Tech (2021)*		
Points		14 twice*		
PATs		6 four times		

*at FCS Furman



BOERKIRCHER

AURORA, NEB.

CAREER HONORS

- 2-Time Academic All-Big Ten 5-Time Nebraska Scholar-Athlete Honor Roll

CAREER NOTES

• Former walk-on who was placed on scholarship in the spring of 2023

SEASON HIGHLIGHTS

- Has played in 10 games with six starts
- Had a four-yard catch at Minnesota
- Made two receptions at Colorado for a careerhigh 33 yards
- Had a seven-yard catch against No. 2 Michigan
- Started against Northwestern and had a sevenyard reception
- Started against Maryland and had an 11-yard carry for a first down on a fake punt
- Was limited during the Wisconsin game due to injury

GAME-BY-GAME

OPPONENT	REC.	YDS	TD	LONG
@ Minnesota	1	4	0	4
@ Colorado	2	33	0	17
Northern Illinois	0	0	0	-
Louisiana Tech	0	0	0	-
Michigan	1	7	0	7
@ Illinois	0	0	0	-
Northwestern	1	7	0	7
Purdue	0	0	0	-
@ Michigan St.	0	0	0	-
Maryland	0	0	0	-
@ Wisconsin	0	0	0	-
lowa				







16

CAREER HONORS

•Nebraska Scholar-Athlete Honor Roll (Fall 2022)

CAREER NOTES

• Switched from tight end to fullback during the 2023 spring season

SEASON HIGHLIGHTS

- Has played in every game with three starts
- Was targeted on one pass at Colorado
- Made his first career start vs. Northern Illinois
- Started against No. 2 Michigan and had two carries for five yards, the first carries of his career
- Had a five-yard reception at Illinois
- Started against Purdue and had a 2-yard carry
- Had a 2-yard touchdown run against Maryland for his first career score

GAME-BY-GAME

OPPONENT	ATT.	YDS	TD	LONG
@ Minnesota	0	0	0	-
@ Colorado	0	0	0	-
Northern Illinois	0	0	0	-
Louisiana Tech	0	0	0	-
Michigan	2	5	0	3
@ Illinois	0	0	0	-
Northwestern	0	0	0	-
Purdue	1	2	0	2
@ Michigan St.	0	0	0	-
Maryland	1	2	1	2
@ Wisconsin	0	0	0	-
lowa				

CHIFF RORDERS 6-4 | 245 | SO. | DL CHICAGO, ILL.

CAREER HONORS

•Nebraska Scholar-Athlete Honor Roll (Spring 2023)

CAREER NOTES

- First-year transfer from Florida
- Played in 16 games and had two tackles as primarily a special teams player in his two seasons as a Gator (2021-22)

SEASON HIGHLIGHTS

- Has played in every game and totaled a careerhigh nine tackles
- Made his Husker debut at Minnesota
- Recorded his first two tackles as a Husker against Northern Illinois
- Had one solo tackle vs. Louisiana Tech
- Made a career-high three tackles against No. 2 Michigan
- Totaled two tackles with his first career TFL and first career pass breakup at Illinois
- Made one tackle against Purdue

GAME-BY-GAME

OPPONENT	UT-AT-TT	TFL-YD	SACK-YD
@ Minnesota	0-0-0	0.0-0	0.0-0
@ Colorado	0-0-0	0.0-0	0.0-0
Northern Illinois	5 1-1-2	0.0-0	0.0-0
Louisiana Tech	1-0-1	0.0-0	0.0-0
Michigan	0-3-3	0.0-0	0.0-0
@ Illinois	0-2-2	0.5-0	0.0-0
Northwestern	0-0-0	0.0-0	0.0-0
Purdue	1-0-1	0.0-0	0.0-0
@ Michigan St.	0-0-0	0.0-0	0.0-0
Maryland	0-0-0	0.0-0	0.0-0
@ Wisconsin	0-0-0	0.0-0	0.0-0
lowa			

	CAREER TACKLE STATS					
YEAR	G/S	UT	AT	ΤТ	TFL-YD	SCK-YD
2021*^	4/0	1	0	1	0.0-0	0.0-0
2022*	12/0	0	2	2	0.0-0	0.0-0
2023	11/0	3	6	9	0.5-0	0.0-0
TOTAL	27/0	4	8	12	0.5-0	0.0-0
*at Flor	ida; ^l	Reds	hirt s	easc	n	

CA	REER	MIS	CELLA	NEOL	JS STAT	rs 🛛
YEAR	FF	FR	PBU	INT	QBH	BLK
2021	0	0	0	0	0	0
2022	0	0	0	0	0	0
2023	0	0	1	0	0	0
TOTAL	0	0	1	0	0	0
*at Flori	da: ^	Redsh	irt seas	on		

C/	AREER HIGHS
Tackles	3 vs. Michigan (2023)
TFLs	0.5 at Illinois (2023)
Sacks	none
Breakups	1 at Illinois (2023)
*at Florida	

	CARE	ER RE	CEIVI	NG ST/	ATS	
YEAR	G/S	REC.	YDS	Y/R	Y/G	TD
2020		Dic	d Not P	lay		
2021*	3/0	2	14	7.0	4.7	0
2022	12/4	6	52	8.7	4.3	1
2023	11/6	5	51	10.2	4.6	0
TOTAL	26/10	13	117	9.0	4.5	1
*Dodal	irt an ar					

*Redshirt season

RUSHING: 1 att., 11 yds, 0 TDs

CAREER HIGHS

Receptions		2 twice
Receiving Yards		33 at Colorado (2023)
Receiving Toucho	lowns	1 vs. No. Dakota (2022)
Long Reception	19 vs. N	orth Dakota [TD] (2022)

	CAR	EER R	USHIN	IG STA	ITS 👘	
YEAR	G/S	ATT.	NET	Y/A	Y/G	TD
2022			Redshii	rt		
2023	10/3	4	9	2.3	0.9	1
TOTAL	10/3	4	9	2.3	0.9	1
*Redsh	irt sea	son				

RECEIVING: 1 rec., 5 yds, 0 TDs

CAREER HIGHS

2 vs. Michigan (2023)
5 vs. Michigan (2023)
1 vs. Maryland (2023)
3 vs. Michigan (2023)



CAREER HONORS (2019-21: FCS UNI)

- First-Team FCS All-American (2019, Phil Steele)
- Third-Team FCS All-American (2019, AP)
- FCS Defensive Freshman of the Year (2019)
- FCS All-America Sophomore Team (2021)
- First-Team All-Missouri Valley [MVFC] (2019) • 2-Time Honorable-Mention All-MVFC
- 2-1 Ime Honorable-Iviention All-IVIVEC
- FCS Defensive Player of the Week (2019)
 MVFC Defensive Player of the Week (2019)
- MVFC Detensive Flayer of the Week (2019)
- •Nebraska Scholar-Athlete Honor Roll (Spring 2022)

CAREER NOTES

- Spent three seasons at FCS Northern Iowa (2019-21) and is in his second season at NU
- Started 29 games at UNI, totaling 140 tackles, 9.0 TFLs, 13 breakups and eight interceptions

CAREER SUPERLATIVES

• Double-Digit Tackle Games: 1 (at UNI)

ACTIVE FBS CAREER RANKINGS

- Interceptions: 9th (9)*
- *includes stats from FCS Northern Iowa

SEASON HIGHLIGHTS

- Has played in every game with seven starts and ranks 3rd on the team with 48 tackles
- Ranks 4th in the Big Ten with two forced fumbles
- Made his first start as a Husker and 30th career start at Minnesota
- Tied for the team lead with seven tackles and intercepted his first pass as a Husker
- His seven tackles in the opener were two more than he made in 12 games in 2022
- Recorded five solo tackles at Colorado with his first TFL as a Husker and a pass breakup
- Made two tackles against Northern Illinois
- Recorded eight tackles his highest total as a Husker - against Louisiana Tech with a forced fumble
- Had seven tackles with a half tackle for loss against No. 2 Michigan
- Totaled three tackles against Illiniois
- Recorded two tackles vs. Northwestern
- Started against Purdue and had four tackles with a career-high 1.5 TFLs
- Made two tackles at Michigan State
- Started against Maryland and had six tackles with two pass breakups, a forced fumble and a fumble recovery
- Started and had one tackle at Wisconsin

GAME-BY-GAME

OPPONENT	UT-AT-TT	TFL-YD	PBU	INT
@ Minnesota	5-2-7	0.0-0	0	1
@ Colorado	5-0-5	1.0-1	1	0
Northern Illinois	1-1-2	0.0-0	0	0
Louisiana Tech	7-1-8	0.0-0	0	0
Michigan	4-3-7	0.5-2	0	0
@ Illinois	1-2-3	0.0-0	0	0
Northwestern	1-1-2	0.0-0	0	0
Purdue	3-1-4	1.5-4	0	0
@ Michigan St.	1-1-2	0.0-0	0	0
Maryland	3-3-6	0.0-0	2	0
@ Wisconsin	1-0-1	0.0-0	0	0
lowa				

CAREER TACKLE STATS

YEAR	G/S	UT	AT	ΤT	TFL-YD	SCK-YD
2019*	15/15	46	31	77	4.0-11	0.0-0
2020*	7/7	19	11	30	2.0-7	0.0-0
2021*	7/7	24	9	33	3.0-7	0.0-0
2022	12/0	1	4	5	0.0-0	0.0-0
2023	11/7	32	15	47	3.0-7	0.0-0
TOTAL	52/36	122	70	192	12.0-32	0.0-0

*at FCS Northern Iowa

Note: 2020 season played in the spring of 2021

CAREER MISCELLANEOUS STATS						
YEAR	FF	FR	PBU	INT	QBH	BLK
2019*	0	3	5	6	0	0
2020*	0	0	5	1	0	1
2021*	1	0	3	1	0	0
2022	0	0	0	0	0	0
2023	2	1	3	1	0	0
TOTAL	3	4	16	9	0	1

*at FCS Northern Iowa

CAREER HIGHS

Tackles	11 at Iowa State (2019)*			
TFLs	1.5 vs. Purdue (2023)			
Sacks	none			
Breakups	3 at Western Illinois (2020)*			
Interceptions	2 at Illinois State (2019)*			
Blocked Field G	oal 1 at Western Illinois (2020)*			
*at FCS Northern Iowa				



CAREER HONORS

- Academic All-Big Ten (2022)
- 2-Time Nebraska Scholar-Athlete Honor Roll

CAREER NOTES

• Suffered a major knee injury in November of 2022 that kept him out of action for nearly one year

CAREER SUPERLATIVES

• Double-Digit Tackle Games: 1

SEASON HIGHLIGHTS

- Missed the first eight games of the season while continuing to recover from a 2022 season-ending injury
- Made his season debut at Michigan State and recorded two solo tackles
- Started against Maryland and had five tackles with a career-high 1.5 TFLs, including an 11yard sack for his first career sack
- Started at Wisconsin and finished with a careerhigh 10 tackles while tying his high with 1.5 TFLs

GAME-BY-GAME

		PBU	INT
-D	id Not Pl	ay-	
-D	id Not Pl	ay-	
-D	id Not Pl	ay-	
-D	id Not Pl	ay-	
-D	id Not Pl	ay-	
-D	id Not Pl	ay-	
-D	id Not Pl	ay-	
-D	id Not Pl	ay-	
2-0-2	0.0-0	0	0
3-2-5	1.5-12	0	0
9-1-10	1.5-2	0	0
	-C -C -C -C -C -C -C -C -C -C -2 -2 -2 -2 3-2-5	-Did Not Pl -Did Not Pl -Did Not Pl -Did Not Pl -Did Not Pl -Did Not Pl -Did Not Pl 2-0-2 0.0-0 3-2-5 1.5-12	-Did Not Play- -Did Not Play- -Did Not Play- -Did Not Play- -Did Not Play- 2-0-2 0.0-0 0 3-2-5 1.5-12 0

CAREER TACKLE STATS							
YEAR	G/S	UT	AT	TΤ	TFL-YD	SCK-YD	
2021	12/0	1	2	3	0.0-0	0.0-0	
2022	11/11	36	23	59	2.5-3	0.0-0	
2023	3/2	14	3	17	3.0-14	1.0-11	
TOTAL	26/13	51	28	79	5.5-17	1.0-11	

CA	REER	MISC	CELLA	NEOL	JS STAT	ſS
YEAR	FF	FR	PBU	INT	QBH	BLK
2021	0	0	0	0	0	0
2022	1	0	3	2	1	0
2023	0	0	0	0	0	0
TOTAL	1	0	3	2	1	0

	CAREER HIGHS
Tackles	10 at Wisconsin (2023)
TFLs	1.5 twice
Sacks	1.0 vs. Maryland (2023)
Breakups	1 three times
Interceptions	2 vs. Georgia Southern (2022)



- Academic All-Big Ten (2022)
- 3-Time Nebraska Scholar-Athlete Honor Roll

CAREER NOTES

• Former walk-on who was placed on scholarship during fall camp

PERSONAL NOTES

 His brother John is a Husker linebacker who also went from walk-on to scholarship player and the duo are the first brothers to start a game on different sides of the ball (1 on offense, 1 on defense) for Nebraska since 1987

SEASON HIGHLIGHTS

- Has played in every game with seven starts
- Led NU with three catches for 56 yards at Minnesota, including a 34-yard touchdown
- Made his first career start at Colorado
- Started and had a 33-yard catch vs. Northern Illinois • Caught a 14-yard pass against Louisiana Tech and had a 22-yard kickoff return
- Had two catches for 16 yards at Illinois, including a reception on a 4th-and-5 play that kept alive a Husker touchdown drive
- Caught a 15-yard pass against Northwestern
- Had three catches for 37 yards at Michigan State, tying his career high in receptions
- Had a 2-yard catch against Maryland
- Caught a 13-yard pass at Wisconsin

GAME-BY-GAME

OPPONENT	REC.	YDS	TD	LONG
@ Minnesota	3	56	1	34
@ Colorado	0	0	0	-
Northern Illinois	1	33	0	33
Louisiana Tech	1	14	0	14
Michigan	0	0	0	-
@ Illinois	2	16	0	10
Northwestern	1	15	0	15
Purdue	0	0	0	-
@ Michigan St.	3	37	0	25
Maryland	1	2	0	2
@ Wisconsin	1	13	0	13
lowa				

CAREER RECEIVING STATS YDS YEAR G/S REC. Y/R Y/G TD 2021 Redshirt 2/0 0 0.0 2022 0 0.0 14.3 11/7 13 16.9 2023 186

0

1

1

14.3 TOTAL 13/7 13 186 14.3 KICK RETURNS: 1 ret., 22 yds, 0 TDs

PUNT RETURNS: 2 ret., 0 yds, 0 TDs

Receptions	3 twice				
Receiving Yards	56 at Minnesota (2023)				
Receiving Toucho	lowns 1 at Minnesota (2023)				
Long Reception	34 at Minnesota [TD] (2023)				





6-0 | 220 | JR. | LB OMAHA. NEB.

CAREER HONORS

• 3-Time Nebraska Scholar-Athlete Honor Roll

CAREER NOTES

• Former walk-on who was placed on scholarship in the 2023 spring season

PERSONAL NOTES

- His brother Alex is a Husker wide receiver who also went from walk-on to scholarship player
- He and his brother both started at Colorado, marking the first time since 1987 that Nebraska had brothers start the same game on different sides of the ball (1 on offense, 1 on defense)

SEASON HIGHLIGHTS

- One of 10 Huskers to earn a single-digit number as one of the team's "toughest" players
- Has played in every game with nine starts
- Has recorded 45 tackles after entering the year with six career tackles
- Made his first career start at Minnesota and had six tackles with his first career pass breakup
- Had five tackles at Colorado
- Made three tackles against Northern Illinois
- Recorded a career-high eight tackles vs. Louisiana Tech with his first career TFL
- Made two tackles against No. 2 Michigan
- Totaled six tackles at Illinois with his first career sack and a pass breakup
- Had three tackles vs. Northwestern with 1.0 TFL and a half sack
- Totaled seven tackles against Purdue
- Had two tackles at Michigan State
- Recorded one tackle against Maryland
- Made two solo tackles at Wisconsin

GAME-BY-GAME

OPPONENT	UT-AT-TT	TFL-YD	SACK-YD
@ Minnesota	3-3-6	0.0-0	0.0-0
@ Colorado	4-1-5	0.0-0	0.0-0
Northern Illinois	2-1-3	0.0-0	0.0-0
Louisiana Tech	3-5-8	0.5-1	0.0-0
Michigan	0-2-2	0.0-0	0.0-0
@ Illinois	4-2-6	1.0-4	1.0-4
Northwestern	1-2-3	1.0-4	0.5-3
Purdue	5-2-7	0.0-0	0.0-0
@ Michigan St.	0-2-2	0.0-0	0.0-0
Maryland	0-1-1	0.0-0	0.0-0
@ Wisconsin	2-0-2	0.0-0	0.0-0
lowa			

CAREER TACKLE STATS							
YEAR	G/S	UT	AT	ΤТ	TFL-YD	SCK-YD	
2019			Re	edsh	irt		
2020			Di	d Nc	ot Play		
2021	12/0	2	3	5	0.0-0	0.0-0	
2022	10/0	1	0	1	0.0-0	0.0-0	
2023	11/9	24	21	45	2.5-9	1.5-7	
TOTAL	33/9	27	24	51	2.5-9	1.5-7	

CA	CAREER MISCELLANEOUS STATS					
YEAR	FF	FR	PBU	INT	QBH	BLK
2020	0	0	0	0	0	0
2021	0	0	0	0	0	0
2022	0	0	0	0	0	0
2023	0	0	2	0	1	0
TOTAL	0	0	2	0	1	0

	CAREER HIGHS
Tackles	8 vs. Louisiana Tech (2023)
TFLs	1.0 twice
Sacks	1.0 at Illinois (2023)
Breakups	1 twice



CAREER HONORS (2020-21: FCS MONTANA)

- FCS Punter of the Year (2021)
- FCS First-Team All-American (2021)
- First-Team All-Big Sky (2021)
- Campbell Trophy Semifinalist (2023)
- Nebraska Scholar-Athlete Honor Roll (Spring 2022)

2023 WATCH LIST

Ray Guy Award

PERSONAL NOTES

- Married his wife Kellie in 2021
- Is only Nebraska's fourth all-time letterwinner from Montana and the first since 1995
- Switched his jersey number from No. 95 to No. 18 in honor of former Husker Brook Berringer
- Earned his degree in criminal justice

CAREER NOTES

- Spent three seasons at Montana (2019-21), where he was the 2021 FCS Punter of the Year
- Ranked 3rd in the FCS in punting average in 2021 with a school-record average of 46.0
- Has placed 35 percent of his career punts inside the opponent's 20-yard line (67 of 193)
- His 44.0-yard average in 2022 was the eighthhighest average in Nebraska history

SEASON HIGHLIGHTS

- Has started every game at punter
- Placed all three of his punts inside the 20-yard line at Minnesota while averaging 47.7 yards per punt
- Had a 60-yard punt against the Gophers
- Also had one kickoff at Minnesota, which was returned to only the 19-yard line
- Punted four times at Colorado and had a touchback on his lone kickoff
- Averaged 42.8 yards on six punts against Northern Illinois
- Kicked off three times against NIU with two touchbacks
- Placed five of his six punts against Louisiana Tech inside the 20-yard line
- Averaged 45.7 yards per punt against Michigan despite kicking into the wind each time
- Punted four times at Illinois, placing one punt inside the 20-yard line
- Placed four of his seven punts against Northwestern inside the 20-yard line
- Had two punts longer than 50 yards and placed two of his five punts inside the 20 vs. Purdue
- Averaged 44.5 yards on two punts vs. Maryland
- Had a long punt of 49 yards at Wisconsin and placed one of his five punts inside the 20

BUSCHINI GAME-BY-GAME

OPPONENT	NO.	AVG	120	LONG
@ Minnesota	3	47.7	3	60
@ Colorado	4	35.0	0	46
Northern Illinois	6	42.8	1	48
Louisiana Tech	6	45.3	5	58
Michigan	3	45.7	0	50
@ Illinois	4	33.8	1	40
Northwestern	7	41.0	4	55
Purdue	5	45.6	2	59
@ Michigan St.	5	35.4	1	45
Maryland	2	44.5	0	46
@ Wisconsin	5	35.2	1	49
lowa				

CAREER PUNTING STATS

YEAR	NO.	AVG	LG	ΤВ	120	50+	BLK
2019*		R	edshi	irt			
2020*	6	43.3	52	0	5	5	0
2021*	69	46.0	62	4	30	28	0
2022	68	44 0	74	6	14	16	0

TOTAL	193	42.7	74	11	67	55	
2023	50	40.8	60	1	18	6	
2022	68	44.0	74	6	14	16	

*at FCS Montana

Note: 2020 season played in the spring of 2021

0

0

KICKOFFS: 104 att., 39 touchbacks

CAREER HIGHS

8 vs. Indiana (2022)
55.5 vs. Minnesota (2022)
5 vs. Louisiana Tech (2023)
5 vs. Minnesota (2022)
74 vs. Wisconsin (2022)



CAREER HONORS

•Nebraska Scholar-Athlete Honor Roll (Fall 2022)

SEASON HIGHLIGHTS

- Has played in 10 games with five starts
- Has set career highs with 30 tackles, 8.5 tackles for loss and 5.5 sacks
- Leads NU in sacks and TFLs
- Missed the Minnesota game due to injury
- Had two solo tackles at Colorado, including a 10-yard sack for his first career sack
- Recorded a nine-yard sack vs. Northern Illinois
- Totaled four tackles against No. 2 Michigan
- Had three tackles, 1.5 TFLs and 1.0 sack at Illinois
- Made a career-high six tackles with 1.5 TFLs and 1.0 sack vs. Northwestern
- Had a sack for the 3rd straight game vs. Purdue and forced the first fumble of his career
- Totaled five tackles at Michigan State, one shy of his career high
- Recorded three tackles against Maryland, including 1.5 TFLs
- Also had a pass breakup vs. the Terps
- Made three tackles at Wisconsin, including a 3-yard sack

BUTLER GAME-BY-GAME

OPPONENT	UT-AT-TT	TFL-YD	SACK-YD
@ Minnesota	-D	id Not Pl	ay-
@ Colorado	2-0-2	1.0-10	1.0-10
Northern Illinois	5 1-0-1	1.0-9	1.0-9
Louisiana Tech	0-0-0	0.0-0	0.0-0
Michigan	2-2-4	0.0-0	0.0-0
@ Illinois	2-1-3	1.5-3	1.0-1
Northwestern	1-5-6	1.5-12	1.0-11
Purdue	1-2-3	1.0-8	0.5-6
@ Michigan St.	2-3-5	0.0-0	0.0-0
Maryland	2-1-3	1.5-7	0.0-0
@ Wisconsin	2-1-3	1.0-3	1.0-3
lowa			





6-4 I 190 I FR. I WR LINCOLN. NEB.

CAREER NOTES


• Was ranked as the No. 60 overall recruit in the country

SEASON HIGHLIGHTS

- Has played in 10 games with five starts as a true freshman
- $\bullet \, {\sf M} {\sf ade} \, {\sf his} \, {\sf first} \, {\sf career} \, {\sf start} \, {\sf against} \, {\sf Louisiana} \, {\sf Tech}$
- Recorded his first career reception with a fiveyard grab at Illinois
- Started against Northwestern and caught a 44-yard touchdown pass for his first career TD
- Started at Michigan State and caught a careerhigh two passes totaling 39 yards
- Had two receptions for 32 yards at Wisconsin, tying his career high in catches

GAME-BY-GAME

OPPONENT	REC.	YDS	TD	LONG
@ Minnesota	0	0	0	-
@ Colorado	0	0	0	-
Northern Illinois	0	0	0	-
Louisiana Tech	0	0	0	-
Michigan	-Di	d Not P	lay-	
@ Illinois	1	5	0	5
Northwestern	1	44	1	44
Purdue	0	0	0	-
@ Michigan St.	2	39	0	30
Maryland	0	0	0	-
@ Wisconsin	2	32	0	26
lowa				



PERSONAL NOTES

• Nebraska's first high school signee from Missouri since 2017

SEASON HIGHLIGHTS

- Dealt with injuries early in the season that limited his availability, but has played in four games as a true freshman
- Made his debut at Illinois
- Recorded his first career reception with a 4-yard grab against Northwestern
- Caught a 16-yard pass against Purdue

GAME-BY-GAME

OPPONENT	REC.	YDS	TD	LONG
@ Minnesota	-Di	d Not P	lay-	
@ Colorado	-Di	d Not P	lay-	
Northern Illinois	-Did Not Play-			
Louisiana Tech	-Di	d Not P	lay-	
Michigan	-Di	d Not P	lay-	
@ Illinois	0	0	0	-
Northwestern	1	4	0	4
Purdue	1	16	0	16
@ Michigan St.	0	0	0	-
Maryland	-Di	d Not P	lay-	
@ Wisconsin	-Di	d Not P	lay-	
lowa				

	CAREER TACKLE STATS					
YEAR	G/S	UT	AT	ΤТ	TFL-YD	SCK-YD
2020		Did Not Play				
2021*	2/0	0	0	0	0.0-0	0.0-0
2022	12/0	5	4	9	1.5-1	0.0-0
2023	10/5	15	15	30	8.5-52	5.5-40
TOTAL	24/5	20	19	39	10.0-53	5.5-40
*Redsh	irt sea	son				
CA	CAREER MISCELLANEOUS STATS					

CA	KEER		-ELLA	NEOU	5 5 1A	13
YEAR	FF	FR	PBU	INT	QBH	BLK
2020	0	0	0	0	0	0
2021*	0	0	0	0	0	0
2022	0	0	1	0	0	0
2023	1	0	1	0	1	0
TOTAL	1	0	2	0	1	0

*Redshirt season

	CAREER HIGHS
Tackles	6 vs. Northwestern (2023)
TFLs	1.5 three times
Sacks	1.0 five times
Breakups	1 twice

	CARE	ER RE	CEIVI	NG ST/	ATS			
YEAR	G/S	REC.	YDS	Y/R	Y/G	TD		
2023	10/5	6	120	20.0	12.0	1		
CAREER HIGHS								

Receptions	2 twice
Receiving Yards	44 vs. Northwestern (2023)
Receiving Touchd	owns 1 vs. Northwestern (2023)
Long Reception	44 [TD] at Northwestern (2023)
Long Reception	44 [TD] at Northwestern (2023)

CAREER RECEIVING STATS							
YEAR	G/S	REC.	YDS	Y/R	Y/G	TD	
2023	4/0	2	20	10.0	5.0	0	
CAREER HIGHS							
Recept	ions				1 t	wice	
Receivi	ng Yar	ds		16 vs. Pi	urdue (2	2023)	
Receiving Touchdowns none							
Long Reception 16 vs. Purdue (2023)					2023)		



Nebraska Scholar-Athlete Honor Roll (Fall 2022)

SEASON HIGHLIGHTS

- Has played in every game with five starts
- Made his Husker debut by starting at Minnesota when Nebraska opened with six offensive linemen
- Saw his most extensive action at center against Northwestern
- Started at center against Purdue
- Started at left guard against Michigan State, Maryland and Wisconsin

CAREER STATS

- Games: 11 (11 in 2023)
- Starts: 5 (5 in 2023)





6-6 | 250 | SO. | TE COUNCIL BLUFFS, IOWA

CAREER HONORS

- Academic All-Big Ten (2022)
- 5-Time Nebraska Scholar-Athlete Honor Roll

CAREER NOTES

• Has suffered two major knee injuries which limited his availability in his first two seasons at Nebraska after he was the nation's No. 1 tight end in the 2021 recruiting class

SEASON HIGHLIGHTS

- Has played in every game with eight starts
- Has four of NU's nine touchdown receptions
- His four TD catches are the most by a Husker tight end since 2010
- Ranks 2nd on the team with 23 receptions and 251 receiving yards
- Made his first career start at Minnesota
- Caught his first two career passes for 13 yards at Colorado, including a four-yard touchdown on the game's final play
- Set career highs with four catches and 42 receiving yards against Northern Illinois
- Had a career-long 20-yard reception against the Huskies to go along with a 16-yard touchdown catch
- Caught a 29-yard touchdown pass against Louisiana Tech
- Became the first Husker tight end with a touchdown catch in three consecutive games since Kyler Reed in 2010
- Had two catches for 31 yards vs. No. 2 Michigan
- Caught three passes for 42 yards at Illinois, tying his career high in receiving yards
- Made three catches for 18 yards against Northwestern
- Caught a 1-yard touchdown pass vs. Purdue
- Started and made three receptions for a careerhigh 43 yards at Michigan State
- Started and had a 9-yard reception vs. Maryland
- Started at Wisconsin and caught three passes for 23 yards

GAME-BY-GAME

OPPONENT	REC.	YDS	TD	LONG
@ Minnesota	0	0	0	-
@ Colorado	2	13	1	9
Northern Illinois	4	42	1	20
Louisiana Tech	1	29	1	29
Michigan	2	31	0	17
@ Illinois	3	42	0	12
Northwestern	3	18	0	10
Purdue	1	1	1	1
@ Michigan St.	3	43	0	27
Maryland	1	9	0	9
@ Wisconsin	3	23	0	12
lowa				

	CARE	ER RE	CEIVI	NG ST/	ATS	
YEAR	G/S	REC.	YDS	Y/R	Y/G	TD
2021*	1/0	0	0	0.0	0.0	0
2022		Dic	d Not P	lay		
2023	11/8	23	251	10.9	22.8	4
TOTAL	12/8	23	251	10.9	20.9	4
*Redshirt season						

CAREER HIGHS

Receptions	4 vs. Northern Illinois (2023			
Receiving Yards	43 at Michigan St. (20			
Receiving Touch	downs	1 four times		
Long Reception	29 [TD] vs	. La. Tech (2023)		



Nebraska Scholar-Athlete Honor Roll (Spring 2023)

PERSONAL NOTES

• Earned his degree in health, kinesiology and leisure studies from Baylor

CAREER NOTES

• First-year transfer who played five seasons at Baylor (2018-22), including two years under Coach Rhule

SEASON HIGHLIGHTS

- Has played in nine games with one start
- Spent the first month of the season at wide receiver before moving to running back
- Had a 4-yard catch against Northern Illinois
- Had his first carry against No. 2 Michigan, running for a 74-yard touchdown
- Was the first player to rush for a touchdown 70 yards or longer against the Wolverines since Wisconsin's Jonathan Taylor in 2019
- Also had a two-yard reception vs. Michigan
- Had a one-yard carry at Illinois
- Carried a career-high three times against Northwestern, including a 10-yard rush
- Had three more carries against Purdue, gaining 19 yards with a long rush of 16 yards
- Also caught two passes for 24 yards against the Boilermakers
- Made his first start as a Husker at Michigan State and had a career-high four carries for 19 yards with a 3-yard reception
- Had three carries for 11 yards against Maryland with two catches for 11 yards

RUSHING GAME-BY-GAME

OPPONENT	ATT.	YDS	TD	LONG	
@ Minnesota	-Did Not Play-				
@ Colorado	0	0	0	-	
Northern Illinois	0	0	0	-	
Louisiana Tech	ouisiana Tech -Did Not Pla				
Michigan	1	74	1	74	
@ Illinois	1	1	0	1	
Northwestern	3	4	0	10	
Purdue	3	19	0	16	
@ Michigan St.	4	19	0	8	
Maryland	3	11	0	5	
@ Wisconsin	0	0	0	-	
lowa					

	CAR	EER R	USHIN	G STA	TS	
YEAR	G/S	ATT.	YDS	Y/A	Y/G	TD
2018*	12/1	9	16	1.8	1.3	1
2019*	14/1	9	27	3.0	1.9	1
2020*	8/0	5	7	1.4	0.9	0
2021*	9/1	3	11	3.7	1.2	0
2022*^	3/0	3	27	9.0	9.0	0
2023	9/1	15	128	8.5	14.2	1
TOTAL	55/4	44	216	4.9	3.9	3
*at Rav	lor AR	adchirt	coacor	,		

*at Baylor; ^Redshirt season

	CARE	ER RE	CEIVI	NG ST/	ATS	
YEAR	G/S	REC.	YDS	Y/R	Y/G	TD
2018*	12/1	14	126	9.0	10.5	1
2019*	14/1	25	262	10.5	18.7	1
2020*	8/0	21	181	8.6	22.6	1
2021*	9/1	7	89	12.7	11.1	0
2022*^	3/0	2	49	24.5	16.3	0
2023	9/1	7	44	6.3	4.9	0
TOTAL	55/4	76	751	9.9	13.7	3

*at Baylor; ^Redshirt season

KICKOFF RETURNS: 41 ret., 776 yds, 0 TDs

CAREER HIGHS

Receptions	6 twice*
Receiving Yards 12	26 at Oklahoma St. (2019)*
Receiving Touchdov	vns 1 three times*
Long Reception 64 a	at Oklahoma St. [TD] (2019)*
Rushing Attempts	4 at Michigan St. (2023)
Rushing Yards	74 vs. Michigan (2023)
Rushing Touchdown	1 three times
Long Rush 74	4 [TD] vs. Michigan (2023)
Kickoff Returns	5 vs. Duke (2018)*
Kickoff Return Yards	97 vs. Texas Tech (2019)*
*at Baylor	



CAREER HONORS

• 3-Time Nebraska Scholar-Athlete Honor Roll

SEASON HIGHLIGHTS

- Has played in every game with four starts
- Made his Husker debut at Minnesota and had a solo tackle on kickoff coverage
- Started at linebacker at Colorado and had a career-high six tackles, including his first career tackle for loss
- Had one tackle and one quarterback hurry against Northern Illinois
- Recorded five tackles against No. 2 Michigan
- Had a nine-yard tackle for loss at Illinois
- Made one tackle against Northwestern and Purdue
- Totaled three tackles at Michigan State, including a half sack that was his first career sack
- Had four tackles with a half TFL vs. Maryland

GAME-BY-GAME

OPPONENT	UT-AT-TT	TFL-YD	SACK-YD
@ Minnesota	1-0-1	0.0-0	0.0-0
@ Colorado	5-1-6	1.0-3	0.0-0
Northern Illinois	1-0-1	0.0-0	0.0-0
Louisiana Tech	0-0-0	0.0-0	0.0-0
Michigan	1-4-5	0.0-0	0.0-0
@ Illinois	1-0-1	1.0-9	0.0-0
Northwestern	0-1-1	0.0-0	0.0-0
Purdue	0-1-1	0.0-0	0.0-0
@ Michigan St.	2-1-3	0.5-3	0.5-3
Maryland	0-4-4	0.5-2	0.0-0
@ Wisconsin	0-0-0	0.0-0	0.0-0
lowa			

CAREER TACKLE STATS						
YEAR	G/S	UT	AT	ΤТ	TFL-YD	SCK-YD
2021			Re	edsh	irt	
2022	Did Not Play					
2023	11/4	11/4 11 12 23 3.0-17 0.5-3				0.5-3
TOTAL	11/4	11	12	23	3.0-17	0.5-3

CAREER MISCELLANEOUS STATS							
YEAR	FF	FR	PBU	INT	QBH	BLK	
2021	Redshirt						
2022	Did Not Play						
2023	0	0 0 0 1				0	
TOTAL	0	0	0	0	1	0	

(CAREER HIGHS
Tackles	6 at Colorado (2023)
TFLs	1.0 twice
Sacks	0.5 at Michigan St. (2023)
Breakups	none



• 2-Time Academic All-Big Ten

• 7-Time Nebraska Scholar-Athlete Honor Roll

PERSONAL NOTES

• His brother Luke was a Husker linebacker (2014-18) who currently plays for the Tennessee Titans

CAREER SUPERLATIVES

• Double-Digit Tackle Games: 2

SEASON HIGHLIGHTS

- One of 10 Huskers to earn a single-digit number as one of the team's "toughest" players
- Has started every game
- Leads Nebraska with a career-high 75 tackles and a career-high seven pass breakups
- Also ranks 3rd on the team with 6.5 TFLs
- Made five tackles at Minnesota with a five-yard TFL and a pass breakup
- Had eight tackles at Colorado, all solo stops
- Recorded three tackles and a pass breakup against Northern Illinois
- Had seven tackles, a pass breakup and his first career interception against Louisiana Tech
- Recorded his 100th career tackle against the Bulldogs
- Totaled seven tackles vs. No. 2 Michigan
- Tied his season high with eight tackles at Illinois with a half TFL
- Also broke up a career-high three passes against the Illini
- Totaled seven tackles against Northwestern with 1.0 TFL and a half sack
- Recorded 10 tackles against Purdue, his second career double-digit tackle effort
- Also tied his career high with 2.0 TFLs against Purdue and had one pass breakup
- Had five tackles with a 3-yard TFL at Michigan State
- Totaled seven tackles against Maryland with a half tackle for loss
- Recorded eight tackles at Wisconsin, his eighth game of the year with at least seven tackles

GAME-BY-GAME

OPPONENT	UT-AT-TT	TFL-YD	PBU	INT
@ Minnesota	3-2-5	1.0-5	1	0
@ Colorado	8-0-8	0.0-0	0	0
Northern Illinois	1-2-3	0.0-0	1	0
Louisiana Tech	2-5-7	0.5-1	1	1
Michigan	5-2-7	0.0-0	0	0
@ Illinois	4-4-8	0.5-1	3	0
Northwestern	3-4-7	1.0-1	0	0
Purdue	4-6-10	2.0-6	1	0
@ Michigan St.	1-4-5	1.0-3	0	0
Maryland	2-5-7	0.5-0	0	0
@ Wisconsin	6-2-8	0.0-0	0	0
lowa				

CAREER TACKLE STATS

YEAR	G/S	UT	AT	ΤТ	TFL-YD	SCK-YD
2020	8/0	2	2	4	0.0-0	0.0-0
2021	12/0	4	3	7	0.0-0	0.0-0
2022	12/10	43	27	70	5.0-18	1.0-7
2023	11/11	39	36	75	6.5-17	0.5-1
TOTAL	43/21	88	68	156	11.5-35	1.5-8

CAREER MISCELLANEOUS STATS

YEAR	FF	FR	PBU	INT	QBH	BLK
2020	0	0	0	0	0	0
2021	0	0	1	0	0	0
2022	0	0	3	0	2	0
2023	0	0	7	1	0	0
TOTAL	0	0	11	1	2	0

CAREER HIGHS

Tackles	11 vs. Georgia Southern (2022)
TFLs	2.0 twice
Sacks	1.0 vs. Illinois (2022)
Breakups	3 at Illinois (2023)
Interceptions	s 1 vs. La. Tech (2023)



CAREER HONORS

- Honorable-Mention All-Big Ten (2022)
- B1G Co-Offensive Player of the Week (9/5/22)
- Nebraska Scholar-Athlete Honor Roll (Spring 2022)

2023 WATCH LIST

Senior Bowl

CAREER SUPERLATIVES

- 100-Yard Rushing Games: 6
- Games with Multiple Rushing Touchdowns: 2

CAREER NOTES

- Began his career at Florida State (2018-19) before playing at New Mexico Military Institute (2020-21)
- Has six 100-yard rushing games in 15 starts as a Husker
- Ranks 50th on NU's all-time rushing list (1,324)

SEASON HIGHLIGHTS

- Has played in 10 games with three starts
- Leads Nebraska's running backs and ranks 2nd on the team with 100 carries, 409 rushing yards and three rushing touchdowns
- Led Nebraska's running backs with nine carries at Minnesota while rushing for 27 yards
- Had seven carries for 46 yards with an 11-yard touchdown run against Northern Illinois
- Started against Louisiana Tech and had 135 rushing yards and one touchdown on 22 carries with a 2-yard catch
- Marked his sixth career 100-yard rushing game
- Topped 1,000 career rushing yards against Louisiana Tech, becoming the 68th Husker to rush for 1,000 yards
- Started against No. 2 Michigan and had 16 rushing yards and four receiving yards
- Had 20 carries for 56 yards at Illinois with a 1-yard touchdown
- Posted six carries for 22 yards vs. Northwestern
- Gained 18 yards on six carries against Purdue
- Started at Michigan State and had nine carries for 35 yards
- Had three carries for nine yards against Maryland
- Carried 12 times for 45 yards at Wisconsin

GRANT GAME-BY-GAME

OPPONENT	ATT.	YDS	TD	LONG
@ Minnesota	9	27	0	9
@ Colorado	-D	id Not P	lay-	
Northern Illinois	7	46	1	11
Louisiana Tech	22	135	1	34
Michigan	6	16	0	6
@ Illinois	20	56	1	12
Northwestern	6	22	0	11
Purdue	6	18	0	6
@ Michigan St.	9	35	0	16
Maryland	3	9	0	9
@ Wisconsin	12	45	0	11
lowa				
lowa				

CAREER RUSHING STATS

YEAR	G/S	ATT.	NET	Y/A	Y/G	TD				
2018*	12/0	5	0	0.0	0.0	0				
2019*			Redshir	ť						
2020	Nev	New Mexico Military Institute								
2021	Nev	New Mexico Military Institute								
2022	12/12	218	915	4.2	76.3	6				
2023	10/3	100	409	4.1	40.9	3				
TOTAL	34/15	323	1,324	4.1	38.9	9				

*at Florida State

RECEIVING: 21 rec., 119 yds, 0 TDs KICKOFF RETURNS: 14 ret., 294 yds, 0 TDs

CAREER HIGHS

Rushing Attemp	ts 32 vs. Indiana (2022)			
Rushing Yards	189 vs. North Dakota (2022)			
Rushing Touchdo	owns 2 twice			
Long Rush	46 twice (both TDs)			
Receptions	6 at Rutgers (2022)			
Receiving Yards	34 at Rutgers (2022)			
Receiving Touch	downs none			
Long Reception	16 vs. Northwestern (2022)			
Kickoff Returns	4 vs. Samford (2018)*			
Kickoff Return Y	ards 101 vs. Samford (2018)*			
Long Kickoff Return 30 vs. Wake Forest (2018)*				





CARROLL, IOWA

CAREER HONORS

• Academic All-Big Ten (2021)

• 6-Time Nebraska Scholar-Athlete Honor Roll

PERSONAL NOTES

• Earned his degree in supply chain management

SEASON HIGHLIGHTS

- Has played in every game with four starts
- Has set career highs with eight tackles, 1.0 TFL, 1.0 sack and one pass breakup
- Made his first career start at Minnesota and recorded a career-high four tackles, including a career-high 1.0 tackle for loss
- Picked up his first career sack in the fourth quarter at Minnesota
- Had his first career quarterback hurry at Colorado
- Started and tied his career high with four tackles against Louisiana Tech with his first career pass breakup
- Made his fourth start against No. 2 Michigan
- Did not have a tackle at Illinois but did block the first punt of his career
- Had a two-yard half tackle for loss vs. Purdue

GAME-BY-GAME

OPPONENT	UT-AT-TT	TFL-YD	SACK-YD
@ Minnesota	2-2-4	1.0-1	1.0-1
@ Colorado	0-0-0	0.0-0	0.0-0
Northern Illinois	6 0-0-0	0.0-0	0.0-0
Louisiana Tech	1-3-4	0.0-0	0.0-0
Michigan	0-0-0	0.0-0	0.0-0
@ Illinois	0-0-0	0.0-0	0.0-0
Northwestern	0-0-0	0.0-0	0.0-0
Purdue	0-1-1	0.5-2	0.0-0
@ Michigan St.	0-0-0	0.0-0	0.0-0
Maryland	0-0-0	0.0-0	0.0-0
@ Wisconsin	0-0-0	0.0-0	0.0-0
lowa			

CAREER TACKLE STATS								
YEAR	G/S	UT	AT	ΤТ	TFL-YD	SCK-YD		
2020	0 Did Not Play							
2021*	3/0	0	3	3	0.5-2	0.0-0		
2022	12/0	1	4	5	0.0-0	0.0-0		
2023	11/4	3	6	9	1.5-3	1.0-1		
TOTAL	26/4	4	13	17	2.0-5	1.0-1		
*redshi	rt seas	on						

CAREER MISCELLANEOUS STATS								
YEAR	FF	FR	PBU	INT	QBH	BLK		
2020*	0	0	0	0	0	0		
2021	0	0	0	0	0	0		
2022	0	0	0	0	0	0		
2023	0	0	1	0	1	1		

1

*redshirt season

TOTAL

0

0

CA	REER HIGHS
Tackles	4 twice
TFLs	1.0 at Minnesota (2023)
Sacks	1.0 at Minnesota (2023)
Breakups	1 vs. La. Tech (2023)
Blocked Punt	1 at Illinois (2023)

1

0

1



- Academic All-Big Ten (2022)
- 4-Time Nebraska Scholar-Athlete Honor Roll

PERSONAL NOTES

• His father, Rod, was a walk-on fullback at Nebraska in the early 1990s

2023 TOP-3 BIG TEN RANKINGS

• Passing Yards Per Completion: 3rd (12.6)

SEASON HIGHLIGHTS

- Has played in 10 games (nine at quarterback) with eight starts at quarterback
- NU is 5-3 in his eight starts at quarterback
- Leads Nebraska in both passing yards (967) and rushing yards (477)
- Also leads the Huskers in rushing touchdowns (5) and passing touchdowns (7)
- Caught a 10-yard pass at Minnesota
- Quarterbacked the final two-and-a-half drives at Colorado, including a 57-yard touchdown drive
- Completed 2-of-6 passes for 13 yards and one touchdown while rushing twice for 17 yards
- Made his first start against Northern Illinois and accounted for 256 yards of total offense and three touchdowns
- Threw for 158 yards and two scores and rushed for 98 yards and one touchdown
- Accounted for 264 total yards and two touchdowns against Louisiana Tech
- Rushed for 157 yards with a 72-yard touchdown - which tied for the most rushing yards by a Husker quarterback since 2012
- Threw for a career-high 199 yards against No. 2 Michigan, the highest total against the Wolverines in their first five games
- Also had a 2-yard reception against Michigan, catching his own deflected pass
- Threw for 154 yards and rushed for 82 yards and one touchdown at Illinois
- Accounted for 157 total yards and two touchdowns vs. Northwestern with a 44-yard touchdown pass
- Tied his career high with two touchdown passes against Purdue, including a career-long 73-yard touchdown
- Had 129 passing yards at Michigan State and had a 43-yard carry and a 5-yard touchdown run
- Started against Maryland but was injured in the first drive of the second quarter and did not return
- Missed the game at Wisconsin after dealing with an injury leading up to the game

PASSING GAME-BY-GAME

OPPONENT	COMP-ATT	YDS	TD	INT
@ Minnesota	0-0	0	0	0
@ Colorado	2-6	13	1	0
Northern Illinois	14-24	158	2	0
Louisiana Tech	8-17	107	1	0
Michigan	14-25	199	0	1
@ Illinois	12-24	154	0	1
Northwestern	8-17	85	1	2
Purdue	6-11	122	2	0
@ Michigan St.	12-28	129	0	2
Maryland	1-5	0	0	1
@ Wisconsin	-Did No	ot Play-		
lowa				

RUSHING GAME-BY-GAME

OPPONENT	ATT.	YDS	TD	LONG		
@ Minnesota	0	0	0	0		
@ Colorado	2	17	0	10		
Northern Illinois	21	98	1	20		
Louisiana Tech	19	157	1	72		
Michigan	9	-2	0	16		
@ Illinois	18	82	1	25		
Northwestern	16	72	1	20		
Purdue	19	22	0	15		
@ Michigan St.	14	37	1	43		
Maryland	2	3	0	3		
@ Wisconsin	-Did Not Play-					
lowa						

TOTAL OFFENSE GAME-BY-GAME OPPONENT ATT. RUSH PASS TOTAL

AI 11	козп	FA33	IOIAL
0	0	0	0
8	17	13	30
45	98	158	256
36	157	107	264
34	-2	199	197
42	82	154	236
33	72	85	157
30	22	122	144
42	37	129	166
7	3	0	3
-Di	d Not Pl	ay-	
	8 45 36 34 42 33 30 42 7	0 0 8 17 45 98 36 157 34 -2 42 82 33 72 30 22 42 37 7 3	0 0 0 8 17 13 45 98 158 36 157 107 34 -2 199 42 82 154 33 72 85 30 22 122 42 37 129

CAREER SUPERLATIVES

CAREER OOF EREATTIES	
100-Yard Rushing Games	1
250-Yard Passing Games	0
300-Yard Total Offense Games	0
Games with 2+ TD Passes	2
Games with 3+ TD Passes	0
Games with 4+ TD Passes	0
Games with 2+ Total TDs	4
Games with 3+ Total TDs	1
Games with 4+ Total TDs	0

CAREER PASSING STATS

YEAR	G/S	CMP-ATT	PCT	YDS	TD	INT
2021	Redshirt					
2022		Die	d Not F	lay		
2023	10/8	10/8 77-157 49.0 967				
TOTAL	10/8	77-157	49.0	967	7	7

RECEIVING: 2 rec., 12 yds, 0 TDs TOTAL OFFENSE: 277 att., 1,444 yds, 12 TDs

CAREER RUSHING STATS								
YEAR	G/S	ATT.	NET	Y/A	Y/G	TD		
2021	2021 Redshirt							
2022	Did Not Play							
2023	10/8	120	477	4.0	47.7	5		
TOTAL	10/8	120	477	4.0	47.7	5		

CAREER PASSING HIGHS							
Attempts	28 at Michigan St. (2023)						
Completions	14 twice						
Yards	199 vs. Michigan (2023)						
Touchdowns	2 twice						
Long Pass	73 [TD] vs. Purdue (2023)						

CARE	ER RUSHING HIGHS
Attempts	21 vs. Northern Illinois (2023)
Yards	157 vs. Louisiana Tech (2023)
Touchdowns	1 five times
Long Rush	72 [TD] vs. La. Tech (2023)

CAREER TOTAL OFFENSE HIGHS

Attempts 45 v	vs. Northern Illinois (2023)
Yards	264 vs. La. Tech (2023)
Total Touchdowns	3 vs. No. Illinois (2023)



- B1G Freshman of the Week (10/3/22)
- 2-Time Nebraska Scholar-Athlete Honor Roll

CAREER NOTES

• Started eight games as a true freshman in 2022, becoming NU's first true freshman starter at cornerback since 2016

PERSONAL NOTES

• Was the first Mississippi native to sign with Nebraska out of high school since Brandon Jackson in 2004

SEASON HIGHLIGHTS

- Has played in every game with 10 starts (seven starts at cornerback and three starts at safety)
- Has set career highs with 38 tackles, 1.5 TFLs and six pass breakups
- Made four tackles at Minnesota with one TFL and a pass breakup, tying his career high in TFLs and breakups and his then-career-high in tackles
- Totaled a career-high six tackles at Colorado
- Recorded four tackles against Northern Illinois
- Had two tackles, a half tackle for loss and a pass breakup against Louisiana Tech
- Made four tackles and had a pass breakup against No. 2 Michigan
- Started at safety at Illinois and again had four tackles and a pass breakup
- Made another start at safety vs. Northwestern and had five tackles and a pass breakup
- Started at cornerback vs. Purdue and had two tackles
- Started at safety against Michigan State and made four solo tackles and broke up a pass
- Started at corner against Maryland and had three solo tackles

GAME-BY-GAME

OPPONENT	UT-AT-TT	TFL-YD	PBU	INT
@ Minnesota	3-1-4	1.0-2	1	0
@ Colorado	5-1-6	0.0-0	0	0
Northern Illinois	2-2-4	0.0-0	0	0
Louisiana Tech	1-1-2	0.5-1	1	0
Michigan	1-3-4	0.0-0	1	0
@ Illinois	2-2-4	0.0-0	1	0
Northwestern	4-1-5	0.0-0	1	0
Purdue	1-1-2	0.0-0	0	0
@ Michigan St.	4-0-4	0.0-0	1	0
Maryland	3-0-3	0.0-0	0	0
@ Wisconsin	0-0-0	0.0-0	0	0
lowa				

CAREER TACKLE STATS

YEAR	G/S	UT	AT	ΤТ	TFL-YD	SCK-YD
2022	12/8	12	10	22	1.0-2	0.0-0
2023	11/10	26	12	38	1.5-3	0.0-0
TOTAL	23/18	38	22	60	2.5-5	0.0-0

CAREER MISCELLANEOUS STATS							
YEAR	FF	FR	PBU	INT	QBH	BLK	
2022	0	0	2	3	0	0	
2023	0	0	6	0	0	0	
TOTAL	0	0	8	3	0	0	

CAREER HIGHS				
Tackles	6 at Colorado (2023)			
TFLs	1.0 twice			
Sacks	none			
Breakups	1 eight times			
Interceptions	1 three times			
Punt Return TD	1 vs. Indiana [blocked] (2022)			



• 2-Time Academic All-Big Ten

• 5-Time Nebraska Scholar-Athlete Honor Roll

SEASON HIGHLIGHTS

- Has played in every game, seeing time as a wide receiver and key special teams member
- Had a tackle on punt coverage vs. Michigan
- Caught the first pass of his career with a 21-yard reception at Illinois
- Made a tackle on kickoff coverage against Northwestern
- Had an 8-yard catch against Purdue
- Made a 5-yard grab at Michigan State

GAME-BY-GAME

OPPONENT	REC.	YDS	TD	LONG
@ Minnesota	0	0	0	-
@ Colorado	0	0	0	-
Northern Illinois	0	0	0	-
Louisiana Tech	0	0	0	-
Michigan	0	0	0	-
@ Illinois	1	21	0	21
Northwestern	0	0	0	0
Purdue	1	8	0	8
@ Michigan St.	1	5	0	5
Maryland	0	0	0	-
@ Wisconsin	0	0	0	-
lowa				

	CARE	ER RE	CEIVI	NG ST	ATS	
YEAR	G/S	REC.	YDS	Y/R	Y/G	TD
2020		Dic	d Not F	lay		
2021*	4/0	0	0.0	0.0	0.0	0
2022	11/0	0	0.0	0.0	0.0	0
2023	11/0	3	34	11.3	3.1	0
TOTAL	26/0	3	34	11.3	1.3	0
*Redshirt season						

CAREER HIGHS				
Receptions	1 three times			
Receiving Yards	21 at Illinois (2023)			
Receiving Touchdowns	none			
Long Reception	21 at Illinois (2023)			



- Team Captain (2022)
 2-Time Academic All-Big Ten
- 7-Time Academic All-big Tell
 7-Time Nebraska Scholar-Athlete Honor Roll

CAREER NOTES

- Earned his degree in psychology
- Is returning from a season-ending injury in 2022 suffered at Purdue
- 1 of 42 Huskers with 200 career tackles

CAREER SUPERLATIVES

• Double-Digit Tackle Games: 4

SEASON HIGHLIGHTS

- One of 10 Huskers to earn a single-digit number as one of the team's "toughest" players
- Has played in 10 games with four starts
- Missed the opener at Minnesota due to injury
- Returned at Colorado and had three tackles, including a career-high 2.0 sacks
- Made two tackles against Northern Illinois
- Had five tackles against Louisiana Tech
- Had a game-high nine tackles and posted his first career pass breakup in a start vs. Michigan
- Started at Illinois and had five tackles with 1.0 tackle for loss and one quarterback hurry
- Recorded three tackles against Purdue
- Made five tackles at Michigan State
- Started against Maryland and had five tackles with a half TFL to reach 200 career tackles
- Recorded five tackles in a start at Wisconsin

GAME-BY-GAME

OPPONENT	UT-AT-TT	TFL-YD	SACK-YD
@ Minnesota	-D	id Not Pla	ay-

@ Minnesota	-L	/-	
@ Colorado	3-0-3	2.0-15	2.0-15
Northern Illinois	1-1-2	0.0-0	0.0-0
Louisiana Tech	2-3-5	0.0-0	0.0-0
Michigan	5-4-9	0.0-0	0.0-0
@ Illinois	2-3-5	1.0-1	0.0-0
Northwestern	0-0-0	0.0-0	0.0-0
Purdue	2-1-3	0.0-0	0.0-0
@ Michigan St.	0-5-5	0.0-0	0.0-0
Maryland	2-3-5	0.5-2	0.0-0
@ Wisconsin	3-2-5	0.0-0	0.0-0
lowa			

CAREER TACKLE STATS

YEAR	G/S	UT	AT	ΤT	TFL-YD	SCK-YD
2019*	1/0	0	0	0	0-0	0.0-0
2020	7/1	8	19	27	0.5-1	0.0-0
2021	12/12	39	60	99	3.5-8	0.5-3
2022	5/5	15	22	37	2.0-2	0.0-0
2023	10/4	20	22	42	4.5-18	2.0-15
TOTAL	35/22	82	123	205	10.5-29	2.5-18
*redshirt season						

CAREER MISCELLANEOUS STATS							
YEAR	FF	FR	PBU	INT	QBH	BLK	
2019*	0	0	0	0	0	0	
2020	0	0	0	0	2	0	
2021	0	0	0	0	3	0	
2022	0	0	0	0	1	0	
2023	0	0	1	0	1	0	
TOTAL	0	0	1	0	7	0	

*redshirt season

CAREER HIGHS

Tackles	15 vs. Michigan (2021)
TFLs	2.0 at Colorado (2023)
Sacks	2.0 at Colorado (2023)
Breakups	1 vs. Michigan (2023)



CAREER HONORS

Nebraska Scholar-Athlete Honor Roll (Spring 2023)

CAREER NOTES

- Spent his freshman year (2021) at Arizona State
- Started the first five games of Nebraska's 2022 season at cornerback before switching to wide receiver
- Switched back to defensive back in the spring

SEASON HIGHLIGHTS

- Has been a two-way player, seeing action in the secondary and at wide receiver, playing in every game with six starts
- Has six starts on defense (Michigan, Illinois, Northwestern, Michigan State, Maryland and Wisconsin) and one start on offense (Louisiana Tech), marking the second straight season he has earned starts on both offense and defense
- Ranks 5th in the Big Ten in passes defended with six pass breakups and three interceptions
- Saw action on defense and offense at Minnesota, making three tackles
- Had one tackle at Colorado
- Recorded one tackle and one pass breakup against Northern Illinois and had one carry and one target on a deep pass
- Again played both ways against Louisiana Tech with his most snaps at wide receiver, where he was targeted on one pass but did not have a catch
- Saw extensive action in the secondary vs. No. 2 Michigan and had two tackles
- Also had two kickoff returns for 42 yards against the Wolverines
- Started at cornerback at Illinois and had two solo tackles and a pass breakup
- Also had a 10-yard fumble return that set up a Husker field goal
- Returned one kickoff for 22 yards against the Illini
- Started at corner vs. Northwestern and had one tackle, one pass breakup and his first career interception.
- Also returned two kickoffs for 55 yards, including a career-long 36-yard return
- Had a career-high two interceptions against Purdue and knocked down a pass on a 2-point conversion attempt
- Had three solo tackles and a pass breakup in a start at cornerback at Michigan State
- Totaled six tackles against Maryland with a career-high-tying two pass breakups and a half tackle for loss for his first career TFL
- Made four tackles at Wisconsin

HILL GAME-BY-GAME

OPPONENT	UT-AT-TT	TFL-YD	PBU	INT
@ Minnesota	2-1-3	0.0-0	0	0
@ Colorado	1-0-1	0.0-0	0	0
Northern Illinois	0-1-1	0.0-0	1	0
Louisiana Tech	0-0-0	0.0-0	0	0
Michigan	0-2-2	0.0-0	0	0
@ Illinois	2-0-2	0.0-0	1	0
Northwestern	0-1-1	0.0-0	1	1
Purdue	0-0-0	0.0-0	0	2
@ Michigan St.	3-0-3	0.0-0	1	0
Maryland	4-2-6	0.5-0	2	0
@ Wisconsin	3-1-4	0.0-0	0	0
lowa				

CAREER TACKLE STATS

YEAR	G/S	UT	AT	ΤТ	TFL-YD	SCK-YD		
2021*	11/0	7	2	9	0.0-0	0.0-0		
2022	11/5	10	7	17	0.0-0	0.0-0		
2023	11/7	12	11	23	0.5-0	0.0-0		
TOTAL	33/12	29	20	49	0.5-0	0.0-0		

*redshirt season

Note: Played WR in final 6 games of 2022 KICKOFF RETURNS: 21 att., 419 yds, 0 TD RECEIVING: 0 rec., 0 yds, 0 TDs

CAREER MISCELLANEOUS STATS

YEAR	FF	FR	PBU	INT	QBH	BLK
2021*	0	0	0	0	0	0
2022	0	0	4	0	0	0
2023	0	1	6	3	0	0
TOTAL	0	1	10	3	0	0

*redshirt season

Note: Played WR in final 6 games of 2022

CAREER HIGHS

Georgia Southern (2022)
0.5 vs. Maryland (2023)
none
2 twice
2 vs. Purdue (2023)
4 at Purdue (2022)
ds 91 at Purdue (2022)
chdowns none
36 vs. Northwestern (2023)



NASH **HUTMACHER** 6-4 | 330 | JR. | DL

OACOMA, S.D.

CAREER HONORS

- 2-Time Academic All-Big Ten (2021)
- 6-Time Nebraska Scholar-Athlete Honor Roll

CAREER NOTES

- Was a four-time state champion wrestler with a 166-0 record at Chamberlain High School
- Won each of his final 73 matches by pin, the second-longest pin streak in the history of high school wrestling
- Won two national titles as a high school wrestler

SEASON HIGHLIGHTS

- One of 10 Huskers to earn a single-digit number as one of the team's "toughest" players
- Has started every game and set career highs with 36 tackles, 7.5 TFLs and 4.0 sacks
- Ranks 2nd on the team with 7.5 TFLs and 3rd with 4.0 sacks
- Recorded four tackles with his first career sack at Minnesota
- Set career highs with six tackles and 2.5 tackles for loss against Northern Illinois
- Made two tackles against Louisiana Tech
- Had three tackles and a hurry vs. No. 2 Michigan
- Totaled four tackles at Illinois
- Set career highs with seven tackles, 2.5 TFLs and 2.5 sacks against Northwestern
- Had three tackles, a half TFL and his first career pass breakup at Michigan State
- \bullet Had four tackles with a 2-yard TFL vs. Maryland
- Made three solo tackles at Wisconsin

GAME-BY-GAME

OPPONENT	UT-AT-TT	TFL-YD	SACK-YD
@ Minnesota	1-3-4	1.0-8	1.0-8
@ Colorado	0-0-0	0.0-0	0.0-0
Northern Illinois	3-3-6	2.5-8	0.5-5
Louisiana Tech	0-2-2	0.0-0	0.0-0
Michigan	0-3-3	0.0-0	0.0-0
@ Illinois	1-3-4	0.0-0	0.0-0
Northwestern	2-5-7	2.5-16	2.5-16
Purdue	0-0-0	0.0-0	0.0-0
@ Michigan St.	2-1-3	0.5-2	0.0-0
Maryland	1-3-4	1.0-2	0.0-0
@ Wisconsin	3-0-3	0.0-0	0.0-0
lowa			

CAREER TACKLE STATS								
YEAR	G/S	UT	AT	ΤТ	TFL-YD	SCK-YD		
2020*	1/0	0	0	0	0.0-0	0.0-0		
2021	11/0	0	0	0	0.0-0	0.0-0		
2022	12/2	5	10	15	0.5-1	0.0-0		
2023	11/11	13	23	36	7.5-36	4.0-29		
TOTAL	35/13	18	33	51	8.0-37	4.0-29		

*redshirt season

CAREER MISCELLANEOUS STATS							
YEAR	FF	FR	PBU	INT	QBH	BLK	
2020*	0	0	0	0	0	0	
2021	0	0	0	0	0	0	
2022	0	0	0	0	0	0	
2023	0	0	1	0	2	0	
TOTAL	0	0	1	0	2	0	

*redshirt season

	CAREER HIGHS
Tackles	7 vs. Northwestern (2023)
TFLs	2.5 twice
Sacks	2.5 vs. Northwestern (2023)
Breakups	1 at Michigan St. (2023)



Nebraska Scholar-Athlete Honor Roll (Spring 2023)

CAREER NOTES

- First-year trasnfer who spent two seasons at Texas A&M (2021-22)
- Played in three games and made one tackle with the Aggies

SEASON HIGHLIGHTS

- Has played in every game and set a career high with eight tackles and 1.0 tackle for loss
- Recorded his first tackle as a Husker at Colorado
- \bullet Had a career-high two tackles vs. Louisiana Tech
- Made one solo tackle against No. 2 Michigan
- Had two solo tackles against Northwestern with his first career TFL
- Blocked a field goal against Purdue that resulted in a 68-yard return for a touchdown
- Had one tackle at Michigan State
- Made one solo tackle at Wisconsin

GAME-BY-GAME

OPPONENT	UT-AT-TT	TFL-YD	SACK-YD
@ Minnesota	0-0-0	0.0-0	0.0-0
@ Colorado	1-0-1	0.0-0	0.0-0
Northern Illinois	0-0-0	0.0-0	0.0-0
Louisiana Tech	0-2-2	0.0-0	0.0-0
Michigan	0-1-1	0.0-0	0.0-0
@ Illinois	0-0-0	0.0-0	0.0-0
Northwestern	2-0-2	1.0-3	0.0-0
Purdue	0-0-0	0.0-0	0.0-0
@ Michigan St.	0-1-1	0.0-0	0.0-0
Maryland	0-0-0	0.0-0	0.0-0
@ Wisconsin	1-0-1	0.0-0	0.0-0
lowa			

CAREER TACKLE STATS						
YEAR	G/S	UT	AT	ΤT	TFL-YD	SCK-YD
2021^*	1/0	1	0	1	0.0-0	0.0-0
2022^	2/0	0	0	0	0.0-0	0.0-0
2023	11/0	4	4	8	1.0-3	0.0-0
TOTAL	14/0	5	4	9	1.0-3	0.0-0

^at Texas A&M; *redshirt season

CA	REER	MIS	CELLA	NEOU	JS STAT	ſS
YEAR	FF	FR	PBU	INT	QBH	BLK
2021^*	0	0	0	0	0	0
2022^	0	0	0	0	0	0
2023	0	0	0	0	0	1
TOTAL	0	0	0	0	0	1

^at Texas A&M; *redshirt season

CA	REER HIGHS
Tackles	2 twice
TFLs	1.0 vs. Northwestern (2023)
Sacks	none
Breakups	none
Blocked Field Go	al 1 vs. Purdue (2023)



LIVIIVIE I I # JOHNSON 4 5-11 I 190 I R-FR. I RB

MINNEAPOLIS, MINN.

CAREER HONORS

• 2-Time Nebraska Scholar-Athlete Honor Roll

SEASON HIGHLIGHTS

- Has played in every game with five starts
- Returned one kickoff for 15 yards at Minnesota
- Had the first two carries of his career against Louisiana Tech, rushing for six yards
- Carried twice for nine yards against No. 2 Michigan and caught two passes for 20 yards
- Made his first career start at Illinois and had seven carries and 29 rushing yards
- Started against Northwestern and had 12 carries and 73 rushing yards
- Started against Purdue and had13 carries for 76 yards, including a 28-yard touchdown run for his first career TD
- Had 13 carries for 57 yards at Michigan State with a 4-yard TD - while catching a 6-yard pass
- Set career highs with 17 carries and 84 rushing yards in a start vs. Maryland and caught a career-high three passes for nine yards
- Gained 50 yards on 13 carries at Wisconsin

RUSHING GAME-BY-GAME

OPPONENT	ATT.	YDS	TD	LONG
@ Minnesota	0	0	0	-
Colorado	0	0	0	-
Northern Illinois	0	0	0	-
Louisiana Tech	2	6	0	3
Michigan	2	9	0	6
@ Illinois	7	29	0	12
Northwestern	12	73	0	24
Purdue	13	76	1	28
@ Michigan St.	13	57	1	11
Maryland	17	84	0	29
@ Wisconsin	13	50	0	18
lowa				

CAREER RUSHING STATS								
YEAR	G/S	ATT.	NET	Y/A	Y/G	TD		
2022*	4/0	0	0	0.0	0.0	0		
2023	11/5	79	384	4.9	34.9	2		
TOTAL	15/5	79	384	4.9	25.6	2		

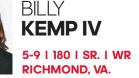
*redshirt season

RECEIVING: 6 rec., 35 yds, 0 TDs KICKOFF RETURNS: 1 ret., 15 yds, 0 TDs

CAREER HIGHS

Rushing Yards	84 vs. Maryland (2023)
Rushing TDs	1 twice
Long Rush	29 vs. Maryland (2023)
Kickoff Returns	1 at Minnesota (2023)
Kickoff Return Yards	15 at Minnesota (2023)
Kickoff Return Touch	downs none
Long Kickoff Return	15 at Minnesota (2023)





CAREER HONORS

- Third-Team All-ACC (2021 at Virginia)
- Honorable-Mention All-ACC (2020 at Virginia)
- Nebraska Scholar-Athlete Honor Roll (Spring 2023)

ACTIVE FBS CAREER RANKINGS

• Receptions: 11th (223)

CAREER SUPERLATIVES

- 100-Yard Receiving Games: 2
- Games with Multiple Receiving TDs: 1

CAREER NOTES

- First-year graduate transfer from Virginia
- Played in 50 games with 25 starts at Virginia
- Ranked 4th in Virginia history with 192 receptions and 10th with 1,774 receiving yards
- Was granted an extra season of eligibility due to a shooting on the Virginia campus that cut the Cavaliers' 2022 season short
- 1 of 47 active FBS players with 2,000 career receiving yards

SEASON HIGHLIGHTS

- One of 10 Huskers to earn a single-digit number as one of the team's "toughest" players
- Has played in 10 games with three starts
- Leads Nebraska in receptions (31) and receiving yards (289)
- 163 of his 289 receiving yards (56 percent) have come after the catch
- Did not have a catch in his debut at Minnesota but returned two punts for eight yards
- Caught five passes for 57 yards at Colorado, with 26 of his 57 yards coming after the catch
- Made his first start at Nebraska against Northern Illinois and caught three passes for 13 yards, including a 10-yard touchdown
- Led Nebraska with five catches and 62 receiving yards against Louisiana Tech
- Also scored on a 10-yard rushing touchdown, his first career rushing touchdown
- Had four catches for 61 yards against No. 2 Michigan, with 38 yards coming after the catch
- Made three catches for 26 yards at Illinois, with 22 yards coming after the catch
- Had one catch against Northwestern before suffering an injury
- Returned at Michigan State but was limited to punt return duties but did not have a return
- Had two catches for a team-high 30 yards vs. Maryland, eclipsing 2,000 career receiving yards
- Caught eight passes at Wisconsin his most as a Husker - for 43 receiving yards, 29 of which came after the catch

ACTIVE FBS RECEPTIONS LEADERS

RK.	PLAYER (SCHOOL)	REC.
1.	Smoke Harris (La. Tech)	307
2.	Joshua Cephus (UTSA)	300
	Jacob Cowing (Arizona)	300
4.	Zakhari Franklin (Ole Miss)	266
5.	Malachi Corley (Western Ky.)	249
6.	Jalon Calhoun (Duke)	244
	Sam Pinckney (Coastal Carolina)	244
8.	LaJohntay Wester (Florida Atlantic)	237
9.	Tory Horton (Colorado State)	230
10.	Khaleb Hood (Georgia Southern)	229
11.	Billy Kemp IV (Nebraska)	223

RECEIVING GAME-BY-GAME

REC.	YDS	TD	LONG
0	0	0	-
5	57	0	21
3	13	1	10
5	62	0	22
4	61	0	34
3	26	0	11
1	-3	0	-3
-D	id Not P	lay-	
0	0	0	-
2	30	0	24
8	43	0	16
	0 5 3 5 4 3 1 -D 0 2	0 0 5 57 3 13 5 62 4 61 3 26 1 -3 -Did Not P 0 0 2 30	0 0 0 5 57 0 3 13 1 5 62 0 4 61 0 3 26 0 1 -3 0 -Did Not Play- 0 0 2 30 0

	CARE	ER RE		IG ST	ATS	
YEAR	G/S	REC.	YDS	Y/R	Y/G	TD
2018*	8/0	0	0	0.0	0.0	0
2019*	13/2	35	289	8.3	22.2	1
2020*	10/9	67	644	9.6	64.4	1
2021*	12/10	74	725	9.8	60.4	6
2022*	7/4	16	116	7.3	16.6	0
2023	10/3	31	289	9.4	29.0	1
TOTAL	60/28	223	2,063	9.3	34.4	9

*at Virginia

RUSHING: 11 att., 48 yds, 1 TD PUNT RETURNS: 68 ret., 386 yds, 0 TDs KICKOFF RETURNS: 8 ret., 158 yds, 0 TDs

CARE	ER HIGHS			
Receptions	10 twice*			
Receiving Yards 10	6 at North Carolina (2021)*			
Receiving Touchdov	vns 2 at UNC (2021)*			
Long Reception 32	at North Carolina (2021)*			
Punt Returns	4 five times*			
Punt Return Yards 6	7 vs. William & Mary (2021)*			
Punt Return Touchdowns none				
Long Punt Return 22	vs. William & Mary (2021)*			
Kickoff Returns	2 three times*			
Kickoff Return Yards	44 twice*			
Kickoff Return Touch	downs none			
Long Kickoff Return	26 vs. Georgia Tech (2021)*			

6-3 | 250 | FR. | DL **STATEN ISLAND, N.Y.**

CAREER NOTES

- First true freshman defensive lineman to start a Nebraska season opener in the modern era
- Is just the 2nd true freshman defensive lineman to start a game for Nebraska in the modern era (Maliek Collins started the 2014 Gator Bowl at the end of his true freshman season)
- Has started 4 games as a true freshman, more than all other true freshman defensive linemen at Nebraska combined in the modern era
- 1 of 8 true freshmen to start a season opener for Nebraska in the modern era (not counting punters and kickers)

SEASON HIGHLIGHTS

- Has played in nine games with four starts
- Earned the start as a true freshman in the opener at Minnesota and made three tackles
- Had three tackles at Colorado, including 2.0 sacks
- Was the first NU true freshman to have multiple sacks in a game since Barry Turner in 2005
- Was injured early in the NIU game, and he missed the Louisiana Tech and Michigan games
- Tied his career high with three tackles against Northwestern with a 4-yard tackle for loss
- Had one tackle against Purdue
- Made a career-high four tackles at Michigan State, including 1.5 TFLs and 1.0 sack
- Had two tackles with a half TFL at Wisconsin

GAME-BY-GAME

OPPONENT	UT-AT-TT	TFL-YD	SACK-YD
@ Minnesota	2-1-3	0.0-0	0.0-0
@ Colorado	3-0-3	2.0-9	2.0-9
Northern Illinois	0-0-0	0.0-0	0.0-0
Louisiana Tech	- [Did Not Pla	ay-
Michigan	- [Did Not Pla	ay-
@ Illinois	0-0-0	0.0-0	0.0-0
Northwestern	3-0-3	1.0-4	0.0-0
Purdue	0-1-1	0.0-0	0.0-0
@ Michigan St.	1-3-4	1.5-8	1.0-8
Maryland	0-0-0	0.0-0	0.0-0
@ Wisconsin	0-2-2	0.5-1	0.0-0
lowa			

CAREER TACKLE STATS						
YEAR	G/S	UT	AT	ΤТ	TFL-YD	SCK-YD
2023	9/4	9	7	16	5.0-22	3.0-17

CAREER MISCELLANEOUS STATS							
YEAR	FF	FR	PBU	INT	QBH	BLK	
2023	0	0	0	0	0	0	

C C	CAREER HIGHS
Tackles	4 at Michigan St. (2023)
TFLs	2.0 at Colorado (2023)
Sacks	2.0 at Colorado (2023)
Breakups	none





5-10 | 160 | FR. | WR OMAHA, NEB.

SEASON HIGHLIGHTS

- Has played in nine games with one start as a true freshman
- Ranks 2nd on the team with two touchdown catches, both of which covered more than 50 yards (58 and 73 yards)
- Trails only Ohio State's Marvin Harrison Jr. (4) for the most 50-yard receptions by a Big Ten receiver
- Played in the season opener at Minnesota as a true freshman and had a nine-yard rush
- Caught his first career pass with a 19-yard reception against No. 2 Michigan
- Caught a 73-yard touchdown pass vs. Purdue for his first career TD
- Made one catch and had a 6-yard carry at Michigan State
- Started and had a 25-yard reception against Maryland
- Caught a 58-yard touchdown pass at Wisconsin

GAME-BY-GAME

OPPONENT	REC.	YDS	TD	LONG
@ Minnesota	0	0	0	-
@ Colorado	-Di	id Not P	lay-	
Northern Illinois	-Di	id Not P	lay-	
Louisiana Tech	0	0	0	-
Michigan	1	19	0	19
@ Illinois	0	0	0	-
Northwestern	0	0	0	-
Purdue	1	73	1	73
@ Michigan St.	1	-4	0	-4
Maryland	1	25	0	25
@ Wisconsin	1	58	1	58
lowa				

CAREER RECEIVING STATS						
YEAR	G/S	REC.	YDS	Y/R	Y/G	TD
2023	9/1	5	171	34.2	19.0	2
RUSHING: 4 att., 11 yds, 0 TDs						

CAREER HIGHS					
Receptions	1 five times				
Receiving Yards	73 vs. Purdue (2023				
Receiving Touchdo	wns 1 twice				
Long Reception	73 [TD] vs. Purdue (2023				
Rushing Attempts	1 four time				
Rushing Yards	9 at Minnesota (2023				
Rushing Touchdow	ns none				
Long Rush	9 at Minnesota (2023				

*at Virginia



• 4-Time Nebraska Scholar-Athlete Honor Roll

CAREER NOTES

• Has returned to the field after suffering a season-ending injury in the fourth game of the 2022 season

SEASON HIGHLIGHTS

- Has played in every game with one start
- Had a 12-yard strip sack at Colorado, resulting in a takeaway that led to a touchdown drive
- Recorded one solo tackle against both Northern Illinois and Louisiana Tech
- Made a career-high three tackles vs. Michigan
- Started the first game of his career against Northwestern and tied his career high with three tackles
- Made one tackle on punt coverage vs. Purdue
- Recorded a solo tackle on kickoff coverage at Wisconsin

GAME-BY-GAME

OPPONENT	UT-AT-TT	TFL-YD	PBU	INT
@ Minnesota	0-0-0	0.0-0	0	0
@ Colorado	1-0-1	1.0-12	0	0
Northern Illinois	1-0-1	0.0-0	0	0
Louisiana Tech	1-0-1	0.0-0	0	0
Michigan	1-2-3	0.0-0	0	0
@ Illinois	0-0-0	0.0-0	0	0
Northwestern	3-0-3	0.0-0	0	0
Purdue	1-0-1	0.0-0	0	0
@ Michigan St.	0-0-0	0.0-0	0	0
Maryland	0-0-0	0.0-0	0	0
@ Wisconsin	1-0-1	0.0-0	0	0
lowa				

CAREER TACKLE STATS						
YEAR	G/S	UT	AT	ΤT	TFL-YD	SCK-YD
2020	8/0	0	0	0	0.0-0	0.0-0
2021*	2/0	0	1	1	0.0-0	0.0-0
2022	3/0	1	0	1	0.0-0	0.0-0
2023	11/1	9	2	11	1.0-12	1.0-12
TOTAL	24/1	10	3	13	1.0-12	1.0-12
*redshirt season						

CAREER MISCELLANEOUS STATS							
YEAR	FF	FR	PBU	INT	QBH	BLK	
2021*	0	0	0	0	0	0	
2022	0	0	0	0	0	0	
2023	1	0	0	0	0	0	
TOTAL	1	0	0	0	0	0	
*rodehir	*radshirt saasan						

*redshirt season

C	AREER HIGHS
Tackles	3 vs. Michigan (2023)
TFLs	1.0 at Colorado (2023)
Sacks	1.0 at Colorado (2023)
Breakups	none



5



0

6-1 | 185 | SR. | DB SUWANEE, GA.

CAREER HONORS

- Honorable-Mention All-Big Ten (2022) • Big Ten Special Teams Player of the Week
- (Oct. 30, 2023)
- Academic All-Big Ten (2022)
- 2-Time Nebraska Scholar-Athlete Honor Roll

2023 WATCH LIST

Senior Bowl

PERSONAL NOTES

• Earned his degree in sports media and communication

CAREER SUPERLATIVES

• Double-Digit Tackle Games: 1

SEASON HIGHLIGHTS

- One of 10 Huskers to earn a single-digit number as one of the team's "toughest" players
- Has played in 10 games with nine starts
- Made six tackles at Minnesota
- Had four tackles and a breakup at Colorado
- Had three tackles and two breakups vs. NIU
- Made four stops with one TFL vs. Louisiana Tech
- Recorded three tackles vs. No. 2 Michigan
- Made his 30th consecutive start at Illinois and totaled five tackles with one interception, which he returned 39 yards
- Did not start against Northwestern snapping his streak of 30 straight starts - but finished with two tackles
- Totaled five tackles and a fumble recovery against Purdue with a 68-yard blocked field goal return for a touchdown, the first blocked field goal return TD by a Husker since 2014
- He was named Big Ten Special Teams Player of the Week for his performance
- Had one tackle at Michigan State
- Missed the Maryland game with an injury
- Returned to start at Wisconsin

GAME-BY-GAME

OPPONENT	UT-AT-TT	TFL-YD	PBU	INT	
@ Minnesota	1-5-6	0.0-0	0	0	
@ Colorado	4-0-4	0.0-0	1	0	
Northern Illinois	2-1-3	0.0-0	2	0	
Louisiana Tech	3-1-4	1.0-3	0	0	
Michigan	0-3-3	0.0-0	0	0	
@ Illinois	3-2-5	0.0-0	0	1	
Northwestern	1-1-2	0.0-0	0	0	
Purdue	3-2-5	0.0-0	0	0	
@ Michigan St.	0-1-1	0.0-0	0	0	
Maryland	-Did Not Play-				
@ Wisconsin	0-0-0	0.0-0	0	0	
lowa					

CAREER TACKLE STATS								
YEAR	G/S	UT	AT	ΤT	TFL-YD	SCK-YD		
2019	10/0	0	0	0	0-0	0.0-0		
2020	8/1	9	2	11	0.0-0	0.0-0		
2021	12/12	38	19	57	2.0-6	1.0-4		
2022	12/12	27	17	44	4.0-25	2.0-20		
2023	10/9	17	16	33	1.0-3	0.0-0		
TOTAL	52/34	91	54	145	7.0-34	3.0-24		

CAREER MISCELLANEOUS STATS						
YEAR	FF	FR	PBU	INT	QBH	BLK
2019	0	0	0	0	0	0
2020	1	0	0	0	0	0
2021	0	0	4	0	0	0
2022	1	1	10	0	1	0
2023	0	1	3	1	0	0
TOTAL	2	2	17	1	1	0

CARE	ER HIGHS
Tackles	10 vs. Ohio St. (2021)
TFLs	2.5 vs. Illinois (2022)
Sacks	1.0 twice
Breakups	2 six times
Interceptions	1 at Illinois (2023)

Blocked FG Ret. 1 (68-yard TD vs. Purdue, 2023)



• 3-Time Nebraska Scholar-Athlete Honor Roll

CAREER NOTES

• Played in two games in 2021, becoming the 17th true freshman offensive lineman to play in a game in Nebraska history

SEASON HIGHLIGHTS

- Has seen action in every game with one start
- Played extensively at left guard against Northwestern following an injury to Ethan Piper
- Started at left guard the next week against Purdue

CAREER STATS

- Games: 25 (2 in 2021; 12 in 2022; 11 in 2023)
- Starts: 3 (2 in 2022; 1 in 2023)



CAREER HONORS

- Patrick Mannelly Award Semifinalist (2023)
- Nebraska Scholar-Athlete Honor Roll (Spring 2023)

PERSONAL NOTES

• Earned his bachelor's degree in health education and behavior from Florida and is on track to earn his master's degree from Nebraska in applied sciences in December

CAREER NOTES

• First-year transfer who played in 16 games over five seasons at Florida (2018-22)

SEASON HIGHLIGHTS

- Has handled all long-snapping duties in every game
- Was 1 of 10 FBS long snappers named a semifinalists for the Patrick Mannelly Award (nation's top long snapper) in November

CAREER STATS

- Games: 27
- (1 in 2019*; 1 in 2020*; 13 in 2021*; 1 in 2022*; 11 in 2023)
- *at Florida







CAREER HONORS

- 2-Time Academic All-Big Ten
- 3-Time Nebraska Scholar-Athlete Honor Roll

PERSONAL NOTES

• Originally from Frankfurt, Germany, he was an exchange student at Norris High School, 24 miles from Memorial Stadium

CAREER NOTES

- Began his career at Colorado State, spending one season with the Rams in 2019
- Played in eight games with seven starts at guard as a true freshman at CSU in 2019
- Joined Nebraska as a walk-on before being placed on scholarship

SEASON HIGHLIGHTS

- Has started 10 games at right guard
- Was injured against Northwestern and missed the Purdue game
- Has returned to start the past three games

CAREER STATS

- Games: 30 (8 in 2019*; 12 in 2021; 10 in 2023)
- Starts: 24 (7 in 2019*; 7 in 2021; 10 in 2023)
- *at Colorado State



CAREER HONORS

• 2-Time Nebraska Scholar-Athlete Honor Roll

CAREER NOTES

- Suffered a season-ending injury in 2021 & 2022
- Played in five games with two starts in 2021 to become the 16th true freshman offensive lineman to play a game in Nebraska history
- Started at left tackle against Northwestern to become only the 2nd true freshman in the modern era of Nebraska football to start a game at left tackle, joining Turner Cororan, who started at left tackle at Rutgers in 2020
- Overall, became just the 7th true freshman offensive lineman to start a game in the modern era of Nebraska football

SEASON HIGHLIGHTS

- Sat out the first two games but has returned to play in the last nine contests
- Started at Illinois when NU opened with six offensive linemen
- Started at left tackle against Purdue, Michigan State, Maryland and Wisconsin

CAREER STATS

- Games: 17 (5 in 2021; 3 in 2022; 9 in 2023)
- Starts: 11 (2 in 2021; 4 in 2022; 5 in 2023)



• 3-Time Nebraska Scholar-Athlete Honor Roll

PERSONAL NOTES

- His brother Brock was a quarterback at Iowa State (2018-21) who is the starting quarterback for the San Francisco 49ers
- His father Shawn played baseball at Miami and had an eight-year minor league career

CAREER NOTES

• Spent two years at Florida State (2020-21) playing in four games with one start

SEASON HIGHLIGHTS

- Has played in five games with one start at Wisconsin
- Came in for one snap at Colorado and had an incomplete third-down pass
- Saw action at quarterback late in the fourth quarter against Northern Illinois
- Led Nebraska's final drive vs.Louisiana Tech
- Led NU on a 90-yard drive vs. Maryland, accounting for 57 yards (33 rushing, 24 passing)
- Started at Wisconsin and accounted for a careerhigh 274 yards of total offense, the highest total by a Husker this season
- Completed 15-of-23 passes for 169 yards and one touchdown, tying his career high in completions and attempts
- Rushed for a career-high 105 yards on 14 carries, including a career-long 55-yard touchdown

PASSING GAME-BY-GAME

OPPONENT COMP-ATT YDS TD INT @ Minnesota -Did Not Play-@ Colorado 0-1 0 0 0 Northern Illinois 0-0 0 0 0 Louisiana Tech 0-1 0 0 0 -Did Not Play-Michigan @ Illinois -Did Not Play-Northwestern -Did Not Play-Purdue -Did Not Play-@ Michigan St. -Did Not Play-Maryland 1-3 24 0 1 @ Wisconsin 15-23 169 1 1 lowa

RUSHING GAME-BY-GAME

OPPONENT	ATT.	YDS	TD	LONG		
@ Minnesota	-Did Not Play-					
@ Colorado	0	0	0	-		
Northern Illinois	0	0	0	-		
Louisiana Tech	0	0	0	-		
Michigan	-Did Not Play-					
@ Illinois	-D	id Not F	'lay-			
Northwestern	-D	id Not F	'lay-			
Purdue	-D	id Not F	'lay-			
@ Michigan St.	-Di	d Not P	lay-			
Maryland	3	33	0	13		
@ Wisconsin	14	105	1	55		
lowa						

TOTAL OFFENSE GAME-BY-GAME

OPPONENT	ATT.	RUSH	PASS	TOTAL	
@ Minnesota		-Did No	ot Play-		
@ Colorado	1	0	0	0	
Northern Illinois	0	0	0	0	
Louisiana Tech	1	0	0	0	
Michigan	-Did Not Play-				
@ Illinois	-Did Not Play-				
Northwestern		-Did No	ot Play-		
Purdue		-Did No	ot Play-		
@ Michigan St.		-Did No	ot Play-		
Maryland	6	33	24	57	
@ Wisconsin	37	105	169	274	
lowa					

CAREER SUPERLATIVES

100-Yard Rushing Games	1
250-Yard Passing Games	0
300-Yard Total Offense Games	0
Games with 2+ TD Passes	2
Games with 3+ TD Passes	0
Games with 4+ TD Passes	0
Games with 2+ Total TDs	3
Games with 3+ Total TDs	0
Games with 4+ Total TDs	0

CAREER PASSING STATS								
YEAR	G/S	CMP-ATT	РСТ	YDS	TD	INT		
2020*	3/1	27-53	50.9	219	2	1		
2021*^	1/0	5-5	100.0	98	2	0		
2022	6/2	22-48	45.8	147	0	3		
2023	5/1	16-28	57.1	193	1	2		
TOTAL	15/4	70-134	52.2	657	5	6		

TOTAL OFFENSE: 195 att., 930 yds, 8 TDs

*at Florida State; ^redshirt season

CAREER RUSHING STATS									
YEAR	G/S	ATT.	NET	Y/A	Y/G	TD			
2020*	3/1	19	57	3.0	19.0	0			
2021*^	1/0	1	5	5.0	5.0	0			
2022	6/2	24	73	3.0	12.2	2			
2023	5/1	17	138	8.1	27.6	1			
TOTAL	15/4	61	273	4.8	18.2	3			

*at Florida State; ^redshirt season

CAREER PASSING HIGHS						
Attempts	23 twice					
Completions	15 twice					
Yards	181 at NC State (2020)*					
Touchdowns	2 twice					
Long Pass	69 [TD] at NC State (2020*					
*at Florida State						

CAREER RUSHING HIGHS							
Attempts	14 at Wisconsin (2023)						
Yards	105 at Wisconsin (2023)						
Touchdowns	1 three times						
Long Rush	55 [TD] at Wisconsin (2023)						

CAREER TOTAL OFFENSE HIGHS						
Attempts	37 at Wisconsin (2023)					
Yards	274 at Wisconsin (2023)					
Total Touchdowns	2 three times					



- Honorable-Mention All-Big Ten (2021)
- Big Ten Defensive Player of the Week (9/13/21)
- Nebraska Linebacker of the Year (2021)
- 2-Time Academic All-Big Ten
- 5-Time Nebraska Scholar-Athlete Honor Roll

NEBRASKA RECORDS

• Tackles in a Big Ten Game (19 vs. Purdue, 2021)

NEBRASKA CAREER RANKINGS

• Tackles: 6th (283)

2023 WATCH LISTS

- Lombardi Award
- Senior Bowl

PERSONAL NOTES

- Earned his degree in business administration
- Attended North Star High School in Lincoln but grew up in Ashland, Kansas

CAREER SUPERLATIVES

• Double-Digit Tackle Games: 9

CAREER NOTES

- Joined Nebraska as a walk-on but was placed on scholarship prior to the 2020 season
- Ranked in the top 25 nationally in 2021 in tackles per game and solo tackles per game
- 1 of 13 players in school history with 250 career tackles

SEASON HIGHLIGHTS

- One of 10 Huskers to earn a single-digit number as one of the team's "toughest" players
- Has played in nine games with nine starts, missing two games due to a non-footballrelated illness
- Has set career highs with 6.5 TFLs and 5.0 sacks, ranking 2nd on the team in sacks and 3rd in TFLs
- Had five tackles at Minnesota, including a three-yard sack
- Totaled five more tackles at Colorado with a career-high 1.5 sacks
- Recorded two tackles and two quarterback hurries against Northern Illinois
- Made two tackles early against Louisiana Tech before suffering an injury that kept him out of the remainder of the game, including the entire second half
- Returned against Northwestern and recorded six tackles with a 2-yard sack
- Had three tackles vs. Purdue with a 5-yard TFL
- Led NU with seven tackles at Michigan State with 1.0 TFL and a half sack
- Made four tackles against Maryland with two quarterback hurries
- Recorded four tackles at Wisconsin, including a 6-yard sack

ACTIVE BIG TEN TACKLE LEADERS TACKLES

433* 290

283

287

285

284

283

RK. PLAYER (SCHOOL)

- Nick Jackson (Iowa) 1.
- Cal Haladay, Michigan St. 2. 3
- Bryce Gallagher, Northwestern 4. Luke Reimer (Nebraska)
- 283 5. Tommy Eichenberg, Ohio St. 261

*includes games from previous school

NEBRASKA CAREER TACKLES

RK.	PLAYE	ER (Y	(EARS)	TACKLES
	_	_		

- 1. Barrett Ruud (2001-04) 432 2. Jerry Murtaugh (1968-70) 342
- 3. Mike Brown (1996-99)
- Lavonte David (2010-11) 4.
- Dedrick Young (2005-18) 5.
- 6. Luke Reimer (2019-present)

GAME-BY-GAME

OPPONENT	UT-AT-TT	TFL-YD	SACK-YD
@ Minnesota	4-1-5	1.0-3	1.0-3
@ Colorado	4-1-5	1.5-14	1.5-14
Northern Illinois	5 1-1-2	0.0-0	0.0-0
Louisiana Tech	1-1-2	0.0-0	0.0-0

Michigan	- [Did Not Play	-
@ Illinois	- 0	-	
Northwestern	1-5-6	1.0-2	1.0-2
Purdue	3-0-3	1.0-5	0.0-0
@ Michigan St.	2-5-7	1.0-3	0.5-2
Maryland	1-3-4	0.0-0	0.0-0
@ Wisconsin	3-1-4	1.0-6	1.0-6
lowa			

CAREER TACKLE STATS								
YEAR	G/S	UT	AT	ΤТ	TFL-YD	SCK-YD		
2019	10/0	7	4	11	1-4	0.0-0		
2020	6/5	29	11	40	5.0-18	2.0-12		
2021	12/12	60	48	108	6.0-22	1.0-6		
2022	10/10	38	48	86	3.5-7	1.0-4		
2023	9/9	20	18	38	6.5-33	5.0-27		
TOTAL	47/36	154	129	283	21.5-83	9.0-49		

CAREER MISCELLANEOUS STATS								
YEAR	FF	FR	PBU	INT	QBH	BLK		
2019	0	1	0	0	0	0		
2020	1	0	0	0	0	0		
2021	3	0	6	1	3	0		
2022	0	0	5	1	1	0		
2023	0	0	0	0	5	0		
TOTAL	4	1	11	2	9	0		

CAREER HIGHS

19 vs. Purdue (2021)
1.5 four times
1.5 at Colorado (2023)
2 vs. Indiana (2022)
1 twice



• 3-Time Nebraska Scholar-Athlete Honor Roll

2023 WATCH LIST

Senior Bowl

PERSONAL NOTES

• Earned his degree in nutrition and health sciences

SEASON HIGHLIGHTS

- One of 10 Huskers to earn a single-digit number as one of the team's "toughest" players
- Has played in every game with 10 starts and leads Nebraska with nine guarterback hurries
- Has tied his career high with 27 tackles and 4.0 TFLs while setting a career high with five pass breakups
- Started at Minnesota but was disqualified in the second half due to a targeting penalty
- Had two tackles and a quarterback hurry at Colorado after sitting out the first half
- Recorded two tackles against Northern Illinois, including a half sack
- Totaled three tackles against Louisiana Tech
- Had three tackles vs. No. 2 Michigan with a half TFL
- Finished with three tackles and a career-high three guarterback hurries at Illinois
- Had a half sack and a pass breakup against Northwestern
- · Recorded one tackle with two quarterback hurries against Purdue
- Made three tackles and had a guarterback hurry at Michigan State
- Set career highs with seven tackles, 1.5 TFLs and two pass breakups against Maryland while also recovering a fumble
- Had two more pass breakups at Wisconsin while recording two tackles with a 5-yard TFL

ROBINSON GAME-BY-GAME

OPPONENT	UT-AT-TT	TFL-YD	SACK-YD
@ Minnesota	0-0-0	0.0-0	0.0-0
@ Colorado	2-0-2	0.0-0	0.0-0
Northern Illinois	6 0-2-2	0.5-4	0.5-4
Louisiana Tech	1-2-3	0.0-0	0.0-0
Michigan	0-3-3	0.5-1	0.0-0
@ Illinois	0-3-3	0.0-0	0.0-0
Northwestern	0-1-1	0.5-8	0.5-8
Purdue	0-1-1	0.0-0	0.0-0
@ Michigan St.	0-3-3	0.0-0	0.0-0
Maryland	2-5-7	1.5-3	0.0-0
@ Wisconsin	2-0-2	1.0-5	0.0-0
lowa			

CAREER TACKLE STATS								
YEAR	G/S	UT	AT	ΤT	TFL-YD	SCK-YD		
2019*	3/0	0	0	0	0-0	0.0-0		
2020	8/7	5	12	17	2.0-3	0.0-0		
2021	12/4	13	14	27	4.0-23	2.0-20		
2022	12/12	14	10	24	4.0-17	2.0-14		
2023	11/10	7	20	27	4.0-21	1.0-12		
TOTAL	46/33	39	56	95	14.0-64	5.0-46		

*redshirt season

CA	REER	MISC	CELLA	NEOL	JS STAT	ſS
YEAR	FF	FR	PBU	INT	QBH	BLK
2019*	0	0	0	0	0	0
2020	0	0	0	0	2	0
2021	0	0	1	0	1	0
2022	0	0	0	0	0	0
2023	0	1	5	0	9	0
TOTAL	0	1	6	0	12	0

*redshirt season

	CAREER HIGHS
Tackles	7 vs. Maryland (2023)
TFLs	1.5 vs. Maryland (2023)
Sacks	1.0 four times
Breakups	2 twice





BENKELMAN, NEB.

CAREER HONORS

• Academic All-Big Ten (2020)

• 4-Time Nebraska Scholar-Athlete Honor Roll

PERSONAL NOTES

• Earned his degree in child, youth and family studies

CAREER NOTES

- Redshirted in 2018 at Hastings College, where he also competed in track and field
- Played eight-man football in high school

SEASON HIGHLIGHTS

- Has played in every game with four starts, the first starts of his career
- Has set a career high with 31 tackles after entering the year with 15 career tackles
- Ranks 4th in the Big Ten with two forced fumbles
- Made one tackle on punt coverage at Minnesota
- Had one tackle on defense at Colorado
- Totaled three tackles against NIU and downed a punt at the 1-yard line
- Made a tackle on kickoff coverage and punt coverage against Louisiana Tech, forcing a fumble on his punt coverage tackle
- Recorded three tackles against No. 2 Michigan
- Started at safety at Illinois to mark his first career start
- Finished with a career-high six tackles, and he forced a fumble that led to a Husker takeaway
- Started against Northwestern and had three tackles and his first career pass breakup
- Started vs. Purdue and tied his career high with six tackles, including a 3-yard TFL for his first career tackle for loss
- Had three tackles and a pass breakup at Michigan State
- Recorded three solo tackles at Wisconsin

GAME-BY-GAME

OPPONENT	UT-AT-TT	TFL-YD	PBU	INT
@ Minnesota	0-1-1	0.0-0	0	0
@ Colorado	1-0-1	0.0-0	0	0
Northern Illinois	2-1-3	0.0-0	0	0
Louisiana Tech	2-0-2	0.0-0	0	0
Michigan	1-2-3	0.0-0	0	0
@ Illinois	3-3-6	0.0-0	0	0
Northwestern	1-2-3	0.0-0	1	0
Purdue	3-3-6	0.5-3	0	0
@ Michigan St.	2-1-3	0.0-0	1	0
Maryland	0-0-0	0.0-0	0	0
@ Wisconsin	3-0-3	0.0-0	0	0
lowa				

CAREER TACKLE STATS							
YEAR	G/S	UT	AT	ΤТ	TFL-YD	SCK-YD	
2018 Redshirt (at Hastings College)							
2019	-Did Not Play-						
2020	5/0	0	0	0	0.0-0	0.0-0	
2021	12/0	2	1	3	0.0-0	0.0-0	
2022	12/0	8	4	12	0.0-0	0.0-0	
2023	11/4	18	13	31	0.5-3	0.0-0	
TOTAL	40/4	28	18	46	0.5-3	0.0-0	

CAREER MISCELLANEOUS STATS							
YEAR	FF	FR	PBU	INT	QBH	BLK	
2018	Re	dshirt	(at Has	tings	College))	
2019	0	0	0	0	0	0	
2020	0	0	0	0	0	0	
2021	0	0	0	0	0	0	
2022	0	0	0	0	0	1	
2023	2	0	2	0	0	0	
TOTAL	2	0	2	0	0	1	

CAREER HIGHS					
Tackles	6 twice				
TFLs	0.5 vs. Purdue (2023)				
Sacks	none				
Breakups	1 twice				
Blocked Punt	1 at Purdue (2022)				



Nebraska Scholar-Athlete Honor Roll (Spring 2023)

2023 WATCH LISTS

- Rimington Trophy
- Senior Bowl

PERSONAL NOTES

• Earned his degree in biological sciences at Arizona State

CAREER NOTES

- First-year transfer who started 28 games at Arizona State from 2020-22
- Started 17 games at right tackle at ASU before his final 11 starts were at center

SEASON HIGHLIGHTS

- Has played in every game with 10 starts at center
- Made his 30th career start at Colorado
- Made his 35th career start vs. Northwestern

CAREER STATS

- Games: 39
- (4 in 2020*; 13 in 2021*; 11 in 2022*; 11 in 2023) • Starts: 38
- (4 in 2020*; 13 in 2021*; 11 in 2022*; 10 in 2023) *at Arizona State





BALTIMORE, MD.

CAREER HONORS

Nebraska Scholar-Athlete Honor Roll (Spring 2023)

CAREER NOTES

- First-year transfer who played in 39 games at Georgia from 2020-22
- Recorded 15 tackles, 1.0 TFL and 0.5 sacks as a Bulldog
- Played in every game of Georgia's 2021 & 2022 national championship seasons

SEASON HIGHLIGHTS

- Has played in every game with four starts
- Has set career highs with 16 tackles, 1.5 tackles for loss and 1.5 sacks
- Had a career-high three tackles in his Husker debut at Minnesota
- Made one solo tackle at Colorado
- Had a nine-yard sack against Northern Illinois
- Made his first career start against No. 2 Michigan and recorded two tackles
- Started his second straight game at Illinois and tied his career high with three tackles
- Started his third consecutive game against Northwestern and had one tackle
- Finished with two tackles against Purdue with a 5-yard half sack
- Started at Michigan State and finished with a pair of tackles
- Made one tackle at Wisconsin

GAME-BY-GAME

OPPONENT	UT-AT-TT	TFL-YD	SACK-YD
@ Minnesota	2-1-3	0.0-0	0.0-0
@ Colorado	1-0-1	0.0-0	0.0-0
Northern Illinois	1-0-1	1.0-9	1.0-9
Louisiana Tech	0-0-0	0.0-0	0.0-0
Michigan	0-2-2	0.0-0	0.0-0
@ Illinois	2-1-3	0.0-0	0.0-0
Northwestern	0-1-1	0.0-0	0.0-0
Purdue	0-2-2	0.5-5	0.5-5
@ Michigan St.	1-1-2	0.0-0	0.0-0
Maryland	0-0-0	0.0-0	0.0-0
@ Wisconsin	0-1-1	0.0-0	0.0-0
lowa			

CAREER TACKLE STATS							
YEAR	G/S	UT	AT	ΤТ	TFL-YD	SCK-YD	
2020*	9/0	2	0	2	0.0-0	0.0-0	
2021*	15/0	1	7	8	0.5-3	0.0-0	
2022*	15/0	4	1	5	0.5-5	0.5-5	
2023	11/4	7	9	16	1.5-14	1.5-14	
TOTAL	50/4	14	17	31	2.5-22	2.0-19	
*at Georgia							

CA	REER	MISC	CELLA	NEOL	IS STA	R
YEAR	FF	FR	PBU	INT	QBH	
2020*	0	0	0	0	0	
2021*	0	0	0	0	0	
2022*	0	0	0	0	0	

0

0

0

0

1

BLK

0

0

0

0

0

*at Georgia

0 0

0

0

2023

TOTAL

	CAREER HIGHS
Tackles	3 twice
TFLs	1.0 vs. Northern Illinois (2023)
Sacks	1.0 vs. Northern Illinois (2023)
Breakups	none



• 2-Time ACC Rookie of the Week (2020 at Georgia Tech)

2023 WATCH LIST

• Davey O'Brien Award

CAREER NOTES

- First-year transfer from Georgia Tech
- Started 23 games at Georgia Tech and threw for 4,464 yards and 30 touchdowns with 1,152 rushing yards and 11 scores
- 1 of 19 active FBS players with 4,000 career passing yards and 1,000 career rushing yards

SEASON HIGHLIGHTS

- Has played in five games with two starts
- Started the first two games before suffering an injury
- Accounted for 205 yards of total offense at Minnesota, rushing for a game-high 91 yards and throwing for 114 yards and one touchdown
- Had 173 total yards at Colorado before being injured, including a 57-yard touchdown run that was the longest rush of his career
- Missed the Northern Illinois game due to injury
- Returned at less than 100% against Louisiana Tech, taking one snap after Heinrich Haarberg had to sit out a play following his helmet coming off
- Saw action for one series in the fourth quarter against Purdue
- Saw extensive action against Maryland and completed 8-of-13 passes for 62 yards and rushed 10 times for 33 yards while leading NU on its only two scoring drives

PASSING GAME-BY-GAME

OPPONENT	COMP-ATT	YDS	TD	INT
@ Minnesota	11-19	114	1	3
@ Colorado	9-15	106	0	1
Northern Illinois	-Di	d Not F	'lay-	
Louisiana Tech	0-0	0	0	0
Michigan	-Di	d Not F	'lay-	
@ Illinois	-Di	d Not F	'lay-	
Northwestern	-Di	d Not F	'lay-	
Purdue	0-0	0	0	0
@ Michigan St.	-Di	d Not F	'lay-	
Maryland	8-13	62	0	2
@ Wisconsin	-Di	d Not F	'lay-	
lowa				

RUSHING GAME-BY-GAME

OPPONENT	ATT.	YDS	TD	LONG
@ Minnesota	19	91	0	26
@ Colorado	10	67	1	57
Northern Illinois	-D	id Not F	Play-	
Louisiana Tech	1	-2	0	-2
Michigan	-D	id Not F	'lay-	
@ Illinois	-D	id Not F	'lay-	
Northwestern	-D	id Not F	'lay-	
Purdue	2	0	0	3
@ Michigan St.	-Di	d Not P	lay-	
Maryland	10	33	0	12
@ Wisconsin	-Di	d Not P	lay-	
lowa				

TOTAL OFFENSE GAME-BY-GAME

OPPONENT	ATT.	RUSH	PASS	TOTAL
@ Minnesota	38	91	114	205
@ Colorado	25	67	106	173
Northern Illinois		-Did No	ot Play-	
Louisiana Tech	1	-2	0	-2
Michigan		-Did No	ot Play-	
@ Illinois		-Did No	ot Play-	
Northwestern		-Did No	ot Play-	
Purdue	2	3	0	3
@ Michigan St.		-Did No	ot Play-	
Maryland	23	62	33	95
@ Wisconsin	-Di	d Not Pl	ay-	
lowa				

CAREER SUPERLATIVES

250-Yard Passing Games	9
300-Yard Passing Games	3
300-Yard Total Offense Games	8
Games with 2+ TD Passes	9
Games with 3+ TD Passes	3
Games with 4+ TD Passes	0
Games with 2+ Total TDs	13
Games with 3+ Total TDs	7
Games with 4+ Total TDs	2

CAREER PASSING STATS

YEAR	G/S	CMP-ATT	PCT	YDS	TD	INT
2020*	10/10	141-257	54.9	1,881	13	13
2021*	7/6	113-188	60.1	1,468	12	7
2022*	7/7	110-188	58.5	1,115	5	3
2023	5/2	28-47	59.6	282	1	6
TOTAL	29/25	392-680	57.6	4,746	31	29

*at Georgia Tech

TOTAL OFFENSE: 999 att., 6,087 yds, 43 TDs RECEIVING: 1 rec., 1 yd, 0 TDs

CAREER RUSHING STATS						
YEAR	G/S	ATT.	NET	Y/A	Y/G	TD
2020*	10/10	120	492	4.1	49.2	6
2021*	7/6	70	372	5.3	53.1	4
2022*	7/7	87	288	3.3	41.1	1
2023	5/2	42	189	4.5	37.8	1
TOTAL	29/25	319	1,341	4.2	46.2	12

*at Georgia Tech

CAREER PASSING HIGHS					
Attempts	44 at Virginia (2021)*				
Completions	27 at Virginia (2021)*				
Yards	359 vs. Pittsburgh (2021)*				
Touchdowns	3 three times*				
Long Pass	77 [TD] at Duke (2021)*				

*at Georgia Tech

CAREER RUSHING HIGHS						
Attempts	19 twice					
Yards	128 vs. North Carolina (2021)*					
Touchdowns	3 vs. North Carolina (2021)*					
Long Rush	57 [TD] at Colorado (2023)					
*at Georgia Tech						

CAREER TOT	AL OFFENSE HIGHS
Attempts	54 at Virginia (2021)*
Yards	397 vs. Pittsburgh (2021)*
Total Touchdowns	4 twice*

*at Georgia Tech



Nebraska Scholar-Athlete Honor Roll (Spring 2023)

PERSONAL NOTES

• Has a brother, Princely, who is a defensive linemen at Florida, and a brother, Prince, who was a defensive lineman at Tarleton State

SEASON HIGHLIGHTS

- Has played in 10 games as a true freshman with one start
- Had one solo tackle and a quarterback hurry in his debut at Minnesota
- Added another solo tackle at Colorado
- Had his first multi-tackle game with two stops against Northern Illinois
- Recorded one tackle against No. 2 Michigan
- Had a half tackle for loss at Illinois
- Set a career high with seven tackles, 2.0 tackles for loss and 1.0 sack against Northwestern
- Made his first career start against Purdue and recorded two tackles with a 2-yard TFL
- Missed the Michigan State game with an injury but returned the following week vs. Maryland
- Finished with two tackles at Wisconsin

GAME-BY-GAME

OPPONENT	UT-AT-TT	TFL-YD	SACK-YD
@ Minnesota	1-0-1	0.0-0	0.0-0
@ Colorado	1-0-1	0.0-0	0.0-0
Northern Illinois	0-2-2	0.0-0	0.0-0
Louisiana Tech	0-0-0	0.0-0	0.0-0
Michigan	0-1-1	0.0-0	0.0-0
@ Illinois	0-1-1	0.5-2	0.0-0
Northwestern	3-4-7	2.0-6	1.0-5
Purdue	2-0-2	1.0-2	0.0-0
@ Michigan St.	-D	id Not Pl	ay-
Maryland	0-0-0	0.0-0	0.0-0
@ Wisconsin	1-1-2	0.0-0	0.0-0
lowa			

CAREER TACKLE STATS

YEAR	G/S	UT	AT	ΤT	TFL-YD	SCK-YD
2023	10/1	8	9	17	3.5-10	1.0-5

CAREER MISCELLANEOUS STATS

YEAR	FF	FR	PBU	INT	QBH	BLK
2023	0	0	0	0	4	0

CAREER HIGHS

Tackles	7 vs. Northwestern (2023)
TFLs	2.0 vs. Northwestern (2023)
Sacks	1.0 vs. Northwestern (2023)
Breakups	none



PERSONAL NOTES

• His father, Todd, was a first-round pick in the 1990 MLB Draft who went on to pitch for 11 years in the majors (359 appearances, 98 starts)

SEASON HIGHLIGHTS

- Has played in 10 games as a true freshman
- Recorded his first career tackle by splitting a five-yard sack at Colorado
- Made one tackle against No. 2 Michigan
- Totaled one tackle at Illinois
- Had a half tackle for loss against Maryland
- Recorded his first career quarterback hurry at Wisconsin

GAME-BY-GAME

OPPONENT	UT-AT-TT	TFL-YD	SACK-YD			
@ Minnesota	-Did Not Play-					
@ Colorado	0-1-1	0.5-5	0.5-5			
Northern Illinois	6-0-0	0.0-0	0.0-0			
Louisiana Tech	0-0-0	0.0-0	0.0-0			
Michigan	1-0-1	0.0-0	0.0-0			
@ Illinois	0-1-1	0.0-0	0.0-0			
Northwestern	0-0-0	0.0-0	0.0-0			
Purdue	0-0-0	0.0-0	0.0-0			
@ Michigan St.	0-0-0	0.0-0	0.0-0			
Maryland	0-1-1	0.5-0	0.0-0			
@ Wisconsin	0-0-0	0.0-0	0.0-0			
lowa						

CAREER TACKLE STATS										
YEAR	G/S	UT	AT	ΤT	TFL	-YD	SC	K-YD		
2023	9/0	1	3	4	1.0)-5		0.5-5		
CA	REER	MIS	CEL	LAN	IEOL	JS S'	ΤΑΤ	S		
YEAR	FF	FR	PE	SU .	INT	QB	н	BLK		
2023	0	0	()	0	1		0		
		CA	REER	RHI	GHS					
Tackles	5					1 fo	ur t	imes		
TFLs						C).5 t	wice		
Sacks			().5 a	t Col	orad	o (2	023)		

none

Breakups



CAREER NOTES

• Spent one season at Iowa Western Community College before transferring to Nebraska

SEASON HIGHLIGHTS

- Has played in four games as a pass rush specialist
- Made his Husker debut against Northwestern and recorded a 5-yard sack
- Had one tackle and a quarterback hurry against Purdue
- Recorded a career-high two tackles with a 7-yard sack at Michigan State

GAME-BY-GAME

OPPONENT	UT-AT-T	TFL-YD	SACK-YD					
@ Minnesota	-Did Not Play-							
@ Colorado	-	-Did Not Play-						
Northern Illinois	; -	Did Not Pl	ay-					
Louisiana Tech	-	Did Not Pl	ay-					
Michigan	-	Did Not Pl	ay-					
@ Illinois	-	Did Not Pl	ay-					
Northwestern	1-0-1	1.0-5	1.0-5					
Purdue	1-0-1	0.0-0	0.0-0					
@ Michigan St.	1-1-2	1.0-7	1.0-7					
Maryland	0-0-0	0.0-0	0.0-0					
@ Wisconsin	-	-Did Not Play						
lowa								

CAREER TACKLE STATS											
YEAR	G/S	UT	AT	ΤТ	TFL	YD	SCK	-YD			
2023	4/0	3	1	4	2.0	-12	2.	J-12			
				_				_			
CA	REER	MIS	CELI	LAN	EOU	S S1	ATS	3			
YEAR	FF	FR	PB	U	INT	QB	H I	BLK			
YEAR 2023	FF 0	FR 0	PB 0	•	INT 0	QВ 1	HI	BLK 0			

C	CAREER HIGHS
Tackles	2 at Michigan St. (2023)
TFLs	1.0 twice
Sacks	1.0 twice
Breakups	none





CHANDLER, ARIZ.

PERSONAL NOTES

- His father Toby was a two-year letterwinner for Nebraska (1992-93) before playing six seasons in the NFL
- Earned his degree in sports media and communication

SEASON HIGHLIGHTS

- Has played in every game with one start at Wisconsin
- Has recorded 48 tackles after entering the year with nine career tackles
- Ranks 2nd on the team with his 48 tackles
- Made four tackles at Minnesota
- Had one tackle at Colorado
- Recorded four tackles against Northern Illinois and intercepted a pass that set up a short 35yard Nebraska touchdown drive
- Had five tackles against Louisiana Tech with his first career pass breakup
- Recorded seven tackles against No. 2 Michigan with a pass breakup for the second straight game
- Totaled four tackles at Illinois
- Made four tackles with a half tackle for loss against Northwestern
- Had five tackles at Michigan State with a half TFL
- Set a career high with eight tackles against Maryland with an interception and a forced fumble that resulted in a Husker takeaway
- Recorded six tackles in his first start of the season at Wisconsin

GAME-BY-GAME

OPPONENT	UT-AT-TT	TFL-YD	SACK-YD
@ Minnesota	3-1-4	0.0-0	0.0-0
Colorado	0-1-1	0.0-0	0.0-0
Northern Illinois	5 1-3-4	0.0-0	0.0-0
Louisiana Tech	2-3-5	0.0-0	0.0-0
Michigan	4-3-7	0.0-0	0.0-0
@ Illinois	2-2-4	0.0-0	0.0-0
Northwestern	0-4-4	0.5-1	0.0-0
Purdue	0-0-0	0.0-0	0.0-0
@ Michigan St.	0-5-5	0.5-0	0.0-0
Maryland	3-5-8	0.0-0	0.0-0
@ Wisconsin	4-2-6	0.0-0	0.0-0
lowa			

CAREER TACKLE STATS

YEAR	G/S	UT	AT	ΤТ	TFL-YD	SCK-YD		
2019*	1/0	0	0	0	0.0-0	0.0-0		
2020		Di	d Nc	ot Pla	у			
2021	2/0	0	1	1	0.0-0	0.0-0		
2022	10/1	4	4	8	0.0-0	0.0-0		
2023	11/1	19	29	48	1.0-1	0.0-0		
TOTAL	24/2	23	34	57	1.0-1	0.0-0		

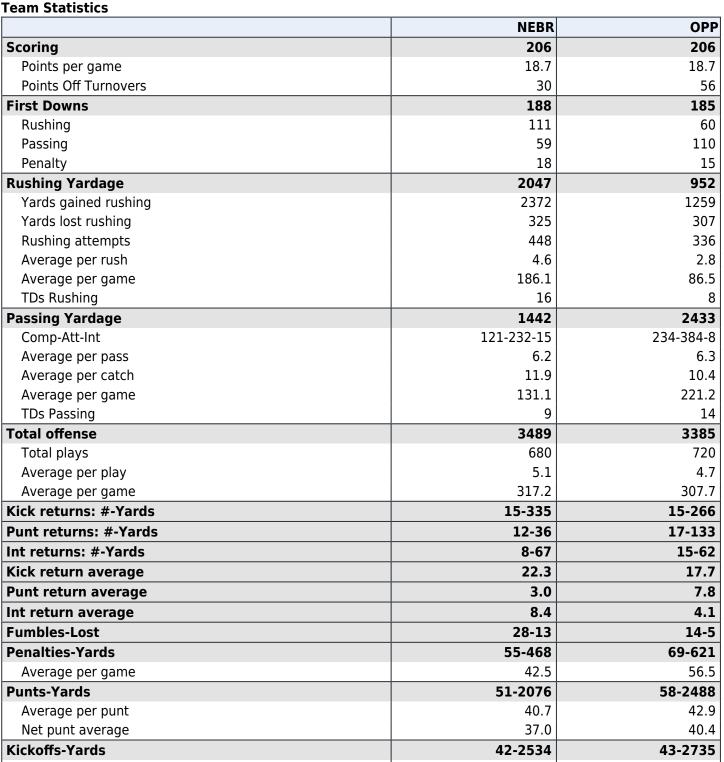
*redshirt season

CAREER MISCELLANEOUS STATS											
YEAR	FF	FR	PBU	INT	QBH	BLK					
2019*	0	0	0	0	0	0					
2020		Di	d Not F	Play							
2021	0	0	0	0	0	0					
2022	0	0	0	0	0	1					
2023	1	0	2	2	0	0					
TOTAL	1	0	2	2	0	1					

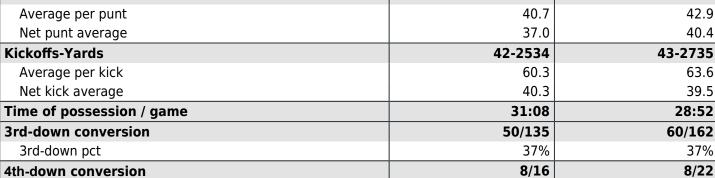
*redshirt season

CAREER HIGHS							
Tackles	8 vs. Maryland 2023)						
TFLs	0.5 twice						
Sacks	none						
Breakups	1 twice (2023)						
Interceptions	1 twice						
Blocked Punts	1 vs. North Dakota (2022)						

2023 NEBRASKA TEAM STATS



tuskers







	NEBR	OPP
4th-down pct	50%	36%
Sacks by-Yards	31-211	27-177
Misc Yards	0	0
Touchdowns scored	26	23
Field goals - attempts	8-13	15-20
On-Side kicks	1-2	0-2
Red-zone scores	(20-29) 69%	(28-33) 85%
Red-zone touchdowns	(14-29) 48%	(15-33) 45%
PAT-attempts	(26-26) 100%	(19-19) 100%
2-point conversion-attempts	(0-0) 0%	(2-4) 50%
Attendance	521432	288944
Games / Avg per game	6/86905	5/57789
Neutral site games	-	0/0

Score by Periods

Team	1st	2nd	3rd	4th	ОТ	тот
Nebraska	27	59	48	72	0	206
Opponents	23	71	27	78	7	206

2023 NEBRASKA TEAM RESULTS

Теа	m Results							
	Date	Opponent		Score	Overall	Conf	Time	Attend
*	08/31/2023	at Minnesota	L	10-13	0-1	0-1	3:27	53629
	09/09/2023	at Colorado	L	14-36	0-2	0-1	3:27	53241
	09/16/2023	NIU	w	35-11	1-2	0-1	3:19	86875
	09/23/2023	Louisiana Tech	W	28-14	2-2	0-1	4:13	87115
*	09/30/2023	Michigan	L	7-45	2-3	0-2	2:59	87134
*	10/06/2023	at Illinois	W	20-7	3-3	1-2	3:49	46703
*	10/21/2023	Northwestern	W	17-9	4-3	2-2	2:59	86769
*	10/28/2023	Purdue	W	31-14	5-3	3-2	3:36	86709
*	11/04/2023	at Michigan St.	L	17-20	5-4	3-3	3:24	63134
*	11/11/2023	Maryland	L	10-13	5-5	3-4	3:12	86830
*	11/18/2023	at Wisconsin	Lot1	17-24	5-6	3-5	3:19	72237

2023 NEBRASKA INDIVIDUAL STATS

Rushing

Player	gp	att	gain	loss	net	avg	td	lg	avg/g
Heinrich Haarberg	10	120	640	163	477	4.0	5	72	47.7
Anthony Grant	10	100	425	16	409	4.1	3	34	40.9
Emmett Johnson	11	79	390	6	384	4.9	2	29	34.9
Gabe Ervin Jr.	3	38	204	8	196	5.2	1	27	65.3
Jeff Sims	5	42	247	58	189	4.5	1	57	37.8
Chubba Purdy	5	17	158	20	138	8.1	1	55	27.6
Josh Fleeks	9	15	136	8	128	8.5	1	74	14.2
Rahmir Johnson	3	12	78	13	65	5.4	0	44	21.7
Trevin Luben	5	3	29	0	29	9.7	0	18	5.8
Billy Kemp	10	2	13	0	13	6.5	1	9	1.3
Nate Boerkircher	10	1	11	0	11	11.0	0	11	1.1
Jaylen Lloyd	9	4	16	5	11	2.8	0	9	1.2
Timmy Bleekrode	2	1	10	0	10	10.0	0	10	5.0
Janiran Bonner	11	4	9	0	9	2.3	1	3	0.8
Maurice Mazzccua	1	1	6	0	6	6.0	0	6	6.0
Luke Lindenmeyer	11	1	0	2	-2	-2.0	0	0	-0.2
Tommi Hill	11	1	0	5	-5	-5.0	0	0	-0.5
Team	11	7	0	21	-21	-3.0	0	0	-1.9
Total	11	448	2372	325	2047	4.6	16	74	186.1
Opponents	11	336	1259	307	952	2.8	8	39	86.5

Punt Returns

tukers

no.	yds	avg	td	lg
5	19	3.8	0	8
3	16	5.3	0	6
2	0	0.0	0	1
1	1	1.0	0	1
1	0	0.0	0	0
12	36	3.0	0	8
17	133	7.8	0	30
	5 3 2 1 1 1 12	5 19 3 16 2 0 1 1 1 0 12 36	5 19 3.8 3 16 5.3 2 0 0.0 1 1 1.0 1 0 0.0 12 36 3.0	5 19 3.8 0 3 16 5.3 0 2 0 0.0 0 1 1 1.0 0 1 0 0.0 0 1 3 0 0 1 0 0.0 0

Interceptions

Player	no.	yds	avg	td	lg
Tommi Hill	3	13	4.3	0	7
Javin Wright	2	12	6.0	0	12
Quinton Newsome	1	39	39.0	0	39
Omar Brown	1	0	0.0	0	0
Isaac Gifford	1	3	3.0	0	3
Total	8	67	8.4	0	39
Opponents	15	62	4.1	0	21

Kick Returns

Player	no.	yds	avg	td	lg
Tommi Hill	6	144	24.0	0	36
Rahmir Johnson	3	102	34.0	0	63
Garrett Snodgrass	1	19	19.0	0	19
Alex Bullock	1	22	22.0	0	22
Trevin Luben	1	10	10.0	0	10
Emmett Johnson	1	15	15.0	0	15
Barret Liebentritt	1	0	0.0	0	0
Kwinten Ives	1	23	23.0	0	23
Total	15	335	22.3	0	63
Opponents	15	266	17.7	0	27

Fumble Returns

Player	no.	yds	avg	td	lg
Tommi Hill	1	10	10.0	0	10
Quinton Newsome	1	0	0.0	0	0
Ty Robinson	1	0	0.0	0	0
Omar Brown	1	0	0.0	0	0
Sua Lefotu	1	0	0.0	0	0
Total	5	10	2.0	0	10
Opponents	13	60	4.6	1	55

-				
D	30	C I	n	~
F	a 3	SI		u
-		_		

Player	gp	effic	comp-att-int	pct	yds	td	lg	avg/g
Heinrich Haarberg	10	106.6	77-157-7	49.0	967	7	73	96.7
Jeff Sims	5	91.5	28-47-6	59.6	282	1	34	56.4
Chubba Purdy	5	112.5	16-28-2	57.1	193	1	58	38.6
Total	11	104.2	121-232-15	52.2	1442	9	73	131.1
Opponents	11	122.0	234-384-8	60.9	2433	14	66	221.2

Receiving

Player	gp	no.	yds	avg	td	lg	avg/g
Billy Kemp	10	31	289	9.3	1	34	28.9
Thomas Fidone II	11	23	251	10.9	4	29	22.8
Alex Bullock	11	13	186	14.3	1	34	16.9
Marcus Washington	6	8	176	22.0	0	56	29.3
Josh Fleeks	9	7	44	6.3	0	23	4.9
Emmett Johnson	11	6	35	5.8	0	13	3.2
Malachi Coleman	10	6	120	20.0	1	44	12.0
Nate Boerkircher	10	5	51	10.2	0	17	5.1
Jaylen Lloyd	9	5	171	34.2	2	73	19.0
Rahmir Johnson	3	3	9	3.0	0	6	3.0
Ty Hahn	11	3	34	11.3	0	21	3.1
Anthony Grant	10	3	12	4.0	0	9	1.2
Gabe Ervin Jr.	3	2	20	10.0	0	12	6.7
Heinrich Haarberg	10	2	12	6.0	0	10	1.2
Jaidyn Doss	4	2	20	10.0	0	16	5.0
Isaiah Garcia-Castaneda	1	1	7	7.0	0	7	7.0
Janiran Bonner	11	1	5	5.0	0	5	0.5
Total	11	121	1442	11.9	9	73	131.1
Opponents	11	234	2433	10.4	14	66	221.2

2023 INDIVIDUAL STATISTICS

scoring									
Player	td	fg	kick	rush	rcv	pass	dxp	saf	pts
Tristan Alvano	-	8-13	26-26	-	-	-	-	-	50
Heinrich Haarberg	5	-	-	-	-	-	-	-	30
Thomas Fidone II	4	-	-	-	-	-	-	-	24
Anthony Grant	3	-	-	-	-	-	-	-	18
Billy Kemp	2	-	-	-	-	-	-	-	12
Emmett Johnson	2	-	-	-	-	-	-	-	12
Jaylen Lloyd	2	-	-	-	-	-	-	-	12
Josh Fleeks	1	-	-	-	-	-	-	-	6
Quinton Newsome	1	-	-	-	-	-	-	-	6
Chubba Purdy	1	-	-	-	-	-	-	-	6
Jeff Sims	1	-	-	-	-	-	-	-	6
Alex Bullock	1	-	-	-	-	-	-	-	6
Gabe Ervin Jr.	1	-	-	-	-	-	-	-	6
Janiran Bonner	1	-	-	-	-	-	-	-	6
Malachi Coleman	1	-	-	-	-	-	-	-	6
Total	26	8-13	26-26	0	0	0	0	0	206
Opponents	23	15-20	19-19	0	2	2	0	0	206

Field Goals

Player	fg	pct.	01-19	20-29	30-39	40-49	50-99	lg t	olk
Tristan Alvano	8-13	61.5	0-0	2-2	4-5	1-5	1-1	55	0
Opponents	15-20	75.0	0-0	2-2	10-11	2-3	1-4	50	1

FG Sequence

Team Name	Nebraska	Opponents
Wisconsin	42,(30)	(35)
Minnesota	(27)	(34),54,(47)
Purdue	(55)	37
Colorado	45	(31),(32),(30)
Louisiana Tech	41	
Michigan	40	(30)
Illinois	(31),(32),36	55
Northwestern	(47)	(45),(37),54,(25)
Michigan St.	(24)	(35),(50),44
Maryland	(38)	(35),(24)
NIU		(30)

Numbers in (parentheses) indicate field goal was made

Total Offense Player g plays rush pass total avg/g Heinrich Haarberg 10 277 477 967 1444 144.4 eff Sims 5 89 189 282 471 94.2 Anthony Grant 10 100 409 0 409 40.9 Emmett Johnson 384 0 34.9 11 79 384 Chubba Purdy 5 45 138 193 331 66.2 Gabe Ervin Jr. 3 38 196 196 65.3 0 osh Fleeks 9 15 128 0 128 14.2 Rahmir Johnson 3 12 65 0 65 21.7 Trevin Luben 5 3 29 0 29 5.8 Billy Kemp 10 2 13 0 13 1.3 Nate Boerkircher 10 |1 11 11 1.10 9 4 0 11 1.2 aylen Lloyd 11 Fimmy Bleekrode 2 1 10 0 10 5.0 aniran Bonner 11 4 0.8 0 9 9 Maurice Mazzccua 1 1 6 0 6 6.0 uke Lindenmeyer 11 1 -2 0 -2 -0.2 Fommi Hill 11 -0.5 1 -5 0 -5 0 -21 Геат 11 -21 0 -1.9 Total 11 680 2047 1442 3489 317.2 Opponents 11 720 952 2433 3385 307.7

Punting

tusker

Player	no.	yds	avg	lg	tb	fc	i20	50+	blk
Brian Buschini	50	2041	40.8	60	1	17	18	6	0
Team	1	35	35.0	0	0	0	0	0	1
Total	51	2076	40.7	60	1	17	18	6	1
Opponents	58	2488	42.9	65	5	21	24	21	1

Kickoffs Player

Player	no.	yds	avg	tb	ob	retn	net	ydIn
Tristan Alvano	30	1849	61.6	13	2			
Brian Buschini	11	635	57.7	4	0			
Timmy Bleekrode	1	50	50.0	1	0			
Total	42	2534	60.3	18	2	16	40.3	24
Opponents	43	2735	63.6	28	0	15	39.5	25

All Purpose

Player	g	rush	rcv	pr	kr	ir	total	avg/g
Heinrich Haarberg	10	477	12	0	0	0	489	48.9
Emmett Johnson	11	384	35	0	15	0	434	39.5
Anthony Grant	10	409	12	0	0	0	421	42.1
Billy Kemp	10	13	289	19	0	0	321	32.1
Thomas Fidone II	11	0	251	0	0	0	251	22.8
Gabe Ervin Jr.	3	196	20	0	0	0	216	72.0
Alex Bullock	11	0	186	0	22	0	208	18.9
Jeff Sims	5	189	0	0	0	0	189	37.8
Jaylen Lloyd	9	11	171	0	0	0	182	20.2
Rahmir Johnson	3	65	9	0	102	0	176	58.7
Marcus Washington	6	0	176	0	0	0	176	29.3
Josh Fleeks	9	128	44	0	0	0	172	19.1
Tommi Hill	11	-5	0	1	144	13	153	13.9
Chubba Purdy	5	138	0	0	0	0	138	27.6
Malachi Coleman	10	0	120	0	0	0	120	12.0
Nate Boerkircher	10	11	51	0	0	0	62	6.2
Quinton Newsome	10	0	0	0	0	39	39	3.9
Trevin Luben	5	29	0	0	10	0	39	7.8
Ty Hahn	11	0	34	0	0	0	34	3.1
Kwinten Ives	3	0	0	0	23	0	23	7.7
Jaidyn Doss	4	0	20	0	0	0	20	5.0
Garrett Snodgrass	11	0	0	0	19	0	19	1.7
Ethan Nation	6	0	0	16	0	0	16	2.7
Janiran Bonner	11	9	5	0	0	0	14	1.3
Javin Wright	11	0	0	0	0	12	12	1.1
Timmy Bleekrode	2	10	0	0	0	0	10	5.0
Isaiah Garcia-Castaneda	1	0	7	0	0	0	7	7.0
Maurice Mazzccua	1	6	0	0	0	0	6	6.0
Isaac Gifford	11	0	0	0	0	3	3	0.3
Luke Lindenmeyer	11	-2	0	0	0	0	-2	-0.2
Team	11	-21	0	0	0	0	-21	-1.9
Total	11	2047	1442	36	335	67	3927	357.0
Opponents	11	952	2433	133	266	62	3846	349.6

DEFENSIVE STATISTICS

					ckles		Sacks	Pass	defen	50	Fumb	05	blk	cd (
##	Player	gp	ua	a	tot	tfl/yds		int-yds					kick	
2	Isaac Gifford	11	39	36	75	6.5-17	0.5-1	1-3	7	4				
33	Javin Wright	11	19	29	48	1-1		2-12	2			1		
12	Omar Brown	11	32	15	47	3-7		1-0	3		1-0	2		
5	lohn Bullock	11	24	21	45	2.5-9	1.5-7		2	1				
3	Nick Henrich	10	20	22	42	4.5-21	2-15		1	1				
4	Luke Reimer	9	20	18	38	6.5-33	5-27		-	5				
13	Malcolm Hartzog	11	25	13	38	1.5-3			6					
0	Nash Hutmacher	11	13	23	36	7.5-36	4-29		1	2				
6	Quinton Newsome	10	17	16	33	1-3		1-39	3		1-0			
37	Phalen Sanford	11	18	13	31	0.5-3			2			2		
10	Jimari Butler	10	15	15	30	8.5-52	5.5-40		1	1		1		
9	Ty Robinson	11	7	20	27	4-21	1-12		5	9	1-0			
42	Mikai Gbayor	11	11	12	23	3-17	0.5-3			1				
31	Tommi Hill	11	15	8	23	0.5-0		3-13	6		1-10			
8	DeShon Singleton	5	8	11	19	2.5-3			1					
18	Princewill Umanmielen	10	8	9	17	3.5-10	1-5			4				
24	Margues Buford Jr.	3	14	3	17	3-14	1-11							
11	Cameron Lenhardt	9	9	7	16	5-22	3-17							
48	MJ Sherman	11	7	9	16	1.5-14	1.5-14			1				
15	Tamon Lynum	11	9	2	11	1-12	1-12					1		
14	Chief Borders	10	3	6	9	0.5-0			1					
97	Blaise Gunnerson	11	3	6	9	1.5-3	1-1		1	1			1	
16	Elijah Jeudy	11	4	4	8	1-3							1	
86	AJ Rollins	3	3	4	7									
34	Garrett Snodgrass	11	2	2	4									
94	Riley Van Poppel	10	1	3	4	1-5	0.5-5			1				
90	James Williams	4	3	1	4	2-12	2-12			1				
26	Koby Bretz	9	1	2	3									
22	Ashton Hausmann	11	1	1	2									<u> </u>
92	Sua Lefotu	2		2	2						1-0			
18	Brian Buschini	11	2		2									<u> </u>
21	Dwight Bootle II	3		2	2									
17	Ty Hahn	11	2		2									
56	Grant Tagge	11	1		1									
66	Ben Scott	11	1		1									
23	Anthony Grant	10	1		1									
87	Nate Boerkircher	10	1		1									
88	Ru'Quan Buckley	8	1		1					1				
51	Justin Evans-Jenkins	11		1	1									
	Kai Wallin	4	1											
7	Jeff Sims	5	1		1									
57	Ethan Piper	7	1		1									
	Derek Branch	1	1		1									—
28		6		1	1									
63	Nouredin Nouili	10	1		1									-
	Thomas Fidone II	11	1		1									
	Totals	11	366	338		73-321	31-211	8-67		29	5-10	7	2	-
	Opponents	11		294			27-177	15-62	35		13-60		1	

Huskers

SPECIAL TEAMS TACKLES

SPECIAL TEAMS TACKLES	UA-A/TOT	MINN	COLO	NIU I	LA TECH	MICH	ILL	NW	PUR	MSU	MD	WIS	IOWA
Sanford, Phalen	3-1/4	0-1/1	-	1-0/1	1-0/1	-	-	-	1-0/1	-	-	1-0/1	
Snodgrass, Garrett	1-2/3	0-1/1	-	-	-	-	-	0-1/1	-	1-0/1	-		-
Gifford, Isaac	2-1/3	-	-	-	1-1/2	-	-	-	-	-	1-0/1		-
Bullock, John	3-0/3	-	1-0/1	-	1-0/1	-	-	-	-	-	-	1-0/1	
Lynum, Tamon	3-0/3	-	-	-	1-0/1	-	-	1-0/1	1-0/1	-	-	1-0/1	-
Gbayor, Mikai	2-0/2	1-0/1	-	-	-	-	-	-	-	1-0/1	-		
Hahn, Ty	2-0/2	-	-	-	-	1-0/1	-	1-0/1	-	-	-		-
Hausmann, Austin	2-0/2	-	-	-	-	-	-	1-0/1	-	-	-	1-0/1	-
Wright, Javin	1-0/1	1-0/1	-	-	-	-	-	-	-	-	-		
Reimer, Luke	0-1/1	0-1/1	-	-	-	-	-	-	-	-	-		-
Hill, Tommi	0-1/1	0-1/1	-	-	-	-	-	-	-	-	-		
Borders, Chief	1-0/1	-	-	1-0/1	-	-	-	-	-	-	-		-
Evans-Jenkins, Justin	0-1/1	-	-	-	0/1/1	-	-	-	-	-	-		-
Buschini, Brian	1-0/1	-	-	-	-	1-0/1	-	-	-	-	-		
Tagge, Grant	1-0/1	-	-	-	-	-	-	-	1-0/1	-	-		
Buschini, Brian	1-0/1	-	-	-	-	-	-	-	-	-	-	1-0/1	

INDIVIDUAL OFFENSE GAME BY GAME

RUSHING/RECEIVING Rushing

Player	No-Yds/TD	MINN	CU	NIU	LATech	Mich	Illini	NU	Purdue	MSU	MD	Wisc
Heinrich Haarberg	120-477/5	-	2-17/0	21-98/1	19-157/1	92/0	18-82/1	16-72/1	19-22/0	14-31/1	2-0/0	DNP
Anthony Grant	100-409/3	9-27/0	DNP	7-46/1	22-135/1	6-16/0	20-56/1	6-22/0	6-18/0	9-35/0	3-9/0	12-45/0
Emmett Johnson	79-384/2	-	-	-	2-6/0	2-9/0	7-29/0	12-73/0	13-76/1	13-57/1	17-84/0	13-50/0
Jeff Sims	42-189/1	19-91/0	10-67/1	DNP	12/0	DNP	DNP	DNP	2-0/0	DNP	10-33/0	DNP
Gabe Ervin Jr.	38-196/1	7-55/0	17-74/0	14-67/1	DNP	DNP	DNP	DNP	DNP	DNP	DNP	DNP
Chubba Purdy	17-138/1	DNP	-	-	-	DNP	DNP	DNP	DNP	DNP	3-33/0	14-105/1
Josh Fleeks	15-128/1	DNP	-	-	DNP	1-74/1	1-1/0	3-4/0	3-19/0	4-19/0	3-11/0	-
Rahmir Johnson	12-65/0	11/0	11-66/0	-	DNP	DNP	DNP	DNP	DNP	DNP	DNP	DNP
Jaylen Lloyd	4-11/0	1-9/0	DNP	DNP	-	-	-	-	1-1/0	1-6/0	-	15/0
Janiran Bonner	4-9/1	-	-	-	-	2-5/0	-	-	1-2/0	-	1-2/1	-
Trevin Luben	3-29/0	DNP	DNP	1-18/0	DNP	DNP	DNP	DNP	2-11/0	-	-	-
Billy Kemp	2-13/1	-	-	-	1-9/1	1-4/0	-	-	DNP	-	-	-
Nate Boerkircher	1-11/0	-	-	-	-	-	-	-	-	-	1-11/0	DNP
Timmy Bleekrode	1-10/0	DNP	DNP	DNP	1-10/0	DNP	DNP	DNP	-	DNP	DNP	DNP
Maurice Mazzccua	1-6/0	DNP	DNP	DNP	DNP	DNP	DNP	DNP	1-6/0	DNP	DNP	DNP
Luke Lindenmeyer	12/0	-	12/0	-	-	-	-	-	-	-	-	-
Tommi Hill	15/0	-	-	15/0	-	-	-	-	-	-	-	-

Huskers

Receiving

Player	No-Yds/TD	MINN	CU	NIU	LATech	Mich	Illini	NU	Purdue	MSU	MD	Wisc
Billy Kemp	31-289/1	-	5-57/0	3-13/1	5-62/0	4-61/0	3-26/0	13/0	DNP	-	2-30/0	8-43/0
Thomas Fidone II	23-251/4	-	2-13/1	4-42/1	1-29/1	2-31/0	3-42/0	3-18/0	1-1/1	3-43/0	1-9/0	3-23/0
Alex Bullock	13-186/1	3-56/1	-	1-33/0	1-14/0	-	2-16/0	1-15/0	-	3-37/0	1-2/0	1-13/0
Marcus Washington	8-176/0	3-31/0	1-13/0	2-37/0	-	1-56/0	1-39/0	DNP	DNP	DNP	DNP	DNP
Josh Fleeks	7-44/0	DNP	-	1-4/0	DNP	1-2/0	-	-	2-24/0	1-3/0	2-11/0	-
Malachi Coleman	6-120/1	-	-	-	-	DNP	1-5/0	1-44/1	-	2-39/0	-	2-32/0
Emmett Johnson	6-35/0	-	-	-	-	2-20/0	-	-	-	1-6/0	3-9/0	-
Jaylen Lloyd	5-171/2	-	DNP	DNP	-	1-19/0	-	-	1-73/1	14/0	1-25/0	1-58/1
Nate Boerkircher	5-51/0	1-4/0	2-33/0	-	-	1-7/0	-	1-7/0	-	-	-	DNP
Ty Hahn	3-34/0	-	-	-	-	-	1-21/0	-	1-8/0	1-5/0	-	-
Anthony Grant	3-12/0	-	DNP	1-9/0	1-2/0	1-1/0	-	-	-	-	-	-
Rahmir Johnson	3-9/0	2-6/0	1-3/0	-	DNP							
Gabe Ervin Jr.	2-20/0	-	-	2-20/0	DNP							
Jaidyn Doss	2-20/0	DNP	DNP	DNP	DNP	DNP	-	1-4/0	1-16/0	-	DNP	DNP
Heinrich Haarberg	2-12/0	1-10/0	-	-	-	1-2/0	-	-	-	-	-	DNP
Isaiah Garcia-Castaneda	1-7/0	1-7/0	DNP									
Janiran Bonner	1-5/0	-	-	-	-	-	1-5/0	-	-	-	-	-

PASSING

#7 Jeff Sims	Comp	Att	Int	Pct	Yards	TD	Long	Sacked	Effic.
Minnesota	11	19	3	57.9	114	1	34	3-26	94.1
Colorado	9	15	1	60.0	106	0	21	2-14	106.0
Maryland	8	13	2	61.5	62	0	25	0-0	70.8
Totals	28	47	6	59.6	282	1	34	5-40	91.5

#10 Heinrich Haarberg				Comp) Atl	Int	Pct	Yards	TD	Long	Sacked	Effic.
Colorado				2	6	0	33.3	13	1	9	0-0	106.5
NIU				14	24	0	58.3	158	2	33	1-7	141.1
Louisiana Tech				8	17	0	47.1	107	1	29	3-24	119.3
Michigan				14	25	1	56.0	199	0	56	4-24	114.9
Illinois				12	24	1	50.0	154	0	39	1-4	95.6
Northwestern				8	17	2	47.1	85	1	44	0-0	84.9
Purdue	6	11	0	54.5	122	2	73	3-24	207.7			
Michigan St.	12	28	2	42.9	129	0	30	7-41	67.3			
Maryland				1	5	1	20.0	0	0	0	1-3	-20.0
Totals				77	157	7	49.0	967	7	73	20-127	106.6
#12 Chubba Purdy	Comp	Att	Int	Pct	Ya	rds	TD	Lon	g	Sac	ked	Effic.
Colorado	0	1	0	0.0		0	0	()		0-0	0.0
Louisiana Tech	0.0		0	0	()		0-0	0.0			
Maryland	1 3 1					24	0	24	1		0-0	33.9
Wisconsin	15	23	1	65.2	1	.69	1	58	3	2	2-10	132.6
Totals	16	28	2	57.1	1	93	1	58	3	2	2-10	112.5

SPECIAL TEAMS RETURNS

Player	No-Yds	MINN	CU	NIU	LATech	Mich	Illini	NU	Purdue	MSU	MD	Wisc
Billy Kemp	5-19	2-8	-	2-3	1-8	-	-	-	DNP	-	-	-
Ethan Nation	3-16	DNP	DNP	-	DNP	DNP	-	-	DNP	1-4	1-6	1-6
Alex Bullock	2-0	-	-	-	-	-	-	1-1	11	-	-	-
Tommi Hill	1-1	-	-	-	-	-	-	-	1-1	-	-	-
Kwinten Ives	1-0	DNP	DNP	DNP	DNP	DNP	DNP	-	DNP	DNP	-	1-0

Player	No-Yds	MINN	CU	NIU	LATech	Mich	Illini	NU	Purdue	MSU	MD	Wisc
Tommi Hill	6-144	-	-	-	1-25	2-42	1-22	2-55	-	-	-	-
Rahmir Johnson	3-102	1-63	1-23	1-16	DNP	DNP	DNP	DNP	DNP	DNP	DNP	DNP
Kwinten Ives	1-23	DNP	DNP	DNP	DNP	DNP	DNP	-	DNP	DNP	-	1-23
Alex Bullock	1-22	-	-	-	1-22	-	-	-	-	-	-	-
Garrett Snodgrass	1-19	-	-	-	-	-	-	-	1-19	-	-	-
Emmett Johnson	1-15	1-15	-	-	-	-	-	-	-	-	-	-
Trevin Luben	1-10	DNP	DNP	-	DNP	DNP	DNP	DNP	-	-	1-10	-
Barret Liebentritt	1-0	-	-	1-0	DNP	DNP	DNP	-	-	DNP	DNP	-

INDIVIDUAL DEFENSE GAME BY GAME

tuskers

TOTAL TACKLES

Player	S-A	Total	MINN	CU	NIU	LATech	Mich	Illini	NU	Purdue	MSU	MD	Wisc
Isaac Gifford	39-36	75	3-2	8-0	1-2	2-5	5-2	4-4	3-4	4-6	1-4	2-5	6-2
Javin Wright	19-29	48	3-1	0-1	1-3	2-3	4-3	2-2	0-4	-	0-5	3-5	4-2
Omar Brown	32-15	47	5-2	5-0	1-1	7-1	4-3	1-2	1-1	3-1	1-1	3-3	1-0
John Bullock	24-21	45	3-3	4-1	2-1	3-5	0-2	4-2	1-2	5-2	0-2	0-1	2-0
Nick Henrich	20-22	42	DNP	3-0	1-1	2-3	5-4	2-3	-	2-1	0-5	2-3	3-2
Malcolm Hartzog	25-13	38	3-1	5-1	2-2	1-1	1-3	2-2	3-2	1-1	4-0	3-0	-
Luke Reimer	20-18	38	4-1	4-1	1-1	1-1	DNP	DNP	1-5	3-0	2-5	1-3	3-1
Nash Hutmacher	13-23	36	1-3	-	3-3	0-2	0-3	1-3	2-5	-	2-1	1-3	3-0
Quinton Newsome	17-16	33	1-5	4-0	2-1	3-1	0-3	3-2	1-1	3-2	0-1	DNP	-
Phalen Sanford	18-13	31	0-1	1-0	2-1	2-0	1-2	3-3	1-2	3-3	2-1	-	3-0
Jimari Butler	15-15	30	DNP	2-0	1-0	-	2-2	2-1	1-5	1-2	2-3	2-1	2-1
Ty Robinson	7-20	27	-	2-0	0-2	1-2	0-3	0-3	0-1	0-1	0-3	2-5	2-0
Tommi Hill	15-8	23	2-1	1-0	0-1	-	0-2	2-0	0-1	-	3-0	4-2	3-1
Mikai Gbayor	11-12	23	1-0	5-1	1-0	-	1-4	1-0	0-1	0-1	2-1	0-4	-
DeShon Singleton	8-11	19	2-5	3-0	0-2	3-4	-	DNP	DNP	DNP	DNP	DNP	DNP
Marques Buford Jr.	14-3	17	DNP	DNP	DNP	DNP	DNP	DNP	DNP	DNP	2-0	3-2	9-1
Princewill Umanmielen	8-9	17	1-0	1-0	0-2	-	0-1	0-1	3-4	2-0	DNP	-	1-1
Cameron Lenhardt	9-7	16	2-1	3-0	-	DNP	DNP	-	3-0	0-1	1-3	-	0-2
MJ Sherman	7-9	16	2-1	1-0	1-0	-	0-2	2-1	0-1	0-2	1-1	-	0-1
Tamon Lynum	9-2	11	-	1-0	1-0	1-0	1-2	-	3-0	1-0	-	-	1-0
Chief Borders	3-6	9	-	-	1-1	1-0	0-3	0-2	-	1-0	DNP	-	-
Blaise Gunnerson	3-6	9	2-2	-	-	1-3	-	-	-	0-1	-	-	-
Elijah Jeudy	4-4	8	-	1-0	-	0-2	0-1	-	2-0	-	0-1	-	1-0
AJ Rollins	3-4	7	DNP	DNP	1-3	-	2-1	DNP	DNP	DNP	DNP	DNP	DNP
James Williams	3-1	4	DNP	DNP	DNP	DNP	DNP	DNP	1-0	1-0	1-1	-	DNP
Garrett Snodgrass	2-2	4	0-1	-	-	-	-	-	0-1	-	1-0	-	1-0
Riley Van Poppel	1-3	4	DNP	0-1	-	-	1-0	0-1	-	-	-	0-1	-
Koby Bretz	1-2	3	DNP	1-0	-	-	0-2	-	-	-	-	DNP	-
Ty Hahn	2-0	2	-	-	-	-	1-0	-	1-0	-	-	-	-
Brian Buschini	2-0	2	-	-	-	-	1-0	-	-	-	-	-	1-0
Ashton Hausmann	1-1	2	-	-	-	-	-	-	0-1	-	-	-	1-0
Dwight Bootle II	0-2	2	-	-	0-2	DNP	DNP	DNP	DNP	DNP	DNP	DNP	DNP
Sua Lefotu	0-2	2	DNP	-	DNP	DNP	0-2	DNP	DNP	DNP	DNP	DNP	DNP
Jeff Sims	1-0	1	-	1-0	DNP	-	DNP	DNP	DNP	-	DNP	-	DNP
Anthony Grant	1-0	1	-	DNP	-	-	-	-	-	-	-	1-0	-
Thomas Fidone II	1-0	1	-	-	-	-	-	-	-	-	1-0	-	-
Derek Branch	1-0	1	DNP	DNP	1-0	DNP	DNP	DNP	DNP	DNP	DNP	DNP	DNP
Grant Tagge	1-0	1	-	-	-	-	-	-	-	1-0	-	-	-
Ethan Piper	1-0	1	-	-	-	-	-	-	1-0	DNP	DNP	DNP	DNP
Nouredin Nouili	1-0	1	-	-	-	-	1-0	-	-	DNP	-	-	-
Ben Scott	1-0	1	-	-	-	-	-	-	-	-	-	1-0	-
Nate Boerkircher	1-0	1	1-0	-	-	-	-	-	-	-	-	-	DNP
Ru'Quan Buckley	1-0	1	-	DNP	-	-	1-0	-	-	-	-	DNP	DNP
Kai Wallin	1-0	1	-	1-0	-	-	DNP	DNP	DNP	DNP	DNP	DNP	DNP
Ethan Nation	0-1	1	DNP	DNP	0-1	DNP	DNP	-	-	DNP	-	-	-
Justin Evans-Jenkins	0-1	1	-	-	-	0-1	-	-	-	-	-	-	-
,		_											;

INTERCEPTION/FUMBLE RETURNS

Interceptions Returns Player No-Yds MINN CU NIU LATech Mich Illini NU Purdue MSU MD Wisc Tommi Hill 3-13 2-13 ------1-0 ----Javin Wright 2-12 1-12 ----1-0 ----Quinton Newsome 1-39 1-39 DNP ----------Isaac Gifford 1-3 --1-3 -------Omar Brown 1-0 1-0 ----------

Fumble Returns

Player	No-Yds	MINN	CU	NIU	LATech	Mich	Illini	NU	Purdue	MSU	MD	Wisc
Tommi Hill	1-10	-	-	-	-	-	1-10	-	-	-	-	-
Quinton Newsome	1-0	-	-	-	-	-	-	-	1-0	-	DNP	-
Ty Robinson	1-0	-	-	-	-	-	-	-	-	-	1-0	-
Omar Brown	1-0	-	-	-	-	-	-	-	-	-	1-0	-
Sua Lefotu	1-0	DNP	1-0	DNP	DNP	-	DNP	DNP	DNP	DNP	DNP	DNP

INDIVIDUAL DEFENSE GAME BY GAME

SACKS													ľ
Player	UA-A	Total	MINN	CU	NIU	LATech	Mich	Illini	NU	Purdue	MSU	MD	Wisc
Jimari Butler	4-3	5.5	DNP	1-10	1-9	-	-	1-1	1-11	0.5-6	-	-	1-3
Luke Reimer	4-2	5	1-3	1.5-14	-	-	DNP	DNP	1-2	-	0.5-2	-	1-6
Nash Hutmacher	2-4	4	1-8	-	0.5-5	-	-	-	2.5-16	-	-	-	-
Cameron Lenhardt	3-0	3	-	2-9	-	DNP	DNP	-	-	-	1-8	-	-
Nick Henrich	2-0	2	DNP	2-15	-	-	-	-	-	-	-	-	-
James Williams	2-0	2	DNP	DNP	DNP	DNP	DNP	DNP	1-5	-	1-7	-	DNP
John Bullock	1-1	1.5	-	-	-	-	-	1-4	0.5-3	-	-	-	-
MJ Sherman	1-1	1.5	-	-	1-9	-	-	-	-	0.5-5	-	-	-
Tamon Lynum	1-0	1	-	1-12	-	-	-	-	-	-	-	-	-
Marques Buford Jr.	1-0	1	DNP	DNP	DNP	DNP	DNP	DNP	DNP	DNP	-	1-11	-
Blaise Gunnerson	1-0	1	1-1	-	-	-	-	-	-	-	-	-	-
Ty Robinson	0-2	1	-	-	0.5-4	-	-	-	0.5-8	-	-	-	-
Princewill Umanmielen	0-2	1	-	-	-	-	-	-	1-5	-	DNP	-	-
Isaac Gifford	0-1	0.5	-	-	-	-	-	-	0.5-1	-	-	-	-
Mikai Gbayor	0-1	0.5	-	-	-	-	-	-	-	-	0.5-3	-	-
Riley Van Poppel	0-1	0.5	DNP	0.5-5	-	-	-	-	-	-	-	-	-

Huskers

TACKLES FOR LOSS

Player	UA-A	Total	MINN	CU	NIU	LATech	Mich	Illini	NU	Purdue	MSU	MD	Wisc
Jimari Butler	5-7	8.5	DNP	1.0-10	1.0-9	-	-	1.5-3	1.5-12	1.0-8	-	1.5-7	1.0-3
Nash Hutmacher	4-7	7.5	1.0-8	-	2.5-8	-	-	-	2.5-16	-	0.5-2	1.0-2	-
Luke Reimer	5-3	6.5	1.0-3	1.5-14	-	-	DNP	DNP	1.0-2	1.0-5	1.0-3	-	1.0-6
Isaac Gifford	4-5	6.5	1.0-5	-	-	0.5-1	-	0.5-1	1.0-1	2.0-6	1.0-3	0.5-0	-
Cameron Lenhardt	4-2	5.0	-	2.0-9	-	DNP	DNP	-	1.0-4	-	1.5-8	-	0.5-1
Nick Henrich	3-3	4.5	DNP	2.0-15	-	-	-	1.0-1	-	-	1.0-3	0.5-2	-
Ty Robinson	1-6	4.0	-	-	0.5-4	-	0.5-1	-	0.5-8	-	-	1.5-3	1.0-5
Princewill Umanmielen	2-3	3.5	-	-	-	-	-	0.5-2	2.0-6	1.0-2	DNP	-	-
Omar Brown	2-2	3.0	-	1.0-1	-	-	0.5-2	-	-	1.5-4	-	-	-
Marques Buford Jr.	2-2	3.0	DNP	DNP	DNP	DNP	DNP	DNP	DNP	DNP	-	1.5-12	1.5-2
Mikai Gbayor	2-2	3.0	-	1.0-3	-	-	-	1.0-9	-	-	0.5-3	0.5-2	-
DeShon Singleton	2-1	2.5	-	1.0-2	-	1.5-1	-	DNP	DNP	DNP	DNP	DNP	DNP
John Bullock	1-3	2.5	-	-	-	0.5-1	-	1.0-4	1.0-4	-	-	-	-
James Williams	2-0	2.0	DNP	DNP	DNP	DNP	DNP	DNP	1.0-5	-	1.0-7	-	DNP
Malcolm Hartzog	1-1	1.5	1.0-2	-	-	0.5-1	-	-	-	-	-	-	-
MJ Sherman	1-1	1.5	-	-	1.0-9	-	-	-	-	0.5-5	-	-	-
Blaise Gunnerson	1-1	1.5	1.0-1	-	-	-	-	-	-	0.5-2	-	-	-
Quinton Newsome	1-0	1.0	-	-	-	1.0-3	-	-	-	-	-	DNP	-
Tamon Lynum	1-0	1.0	-	1.0-12	-	-	-	-	-	-	-	-	-
Elijah Jeudy	1-0	1.0	-	-	-	-	-	-	1.0-3	-	-	-	-
Javin Wright	0-2	1.0	-	-	-	-	-	-	0.5-1	-	0.5-0	-	-
Riley Van Poppel	0-2	1.0	DNP	0.5-5	-	-	-	-	-	-	-	0.5-0	-
Chief Borders	0-1	0.5	-	-	-	-	-	0.5-0	-	-	DNP	-	-
Tommi Hill	0-1	0.5	-	-	-	-	-	-	-	-	-	0.5-0	-
Phalen Sanford	0-1	0.5	-	-	-	-	-	-	-	0.5-3	-	-	-

FUMBLES

Player	No-Lost	MINN	CU	NIU	LATech	Mich	Illini	NU	Purdue	MSU	MD	Wisc
Heinrich Haarberg	12-3	-	-	1-0	2-0	2-0	1-0	2-1	2-2	2-0	-	DNP
Jeff Sims	4-4	-	2-2	DNP	-	DNP	DNP	DNP	1-1	DNP	1-1	DNP
Anthony Grant	3-2	1-1	DNP	-	-	1-0	1-1	-	-	-	-	-
Josh Fleeks	1-0	DNP	-	-	DNP	-	-	1-0	-	-	-	-
Emmett Johnson	1-1	-	-	-	-	-	1-1	-	-	-	-	-
Gabe Ervin Jr.	1-1	-	1-1	-	DNP	DNP	DNP	DNP	DNP	DNP	DNP	DNP
Kwinten Ives	1-0	DNP	DNP	DNP	DNP	DNP	DNP	-	DNP	DNP	-	1-0
Tommi Hill	1-0	-	-	-	1-0	-	-	-	-	-	-	-
Garrett Snodgrass	1-1	-	-	-	-	-	-	-	1-1	-	-	-
Luke Lindenmeyer	1-0	-	1-0	-	-	-	-	-	-	-	-	-
Alex Bullock	1-0	-	-	-	-	-	-	-	1-0	-	-	-

Fumbles Forced

Player	Number	MINN	CU	NIU	LATech	Mich	Illini	NU	Purdue	MSU	MD	Wisc
Omar Brown	2	-	-	-	1	-	-	-	-	-	1	-
Phalen Sanford	2	-	-	-	1	-	1	-	-	-	-	-
Jimari Butler	1	DNP	-	-	-	-	-	-	1	-	-	-
Tamon Lynum	1	-	1	-	-	-	-	-	-	-	-	-
Javin Wright	1	-	-	-	-	-	-	-	-	-	1	-

Fumbles Recovered

Player	Number	MINN	CU	NIU	LATech	Mich	Illini	NU	Purdue	MSU	MD	Wisc
Quinton Newsome	1	-	-	-	-	-	-	-	1	-	DNP	-
Ty Robinson	1	-	-	-	-	-	-	-	-	-	1	-
Omar Brown	1	-	-	-	-	-	-	-	-	-	1	-
Tommi Hill	1	-	-	-	-	-	1	-	-	-	-	-
Sua Lefotu	1	DNP	1	DNP	DNP	-	DNP	DNP	DNP	DNP	DNP	DNP

TEAM GAME BY GAME

			Rushi	ng		I	Receiv	ing		Pas	sing			Kic	k Re	tur	ns	Pur	nt Re	tur	ns	tot
Date	Opponent	no.	yds	td	lg	no.	yds	td	lg	cmp-att-int	yds	td	lg	no.	yds	td	lg	no.	yds	td	lg	off
08/31/2023	at Minnesota	37	181	0	27	11	114	1	34	11-19-3	114	1	34	2	78	0	63	2	8	0	5	295
09/09/2023	at Colorado	41	222	1	57	11	119	1	21	11-22-1	119	1	21	1	23	0	23	0	0	0	0	341
09/16/2023	NIU	44	224	3	20	14	158	2	33	14-24-0	158	2	33	2	16	0	16	2	3	0	4	382
09/23/2023	Louisiana Tech	48	312	3	72	8	107	1	29	8-18-0	107	1	29	2	47	0	25	1	8	0	8	419
09/30/2023	Michigan	21	106	1	74	14	199	0	56	14-25-1	199	0	56	2	42	0	23	0	0	0	0	305
10/06/2023	at Illinois	49	158	2	25	12	154	0	39	12-24-1	154	0	39	1	22	0	22	0	0	0	0	312
10/21/2023	Northwestern	39	163	1	24	8	85	1	44	8-17-2	85	1	44	2	55	0	36	1	1	0	1	248
10/28/2023	Purdue	48	155	1	28	6	122	2	73	6-11-0	122	2	73	1	19	0	19	2	0	0	1	277
11/04/2023	at Michigan St.	41	148	2	43	12	129	0	30	12-28-2	129	0	30	0	0	0	0	1	4	0	4	277
11/11/2023	Maryland	40	183	1	29	10	86	0	25	10-21-4	86	0	25	1	10	0	10	1	6	0	6	269
11/18/2023	at Wisconsin	40	195	1	55	15	169	1	58	15-23-1	169	1	58	1	23	0	23	2	6	0	6	364
Nebraska		448	2047	16	74	121	1442	9	73	121-232-15	1442	9	73	15	335	0	63	12	36	0	8	3489
Opponents		336	952	8	39	234	2433	14	66	234-384-8	2433	14	66	15	266	0	27	17	133	0	30	3385

Huskers

Nebraska Averages

Games	Avg/ rush	Avg/ catch	Pass effic	KR avg	PR avg	All purpose avg/game	Total offense	avg/game
11	4.6	11.9	104.2	22.3	3.0	357.0		317.2
						· · · · · ·		
			Tackles	See.	co Europi	hia Daga Dafanga hika	DAT attamate	~"

			Т	ackle	s	Sacks	Fu	mble	Pass I	Defer	ise	blkd	PAT a	ttemp	ts		off	
Date	Opponent	ua	а	total	tfl-yds	no-yds	ff	fr-yds	int-yds	qbh l	brup	kick	kick	rush	rcv	saf	t/o	pts
08/31/2023	at Minnesota	36	30	66	5.0-19	3-12	0	0-0	1-0	3	4	0	1-1	0	0	0	3	10
09/09/2023	at Colorado	57	6	63	11.0-71	8-65	1	1-0	0-0	4	2	0	2-2	0	0	0	0	14
09/16/2023	NIU	23	30	53	5.0-30	3-27	0	0-0	1-12	3	4	0	5-5	0	0	0	7	35
09/23/2023	Louisiana Tech	30	34	64	4.0-7	0-0	2	0-0	1-3	1	4	0	4-4	0	0	0	0	28
09/30/2023	Michigan	31	50	81	1.0-3	0-0	0	0-0	0-0	1	3	0	1-1	0	0	0	0	7
10/06/2023	at Illinois	29	32	61	6.0-20	2-5	1	1-10	1-39	6	7	1	2-2	0	0	0	3	20
10/21/2023	Northwestern	28	42	70	13.0-62	8-51	0	0-0	1-0	3	4	0	2-2	0	0	0	0	17
10/28/2023	Purdue	31	24	55	8.0-35	1-11	1	1-0	2-13	3	1	1	4-4	0	0	0	7	31
11/04/2023	at Michigan St.	26	38	64	7.0-29	3-20	0	0-0	0-0	1	4	0	2-2	0	0	0	0	17
11/11/2023	Maryland	28	38	66	8.0-28	1-11	2	2-0	1-0	3	7	0	1-1	0	0	0	10	10
11/18/2023	at Wisconsin	47	14	61	5.0-17	2-9	0	0-0	0-0	1	2	0	2-2	0	0	0	0	17
Nebraska		366	338	704	73.0-321	31-211	7	5-10	8-67	29	42	2	26-26	0	0	0	30	206
Opponents		383	294	677	67.0-282	27-177	15	13-60	15-62	27	35	1	19-19	0	2	0	56	206

					Punt	ing					Field	l Goa	ls		Kic	koffs		
Date	Opponent	no.	yds	avg	long	blkd	tb	fc	50+	i20	md-att	long	blkd	no.	yds	avg	tb	ob
08/31/2023	at Minnesota	3	143	47.7	60	0	0	0	1	3	1-1	27	0	3	187	62.3	0	0
09/09/2023	at Colorado	4	140	35.0	46	0	0	0	0	0	0-1	0	0	2	130	65.0	2	0
09/16/2023	NIU	6	257	42.8	48	0	0	3	0	1	0-0	0	0	6	371	61.8	3	1
09/23/2023	Louisiana Tech	6	272	45.3	58	0	0	0	1	5	0-1	0	0	5	297	59.4	2	1
09/30/2023	Michigan	3	137	45.7	50	0	0	1	1	0	0-1	0	0	1	65	65.0	1	0
10/06/2023	at Illinois	4	135	33.8	40	0	0	4	0	1	2-3	32	0	4	230	57.5	2	0
10/21/2023	Northwestern	7	287	41.0	55	0	0	3	1	4	1-1	47	0	4	245	61.3	1	0
10/28/2023	Purdue	5	228	45.6	59	0	1	1	2	2	1-1	55	0	6	342	57.0	3	0
11/04/2023	at Michigan St.	6	212	35.3	45	1	0	3	0	1	1-1	24	0	4	240	60.0	1	0
11/11/2023	Maryland	2	89	44.5	46	0	0	0	0	0	1-1	38	0	3	195	65.0	3	0
11/18/2023	at Wisconsin	5	176	35.2	49	0	0	2	0	1	1-2	30	0	4	232	58.0	0	0



OPPONENT GAME BY GAME

			Rushi	ng		F	Receivi	ing		Pas	sing			Kic	k Re	tur	ns	Pu	nt Re	etu	rns	tot
Date	Opponent	no.	yds	td	lg	no.	yds	td	lg	cmp-att-int	yds	td	lg	no.	yds	td	lg	no.	yds	td	lg	off
08/31/2023	at Minnesota	25	55	0	11	24	196	1	20	24-44-1	196	1	20	3	49	0	19	1	10	0	10	251
09/09/2023	at Colorado	33	58	2	34	32	396	2	41	32-44-0	396	2	41	0	0	0	0	2	11	0	12	454
09/16/2023	NIU	22	26	0	7	17	123	1	18	17-36-1	123	1	18	1	13	0	13	1	-2	0	0	149
09/23/2023	Louisiana Tech	21	46	1	14	27	292	1	35	27-42-1	292	1	35	2	33	0	17	5	32	0	9	338
09/30/2023	Michigan	51	249	3	21	16	187	3	29	16-23-0	187	3	29	0	0	0	0	2	41	0	30	436
10/06/2023	at Illinois	19	21	0	10	29	289	1	46	29-47-1	289	1	46	0	0	0	0	0	0	0	0	310
10/21/2023	Northwestern	39	81	0	39	12	176	0	66	12-23-1	176	0	66	2	40	0	24	1	-1	0	0	257
10/28/2023	Purdue	29	96	0	16	17	99	1	29	17-33-2	99	1	29	2	39	0	25	1	-1	0	0	195
11/04/2023	at Michigan St.	31	63	0	9	15	232	2	46	15-24-0	232	2	46	1	11	0	11	1	8	0	8	295
11/11/2023	Maryland	26	101	0	22	27	283	1	53	27-40-1	283	1	53	0	0	0	0	1	6	0	6	384
11/18/2023	at Wisconsin	40	156	2	17	18	160	1	26	18-28-0	160	1	26	4	81	0	27	2	29	0	25	316
Opponents	5	336	952	8	39	234	2433	14	66	234-384-8	2433	14	66	15	266	0	27	17	133	0	30	3385
Nebraska		448	2047	16	74	121	1442	9	73	121-232-15	1442	9	73	15	335	0	63	12	36	0	8	3489

Opponents Averages

Games	Avg/ rush	Avg/ catch	Pass effic	KR avg	PR avg	All purpose avg/game	Total offense avg/game
11	2.8	10.4	122.0	17.7	7.8	349.6	307.7

			Т	ackle	s	Sacks	Fu	ımble	Pass	Defe	nse	blkd	PAT a	ttemp	ots		off	
Date	Opponent	ua	a	total	tfl-yds	no-yds	ff	fr-yds	int-yds	qbh	brup	kick	kick	rush	rcv	saf	t/o	pts
08/31/2023	at Minnesota	39	20	59	5.0-28	3-26	1	1-0	3-14	5	3	0	1-1	0	0	0	10	13
09/09/2023	at Colorado	39	12	51	6.0-31	2-14	0	3-5	1-4	3	3	0	3-3	0	0	0	16	36
09/16/2023	NIU	34	44	78	4.0-20	1-7	1	1-0	0-0	1	4	0	0-0	0	1	0	0	11
09/23/2023	Louisiana Tech	37	24	61	9.0-32	3-24	2	0-0	0-0	2	3	0	2-2	0	0	0	0	14
09/30/2023	Michigan	25	18	43	4.0-24	4-24	2	0-0	13	4	5	0	6-6	0	0	0	7	45
10/06/2023	at Illinois	33	46	79	3.0-6	1-4	1	2-0	1-0	4	3	0	1-1	0	0	0	0	7
10/21/2023	Northwestern	28	32	60	2.0-4	0-0	1	0-0	2-10	0	3	0	0-0	0	0	0	3	9
10/28/2023	Purdue	36	32	68	9.0-43	3-24	4	4-55	0-0	2	2	0	0-0	0	1	0	14	14
11/04/2023	at Michigan St.	35	30	65	12.0-52	7-41	2	1-0	23	3	6	1	2-2	0	0	0	0	20
11/11/2023	Maryland	38	22	60	5.0-12	1-3	1	1-0	4-40	2	2	0	1-1	0	0	0	6	13
11/18/2023	at Wisconsin	39	14	53	8.0-30	2-10	0	0-0	1-0	1	1	0	3-3	0	0	0	0	24
Opponents	i	383	294	677	67.0-282	27-177	15	13-60	15-62	27	35	1	19-19	0	2	0	56	206
Nebraska		366	338	704	73.0-321	31-211	7	5-10	8-67	29	42	2	26-26	0	0	0	30	206

					Punt	ing				Field	l Goa	ls		Kic	koffs		
Date	Opponent	no.	yds	avg	long	blkd tl	o fo	50+	i20	md-att	long	blkd	no.	yds	avg	tb	ob
08/31/2023	at Minnesota	4	180	45.0	52	0 0) 1	1	1	2-3	47	0	3	190	63.3	1	0
09/09/2023	at Colorado	4	153	38.3	43	01	. 2	0	2	3-3	32	0	7	466	66.6	6	0
09/16/2023	NIU	9	368	40.9	54	0 1	. 3	4	3	1-1	30	0	3	175	58.3	1	0
09/23/2023	Louisiana Tech	7	296	42.3	51	0 0	3	2	3	0-0	0	0	3	192	64.0	1	0
09/30/2023	Michigan	1	65	65.0	65	0 1	. 0	1	0	1-1	30	0	8	517	64.6	6	0
10/06/2023	at Illinois	5	164	32.8	48	1 0	3	0	0	0-1	0	0	2	130	65.0	1	0
10/21/2023	Northwestern	7	298	42.6	52	0 0	2	3	4	3-4	45	0	4	256	64.0	2	0
10/28/2023	Purdue	7	329	47.0	65	0 1	. 1	3	4	0-1	0	1	1	52	52.0	0	0
11/04/2023	at Michigan St.	7	338	48.3	57	0 0	5	5	3	2-3	50	0	5	325	65.0	5	0
11/11/2023	Maryland	3	112	37.3	50	0 0	1	1	3	2-2	35	0	3	176	58.7	2	0
11/18/2023	at Wisconsin	4	185	46.3	52	0 1	. 0	1	1	1-1	35	0	4	256	64.0	3	0
Opponents		58	2488	42.9	65	15	21	21	24	15-20	50	1	43	2735	63.6	28	0
Nebraska		51	2076	40.7	60	1 1	. 17	6	18	8-13	55	0	42	2534	60.3	18	2

TEAM COMPARISON

			First De	owns		Rushing	Passing		Total Offense	Return	Turn-
Opponent	Score	Total	Rush	Pass	Pen	Number-Yards	Comp-AttInt	Yards	Plays-Yards	Yards	Overs
Minnesota	10-13	18 / 20	11/5	6/13	1/2	37-181 / 25-55	11-19-3 / 24-44-1	114 / 196	56-295 / 69-251	86 / 73	4/1
Colorado	14-36	15 / 23	10/4	5/16	0/3	41-222 / 33-58	11-22-1 / 32-44-0	119 / 396	63-341 / 77-454	23/20	4/1
NIU	35-11	23/12	14/3	9/7	0/2	44-224 / 22-26	14-24-0 / 17-36-1	158 / 123	68-382 / 58-149	31/11	1/1
Louisiana Tech	28-14	20/17	12/6	5/10	3/1	48-312 / 21-46	8-18-0 / 27-42-1	107 / 292	66-419 / 63-338	58 / 65	0/1
Michigan	7-45	10/26	3/15	7/10	0/1	21-106 / 51-249	14-25-1 / 16-23-0	199 / 187	46-305 / 74-436	42 / 38	1/0
Illinois	20-7	18 / 16	9/1	8/14	1/1	49-158 / 19-21	12-24-1 / 29-47-1	154 / 289	73-312 / 66-310	71/0	3/2
Northwestern	17-9	14 / 12	11/6	2/5	1/1	39-163 / 39-81	8-17-2 / 12-23-1	85 / 176	56-248 / 62-257	56 / 49	2/1
Purdue	31-14	14 / 10	7/2	4/6	3/2	48-155 / 29-96	6-11-0 / 17-33-2	122 / 99	59-277 / 62-195	32 / 93	4/3
Michigan St.	17-20	19/11	10/3	5/8	4/0	41-148 / 31-63	12-28-2 / 15-24-0	129 / 232	69-277 / 55-295	4/16	3/0
Maryland	10-13	18 / 19	13/6	2/12	3/1	40-183 / 26-101	10-21-4 / 27-40-1	86 / 283	61-269 / 66-384	16/46	5/3
Wisconsin	17-24	19/19	11/9	6/9	2/1	40-195 / 40-156	15-23-1 / 18-28-0	169 / 160	63-364 / 68-316	29/110	1/0
Totals	206-206	188 / 185	111 / 60	59 / 110	18 / 15	448-2047 / 336-952	121-232-15 / 234-384-8	1442 / 2433	680-3489 / 720-3385	448 / 521	28 / 13

tuskers

	3rd Down	4th Down	Time of	ТОР	Avg	Avg	Avg	Punting	Penalties	
Opponents	Conversion	Conversion	Possession	Margin	Yds/Rush	Yds/Pass	Yds/Play	Number-Avg	Number-Yards	Sacks
Minnesota	5-11 / 8-17	0-0 / 2-2	29:18 / 30:42	-01:24	4.9 / 2.2	6.0 / 4.5	5.3 / 3.6	3-47.7 / 4-45.0	7-55.0 / 3-25.0	3/3
Colorado	4-13 / 9-18	0-2 / 0-1	29:41 / 30:19	-00:38	5.4 / 1.8	5.4 / 9.0	5.4 / 5.9	4-35.0 / 4-38.3	6-40.0 / 9-80.0	8/2
NIU	8-14 / 4-15	0-0 / 1-1	36:17 / 23:43	12:34	5.1/1.2	6.6/3.4	5.6 / 2.6	6-42.8 / 9-40.9	5-70.0 / 2-10.0	3/1
Louisiana Tech	3-11 / 3-12	2-2/0-1	31:58 / 28:02	03:56	6.5 / 2.2	5.9/7.0	6.3 / 5.4	6-45.3 / 7-42.3	6-55.0 / 14-110.0	0/3
Michigan	3-10 / 8-13	1-3 / 2-3	21:59 / 38:01	-16:02	5.0 / 4.9	8.0/8.1	6.6 / 5.9	3-45.7 / 1-65.0	4-30.0 / 0-0.0	0/4
Illinois	5-15 / 4-15	1-1/1-4	37:07 / 22:53	14:14	3.2 / 1.1	6.4/6.1	4.3 / 4.7	4-33.8 / 5-32.8	10-70.0 / 3-30.0	2/1
Northwestern	4-12 / 3-15	0-0/0-1	29:08 / 30:52	-01:44	4.2 / 2.1	5.0/7.7	4.4/4.1	7-41.0 / 7-42.6	3-30.0 / 8-75.0	8/0
Purdue	6-13 / 5-16	0-1/0-3	33:10 / 26:50	06:20	3.2 / 3.3	11.1 / 3.0	4.7 / 3.1	5-45.6 / 7-47.0	6-49.0 / 9-84.0	1/3
Michigan St.	5-15 / 3-14	1-1/1-1	31:31 / 28:29	03:02	3.6 / 2.0	4.6 / 9.7	4.0 / 5.4	6-35.3 / 7-48.3	0-0.0 / 7-70.0	3/7
Maryland	2-9 / 6-12	2-3 / 0-2	31:01 / 28:59	02:02	4.6 / 3.9	4.1/7.1	4.4 / 5.8	2-44.5 / 3-37.3	1-15.0 / 10-92.0	1/1
Wisconsin	5-12 / 7-15	1-3 / 1-3	31:20 / 28:40	02:40	4.9 / 3.9	7.3/5.7	5.8 / 4.6	5-35.2 / 4-46.3	7-54.0 / 4-45.0	2/2
Totals	50-135 / 60-162	8-16 / 8-22	342:30 / 317:30	25:00	4.6 / 2.8	6.2 / 6.3	5.1 / 4.7	51-40.7 / 58-42.9	55-468.0 / 69-621.0	31 / 27

NEBRASKA RED ZONE CHART

Nebraska Inside Opponent Red-Zone

				Times	Times	Total		Rush	Pass	FGs	F	ailed t	0 S	core in	side	RZ
Date	Opponent		Score	In RZ	Scored	Pts	TDs	TDs	TDs	Made	FGA	Down	Int	Fumb	Half	Game
08/31/2023	at Minnesota	L	10-13	2	1	3	0	0	0	1	1	0	1	0	0	0
09/09/2023	at Colorado	L	14-36	1	1	7	1	0	1	0	0	0	0	0	0	0
09/16/2023	NIU	W	35-11	5	5	35	5	3	2	0	0	0	0	0	0	0
09/23/2023	Louisiana Tech	W	28-14	2	2	14	2	2	0	0	0	0	0	0	0	0
09/30/2023	Michigan	L	7-45	2	0	0	0	0	0	0	1	1	0	0	0	0
10/06/2023	at Illinois	W	20-7	6	3	13	1	1	0	2	3	0	0	2	0	0
10/21/2023	Northwestern	W	17-9	2	1	7	1	1	0	0	0	0	0	0	0	1
10/28/2023	Purdue	W	31-14	2	1	8	1	0	1	0	0	0	0	0	0	1
11/04/2023	at Michigan St.	L	17-20	3	3	17	2	2	0	1	1	0	0	0	0	0
11/11/2023	Maryland	L	10-13	3	2	10	1	1	0	1	1	0	1	0	0	0
11/18/2023	at Wisconsin	L	17-24	1	1	3	0	0	0	1	1	0	0	0	0	0
	Totals 20 of 29) (6	9.0%)	29	20	117	14	10	4	6	8	1	2	2	0	2

Opponents Inside Nebraska Red-Zone

				Times	Times	Total		Rush	Pass	FGs	Fa	ailed t	o se	core in	side	RZ
Date	Opponent		Score	In RZ	Scored	Pts	TDs	TDs	TDs	Made	FGA	Down	Int	Fumb	Half	Game
08/31/2023	Minnesota	L	10-13	2	2	10	1	0	1	1	1	0	0	0	0	0
09/09/2023	Colorado	L	14-36	6	6	29	3	2	1	3	3	0	0	0	0	0
09/16/2023	NIU	W	35-11	2	2	11	1	0	1	1	1	0	0	0	0	0
09/23/2023	Louisiana Tech	W	28-14	2	2	14	2	1	1	0	0	0	0	0	0	0
09/30/2023	Michigan	L	7-45	5	5	31	4	2	2	1	1	0	0	0	0	0
10/06/2023	Illinois	W	20-7	2	0	0	0	0	0	0	0	2	0	0	0	0
10/21/2023	Northwestern	W	17-9	3	3	9	0	0	0	3	3	0	0	0	0	0
10/28/2023	Purdue	W	31-14	1	0	0	0	0	0	0	1	0	0	0	0	0
11/04/2023	Michigan St.	L	17-20	2	2	10	1	0	1	1	1	0	0	0	0	0
11/11/2023	Maryland	L	10-13	5	3	13	1	0	1	2	2	1	0	1	0	0
11/18/2023	Wisconsin	L	17-24	3	3	17	2	2	0	1	1	0	0	0	0	0

NEBRASKA & OPPONENT LONG PLAY

tuskers

LONG SEASON PLAYS (20 OR MORE YARDS)

	[NEBRASKA]			[[OPPONENT]					
	RUSH	PASS	RET	TOT	RUSH	PASS	RET	TOT			
Minnesota	2	1	1	4	0	2	0	2			
Colorado	3	1	1	5	1	5	0	6			
Northern Illinois	1	3	0	4	0	0	0	0			
Louisiana Tech	4	2	2	8	0	4	0	4			
Michigan	1	2	1	4	2	2	1	5			
Illinois	1	3	2	6	0	4	0	4			
Northwestern	2	1	1	4	1	2	1	4			
Purdue	1	2	1	4	0	1	2	3			
Michigan State	1	3	0	0	0	4	0	4			
Maryland	1	2	0	3	2	2	1	5			
Wisconsin	2	2	1	5	0	1	3	4			
TOTALS	19	22	10	51	6	27	8	41			

LONG DRIVE SUPERLATIVES

	NEBRASKA	OPPONENT
Most Yards (Result)	90 vs. Maryland (INT)	87 vs. La Tech (TD)
Most Plays (Result)	15 vs. Purdue (TD)	14 at III. (Downs), vs. MD (Downs)
Most Time (Result)	8:52 vs. Purdue (TD)	7:41 at Minnesota (FG)

NEBRASKA LONG PLAYS (51; 19 RUNS; 22 PASSES; 10 RETURNS)

YDS	OPPONENT	PLAY	RESULT
73	Purdue	Pass (Haarberg-Lloyd)	Touchdown
72	Louisiana Tech	Rush (Haarberg)	Touchdown
74	Michigan	Rush (Fleeks)	Touchdown
68	Purdue	FG Ret (Newsome)	Touchdown
63	Minnesota	KOR (Johnson)	1st-10
58	Wisconsin	Pass (Purdy-Lloyd)	Touchdown
57	Colorado	Rush (Sims)	Touchdown
55	Wisconsin	Rush (Purdy)	Touchdown
56	Michigan	Pass (Haarberg-Washington)	1st-10
44	Colorado	Rush (Johnson)	1st-10
44	Northwestern	Pass (Haarberg-Coleman)	Touchdown
43	Louisiana Tech	Rush (Haarberg)	1st-10
43	Michigan State	Rush (Haarberg)	1st-Goal
39	Illinois	Pass (Haarberg-Washington)	1st-10
<u>3</u> 9	Illinois	IR (Newsome)	1st-10
36	Northwestern	KOR (Hill)	1st-10
34	Minnesota	Pass (Sims-A. Bullock)	Touchdown
34	Louisiana Tech	Rush (Grant)	1st-10
34	Michigan	Pass (Haarberg-Kemp)	1st-10
33	Northern Illinois	Pass (Haarberg-A. Bullock)	1st-10
32	Louisiana Tech	Rush (Haarberg)	1st-10
30	Michigan State	Pass (Haarberg-Coleman)	1st-10
29	Maryland	Rush (Johnson)	1st-10
29	Louisiana Tech	Pass (Haarberg-Fidone)	Touchdown
28	Purdue	Rush (Johnson)	Touchdown
27	Minnesota	Rush (Ervin)	1st-10
27	Michigan State	Pass (Haarberg-Fidone)	1st-10
26	Colorado	Rush (Ervin)	1st Down
26	Wisconsin	Pass (Purdy-Coleman)	1st-10
26	Northern Illinois	Pass (Haarberg-Washington)	1st-10
26	Minnesota	Rush (Simms)	1st-10
25	Louisiana Tech	KOR (Hill)	1st-10
25	Illinois	Rush (Haarberg)	Touchdown
25	Maryland	Pass (Sims-Lloyd)	1st-10
24	Maryland	Pass (Purdy-Kemp)	1st-10
24	Northwestern	Rush (Johnson)	1st-10
23	Colorado	KOR (Johnson)	1st-10
23	Michigan	KOR (Hill)	1st-10
23	Purdue	Pass (Haarberg-Fleeks)	1st-10
23	Wisconsin	KOR (Ives)	1st-10
22	Michigan State	Pass (Haarberg-Bullock)	1st-10
22	Louisiana Tech	Pass (Haarberg-Kemp)	1st-10
22	Louisiana Tech	KOR (A. Bullock)	1st-10
22	Illinois	KOR (Hill)	1st-10
22	Wisconsin	Rush (Purdy)	1st-10
21	Illinois	Pass (Haarberg-Fidone)	1st-10
21	Illinois	Pass (Haarberg-Hahn)	1st-10
21	Colorado	Pass (Sims-Kemp)	1st Down
20	Northern Illinois	Pass (Haarberg-Fidone)	1st-10
20	Northern Illinois	Rush (Haarberg)	Touchdown
20	Northwestern	Rush (Haarberg)	1st-Goal

& D	RIVE INF	ORMATION	
OPPO	ONENT LONG I	PLAYS (41: 6 RUNS; 27 PAS	SES: 8 RETURNS)
YDS	OPPONENT	PLAY	RESULT
66	Northwestern	Pass (Sullivan-Kirtz)	1st-Goal
55	Purdue	FR (Jenkins)	Touchdown
53	Maryland	Pass (Tagovailoa-Felton)	1-10
46	Illinois	Pass (Altmyer-Bryant)	Touchdown
46	Michigan State	Pass (Houser-Franklin)	1st-10
43	Maryland	Pass (Tagovailoa-Jones)	1-10
42	Michigan State	Pass (Brown-Foster)	1st-10
41	Colorado	Pass (Sanders-Weaver)	1st-10
40	Colorado	Pass (Sanders-Hunter)	1st-10
39	Colorado	Pass (Sanders-Weaver)	1st-10
39	Northwestern	Rush (Tyus)	1st-10
35	Louisiana Tech	Pass (Turner-Harris)	1st-10
34	Colorado	Rush (Edwards)	1st-10
32	Northwestern	Pass (Sullivan-Henning)	1st-10
30	Colorado	Pass (Sanders-Dawson)	Touchdown
30	Michigan	PR (Morris)	1st-10
29	Purdue	Pass (Card-Dixon-Veal)	Touchdown
29	Michigan	Pass (McCarthy-Wilson)	Touchdown
28	Louisiana Tech	Pass (Turner-Allen)	1st-10
28	Michigan State	Pass (Houser-Henry)	1st-10
27	Wisconsin	KR (Anthony)	1st-10
26	Wisconsin	Pass (Mordecai-Acker)	Touchdown
25	Purdue	KOR (Tracy)	1st-10
25	Michigan State	Pass (Leavitt-Foster)	Touchdown
25	Wisconsin	PR (Anthony)	1st-10
24	Louisiana Tech	Pass (Turner-Allen)	1st-10
24	Northwestern	KOR (Henning)	1st-10
22	Colorado	Pass (Sanders-Hunter)	1st-10
22	Maryland	Rush (Tagovailoa)	1-10
21	Maryland	IR (Trader)	1-10
21	Maryland	Rush (Hemby)	1-10
21	Michigan	Rush (McCarthy)	Touchdown
21	Illinois	Pass (Altmyer-Williams)	1st-10
20	Michigan	Rush (Mullings)	Touchdown
20	Michigan	Pass (McCarthy-Johnson)	1st-10
20	Minnesota	Pass (Kaliakmanis-Crooms)	1st-10
20	Minnesota	Pass (Kaliakmanis-Crooms)	1st-10
20	Louisiana Tech	Pass (Turner-Allen)	Touchdown
20	Illinois	Pass (Altmyer-Williams)	1st-10
20	Illinois	Pass (Altmyer-Washington)	1st-10
20	Wisconsin	KR (Anthony)	1st-10

GAME-OPENING DRIVES

ORINE OF LINIT				
	[-NEBRASKA]	[]
OPPONENT	PTS.	1ST DWN	YDS	PTS. 1ST DWN YDS
Minnesota	0	2	32	0 2 28
at Colorado	0	2	38	0 3 30
Northern Illinois	7	3	55	0 0 5
Louisiana Tech	0	1	17	0 1 14
Michigan	0	0	1	7 4 75
at Illinois	3	3	86	0 4 74
Northwestern	0	0	0	0 0 -7
Purdue	0	0	-13	0 0 -1
at Michigan State	0	0	6	3 2 71
Maryland	0	3	31	0 3 38
at Wisconsin	7	2	75	0 1 8

SECOND-HALF OPENING DRIVES

	[-NEBRASKA]	[OPPONENT]
OPPONENT	PTS.	1ST DWN	YDS	PTS.	1ST DWN	YDS
Minnesota	7	1	35	0	0	4
at Colorado	7	2	66	0	1	41
Northern Illinois	0	0	-4	0	0	2
Louisiana Tech	7	3	85	0	3	47
Michigan	0	1	53	7	5	78
at Illinois	0	2	32	0	0	18
Northwestern	0	1	10	0	0	6
Purdue	0	0	1	0	0	6
at Michigan State.	0	2	29	3	3	53
Maryland	0	0	4	0	0	6
at Wisconsin	0	0	-3	0	0	3

NEBRASKA & OPPONENT SCORING DRIVES, MISCELLANEOUS STATS

tuskers

SCORING DRIVES

	CODINC	-					
	SCORING	[TIME] [PLAYS]					
GAME	DRIVES	TOT	AVG.	TOT	AVG.	5 OR LESS	1 OR (
at Minnesota	2	8:34	4:17	15	7.50	1	0
at Colorado	2	4:02	2:01	10	5.00	1	0
Northern Illinois	5	18:04	3:36	38	7.60	2	0
Louisiana Tech	4	11:46	2:56	24	6.00	2	0
Michigan	1	0:11	0:11	1	1.00	1	1
at Illinois	4	15:17	3:49	30	7.50	2	1
Northwestern	3	9:25	3:08	0	0.00	0	0
Purdue	5	14:04	2:48	29	5.80	2	2
at Michigan State	e 3	10:23	3:27	26	8.67	1	0
Maryland	2	4:48	2:24	12	6.00	0	0
at Wisconsin	3	10:35	3:31	21	7.00	0	0
TOTALS	34	107:09	3:09	208	6.1	11	4
OPPONENTS	38	118:54	3:07	279	7.34	10	1

PENALTY NUMBERS	NU PENYDS.	OPP. PENYDS
at Minnesota	7-55	3-25
at Colorado	6-40	9-80
No. Illinois	5-70	2-10
Louisiana Tech	6-55	12-100
Michigan	4-30	0-0
at Illinois	10-70	3-30
Northwestern	3-30	8-75
Purdue	6-49	8-84
at Michigan State	0-0	7-70
Maryland	1-15	10-92
at Wisconsin	7-54	4-45
TOTALS (AVG/PENALTY)	55-468 (8.5)	66-611 (9.3)
AVG/GAME	5.0-42.5	6.0-55.5

NEBRASKA SCORING DRIVES

[----DRIVE----]

OPPONENT	PLAYS	YDS	TIME	SCORE	QTR./TIME	PLAY
Minnesota	2	35	0:57	7-3	3rd/14:03	Bullock 34-yd pass from Sims
Minnesota	13	80	7:37	10-3	4th/12:42	Alvano 27-yd FG
Colorado	4	66	2:10	7-13	3rd/9:50	Sims 57-yd rush
Colorado	6	57	1:51	14-36	4th/0:00	Fidone 4-yd pass from Haarberg
Northern Illinois	6	55	3:17	7-0	1st/9:39	Kemp 10-yd pass from Haarberg
Northern Illinois	4	36	2:13	14-3	2nd/3:15	Fidone 16-yd pass from Haarberg
Northern Illinois	14	76	7:10	21-3	3rd/1:00	Ervin 3-yd rush
Northern Illinois	9	65	5:33	28-3	8th/8:19	Haarberg 20-yd rush
Northern Illinois	5	35	3:07	35-3	4th/3:23	Grant 11-yd rush
Louisiana Tech	9	79	4:23	7-0	2nd/11:31	Kemp 9-yd rush
Louisiana Tech	9	85	4:56	14-7	3rd/9:57	Grant 2-yd rush
Louisiana Tech	3	46	0:52	21-7	4th/14:52	Fidone 29-yd pass from Haarberg
Louisiana Tech	3	82	1:35	28-7	4th/11:13	Haarberg 72-yd rush
Michigan	1	74	0:11	7-45	4th/4:17	Fleeks 74-yd rush
Illinois	11	86	6:47	3-0	1st/1:59	Alvano 31-yd FG
Illinois	14	79	6:38	10-0	2nd/6:47	Grant 1-yd rush
Illinois	1	25	0:06	17-0	2nd/6:37	Haarberg 25-yd rush
Illinois	4	8	1:44	20-7	3rd/8:16	Alvano 32-yd FG
Northwestern	9	35	4:00	3-3	1st/3:11	Alvano 45-yd FG
Northwestern	10	77	5:18	10-6	2nd/0:23	Haarberg 3-yd rush
Northwestern	1	44	0:07	17-6	4th/14:03	Coleman 44-yd pass from Haarberg
Purdue	15	87	8:52	7-0	2nd/10:43	Fidone 1-yd pass from Haarberg
Purdue	1	73	0:11	14-0	2nd/8:54	Lloyd 73-yd pass from Haarberg
Purdue	0	0	0:00	21-0	3rd/12:02	Newsome 68-yd blocked FG return
Purdue	6	14	2:32	24-0	4th/12:23	Alvano 55-yd FG
Purdue	4	48	2:09	31-14	4th/2:29	Johnson 28-yd rush
Michigan State	10	59	4:31	7-3	2nd/12:40	Haarberg 5-yd rush
Michigan State	12	74	4:56	10-10	2nd/0:06	Alvano 24-yd FG
Michigan State	4	65	0:56	17-20	4th/3:35	Johnson 4-yd rush
Maryland	6	27	2:23	7-7	3rd/11:35	Bonner 2-yd rush
Maryland	6	11	2:25	10-7	3rd/8:26	Alvano 38-yd FG
Wisconsin	6	75	3:27	7-0	1st/11:33	Purdy 55-yd rush
Wisconsin	6	76	3:35	14-0	1st/6:00	Lloyd 58-yd pass from Purdy
Wisconsin	9	68	0:04	17-17	4th/0:00	Alvano 30-yd FG

NEBRASKA POINTS OFF TURNOVERS

NEDICASICA I C					
GAME	TOs GAINED	TD	FG-FGA	PTS.	(NU FUM./LOST, INT)
at Minnesota	1 (0/0 F/L, 1 INT)	0	1-1	3	4 (2/1 F/L, 3 INT)
Colorado	1 (1/1 F/L, 0 INT)	1	0-0	7	4 (4/3 F/L, 1 INT)
Northern Illinois	1 (1/0 F/L, 1 INT)	1	0-0	7	1 (1/1 F/L, 0 INT)
Louisiana Tech	1 (3/0 F/L, 1 INT)	0	0-0	0	0 (3/0 F/L, 0 INT)
Michigan	0 (1/0 F/L, 0 INT)	0	0-0	0	1 (3/0 F/L, 1 INT)
Illinois	2 (2/1, F/L, 1 INT)	0	1-1	3	3 (3/2 F/L, 1 INT)
Northwestern	1 (2/0 F/L, 1 INT)	0	0-0	0	2 (3/0 F/L, 2 INT)
Purdue	3 (2/1 F/L, 2 INT	1	0-0	7	4 (5/4 F/L, 0 INT)
at Michigan State	e 0 (0/0 F/L, 0 INT)	0	0-0	0	3 (2/1 F/L, 2 INT)
Maryland	3 (2/2 F/L, 1 INT)	7	1-1	10	5 (1/1 F/L, 4 INT)
at Wisconsin	0 (0/0 F/L, 0 INT)	0	0-0	0	1 (1/0 F/L, 1 INT)
TOTAL	13 (14/5 F/L, 8 INT)	4	3-3	37	28 (28/13 F/L, 15 INT)
OPPONENTS	28 (28/13 F/L, 15 INT)	6	6-10	60	13 (14/5 F/L, 8 INT)

STARTING FIFLD POSITION*

STARTING FIE	LD POSITION"		
GAME	NU AVG. START	OPP. AVG. START	NU DIFF.
	(yards/drives/in 20/past 50)	(yards/drives/in 20/past 50)	
at Minnesota	29.8 (268/9/3/1)	25.1 (251/10/5/0)	4.7
at Colorado	24.5 (319/13/2/0)	43 (559/13/0/3)	-18.5
Northern Illinois	29.5 (383/13/4/2)	29.8 (387/13/2/1)	-0.3
Louisiana Tech	26.8 (321/12/4/1/0)	20.6 (227/11/6/0)	6.2
Michigan	24.4 (244/10/1/0)	37.6 (338/9/1/2)	-13.2
at Illinois	42.1 (590/14/2/5)	22.5 (270/12/4/0)	19.6
Northwestern	28.6 (372/13/4/2)	31.4 (408/13/4/3)	-2.8
Purdue	33.1 (463/13/3/3)	34.9 (489/14/3/3)	-1.8
at Michigan St.	22.9 (298/13/3/0)	30.5 (396/13/3/2)	-7.6
Maryland	26.9 (269/10/5/2)	35.8 (394/11/1/3)	-8.9
at Wisconsin	25.9 (259/10/1/0)	31.3 (282/11/1/1)	-5.4
TOTAL	29.1 (3786/130/32/16)	30.8 (4001/130/30/18)	-1.7
*does not include (drives with time of 0.00 (i.e. de	fensive and special teams tou	chdowns and

*does not include drives with time of 0:00 (i.e. defensive and special teams touchdowns, end of half turnovers, overtime, etc.)

OPPONENT SCORING DRIVES

[----DRIVE----]

	1 210					
OPPONENT	PLAYS	YDS	TIME	SCORE		
Minnesota	13	67	7:41	3-0	2nd/12:31	Kesich 34-yd FG
Minnesota	10	53	2:21	10-10	4th/2:32	Jackson 13-yd pass from Kaliakmanis
Minnesota	6	22	0:58	13-10	4th/0:00	Kesich 47-yd FG
Colorado	4	6	1:12	3-0	2nd/4:20	Feely 31-yd FG
Colorado	1	30	0:08	10-0	2nd/2:35	Dawson 30-yd pass from Sanders
Colorado	6	50	0:49	13-0	2nd/0:00	Feely 32-yd FG
Colorado	10	75	3:01	20-7	3rd/6:49	Weaver 12-yd pass from Sanders
Colorado	8	55	3:45	23-7	3rd/1:20	Feely 30-yd FG
Colorado	9	65	4:09	29-7	4th/10:45	Dawson 8-yd rush
Colorado	6	55	3:03	36-7	4th/4:54	Sanders 6-yd rush
Northern Illinois		-8	2:13	3-7	1st/3:08	Seibert 30-yd FG
Northern Illinois		75	0:04	11-35	4th/0:04	Carter 4-yd pass from Hampton
Louisiana Tech	10	87	5:11	7-7	2nd/6:07	Fields 14-yd rush
Louisiana Tech	6	51	3:22	14-28	4th/5:17	Allen 20-yd pass from Turner
Michigan	11	75	5:40	7-0	1st/9:20	Wilson 29-yd pass from McCarthy
Michigan	3	29	1:24	14-0	1st/7:15	Mullins 29-yd rush
Michigan	9	88	5:02	21-0	2nd/11:22	McCarthy 21-yd rush
Michigan	8	55	3:36	28-0	2nd/0:23	Wilson 16-yd pass from McCarthy
Michigan	11	78	5:50	35-0	3rd/5:58	Corum 1-yd rush
Michigan	13	63	6:21	38-0	4th/14:17	Turner 30-yd FG
Michigan	10	50	5:48	45-0	4th/4:37	O'Leary 8-yd pass from Denegal
Illinois	5	76	1:45	7-17	2nd/1:31	Bryant 46-yd pass from Altmyer
Northwestern	5	-14	2:21	3-0	1st/7:17	Olsen 45-yd FG
Northwestern	10	73	5:32	6-3	2nd/5:48	Olsen 37-yd FG
Northwestern	6	68	2:48	9-17	4th/11:09	Olsen 25-yd FG
Purdue	3	24	0:46	6-24	4th/9:09	Dixon-Veal 29-yd pass from Card
Purdue	0	0	0:00	12-24	4th/6:24	Jenkins 55-yd fumble return
Michigan State	8	71	3:04	3-0	1st/11:51	Kim 35-yd FG
Michigan State	6	75	3:26	10-7	2nd/9:14	Fltzpatrick 11-yd pass from Houser
Michigan State	12	53	6:24	13-0	3rd/5:11	Kim 50-yd FG
Michigan State	4	38	1:15	20-10	4th/12:13	Foster 26-yd pass from Leavitt
Maryland	2	69	0:33	7-0	2nd/2:31	Felton 16-yd pass from Tagovailoa
Maryland	4	3	2:12	10-10	4th/12:42	Howes 35-yd FG
Maryland	12	75	3:37	13-10	4th/0:00	Howes 24-yd FG
Wisconsin	9	66	3:47	7-14	2nd/6:37	Acker 26-yd pass from Mordecai
Wisconsin	6	35	2:00	10-14	2nd/1:54	Vakos 25-yd FG
Wisconsin	10	79	4:31	17-14	3rd/7:47	Allen 2-yd rush
Wisconsin	8	25	OT	24-17	OT	Allen 3-yd rush

INDIVIDUAL CAREER/SEASON SUPERLATIVES

SEASON AND CAREER, MOST PASSING YARDS

SEASON AND CAREER	R, MOST PASSING YARDS		SEASON AND CAREER, LONGEST PASS		
PLAYER	2023	CAREER	2023	CAREER	
Heinrich Haarberg	199 vs. Michigan	same	72* vs. Purdue (Lloyd)	same	
Chubba Purdy	169 at Wisconsin	181^ vs. NC State, '20	58 at Wisconsin (Lloyd)	69^ vs. NC State, '20	
Jeff Sims	114 at Minnesota	359 vs. Pittsburgh, '21	34* at Minnesota (A. Bullock)	77 # Georgia Tech, '21	
*-Indicates touchdown pass;	#-Georgia Tech; ^ - at Florida State			-	

Husber

SEASON AND CAREER. MOST RECEIVING YARDS

SEASON AND CAREER	, MOST RECEIVING YA	RDS	SEASON AND CAREE	R, LONGEST CATCH
PLAYER	2023	CAREER	2023	CAREER
Alex Bullock	56 at Minnesota	same	34 * at Minnesota (Sims)	same
Nate Boerkircher	33 at Colorado	same	17 at Colorado (Sims)	19 vs. North Dakota, '22 (Thompson)
Janiran Bonner	5 vs. Illinois	same	5 at Illinois (Haarberg)	same
Malachi Coleman	44 vs. Northwestern	same	44* vs. Northwestern (Haarberg) same
Jaidyn Doss	16 vs. Purdue	same	16 vs. Purdue (Haarberg)	same
Isaiah Garcia-Castaneda	7 at Minnesota	120 at Northwestern, '22	6 at Minnesota (Sims)	75-& at New Mexico, 21
Gabe Ervin Jr.	20 vs. Northern Illinois	same	12 vs. Northern Illinois (Haarberg	g) same
Thomas Fidone III	43 at Michigan State	same	29 * vs. La Tech (Haarberg)	same
Josh Fleeks	24 vs. Purdue	126# at Oklahoma State, '19	23 vs. Purdue (Haarberg)	64 # at Oklahoma State, '19
Anthony Grant	9 vs. Northern Illinois	34 at Rutgers '22	9 vs. Northern Illinois (Haarberg)	16 vs. Illinois, '22 (Thompson)
Heinrich Haarberg	10 at Minnesota	same	6 at Minnesota (Sims)	same
Ty Hahn	21 vs. Illinois	same	21 at Illinois (Haarberg)	same
Billy Kemp IV	62 vs. Louisiana Tech	106 ! at North Carolina, '21	34 vs. Michigan (Haarberg)	same
Rahmir Johnson	6 at Minnesota	105 Michigan, '21	6 at Minnesota (Sims)	43 Michigan, '21 (Martinez)
Emmett Johnson	20 vs. Michigan	same	13 vs. Michigan Haarberg)	same
Jaylen Lloyd	73 vs. Purdue	same	73* vs. Purdue (Haarberg)	same
Marcus Washington	56 vs. Michigan	123 vs. Ga. Southern, '22	56 vs. Michigan (Haarberg)	58-@ vs. Oklahoma State 2021
*-Indicates touchdown scored	&-at New Mexico State; @-Te	xas; !-at Virginia; #-at Baylor		

SEASON AND CAREER, MOST RUSHING YARDS

	SEASON AND CAREER, MOST RUSHING YARDS				
2023	CAREER	2023	CAREER		
10 vs. Louisiana Tech	same	10 vs. Louisiana Tech	same		
5 vs. Michigan	same	3 vs. Michigan	same		
74 at Colorado	same	27 at Minnesota	same		
135 vs. Louisiana Tech	189 vs. North Dakota '22	34 vs. Louisiana Tech	46** at NW; vs. No. Dakota, '22		
74 vs. Michigan	74 vs. Michigan	74 * vs. Michigan	same		
	6 vs. Kentucky, '21		6 & vs. Kentucky, '21		
157 vs. Louisiana Tech	same	72 * vs. Louisiana Tech	same		
-5 vs. Northern Illinois	same	-5 vs. Northern Illinois	same		
9* vs. Louisiana Tech	23 @ vs. Wake Forest, '20	9 * vs. Louisiana Tech	9 3x, last vs. Louisiana Tech		
84 vs. Maryland	same	30 vs. Maryland	same		
66 at Colorado	83 at Minnesota, '2	44 at Colorado	same		
-2 at Colorado	same	-1 at Colorado	same		
6 vs. Purdue	same	6 vs. Purdue	same		
9 at Minnesota	same	9 at Minnesota	same		
18 vs. Northern Illinois	same	18 vs. Northern Illinois	same		
105 at Wisconsin	same	55 at Wisconsin	same		
91 at Minnesota	128 # North Carolina, '21	*57 at Colorado	same		
	10 vs. Louisiana Tech 5 vs. Michigan 74 at Colorado 135 vs. Louisiana Tech 74 vs. Michigan 157 vs. Louisiana Tech -5 vs. Northern Illinois 9* vs. Louisiana Tech 84 vs. Maryland 66 at Colorado -2 at Colorado 6 vs. Purdue 9 at Minnesota 18 vs. Northern Illinois 105 at Wisconsin 91 at Minnesota	10 vs. Louisiana Tech same 5 vs. Michigan same 74 at Colorado same 135 vs. Louisiana Tech 189 vs. North Dakota '22 74 vs. Michigan 74 vs. Michigan 6 vs. Kentucky, '21 157 vs. Louisiana Tech same -5 vs. Northem Illinois same 9* vs. Louisiana Tech 23 @ vs. Wake Forest, '20 84 vs. Maryland same 66 at Colorado 83 at Minnesota, '2 -2 at Colorado same 9 vs. Northern Illinois same 9 at Minnesota same 18 vs. Northern Illinois same 9 at Misconsin same 105 at Wisconsin same 91 at Minnesota 128 # North Carolina, '21	10 vs. Louisiana Tech same 10 vs. Louisiana Tech 5 vs. Michigan same 3 vs. Michigan 74 at Colorado same 27 at Minnesota 135 vs. Louisiana Tech 189 vs. North Dakota '22 34 vs. Louisiana Tech 74 vs. Michigan 74 vs. Michigan 74 vs. Michigan 74 vs. Michigan 74 vs. Michigan 74 * vs. Michigan 6 vs. Kentucky, '21		

SEASON AND CAREER, MOST TACKLES, TFLS AND SACKS

PLAYER	TACKLES (2023)	CAREER	TFL (2023)	CAREER	SACKS (2023)	CAREER
Dwight Bootle	2 vs. No. Illinois	same		none		none
Chief Borders	3 vs. Michigan	same		none		none
Derek Branch	1 vs. No. Illinois	same		none		none
Kody Bretz	2 vs. Michigan	same		none		none
Omar Brown	8 vs. Louisiana Tech	11 \$, at Iowa State, '19	1.5 vs. Purdue	same		none
Ru'Quan Buckley	1 vs. La. Tech, Mich.	1 vs. Ford., '21; vs. La. Tech		none		none
Marques Buford Jr.	10 at Wisconsin	same	1.5 at Wisconsin	same	1.0 vs. Maryland	none
John Bullock	8 vs. Louisiana Tech	same	1.0 at Illinois	none	1.0 at Illinois	none
Jimari Butler	6 vs. Northwestern	same	1.5 vs. NW; Maryland	same	1.0 4x last vs. NW	same
Isaac Gifford	10 vs. Purdue	11 vs. Ga. Southern, '22	2.0 vs. Purdue	2.0 vs. Indiana, '22; Purdue '23	0.5 vs. Northwestern	1.0 vs. Illinois, 2022
Blaise Gunnerson	4 at Minnesota; La Tech	same	1.0 at Minnesota	same	1.0 at Minnesota	same
Mikai Gbayor	6 at Colorado	same	1.0 at Colo.; at Illinois	same		none
Malcolm Hartzog	6 at Colorado	same	1.0 at Minnesota	1.0 vs. Wis, '22; at Minn., '23		none
Austin Hausmann	1 vs. NW; at Wis.	same		none		none
Nick Henrich	9 vs. Michigan	15 vs. Michigan, '21	2.0 at Colorado	same	2.0 at Colorado	same
Tommi Hill	6 vs. Maryland	8 vs. Ga. Southern, '22		none		none
Nash Hutmacher	7 vs. Northwestern	same	2.5 vs. No. Illinois; NW	same	2.5 vs. Northwestern	same
Elijah Jeudy	2 vs. La Tech; NW	same	1.0 vs. Northwestern			
Sua Lefotu	2 vs. Michigan	none		none		none
Cameron Lenhardt	4 at Michigan State	same	2.0 at Colorado	same	2.0 at Colorado	same
Tamon Lynum	3 vs. Michigan	same	1.0 at Colorado	same	1.0 at Colorado	same
Ethan Nation	3 vs. Northwestern			none		none
Quinton Newsome	6 at Minnesota	10 vs. Ohio State, '21	1.0 vs. Louisiana Tech			1 vs. Fordham, '21' III. '22
Luke Reimer	7 at Michigan State	19 vs. Purdue, '21	1.5 at Colorado	1.5 4x, last at Colorado, '23	1.5 at Colorado	same
Ty Robinson	7 vs. Maryland	same	1.5 vs. Maryland.	same	0.5 vs. No. Illinois	1 3x, last vs. Minnesota, '22
A.J. Rollins	4 vs. No. Illinois; Mich.	same		none		none
DeShon Singleton	7 at Minnesota; La Tech	same	1.5 vs. Louisiana Tech	same		none
Phalen Sanford	6 at Illinois; vs. Purdue	same	0.5 vs. Purdue	none		none
MJ Sherman	3 at Minnesota; at Illinois	same	1.0 vs. No. Illinois	same	1.0 vs. No. Illinois	same
Garrett Snodgrass	1 4x, last at Wisconsin	4 vs. Illinois, '20		none		none
Grant Tagge	1 vs. Purdue	1 at Illinois; at Wis., '21; Pur, '23		none		none
Riley Van Poppel	1 4x, last vs, Maryland	same	0.5 at Cololroado	same	0.5 at Colorado	same
Princewell Umanmeilen	7 vs. Northwestern	same	2.0 vs. Northwestern	none	1.0 Northwestern	none
Kai Wallen	1 at Colorado	same		none		none
James Williams	2 at Michigan State	same	1.0 vs. NW; at MSU	same	1.0 vs. NW; MSU	none
Javin Wright	8 vs. Maryland	same	0.5 at Michigan State	none		none

\$-at Northern Iowa; %-Arizona State; #-Georgia

NEBRASKA STATISTICAL HIGHS AND LOWS

INEDRASKA STATI	ISTICAL HIGHS AND LOWS	
NEBRASKA TOTALS	HIGHS	LOWS
Points Scored	35 vs. Northern Illinois	7 vs. Michigan
First Downs	23 vs. Northern Illinois	10 vs. Michigan
Rushing Attempts	49 at Illinois	21 vs. Michigan
Rushing Yards	312 vs. Louisiana Tech	106 vs. Michigan
Passes Attempted	28 at Michigan State	11 vs. Purdue
Passes Completed	15 at Wisconsin	6 vs. Purdue
Had Intercepted	4 vs. Maryland	0 vs. Northern Illinois; vs. Louisiana Tech; Purdue
Passing Yards	199 vs. Michigan	85 Northwestern
Total Plays	73 at Illinois	46 vs. Michigan
Total Yards	419 vs. Louisiana Tech	248 Northwestern
Possession Time	37:07 at Illinois	21:59 vs. Michigan
Fumbles	5 vs. Purdue	1 vs. Northern Illinois; at Wisconsin
Fumbles Lost	4 vs. Purdue	0 vs. Louisiana Tech; vs. Michigan; Northwestern; at Wisconsin
Turnovers	5 vs. Maryland	0 vs. Louisiana Tech
Turnover Margin	+1 vs. Louisiana Tech	-3 at Minnesota, at Colorado; at Michigan State
Penalties	10 at Illinois	0 at Michigan State
Yards Penalized	70 vs. Northern Illinois at Illinois	0 at Michigan State
Sacks By-Yards Lost	8.0-65 at Colorado; 8-51 Northwestern	0-0 vs. Louisiana Tech; vs. Michigan
Team Tackles for Loss-Yards	13-62 vs. Northwestern	1.0-3 vs. Michigan

Huskers

NEBRASKA INDIVIDUAL OFFENSIVE HIGHS

Most Rushing Attempts	22; Anthony Grant vs. Louisiana Tech
Most Net Rushing Yards	157; Heinrich Haarberg vs. Louisiana Tech
Most Rushing TDs	1; 14 times
Longest TD Run	74; Josh Fleeks vs. Michigan
Longest Run, No TD	44; Rahmir Johnson at Colorado
Most Pass Attempts	28; Heinrich Haarberg at Michigan State
Most Completed Passes	15; Chubba Purdy at Wisconsin
Most Passing Yards	199; Heinrich Haarberg vs. Michigan
Most Passing TDs	2; Heinrich Haarberg vs. Northern Illinois; vs. Purdue
Longest TD Pass	73; Heinrich Haarberg to Jaylen Lloyd vs. Purdue
Longest Pass, No TD	56; Heinrich Haarberg to Marcus Washington vs. Michigan
Most Pass Receptions	8; Billy Kemp at Wisconsin
Most Receiving Yards	73; Jaylen Lloyd vs. Purdue
Most TD Receptions	1; Several players
Most Total Offense Attempts	45; Heinrich Haarberg vs. Northern Illinois (21 rush, 24 pass)
Most Total Offense Yards	274; Chubba Purdy at Wisconsin (105 rush, 169 passing)
Most All-Purpose Attempts	23; Anthony Grant vs. Louisiana Tech
Most All-Purpose Yards	157; Heinrich Haarberg vs. Louisiana Tech
Most Touchdowns Scored	1; Several times

NEBRASKA INDIVIDUAL SPECIAL TEAMS HIGHS

Most Field Goals Attempted	3; Tristan Alvano at Illinois
Most Field Goals Made	2; Tristan Alvano at Illinois
Longest Field Goal Made	55; Tristan Alvano vs. Purdue
Longest Field Goal Attempted	47; Tristan Alvano vs. Purdue
Longest Punt Return, TD	None
Longest Punt Return, No TD	8; Billy Kemp vs. Louisiana Tech
Most Punt Return Yardage	8; Billy Kemp at Minnesota; vs. Louisiana Tech
Longest Kickoff Return, TD	None
Longest Kickoff Return, No TD	63; Rahmir Johnson at Minnesota
Longest Blocked Punt, TD	None
Longest Blocked Field Goal Return	68; Quinton Newsome vs. Purdue
Most Kickoff Return Yardage	63; Rahmir Johnson at Minnesota
Most Punts	7; Brian Buschini vs. Northwestern (41.0 avg)
Highest Punting Average	47.7; Brian Buschini at Minnesota (3 punts)
Longest Punt	60; Brian Buschini at Minnesota
Most Blocked Field Goals	1; Elijah Jeudy vs. Purdue
Most Blocked Punts	1; Blaise Gunnerson at Illinois
Most Blocked PAT	None

NEBRASKA INDIVIDUAL DEFENSIVE HIGHS

Most Total Tackles	10; Isaac Gifford vs. Purdue; Marques Buford at Wisconsin
Most Solo Tackles	9; Marques Buford at Wisconsin
Most Tackles for Loss	2.5; Nash Hutmacher vs. Northern Illinois; vs. Northwestern
Most Yards Lost	16; Nash Hutmacher (2.5 TFL) vs. Northwestern
Most Quarterback Sacks	2.5; Nash Hutmacher vs. Northwestern
Most Yards Lost	16; Nash Hutmacher vs. Northwestern
Most Pass Breakups	3; Isaac Gifford at Illinois
Most Interceptions	2; Tommi Hill vs. Purdue
Longest Interception TD Return	None
Longest Interception Return, No TD	39; Quinton Newsome at Illinois
Longest Fumble TD Return	None
Longest Fumble Return, No TD	10; Tommi Hill at Illinois

OPPONENT STATISTICAL HIGHS AND LOWS

STICAL HIGHS AND LOWS	
HIGHS	LOWS
45 vs. Michigan	7 at Illinois
26 vs. Michigan	10 vs. Purdue
51 vs. Michigan	19 at Illinois
249 vs. Michigan	21 at Illinois
47 at Illinois	23 vs. Michigan; vs. Northwestern
32 at Colorado	12; vs. Northwestern
2 vs. Purdue	0 at Colorado; vs. Michigan; at Michigan State; at Wisconsin
396 at Colorado	123 vs. Northern Illinois
77 at Colorado	58 vs. Northern Illinois
454 at Colorado	149 vs. Northern Illinois
38:01 vs. Michigan	22:53 at Illinois
3 vs. Louisiana Tech	0 at Minnesota; at Michigan State; at Wisconsin
2 vs. Maryland	0 Seven times
3 vs. Purdue; vs. Maryland	0 vs. Michigan; at Michigan State; at Wisconsin
+3 at Minnesota; at Colorado; at Michigan State	-1 vs. Louisiana Tech
12 vs. Louisiana Tech	0 vs. Michigan
100 vs. Louisiana Tech	0 vs. Michigan
7.0-41 at Michigan State	0-0 vs. Northwestern
12.0-52 at Michigan State	2.0-4 vs. Northwestern
	HIGHS45 vs. Michigan26 vs. Michigan51 vs. Michigan249 vs. Michigan47 at Illinois32 at Colorado2 vs. Purdue396 at Colorado77 at Colorado454 at Colorado38:01 vs. Michigan3 vs. Louisiana Tech2 vs. Purdue; vs. Maryland+3 at Minnesota; at Colorado; at Michigan State12 vs. Louisiana Tech100 vs. Louisiana Tech7.0-41 at Michigan State

Huskers

OPPONENT INDIVIDUAL HIGHS

Most Yards Rushing	74; Blake Corum (Michigan); Roman Hemby (Maryland)
Most Rushing Attempts	22; Braelon Allen (Wisconsin)
Most Yards Passing	393; Shedeur Sanders (Colorado)
Most Passing Attempts	47; Luke Altmyer (Illinois)
Most Pass Completions	31; Shedeur Sanders (Colorado)
Most Pass Receptions	10; Xavier Weaver (Colorado); Smoke Harris (Louisiana Tech)
Most Yards Receiving	170; Xavier Weaver (Colorado)

OPPONENT INDIVIDUAL LONGEST PLAYS

Rush	39; Anthony Tyrus III (Northwestern)	
Pass	66; Brendan Sullivan to Bryce Kirtz (Northwestern)	
Field Goal	50; Jonathan Kim (Michigan State)	
Punt Return	30; Tyler Morris (Michigan)	
Kickoff Return	27; Vinny Anthony (Wisconsin)	
Fumble Return	55; Kydran Jenkins (Purdue)	
Interception Return	21; Dante Trader Jr. (Purdue)	
Punt	65; Tommy Doman (Michigan); Jack Ansell (Purdue)	

*-Indicates touchdown scored

MINNESOTA 13, NEBRASKA 10

SCORE BY QUARTERS	1	2	3	4	FINAL
Nebraska	0	0	7	3	10
Minnesota	0	3	0	10	13

SCOR		MMARY	
QTR	TEAM	TIME	SCORE
2nd	MINN	12:31	Kesich 34 yd FG
3rd	NEB	14:03	A. Bullock 34 yd pass from Sims (Alvano kick)
4th	MINN	02:32	Jackson 13 yd pass from Kaliakmanis (Kesich kick)
4th	MINN	00:00	Kesich 47 yd FG

Minneapolis (Aug. 31) Nebraska's defense provided an outstanding effort, but a 47-yard walk-off field goal by Minnesota's Dragan Kesich lifted the Golden Gophers to a 13-10 victory over the Huskers.

Minnesota capitalized on a pair of Nebraska turnovers in the final five minutes after the Huskers built a 10-3 lead and had the ball near midfield late in the fourth quarter.

Nebraska finished the night with 181 rushing yards and 114 passing yards, while holding the Gophers to just 55 on the ground and 196 through the air. A 4-1 turnover edge by the Gophers was enough to doom the Big Red.

Quarterback Jeff Sims finished the night 11-of-19 through the air for 114 yards, while adding a team-best 91 rushing yards on 19 carries. Alex Bullock led the Husker receivers with three receptions for 56 yards and a touchdown.

DeShon Singleton and Omar Brown led a gritty Blackshirt defensive effort with seven tackles apiece, while Brown added an interception. Nash Hutmacher, Blaise Gunnerson and Luke Reimer all contributed sacks for the Husker defense that allowed just 251 yards.

The decisive turnover came with less than one minute left and Nebraska moving the ball in hopes of a walk-off score of its own. A Sims pass over the middle intended for Nate Boerkircher was intercepted by Minnesota's Tyler Nuben - his second of the game - at the Gopher 35 with 58 seconds remaining. Minnesota then moved the ball quickly to the Nebraska 35, hoping to push the ball a few yards closer for the strong leg of Kesich. But the Gophers were flagged for a false start to set up 3rd-and-13 at the NU 40 with 17 seconds left. The Gophers overcame the mistake with an 11-yard run by Sean Tyler to set up Kesich's 47-yard field goal as time expired.

The whole exchange may have been impossible had the Big Red not suffered a lost fumble from Anthony Grant with 4:53 left that was forced by Justin Walley and recovered by Aidan Gousby at the Minnesota 47. Just over two minutes later, UM quarterback Athan Kaliakmanos kept Minnesota's hopes alive by connecting with Daniel Jackson on a 13-yard touchdown on 4th-and-10 with 2:32 remaining in the game. Kaliakmanis finished the night 24-of-44 passing for 196 yards with one touchdown and one interception while being sacked three times. Jackson led the Gopher receivers with nine receptions for 68 yards.

In a low-scoring Big Ten slugfest, Nebraska scored its first touchdown of the season on back-to-back huge plays to open the second half. Rahmir Johnson opened the second half with a 63-yard kickoff return. On the first play from scrimmage, Sims pitched the ball to the right to Grant, who threw a lateral back to Sims in the left flat that bounded to the turf. Sims gave chase, gathered the ball and threw deep for a 34-yard touchdown to Alex Bullock , who was standing alone in the end zone.

Nebraska's defense continued to play lights out for the rest of the quarter, including a crucial interception by cornerback Omar Brown late in the period after the Golden Gophers threatened the Husker red zone.

The Big Red moved the ball effectively late in the period and took the 7-3 edge to fourth quarter after penetrating the Minnesota red zone. The Huskers pushed inside the Gopher 5 but could not punch it in the end zone. Alvano came on to boot the first field goal of his career, connecting from 27 yards with 12:42 left to extend NU's edge to 10-3.

TEAM STATISTICS	NEB	MINN
FIRST DOWNS	18	20
RUSHES-YARDS (NET)	37-181	25-55
PASSING YDS (NET)	114	196
Passes Att-Comp-Int	19-11-3	44-24-1
TOTAL OFFENSE PLAYS-YARDS	56-295	69-251
Fumble Returns-Yards	0-0	0-0
Punt Returns-Yards	2-8	1-10
Kickoff Returns-Yards	2-78	3-49
Interception Returns-Yards	1-0	3-14
Punts (Number-Avg)	3-47.7	4-45.0
Fumbles-Lost	2-1	0-0
Penalties-Yards	7-55	3-25
Possession Time	29:18	30:42
Third-Down Conversions	5-11	8-17
Fourth-Down Conversions	0-0	2-2
Red-Zone Scores-Chances	1-2	2-2
Sacks By: Number-Yards	3-12	3-26

RUSHING: MINN-Tyler, Sean 10-41; Williams, Bryce 6-14; Kaliakmanis, Athan 6-5 Taylor, Darius 1-3; TEAM 1--3; Jackson, Daniel 1--5. NEB-Sims, Jeff 19-91; Ervin Jr., Gabe 7-55; Grant, Anthony 9-27; Lloyd Jaylen 1-9; Johnson, Rahmir 1--1

PASSING: MINN-Kaliakmanis, Athan 24-44-1-196-1. NEB-Sims, Jeff 11-19-3-114-1

RECEIVING: MINN- Jackson, Daniel 9-68; Crooms, Corey 7-63; Spann-Ford, Brevyn 5-45; Williams, Bryce 2-11; Spencer, Elijah 1-9. **NEB**-Bullock, Alex 3-56; Washington, Marcus 3-31; Johnson, Rahmir 2-6; Haarberg, Heinrich 1-10 Garcia-Castaneda, Isaiah 1-7; Boerkircher, Nate 1-4

INTERCEPTIONS: MINN-Nubin, Tyler 2-14; Jones, Tre'von 1-0. NEB-Brown, Omar 1-0

FUMBLES: MINN-None; NEB-Team 1-0; Anthony Grant 1-1;

TACKLES: MINN-Jones, Tre'Von 8-1. NEB-Brown, Omar 5-2; Singleton, DeShon 2-5

NO. 22 COLORADO 36, NEBRASKA 14 SCORE BY QUARTERS FINAL 1 2 3 4 Nebraska 0 0 7 14 0 13 10 13 36 No. 22 Colorado

SCORING SUMMARY

QTR	TEAM	TIME	SCORE
2	COL	04:20	Feely 31 yd FG
2	COL	02:35	Dawson 30 yd pass from Sanders (Feely kick)
2	COL	00:00	Feely 32 yd FG
3	NEB	09:50	Sims 57 yd rush (Alvano kick)
3	COL	06:49	Weaver 12 yd pass by Sanders (Feely kick)
3	COL	01:20	Feely 30 yd FG
4	COL	10:45	Dawson 8 yd rush (Pass Failed)
4	COL	04:54	Sanders 6 yd rush (Feely kick)
4	NEB	00:00	Fidone II 4 yd from Haarberg (Alvano Kick)

Boulder, Colo. (Sept. 9) - Nebraska got a third-quarter touchdown by Jeff Sims to pull within 13-7, but the Huskers were unable to get any closer as No. 22 Colorado pulled away for a 36-14 victory.

Sims capped a 66-yard drive with a career-long 57-yard sprint to paydirt to pull the Big Red within six with 9:50 remaining in the third quarter.

The rest of the second half belonged to Colorado, as the Buffaloes put up 23 unanswered points before Nebraska scored in the final seconds.

Colorado quarterback Shedeur Sanders connected on 31-of-42 passes for 393 yards and two touchdowns and rushed for another. Xavier Weaver led the CU receiving corps with 10 grabs for 170 yards and a score that extended CU's advantage to 20-7 midway through the third quarter.

The Huskers managed 341 total yards, including 119 passing and 222 rushing, while the Buffaloes had 468 total yards, including 396 through the air, and took advantage of four Husker turnovers that led to 17 CU points.

Colorado capitalized on back-to-back turnovers to break a scoreless tie and take a 13-0 lead into the locker room. A fumbled snap gave CU the ball at the NU 25-yard line before settling for a Jace Feely 31-yard field goal. On the next possession, Sims was picked off and CU turned that miscue into a touchdown, as Sanders found Tar'Varish Dawson on a 30-yard pass on the Buffs' next play from scrimmage. After a Husker punt, Feely's 32-yard field goal capped a six-play 50-yard drive in the final seconds of the first half.

Sims completed 9-of-15 passes for 106 yards and an interception, while Heinrich Haarberg completed 2-of-6 attempts for 13 yards and a score for Nebraska. Billy Kemp IV was Nebraska's top target, hauling in five catches for 57 yards. Gabe Ervin Jr. led the NU ground game with a career-high 74 yards on 17 carries. Sims added 67 yards on 10 attempts with a score, while Rahmir Johnson contributed 66 yards on 11 totes.

After Sims' score, Colorado responded by going 75 yards in 10 plays capped by Weaver's 12-yard touchdown catch after his 41-yard catch and run on third down set up the score. The Buffaloes tacked on a field goal and a pair of touchdowns to grow the lead to 29, before Haarberg threw a 4-yard pass for Travis Fidone II on the final play from scrimmage.

Nebraska had eight sacks – the most by Nebraska since 2009 in the losing effort, including two apiece from Nick Henrich and Cameron Lenhardt.

TEAM STATISTICS	NEB	COLO	
FIRST DOWNS	16	23	
RUSHES-YARDS (NET)	41-222	33-72	
PASSING YDS (NET)	119	396	
Passes Att-Comp-Int	22-11-1	44-32-0	
TOTAL OFFENSE PLAYS-YARDS	63-341	77-454	
Fumble Returns-Yards	0-0	1-5	
Punt Returns-Yards	0-0	1-11	
Kickoff Returns-Yards	1-23	0-0	
Interception Returns-Yards	0-0	1-4	
Punts (Number-Avg)	4-35.0	4-38.2	
Fumbles-Lost	4-3	1-1	
Penalties-Yards	6-40	9-80	
Possession Time	29:41	30:19	
Third-Down Conversions	4-13	10-18	
Fourth-Down Conversions	0-2	0-1	
Red-Zone Scores-Chances	1-1	6-6	
Sacks By: Number-Yards	8-65	2-14	

RUSHING: COLO-Edwards, Dylan 9-55; Hankerson, Anthony 6-26; Offerdahl, Charlie 2-11; Dawson, Tar'Vish 1-8; Wilkerson, Sy'Veon 1-1; Smoke, Kavosley 1-0; Horn Jr., Jimmy 1--1; Staub, Ryan 1--12; Sanders, Shedeur 11--16. NEB-Ervin Jr., Gabe 17-74; Sims, Jeff 10-67; Johnson, Rahmir 11--66; Haarberg, Heinrich 2-17; Lindenmeyer, Luke 1--2.

PASSING: COLO-Sanders, Shedeur 31-42-0-393-2; Staub, Ryan 1-2-0-3-0. **NEB**-Sims, Jeff 9-15-1-106-0; Haarberg, Heinrich 2-6-0-13-1; Purdy, Chubba 0-1-0-0-0.

RECEIVING: COLO- Weaver, Xavier 10-170; Horn Jr., Jimmy 8-64; Hunter, Travis 3-73; Dawson, Tar'Varish 3-41; Edwards, Dylan 3-8; Harrison, Michael 2-25; Hankerson, Anthony 1-8; Wilkerson, Sy'veon 1-4; Gaines, Willie 1-3. NEB-Kemp, Billy 5-57; Boerkircher, Nate 2-33; Fidone, Thomas 2-13; Washington, Marcus 1-13; Johnson, Rahmir 1-3

INTERCEPTIONS: COLO-Silmon-Craig, Cam'Ron 1-15. NEB-None FUMBLES: COLO- Staub, Ryan 1-1 NEB- Sims, Jeff 2-2, Lindenmeyer, Luke 1-0, Ervin Jr., Gabe 1-1

TACKLES: COLO- Cooper, Omarion 5-1. NEB-Gifford, Isaac 8-0

NEBRASKA 35, NO. ILLINOIS 11

JARTERS	1	2	3	4	FINAL	
ois	3	0	0	8	11	
	7	7	7	14	35	
	JARTERS bis					

SCOR	ING SUN	MMARY	
QTR	TEAM	TIME	SCORE
1st	NEB	09:39	Kemp 10 yd pass from Haarberg (Alvano kick)
1st	NIU	03:08	Seibert 30 yd FG
2nd	NEB	03:15	Fidone II 16 yd pass from Haarberg (Alvano kick)
3rd	NEB	01:00	Ervin Jr. 3 yd rush (Alvano kick)
4th	NEB	08:19	Haarberg 20 yd rush (Alvano kick)
4th	NEB	03:23	Grant 11 yd rush (Alvano kick)
4th	NIU	00:04	Carter 4 yd pass from Hampton (Dozier pass from Hampton)

Lincoln (Sept. 16) -The Blackshirts put up an impressive defensive performance, while quarterback Heinrich Haarberg guided the Huskers effectively in his first career start as Nebraska picked up its first win under Matt Rhule with a 35-11 victory over Northern Illinois in the home opener at Memorial Stadium.

Haarberg, making the start as Jeff Sims was out with an injury, finished with 256 total yards to guide a Husker attack that rolled up 382 yards of total offense. Haarberg completed 14-of-24 passes for 158 yards and two touchdowns while rushing for 98 yards and a score on 21 carries.

The Blackshirts were dominant, holding Northern Illinois to just 26 rushing yards, while limiting NIU starting quarterback Rocky Lombardi to 11-for-28 passing for 73 yards and an interception. Nebraska, which notched its first win of the season, held Northern Illinois to just 149 total yards in a dominant defensive performance, as the Huskies were held without a touchdown until the final seconds of the game.

The Huskers scored on their first possession, going 55 yards in six plays as Haarberg connected with Billy Kemp IV on a 10-yard touchdown strike to put the Huskers up 7-0 with 9:39 left in the first quarter.

Northern Illinois had an early opportunity to tie the game, getting the ball first-and-goal at the NU 5-yard line following a sack and fumble by Haarberg. The Blackshirts stood tall and got a nine-yard sack on third down to force a 30-yard field goal from Jake Seibert.

Nebraska continued to lead 7-3 until late in the second quarter, when the Huskers took advantage of a short field that was created by a stout Husker defense and a low snap that was momentarily mishandled in the end zone by NIU's punter. Nebraska needed only four plays to go 36 yards, as Haarberg found Thomas Fidone II for a 16-yard scoring strike to extend the lead to 14-3. Fidone finished with team highs of four receptions for 42 yards in the game.

Nebraska used its best drive of the night to extend the lead to 21-3 late in the third quarter. NU marched 76 yards on 14 plays before Gabe Ervin Jr. scored from three-yards out with 1:00 left in the third period. The sophomore running back finished with 14 carries for 67 yards on the night.

Haarberg led another sustained drive in the fourth quarter, moving the Big Red 65 yards in nine plays capped by his own 20-yard touchdown run to put the Huskers up 28-3 with 8:19 left. Javin Wright's interception set up NU's last score, as Anthony Grant scampered 11 yards to paydirt to wrap up a 35-yard drive in five plays to make it 35-3 with 3:23 remaining.

NIU was held under 100 total yards until an 11-play, 75-yard drive in the final minutes culminated in a Chris Carter four-yard touchdown reception from Ethan Hampton with four seconds remaining.

TEAM STATISTICS	NIU	NEB	
FIRST DOWNS	12	23	
RUSHES-YARDS (NET)	22-26	44-224	
PASSING-YARDS (NET)	123	158	
Passes Att-Comp-Int	36-17-1	24-14-0	
TOTAL OFFENSE PLAYS-YARDS	58-149	68-382	
Fumble Returns-Yards	0-0	0-0	
Punt Returns-Yards	12	2-3	
Kickoff Returns-Yards	1-13	2-16	
Interception Returns-Yards	0-0	1-12	
Punts (Number-Avg)	9-40.9	6-42.8	
Fumbles-Lost	0-0	0-0	
Penalties-Yards	2-10	5-70	
Possession Time	23:43	36:17	
Third-Down Conversions	4-15	8-14	
Fourth-Down Conversions	1-1	0-0	
Red-Zone Scores-Chances	2-2	5-5	
Sacks By: Number-Yards	1-7	3-27	

RUSHING: NIU- Brown, Antario 8-16; Williams, Gavin 4-14; Flowers, Kendrell 3-10; Lampe, Brock 2-4; Lombardi, Rocky 5--18. NEB- Haarberg, Heinrich 21-98; Ervin Jr., Gabe 14-67; Grant, Anthony 7-46; Luben, Trevin 1-18; Hill, Tommi 1--5

PASSING: NIU-Lombardi, Rocky 11-28-1 73 0; Hampton, Ethan 6-8-0-50-1. NEB-Haarberg, Heinrich 14-24-0-158-2

RECEIVING: NIU-Patterson, Davis 2-30; Pardridge, Dane 2-18; Carter, Chris 2-12; Rutkiewicz, Kacper 2-7; Dozier, Billy 1-17; Lampe, Brock 1-9; Pipkin, Keyshaun 1-8; Johnson, Jalen 1-6; Rudolph, Trayvon 1-5; Barnes, Grayson 1-3; Williams, Gavin 1-3; Flowers, Kendrell 1-3; Brown, Antario 1-2. NEB- Fidone, Thomas 4-42; Kemp, Billy 3-13; Washington, Marcus 2-37; Ervin Jr., Gabe 2-20; Bullock, Alex 1-33; Grant, Anthony 1-9; Fleeks, Josh 1-4

INTERCEPTIONS: NIU-0-0. NEB-Wright, Javin 1-12

FUMBLES: NIU-None. NEB-Haarberg, Heinrich 1-1

TACKLES: NIU- Valcarcels, Nate 7-3. NEB-Hutmacher, Nash 3-3

NEBRASKA 28, LOUISIANA TECH FINAL SCORE BY QUARTERS 1 2 3 4 Louisiana Tech 0 7 0 14 7 0 7 14 28 7 Nebraska SCORING SUMMARY OTR TEAM TIME SCORE Kemp 9 yd rush (Alvano kick) Fields 14 yd rush (Barnes kick) 2nd NEB 11:31 2nd IT 6:07 NEB 9.57 3rd Grant 2 yd rush (Alvano kick) Fidone II 29 yd pass from Haarberg (Alvano kick) 4th NFB 14:52 Haarberg 72 yd rush (Alvano kick) 4th NEB 11:13 4th IT 5:17Allen 20 yd pass from Turner (Barnes kick)

Lincoln (Sept. 23) -Nebraska relied on its defense and running game to churn out a 28-14 win over Louisiana Tech.

The Huskers put up 419 total yards, including 312 on the ground, while holding the Bulldogs to 338 total yards and just 46 rushing yards. It was the first time in 21 games that NU had at least 300 rushing yards.

Husker quarterback Heinrich Haarberg led the attack with a career-high 157 yards on 19 carries, including a 72-yard touchdown run that gave NU a 28-7 lead with 11:13 left. Haarberg, who also completed 8-of-17 passes for 107 yards and another score, was one of two 100-yard rushers for the Huskers, as Anthony Grant had 135 yards and a touchdown. It was the first time since the 2020 season that NU had multiple 100-yard rushers.

Nebraska led 28-7 with under nine minutes remaining before the game was delayed 55 minutes because of lightning. Louisiana Tech got to within 28-14 with 5:17 remaining and had a chance to pull closer, but Isaac Gifford's interception sealed the Huskers' second straight win.

After a deadlocked first half, the Huskers took control of the game with the ground game, racking up 187 yards on the ground after halftime.

Grant, Haarberg and the Huskers set the tone for a strong second half with a nineplay, 85-yard march on the opening drive of the half that resulted in Grant's three-yard touchdown run. The drive also featured a 34-yard burst by Grant and a 19-yard run by the Husker back on a 4th-and-1 from the NU 21 to set up his score.

The Blackshirts held the Bulldogs scoreless in the third quarter, before Haarberg connected with tight end Thomas Fidone for a 29-yard touchdown on the opening play of the fourth quarter to put the Big Red up 21-7. Haarberg's career long touchdown run pushed the Husker margin to 21 before the lightning delay.

After a scoreless first quarter, Nebraska took a 7-0 lead on Billy Kemp's nine-yard touchdown run that capped a nine-play, 79-yard drive that was highlighted by Timmy Bleekrode's 10-yard run on a fake field goal attempt that converted a 4th-and-4 from the Louisiana Tech 19-yard-line.

Louisiana Tech answered back with a 10-play, 87-yard drive that included a 28-yard pass from quarterback Jack Turner to Cyrus Allen. The big pass play set up a 14-yard Jacob Fields touchdown run that tied the game at 7-7 with 6:07 left in the half. Turner finished the day with 292 yards on 27-of-42 passing, while Fields led Louisiana Tech with 28 yards on six carries.

Omar Brown and John Bullock led the Husker defense with eight tackles apiece while Gifford added seven stops and the game's only forced turnover with his fourth-quarter interception.

TEAM STATISTICS	LT	NEB
FIRST DOWNS	17	20
RUSHES-YARDS (NET)	21-46	48-312
PASSING-YARDS (NET)	292	107
Passes Att-Comp-Int	42-27-1	18-8-0
TOTAL OFFENSE PLAYS-YARDS	63-338	66-419
Fumble Returns-Yards	0-0	0-0
Punt Returns-Yards	5-32	1-8
Kickoff Returns-Yards	2-33	2-47
Interception Returns-Yards	0-0	1-0
Punts (Number-Avg)	7-42.3	6-45.3
Fumbles-Lost	3-0	3-0
Penalties-Yards	12-100	6-55
Possession Time	28:02	31:58
Third-Down Conversions	3-12	3-11
Fourth-Down Conversions	0-1	2-2
Red-Zone Scores-Chances	2-2	2-2
Sacks By: Number-Yards	3-24	0-0

RUSHING: LT- Fields, Jacob 6-28; Turner, Jack 5-7; Williams, Dakota 4-4 Moody, Keldric 4-1; Harris, Smoke 1-1; TEAM 1--5. **NEB-** Haarberg, Heinrich 19-157; Grant, Anthony 22-135; Bleekrode, Timmy 1-10; Kemp, Billy 1-9; Johnson, Emmett 2-6; Sims, Jeff 1--2; TEAM 2--3

PASSING: LT-Turner, Jack 27-42-1-292-1. NEB-Haarberg, Heinrich 8-17-0-107-1; Purdy, Chubba 0-1-0-0-0

RECEIVING: LT-Harris, Smoke 10-73; Allen, Cyrus 6-102; Fields, Jacob 4-38; Jones, Nate 2-31; Crawford, Decoldest 2-17; Edwards, Tru 1-19; Rivera, Ryan 1-9; Moody, Keldric 1-3. **NEB**- Kemp, Billy 5-62; Fidone, Thomas 1-29; Bullock, Alex 1-14; Grant, Anthony 1-2

INTERCEPTIONS: LT-0-0. NEB-Gifford, Isaac 1-0

FUMBLES: LT- Harris, Smoke 2-0; Team 1-0; NEB-Hill, Tommi 1-0, Haarberg, Heinrich 2-0

TACKLES: LT- Zimos, Zach 5-4. NEB-Brown, Omar 7-1; Bullock, John 3-5

NO. 2 MICHIGAN 45, NEBRASKA 7

SCORE BY QUARTERS	1	2	3	4	FINAL	
Michigan	14	14	7	10	45	
Nebraska	0	0	0	7	7	

SCORING SUMMARY						
QTR	TEAM	TIME	SCORE			
1st	MICH	9:20	Wilson 29 yd pass from McCarthy (Turner kick)			
1st	MICH	7:15	Mullings 20 yd rush (Turner kick)			
2nd	MICH	11:22	McCarthy 21 yd rush (Turner kick)			
2nd	MICH	0:23	Wilson 16 yd pass from McCarthy (Turner kick)			
3rd	MICH	5:58	Corum 1 yd rush			
4th	MICH	14:17	Turner 30 yd FG			
4th	MICH	4:37	O'Leary 8 yd pass from Denegal (Turner kick) Fleeks 74 yd rush (Alvano kick)			
4th	NEB	4:17	Fleeks 74 yd rush (Alvano kick)			

Lincoln (Sept. 30) - No. 2 Michigan controlled the game from start to finish in a 45-7 win over Nebraska at Memorial Stadium.

Nebraska totaled 305 yards on the day, including 199 yards on 14-of-25 passing by Heinrich Haarberg. The Huskers added 106 on the ground, including 74 by Josh Fleeks on his lone carry of the game in the fourth quarter that accounted for NU's touchdown. Billy Kemp led Nebraska's receivers with four receptions for 61 yards, while Marcus Washington added a 56-yard grab early in the third quarter.

Michigan put up 436 total yards, including 249 on the ground and 187 through the air. J.J. McCarthy led an efficient Wolverine offense by completing 12-of-16 passes for 156 yards with two touchdowns. Blake Corum led the Michigan rushing attack with 74 yards on 16 carries.

Michigan scored on the game's opening drive, covering 75 yards on 11 plays capped by an outstanding 29-yard touchdown catch by Roman Wilson over the top of Isaac Gifford in the back of the end zone.

It was the first of two first-half highlight reel touchdown grabs by Wilson from McCarthy. The second came with 23 seconds left in the half to cap an eight-play, 55-yard march that put the Wolverines up 28-0 at the half. Wilson finished with four receptions for 58 yards.

In between the two passing touchdowns by Michigan, the Wolverines got a 20yard touchdown run by Kalel Mullings in the first quarter and a 21-yard scoring dash by McCarthy early in the second period.

Michigan added another touchdown on its first drive of the third quarter, scored on a short field goal in the opening minute of the fourth period, and capped the scoring with an eight-yard touchdown pass from Jayden Denegal to Peyton O'Leary with 4:37 left in the game.

The Huskers came up empty on a pair of scoring opportunities earlier in the game. On their first drive of the second half, Nebraska drove to the Michigan 11, but settled for a 40-yard field goal attempt from Tristan Alvano that sailed wide right. Early in the game, the Huskers came up short on a 4th-and-1 at the Michigan 12, ending a promising drive.

Nick Henrich led the Nebraska defense with nine tackles and a pass breakup on the afternoon, while Gifford, Omar Brown and Javin Wright each contributed seven stops.

TEAM STATISTICS	MICH	NEB	
FIRST DOWNS	26	10	
RUSHES-YARDS (NET)	51-249	21-106	
PASSING-YARDS (NET)	187	199	
Passes Att-Comp-Int	23-16-0	25-14-1	
TOTAL OFFENSE PLAYS-YARDS	74-436	46-305	
Fumble Returns-Yards	0-0	0-0	
Punt Returns-Yards	2-41	0-0	
Kickoff Returns-Yards	0-0	2-42	
Interception Returns-Yards	13	0-0	
Punts (Number-Avg)	1-65.0	1-45.7	
Fumbles-Lost	1-0	3-0	

RUSHING: MICH-Corum, Blake 16-74; Edwards, Donovan 14-48; Mullings, Kalel 5-43 McCarthy, J.J. 2-30; Franklin, Leon 6-26 Dunlap, Tavierre 4-14 Denegal, Jayden 2-10 Warren, Davis 1-4 Tuttle, Jack 1-0. NEB-Fleeks, Josh 1-74; Grant, Anthony 6-16; Johnson, Emmett 2-9; Bonner, Janiran 2-5; Kemp, Billy 1-4; Haarberg, Heinrich 9--2

PASSING: MICH-McCarthy, J.J. 12-16-0-156-2; Tuttle, Jack 3-4-0-23-0; Denegal, Jayden 1-1-0-8-1; Warren, Davis 0-2-0-0-0. **NEB-**Haarberg, Heinrich 14-25-1-199-0

RECEIVING: MICH-Wilson, Roman 4-58; Johnson, Cornelius 2-32; Clemons, Darrius 2-29; Barner, AJ 2-26; Loveland, Colston 1-13; O'Leary, Peyton 1-8; Morgan, Semaj 1-8; Morris, Tyler 1-5; Bredeson, Max 1-5; Edwards, Donovan 1-3. NEB-Kemp, Billy 4-61; Fidone, Thomas 2-31; Johnson, Emmett 2-20; Washington, Marcus 1-56; Lloyd, Jaylen 1-19; Boerkircher, Nate 1-7; Haarberg, Heinrich 1-2; Fleeks, Josh 1-2; Grant, Anthony 1-1

INTERCEPTIONS: MICH-Grant, Kenneth1--3. NEB-Reimer, Luke 1-0

FUMBLES: MICH-Morris, Tyler 1-0;. NEB-Haarberg, Heinrich 2-0; Grant, Anthony 1-0

TACKLES: MICH-Steward, Josaiah 3-2; Sabb, Keon 2-3. NEB-Henrich, Nick 5-4

NEBRASKA 20, ILLINOIS 7

SCORE BY QUARTERS	1	2	3	4	FINAL
Nebraska	3	14	3	0	20
Illinois	0	7	0	0	7

SCORING SUMMARY

QTR	TEAM	TIME	SCORE			
1st	NEB	1:59	Alvano 31yd FG			
2nd	NEB	6:47	Grant 1 yd rush (Alvano kick)			
2nd	NEB	6:37	Haarberg 25 yd rush (Alvano kick)			
2nd	ILL	1:31	Bryant 46 yd pass from Altmyer (Griffin kick)			
3rd	NEB	8:16	Alvano 32 yd FG			

Champaign, Ill. (Oct. 6) - Nebraska used an outstanding defensive performance to dominate field position and time of possession in a 20-7 Big Ten road victory at Illinois.

The Blackshirts held Illinois to 310 total yards, including 21 yards rushing, while holding the ball for nearly 38 minutes in limiting the Fighting Illini to one score.

Nebraska finished with 312 total yards and dominated the ground game, 158-21, led by 82 yards and a touchdown from Heinrich Haarberg. Anthony Grant added 56 yards and a score of his own on 20 carries, as Nebraska took control with two touchdowns in a 10-second span midway though the second quarter.

While Illinois managed 310 yards in the game, 74 came on the opening drive, which ended with a goal-line stand by the Blackshirts, as the Huskers turned away Illinois on both 3rd and 4th down from inside the 1-yard-line to end a 14-play Fighting Illini drive.

Haarberg and the Husker offense then took over, marching 86 yards on 11 plays while consuming 6:47. The drive ended with a 31-yard Tristan Alvano field goal to give the Big Red a 3-0 lead.

The Blackshirts held Illinois to just 16 total yards on its next two possessions before the Husker offense mounted another successful march, covering 79 yards in 14 plays while consuming 6:38. Anthony Grant's one-yard touchdown plunge gave NU a 10-0 lead.

Nebraska then took advantage of the biggest Illinois mistake of the night on the ensuing kickoff. Alvano's short kick was misplayed by Illinois and recovered by Grant Tagge at the Illinois 25. Haarberg extended Nebraska's lead to 17-0 with his 25-yard run to paydirt on the Huskers' next offensive play.

Illinois pulled to within 17-7 as Luke Altmyer connected with Pat Bryant on a 46-yard touchdown pass, but the Huskers would pitch a shutout the rest of the night. Altmyer led a one-dimensional Illinois offense with 289 yards on 27-of-49 passing.

The second half was dominated by the defenses and marred by offensive miscues by both teams. The Huskers got the only points of the half for either team midway through the third quarter on a 32-yard Alvano field goal in the third quarter.

That score was set up by Blackshirts Phalen Sanford and Tommi Hill. Sanford, who made the start on defense, unleashed a ball-jarring hit on Illinois receiver Griffin Moore. The loose ball popped into the air and fell into the hands of Hill who returned it to the Illini 21. NU had to settle for Alvano's field goal to stretch the lead to 13 with 8:16 remaining in the third.

Nebraska ran 20 plays inside the Illinois 25-yard line in the second half but came up with just three points. But Illinois ran 15 plays inside its own 25 in the half, and only ran eight second-half snaps in NU territory - all on its final unsuccessful drive of the game.

Isaac Gifford led a collection of outstanding individual defensive performances, finishing with eight tackles. He added three pass breakups on the final drive of the game to seal the win. They were three of Nebraska's season-high seven breakups on the night. John Bullock contributed six tackles and a breakup of his own, while Sanford added a career-high six stops and the forced fumble that led to the only points of the second half.

TEAM STATISTICS	NEB	ILL
FIRST DOWNS	18	16
RUSHES-YARDS (NET)	49-158	19-21
PASSING-YARDS (NET)	154	289
Passes Att-Comp-Int	12-24-1	29-47-1
TOTAL OFFENSE PLAYS-YARDS	73-312	66-310
Fumble Returns-Yards	1-10	0-0
Punt Returns-Yards	0-0	0-0
Kickoff Returns-Yards	1-22	0-0
Interception Returns-Yards	1-39	1-0
Punts (Number-Avg)	4-33.8	5-32.8
Fumbles-Lost	3-2	2-1
Penalties-Yards	10-70	3-30
Possession Time	37:07	22:53
Third-Down Conversions	5-15	4-15
Fourth-Down Conversions	1-1	1-4
Red-Zone Scores-Chances	3-6	0-2
Sacks By: Number-Yards	2-5	1-4

RUSHING: ILL-Feagin, Kaden 5-15; Love III, Reggie 7-9; Altmyer, Luke 7--3. NEB-Haarberg, Heinrich 18-82; Grant, Anthony 20-56; Johnson, Emmett 7-29; Fleeks, Josh 1-1; TEAM 3--10.

PASSING: ILL-Altmyer, Luke 27-49-1-289-1. NEB-Haarberg, Heinrich 12-24-1-154-0

RECEIVING: ILL-Williams, Isaiah 8-57; Bryant, Pat 4-76; Washington, Casey 4-55 Hollins, Ashton 3-26; Reiman, Tip 3-24; Feagin, Kaden 3-11; Moore, Griffin 2-22 Love III, Reggie 1-10; Beatty, Hank 1-8. **NEB-**Fidone, Thomas 3-42; Kemp, Billy 3-26; Bullock, Alex 2-16; Washington, Marcus 1-39; Hahn, Ty 1-21; Bonner, Janiran 1-5; Coleman, Malachi 1-5

INTERCEPTIONS: ILL-Scott, Xavier 1-0. NEB-Newsome, Quinton 1-1

FUMBLES: ILL-Altmyer, Luke 1-0, Moore, Griffin 1-1; **NEB-**Johnson, Emmett 1-1, Haarberg, Heinrich 1-0, Grant, Anthony 1-1

TACKLES: ILL-Harper, Nicario 7-10. NEB-Gifford, Isaac 4-4

NEBRASKA 17, NORTHWESTERN 9

Northw	SCORE BY QUARTERS Northwestern Nebraska			2 3 7	3 0 0	4 3 7	FINAL 9 17	
SCORING SUMMARY QTR TEAM TIME SCORE								
1st	NW	07:18	Olsen 45 yd FG					
1st	NEB	03:11	Alvano 47 yd FG					
2nd	NW	05:48	Olsen 37 yd FG					
2nd	NEB	00:23	Haarberg 3 yd TD run (Alvano kick)					
4th	NEB	14:03	Coleman 44 yd TD pass from Haarberg (Alvano kick)					
4th	NW	11:09	Olsen 25 yd FG					

Lincoln (Oct. 21) - In a Big Ten defensive slugfest, Heinrich Haarberg's 44-yard touchdown strike to Malachi Coleman on Nebraska's first offensive play of the fourth quarter provided the winning margin in a 17-9 Husker victory over Northwestern.

Nebraska won despite managing just 248 total yards and overcame a pair of firstquarter turnovers for its fourth win in the last five games. The Huskers rushed for 163 yards on 39 carries and went just 8-for-17 passing for 85 yards.

The Blackshirts held Northwestern to just 257 total yards, including just 81 rushing yards on 39 carries. Nebraska also totaled 13 tackles for loss - the Huskers' highest total since 2019

Northwestern forced two interceptions from Heinrich Haarberg on NU's first three offensive possessions, but the Blackshirts were outstanding in limiting Northwestern to just three points on a 45-yard field goal by Jack Olsen. The Huskers held the Wildcats to -16 yards on their first three possessions, including -14 yards on the field goal drive.

Haarberg and the Huskers responded by marching 35 yards in nine plays capped by Tristan Alvano's career-long 47-yard field goal to knot the score at three. Olsen's second field goal of the game midway through the second quarter made it 6-3 before the Huskers put together their best sustained drive of the half. NU went 77 yards in 10 plays, as Haarberg capped the drive with a three-yard touchdown run to put the Big Red on top for the first time at 10-6 with 23 seconds left in the half.

Emmett Johnson finished the day with a game-high 73 rushing yards on 12 carries, while Haarberg added 72 yards on 16 carries to pace the Husker rushing attack.

After a scoreless third quarter, Nebraska got some breathing room as Haarberg hit Coleman with the long touchdown strike, giving the Huskers a 17-6 lead.

Northwestern answered back with a 66-yard pass from Brendan Sullivan to Bryce Kirtz. Malcolm Hartzog made a touchdown-saving tackle at the Northwestern 9. The Blackshirts responded by keeping the Cats out of the end zone, and Olsen's 25-yard field goal pulled Northwestern to within 17-9.

Northwestern was unable to cross midfield on its final two drives as Nebraska had three of its eight sacks on the last two drives, including a 16-yard sack by Jimari Butler and Ty Robinson to snuff out the Wildcats' final drive.

Defensive tackle Nash Hutmacher led a hard-hitting, aggressive Blackshirt defense with a career-high seven tackles, including 2.5 sacks. Isaac Gifford and Princewill Umanmielen added seven stops apiece, as Umanmielen added a sack, two tackles for loss and a pair of quarterback hurries.

TEAM STATISTICS	NW	NEB	
FIRST DOWNS	12	14	
RUSHES-YARDS (NET)	39-81	39-163	
PASSING-YARDS (NET)	176	85	
Passes Att-Comp-Int	23-12-1	17-8-2	
TOTAL OFFENSE PLAYS-YARDS	62-257	56-248	
Fumble Returns-Yards	0-0	0-0	
Punt Returns-Yards	11	1-1	
Kickoff Returns-Yards	2-40	2-55	
Interception Returns-Yards	2-10	1-0	
Punts (Number-Avg)	7-42.6	7-41.0	
Fumbles-Lost	2-0	3-0	
Penalties-Yards	8-75	3-30	
Possession Time	30:52	29:08	
Third-Down Conversions	3-15	4-12	
Fourth-Down Conversions	0-1	0-0	
Red-Zone Scores-Chances	3-3	2-2	
Sacks By: Number-Yards	0-0	8-51	

RUSHING: NW- Tyus III, Anthony 6-63; Porter, Cam 9-22; Himon II, Joseph 5-15; Lausch, Jack 3-1; Henning, A.J. 2--2; Sullivan, Brendan 14--16. NEB-Johnson,

Emmett 12-73; Haarberg, Heinrich 16-72; Grant, Anthony 6-22; Fleeks, Josh 3-4. PASSING: NW-Sullivan, Brendan 12-23-1-176-0. NEB-Haarberg, Heinrich 8-17-2-85-1

RECEIVING: NW-Kirtz, Bryce 3-96; Henning, A.J. 3-40; Johnson, Cam 3-27; Himon II, Joseph 1-7; Porter, Cam 1-6; Lang, Marshall 1-0. NEB-Fidone II, Thomas 3-18 Coleman, Malachi 1-44; Bullock, Alex 1-15; Boerkircher, Nate 1-7; Doss, Jaidyn 1-4; Kemp, Billy 1--3

INTERCEPTIONS: NW-Heard II, Rod 1-10; Turner, Devin 1-0. NEB-Hill, Tommi 1-0

FUMBLES: NW-Sullivan, Brendan 1-0; Henning, A.J. 1-0. NEB-Kemp, Billy 1-0; Haarberg, Heinrich 1-0; Fleeks, Josh 1-0

TACKLES: NW- Mueller, Xander 6-3; Gallagher, Bruce 3-6. NEB-Umanmielen, Princewell, 3-4; Gifford, Isaac 3-4; Hutmacher, Nash 2-5

NEBRASI	KA 3	31, I	PUF	RDUE	14		
SCORE BY QUARTERS	1	2	3	4	FINAL		
Purdue	0	0	0	14	14		
Nebraska	0	14	7	10	31		
SCORING SUMMARY							

SCORI	SCORING SUMMARY						
QTR	TEAM	TIME	SCORE				
2nd	NEB	10:43	Fidone 1 yd pass from Haarberg (Alvano kick)				
2nd	NEB	08:54	Lloyd 73 yd pass from Haarberg (Alvano kick)				
3rd	NEB	12:02	Newsome 68 yd field goal return (Alvano kick)				
4th	NEB	12:23	Alvano 55 yd FG				

4th 4th

4th

PUR Dixon-Veal 29 yd pass from Card (pass failed) 09.09 PUR 06:24 Jenkins 55 yd fumble return (Sowinski pass from Card) 03:54 NFR Johnson 28 yd rush (Alvano kick)

Lincoln (Oct. 28) - Nebraska's defense produced another dominant performance, powering NU to a 31-14 win over Purdue.

The Huskers won for the fifth time in the last six games, built a 24-0 fourth-quarter lead and held off a late Boilermaker comeback bid.

Purdue narrowed the gap to 24-14 with 6:24 remaining before the Huskers salted the game away with a 48-yard TD drive capped by a 28-yard touchdown run from Emmett Johnson with 3:54 left. Johnson finished with 13 carries for a game-high 76 rushing yards and the only rushing touchdown of the game.

Nebraska, which forced three turnovers and had a special teams' touchdown, iced the game with Tommi Hill's second interception of the day.

Nebraska totaled 277 yards and overcame four fumbles with a stifling defensive effort. The Huskers held Purdue to just 195 total yards, including 99 yards on 17-of-33 passing with two interceptions. It marked the first time NU held an opponent to under 100 rushing (96) and passing yards since 2012.

The Blackshirts flexed their muscles from the start, despite starting the game deep in their own territory after the Huskers fumbled the opening kickoff. Purdue started its first drive at the NU 32, but the Blackshirts pushed the Boilers back and forced a turnover on downs after a five-play drive of minus-1 yard.

After a scoreless first quarter, Haarberg and the Huskers found their footing with a methodical 15-play, 87-yard drive that was capped by Heinrich Haarberg's 1-yard touchdown pass to Thomas Fidone.

The Blackshirts forced their second turnover of the day as Hill's interception was returned to the NU 27-yard line. NU would capitalize one play later as Haarberg connected with freshman Jaylen Lloyd for a 73-yard touchdown pass to make it 14-0.

Haarberg, who improved to 5-1 as a starter, finished the day 6-of-11 passing for 122 yards with two touchdown passes.

Purdue had a chance to get on the scoreboard, as a Husker turnover put the ball at the NU 13-yard line. The Blackshirts held the Boilermaker offense and took advantage on special teams as Elijah Jeudy blocked Ben Freehill's 37-yard field goal attempt. Quinton Newsome scooped it up and raced 68 yards to paydirt to make it 21-0.

Nebraska extended the margin to 24-0 with 12:23 left in the game on Tristan Alvano's career-long 55-yard field goal.

The Boilermakers finally converted on a Husker turnover with Hudson Card's 29yard touchdown pass to Jayden Dixon-Veal with 9:08 left. Less than three minutes later, Purdue's Kydran Jenkins forced another fumble on 4th down-and-1, picked it up and ran 55 yards to paydirt to cut the margin to 24-14.

TEAM STATISTICS	PUR	NEB
FIRST DOWNS	10	14
RUSHES-YARDS (NET)	29-96	48-155
PASSING-YARDS (NET)	99	122
Passes Att-Comp-Int	33-17-2	11-6-0
TOTAL OFFENSE PLAYS-YARDS	62-195	59-277
Fumble Returns-Yards	4-55	1-0
Punt Returns-Yards	11	2-0
Kickoff Returns-Yards	2-39	1-19
Interception Returns-Yards	0-0	2-13
Punts (Number-Avg)	7-47.0	7-45.6
Fumbles-Lost	2-1	5-4
Penalties-Yards	8-84	6-49
Possession Time	26:50	33:10
Third-Down Conversions	5-16	6-14
Fourth-Down Conversions	0-3	0-1
Red-Zone Scores-Chances	0-1	1-2
Sacks By: Number-Yards	3-24	1-11

RUSHING: PUR-Mockobee, Devin 7-42; Tracy Jr., Tyrone 10-29

Card, Hudson 11-22; Downing, Dylan 1-3 NEB-Johnson, Emmett 13-76; Haarberg, Heinrich 19-22; Fleeks, Josh 3-19; Grant, Anthony 6-18; Luben, Trevin 2-11; Mazzccua, Maurice 1-6; Bonner, Janiran 1-2; Lloyd, Jaylen 1-1; Sims, Jeff 2-0

PASSING: PUR-Card, Hudson 16-32-2-100-1; Meredith, Bennett 1-1-0--1-0. NEB-Haarberg, Heinrich 6-11-0-122-0

RECEIVING: PUR-Miller, Garrett 5-26; Dixon-Veal, Jayden 4-38; Sheffield, TJ 4-28; Burks, Deion 2-8; Tracy Jr., Tyrone 2--1. NEB-Fleeks, Josh 2-24; Lloyd, Jaylen 1-73; Doss, Jaidyn 1-16; Fidone II, Thomas 1-1

INTERCEPTIONS: PUR-None. NEB-Hill, Tommi 2-13

FUMBLES: PUR-Card, Hudson 1-0, Mockobee, Devin 1-1. NEB- Snodgrass, Garrett 1-1; Bullock, Alex 1-0; Heinrich, Haarberg 2-2, Sims, Jeff 1-1 TACKLES: PUR-Thieneman, Dillon 7-5. NEB-Gifford, Isaac 4-6

MICHIGAN STATE 20. NEBRASKA 17

SCORE BY QUARTERS	1	2	3	4	FINAL
Nebraska	0	10	0	7	17
Michigan State	3	7	3	7	20

SCORING SUMMARY						
QTR	TEAM	TIME	SCORE			
1st	MSU	11:51	Kim 35 yd FG			
2nd	NEB	12:40	Haarberg 5 yd rush (Alvano kick)			
2nd	MSU	09:14	Fitzpatrick 11 yd pass from Houser (Kim kick)			
2nd	NEB	00:06	Alvano 24 yd FG			
3rd	MSU	05:11	Kim 50 yd FG			
4th	MSU	12:13	Foster Jr. 25 yd pass from Leavitt (Kim kick)			
4th	NEB	03:35	Johnson 4 yd rush (Alvano kick)			

East Lansing, Mich. (Nov. 4) - Nebraska had chances on the road but was unable to mount enough offense to overcome a 10-point fourth quarter deficit in a 20-17 loss at Michigan State.

The Huskers held Michigan State to just 63 rushing yards on 31 carries, but the Spartans used several long pass plays to help amass 232 yards through the air. The Spartans out-gained the Huskers 295-283. Nebraska went for 154 rushing yards on 41 carries but managed just 129 yards on 12-of-28 passing.

The Spartans got four long pass plays from three different throwers to account for nearly half (141) of their total yardage (295) in the game, including a 46-yard first-quarter pass from Katin Houser to Jaylan Franklin, a 42-yard pass from Alante Brown to Montorie Foster Jr. in the second quarter, a 28-yard pass from Houser to Tyrell Henry early in the third quarter, and a 25-yard touchdown pass from Sam Leavitt to Foster early in the fourth quarter. All four big plays led to MSU's scores, including Foster's touchdown grab that put the Spartans up 20-10.

Haarberg, who managed 37 yards on 14 carries with a score despite being sacked seven times, answered with a 43-yard fourth-quarter run that set up a four-yard Emmett Johnson touchdown with 3:35 left to cut MSU's lead to 20-17. Johnson led Nebraska with 57 yards on 13 carries on the day.

Michigan State missed a field goal attempt, and NU took over with 43 seconds left at its own 27. Haarberg opened the drive with a nine-yard completion to Malachi Coleman before a 10-yard defensive holding penalty put the Huskers near midfield with 19 seconds left. Haarberg's next pass attempt was knocked out of his hand as his arm moved forward, but the play was ruled a fumble on the field. With Nebraska out of timeouts, the clock kept running and a final attempt fell incomplete as time expired, ending Nebraska's three-game winning streak.

Houser's 46-yard pass to Franklin set up Jonathan Kim's 35-yard field goal to give the Spartans a 3-0 lead just over three minutes into the game. Houser finished the day 13-of-20 for 165 passing yards with one touchdown.

The MSU lead held until early in the second quarter when Haarberg ran into the end zone untouched from five yards out to cap a 10-play, 59-yard drive to give Nebraska a 7-3 lead.

Michigan State answered with Houser's 11-yard touchdown pass to Christian Fitzpatrick just over three minutes later. The key play on the drive was Brown's 42-yard pass to Foster, after an initial lateral from Houser to Brown.

The Spartans led 10-7 until Tristan Alvano tied the score with his 24-yard field goal with 10 seconds left in the half, as Nebraska went 74 yards on 12 plays to tie the game at the half. After NU stalled on its opening second half drive, MSU took over at its own 14 and began

its drive with Houser's 28-yard pass to Henry. The big play sparked a 12-play, 53-yard drive that ate up 6:24 on the clock and resulted in Kim's 50-yard field goal to give the Spartans a 13-10 lead heading to the final quarter.

TEAM STATISTICS FIRST DOWNS	NEB 19	MSU 11
RUSHES-YARDS (NET)	41-154	31-63
PASSING-YARDS (NET)	129	232
Passes Att-Comp-Int	28-12-2	24-15-0
TOTAL OFFENSE PLAYS-YARDS	69-283	55-295
Fumble Returns-Yards	0-0	1-0
Punt Returns-Yards	1-4	1-8
Kickoff Returns-Yards	0-0	1-11
Interception Returns-Yards	0-0	23
Punts (Number-Avg)	6-29.5	6-48.3
Fumbles-Lost	2-1	0-0
Penalties-Yards	0-0	7-70
Possession Time	31:31	28:29
Third-Down Conversions	5-15	3-14
Fourth-Down Conversions	1-1	1-1
Red-Zone Scores-Chances	3-3	2-2
Sacks By: Number-Yards	3-20	7-41

RUSHING: MSU-Carter, Nate 15-50; Houser, Katin 10-13; Leavitt, Sam 2-2; Brown, Alante 3--1; Mangham, Jaren 1--1. NEB-Johnson, Emmett 13-57; Haarberg, Heinrich 14-37; Grant, Anthony 9-35; Fleeks, Josh 4-19; Lloyd, Jaylen 1-6

PASSING: MSU-Houser, Katin 13-20-0-165-1; Brown, Alante 1-1-0-42-0; Leavitt, Sam 1-2-0-25-1, Foster Jr., Montorie 0-1-0-0. NEB-Haarberg, Heinrich 12-28-2-129-0

RECEIVING: MSU- Foster Jr., Montorie 4-94; Henry, Tyrell 4-54; Fitzpatrick, Christian 2-15; Carter, Nate 2-9; Franklin, Jaylan 1-46; Parachek, Brennen 1-17; Mangham, Jaren 1--3. NEB-Fidone II, Thomas 3-43; Bullock, Alex 3-37; Coleman, Malahci 2-39; Johnson, Emmett 1-6; Hahn, Ty 1-5; Fleeks, Josh 1-3; Lloyd, Jaylen 1--4.

INTERCEPTIONS: MSU-Mangham, Jaden 1-0; Majeed, Khalil1--3. NEB-None FUMBLES: MSU-None; NEB-Haarberg, Heinrich 2-1

TACKLES: MSU-Mangham, Jaden 4-3; Brule, Aaron 4-3. NEB-Reimer, Luke 2-5

MARYLAN	D 1:	3, N	IEBF	RASK	(A 10
SCORE BY QUARTERS	1	2	3	4	FINAL
Maryland	0	7	0	6	13
Nebraska	0	0	10	0	10

SCORING SUMMARY 0

QTR	TEAM	TIME	SCORE
2nd	MD	2:31	Felton 16 yd pass from Tagovailoa (Howes kick)
3rd	NEB	11:34	Bonner 2 yd rush (Alvano kick)
3rd	NEB	8:26	Alvano 38 yd FG
4th	MD	12:42	Howes 35 yd FG
4th	MD	0:00	Howes 24 yd FG

Lincoln (Nov. 11) - Jack Howes hit a 24-yard field goal as time expired to give Maryland a 13-10 win over Nebraska

Maryland drove 75 yards in 12 plays and called timeout with three seconds left to set up Howes for the game winner. Howes accounted for all of Maryland's scoring in the second half, as he tied the game with a 35-yard field goal with 12:42 left, following a Nebraska fumble on the opening play of the period. While Maryland won the fourth quarter, the Huskers dominated the third by turning a pair

of Terrapin turnovers into 10 quick points to turn a 7-0 halftime deficit into a 10-7 Nebraska lead heading to the final guarter.

The Blackshirts held Maryland's high-powered offense to 384 total yards, including 283 passing and 101 rushing, while also forcing three turnovers. But the toughness of the Blackshirts could not overcome five turnovers by the Husker offense.

Nebraska's final turnover was the most costly, as Chubba Purdy was picked off by Tarheeb Still in the end zone on third and goal, after driving the Huskers on an 11-play, 90-yard march. The turnover eliminated a chance for Nebraska to potentially pull ahead on a short field with 3:37 left in the game.

That Nebraska drive started after Ty Robinson recovered a fumble forced by Javin Wright inside the Husker 5. It was the third turnover forced by the Blackshirts in the half, following a fumble forced and recovered by Omar Brown. The play by Brown set up Janiran Bonner's two-yard scoring run to tie the score 7-7 just 3:25 into the second half.

On Maryland's next drive, Wright came up with a spectacular interception on the Nebraska sideline to set the Huskers up with another short field, ultimately resulting in Tristan Alvano's 38-yard field goal to give the Big Red a 10-7 lead with 8:26 left in the third quarter.

Heinrich Haarberg opened the game at quarterback for the Huskers but went just 1-of-5 passing with an early interception before an injury. He gave way to Jeff Sims, who completed 8-of-13 passes for 62 yards but threw a pair of interceptions. He also rushed 10 times for 37 yards but lost a fumble early in the fourth quarter deep in Nebraska territory that led to the game-tying field goal for the Terps.

As a team, Nebraska managed just 269 total yards, including 183 yards rush and 86 passing. Emmett Johnson led the Big Red on the ground with 84 yards on 17 totes, while adding three receptions for nine yards.

Taulia Tagovailoa led the Terp offense by completing 27-of-40 passes for 283 yards, while adding five carries for 27 yards. Jeshaun Jones hauled in five receptions for 86 yards, while Tai Felton added five catches for 73 yards and a touchdown. Roman Hemby led the Maryland ground game with 74 yards on 16 carries.

Wright led the Nebraska defense with eight tackles, an interception and forced a fumble. Robinson added a career-high seven stops, including 1.5 sacks, a fumble recovery and two pass breakups. Isaac Gifford contributed seven stops of his own, while Omar Brown and Tommi Hill each contributed six tackles.

TEAM STATISTICS	MD	NEB
FIRST DOWNS	19	18
RUSHES-YARDS (NET)	26-101	40-183
PASSING-YARDS (NET)	283	86
Passes Att-Comp-Int	40-27-1	21-10-4
TOTAL OFFENSE PLAYS-YARDS	66-384	61-269
Fumble Returns-Yards	1-0	2-0
Punt Returns-Yards	1-6	1-6
Kickoff Returns-Yards	0-0	1-10
Interception Returns-Yards	4-40	1-0
Punts (Number-Avg)	3-37.3	3-44.5
Fumbles-Lost	2-2	1-1
Penalties-Yards	10-92	1-15
Possession Time	28:59	31:01
Third-Down Conversions	6-12	2-9
Fourth-Down Conversions	0-2	2-3
Red-Zone Scores-Chances	3-5	2-3
Sacks By: Number-Yards	3-24	0-0

RUSHING: MD- Hemby, Roman 16-74; Tagovailoa, Taulia 5-27; McDonald, Colby 2-5; Littleton II, Antwain 2-1; Smith Jr., Octavian 1–6. NEB- Johnson, Emmett 17-84; Sims, Jeff 10-33; Purdy, Chubba 3-33; Boerkircher, Nate 1-11; Fleeks, Josh 3-11; Grant, Anthony 3-9; Bonner, Janiran 1-2; Haarberg, Heinrich 2-0

PASSING: MD-Tagovailoa, Taulia 27-40-1-283-1. NEB-Sims, Jeff 8-13-2-62-0; Haarberg, Heinrich 1-5-1-0-0; Purdy, Chubba 1-3-1-24-0

RECEIVING: MD-Jones, Jeshaun 5-86; Felton, Tai 5-73; Dyches, Corey 5-40; Prather, Kaden 4-39; Hemby, Roman 3-15; Howard, Preston 2-11; Littleton II, Antwain 1-10; Knotts, Shaleak 1-5; McDonald, Colby 1-4. NEB- Kemp, Billy 5-62; Fidone, Thomas 1-29; Bullock, Alex 1-14; Grant, Anthony 1-2

INTERCEPTIONS: MD-Trader Jr., Dante 2-21; Still, Tarheeb 2-19. NEB-Wright, Javin 1-0

FUMBLES: MD- Felton, Tai 1-1; Hemby, Roman 1-10. NEB-Sims, Jeff 1-1 TACKLES: MD- Still, Tarheeb 5-2. NEB-Wright, Javin 3-5

WI	SCON	ISIN	24,	NEE	BRA	SK/	\ 17	(OT)
SCORE BY QUARTERS Nebraska Wisconsin			1 14 0	2 0 10	3 0 7	4 3 0	OT 0 7	FINAL 17 24
SCORIN QTR 1st 1st 2nd 2nd 3rd 4th OT	G SUMM TEAM NEB NEB WIS WIS WIS NEB WIS	ARY TIME 11:33 06:00 06:37 01:54 07:47 00:04 00:00	SCORE Purdy 55 yd run (#30 T.Alvano kick) Lloyd 58 yd pass from Purdy (Alvano kick) Acker 26 yd pass from Mordecai (Vakos kick) Vakos 35 yd FG Allen 2 yd run (Vakos kick) Alvano 30 yd FG Allen 3 yd run (Vakos kick)					

Madison, Wis. (Nov. 18) - Tristan Alvano's 30-yard field goal with four seconds left got the Huskers to overtime, but Nebraka came up short in a 24-17 overtime loss to Wisconsin.

Nebraska jumped to a 14-0 first-quarter lead only to see Wisconsin score 17 unanswered points. But Chubba Purdy led Nebraska on a game-tying drive in the final 3:37 that resulted in Alvano's field goal to send the game to overtime. The final scoring drive for the Huskers covered 68 yards in nine plays, nearly all on the ground. Emmett Johnson, who finished with 50 yards on 13 carries, covered 25 yards on four totes while Purdy added 28 yards on two carries.

The Huskers won the overtime toss, giving Wisconsin the ball. Nebraska forced the Badgers into a 4th-and-1 at the 5, but Wisconsin was able to convert. On the next play, Braelon Allen barrelled into the end zone to give the Badgers a 24-17 lead. Allen rushed for 62 yards and two scores on 22 carries.

Purdy and the Huskers were unable to convert on their overtime possession, as the game ended with a Wisconsin interception on 4th-and-16 at the 4. Purdy completed 15-of-23 passes for 169 yards and a touchdown in his first start of the season. He added a game-high 105 rushing yards on 14 carries, including a touchdown.

Purdy got the Big Red rolling early by leading Nebraska to touchdowns on its first two drives of the game. The Huskers took the opening drive and covered 75 yards on six plays, capped by Purdy's 55-yard touchdown run to give Nebraska a 7-0 lead just 3:27 into the game.

The Blackshirts got off the field quickly and put the ball back in Purdy's hands. Six plays later, Purdy hit Jaylen Lloyd with a 58-yard touchdown strike to give Nebraska a 14-0 lead with six minutes left in the first quarter.

Nebraska had a chance to extend the lead, but Wisconsin stopped Johnson on a 4thand-1 at the Wisconsin 33. The Badgers turned the stop into a sustained offensive drive that covered 66 yards in nine plays capped by Tanner Mordecai's 26-yard touchdown pass to Jackson Acker to make it 14-7.

['] Mordecai led Wisconsin with 160 passing yards and a touchdown while completing 18-of-28 passes. The Badger quarterback also rushed nine times for 51 yards.

The Badgers notched a quick stop on Nebraska's ensuing drive and started with a short field after a 19-yard Husker punt. Nathaniel Vakos cut the Husker lead to 14-10 with his 35-yard field goal with 1:54 left to cap a six-play, 35-yard drive.

While the Huskers moved the ball well in the first half, yards were tough to come by in the second half until the game-tying drive.

Wisconsin took the lead by going 79 yards in 10 plays capped by Allen's 2-yard touchdown run to give UW a 17-14 edge with 7:47 left in the third quarter. The Badgers were unable to extend the lead, giving the Huskers a chance to get the game to OT.

TEAM STATISTICS FIRST DOWNS RUSHES-YARDS (NET) PASSING-YARDS (NET) Passes Att-Comp-Int TOTAL OFFENSE PLAYS-YARDS Fumble Returns-Yards Punt Returns-Yards Interception Returns-Yards Punts (Number-Avg) Fumbles-Lost Penalties-Yards Possession Time Third-Down Conversions Fourth-Down Conversions	NEB 19 40-195 169 23-15-1 63-364 0-0 2-6 1-23 0-0 5-35.2 1-0 7-54 31:20 5-12 1-3	WIS 19 40-156 160 28-18-0 68-316 0-0 2-29 4-81 1-0 5-46.3 0-0 4-45 28:36 7-15 1-3
Red-Zone Scores-Chances Sacks By: Number-Yards	1-1 2-9	2-2 2-10

RUSHING: WIS-Allen, Braelon 22-62; Mordecai, Tanner 9-51; Acker, Jackson 8-32; Pauling, Will 1-11. NEB-Purdy, Chubba 14-105; Johnson, Emmett 13-50; Grant, Anthony 12-45; Lloyd, Jaylen 1--5

PASSING: WIS-Mordecai, Tanner 18-28-0-160-1. **NEB-**Purdy, Chubba 15-23-1 169-1.

RECEIVING: WIS-Pauling, Will 8-79; Ashcraft, Tucker 3-15; Bell, Skyler 2-16; Burroughs, Quincy 2-15; Acker, Jackson 1-26; Anthony, Vinny 1-9; Dike, Chimere 1-0. NEB-Kemp, Billy 8-43; Fidone, Thomas 3-23; Coleman, Malachi 2-32; Lloyd, Jaylen 1-58; Bullock, Alex 1-13.

INTERCEPTIONS: WIS-Zachman Preston 1-0. NEB-None.

FUMBLES: WIS-None. NEB-Ives, Kwinten 1-0

TACKLES: WIS-Turner, Jordan 5-4. NEB-Buford Jr., Marques 9-1.