

SCORE BY QUARTERS

Team	1st	2nd	3rd	4th	Total
#17 Illinois	6	14	3	3	26
Nebraska	3	6	0	0	9

SCORING SUMMARY

Qtr	Time	Scoring Play	V-H
1st	12:33	ILL - #1 I.Williams 46 yd pass from #3 T.Devito (#98 F.Pinton kick missed), 5-75, 02:27	6-0
1st	01:49	NEB - #38 T.Bleekrode 26 yd FG, 9-73, 03:15	6-3
2nd	09:38	NEB - #83 T.Vokolek 56 yd pass from #11 C.Thompson (#38 T.Bleekrode kick blocked), 5-93, 02:24	6-9
2nd	06:03	ILL - #2 C.Brown 1 yd rush (#93 C.Griffin kick), 2-11, 00:28	13-9
2nd	00:23	ILL - #2 C.Brown 12 yd pass from #3 T.Devito (#93 C.Griffin kick), 11-72, 04:08	20-9
3rd	03:29	ILL - #93 C.Griffin 36 yd FG, 13-70, 07:27	23-9
4th	11:12	ILL - #93 C.Griffin 41 yd FG, 4-2, 02:00	26-9

TIME DETAILS

Kickoff time: 02:36 PM End of Game: 05:47 PM Total elapsed: 03:11

OFFICIALS

Referee: Greg Blum Umpire: Robert Colosimo Linesman: Daniel Richard Line judge: Vincent Winters Back judge: Michael Elliott Field judge: Gary Powers Side judge: LaShell Nelson Center judge: Mike Stumberg Replay Official: Tom Fiedler

WEATHER

Weather: Sunny 70 F Wind: South East 5 mph





FULL GAME

#17 ILLINOIS

RUSHING		Ν	lo.	Ga	in	Los	s I	Net	TD	L	.g	Avg
Chase Brown		;	32	15	52	3	1	149	1	2	21	4.7
Tommy Devito			6	4	4	7		37	0	1	8	6.2
Reggie Love III			6	1	3	1		12	0		5	2.0
Josh McCray			1	4	1	0		4	0		4	4.0
TEAM			2	C)	2		-2	0		0	-1.0
Isaiah Williams			1	C)	12		-12	0		0	-12.0
	Fotals	: 4	48	21	13	25	; 1	188	1	2	21	3.9
PASSING			(C-A	-1	Yd	ls	TD	L	ong	J	Sack
Tommy Devito			2	0-22	2-0	17	'9	2		46		1
Isaiah Williams				0-0-	0	0)	0		0		1
	Tota	ls:	2	0-22	2-0	17	'9	2		46		2
RECEIVING			TÆ	٩R	No.	Y	ards	s Y	AC	т	כ	Long
Isaiah Williams			9	Э	9		93	8	89	1		46
Chase Brown			3	3	3		13		6	1		12
Tip Reiman			3	3	2		39	;	32	0		20
Casey Washington			2	2	2		16		1	0		8
Luke Ford			-	1	1		15		8	0		15
Reggie Love III			-	1	1		3		3	0		3
Brian Hightower			-	1	1		3		6	0		3
Hank Beatty			-	1	1		-3		0	0		0
Pat Bryant			-	1	0		0		0	0		0
	Tota	ls:	2	2	20		179	1	45	2		46
PUNTING			No	b .	Yds	; /	٩vg	Lo	ong	In	20	ТВ
Hugh Robertson			6	6	264	- 4	4.0	5	52		2	2
	Tota	ls:	e	5	264	4	4.0	5	52		2	2
RETURNS		Pur	nt			Kic	kof	f		Int	erc	ept
	No	Yds	s I	Lg	No	Y	ds	Lg	Ν	<u> </u>	Yds	s Lg
Isaiah Williams	1	24	. :	24	0		0	0	C)	0	0
Jartavius Martin	0	0		0	0		0	0	1		0	0
Sydney Brown	0	0		0	0		0	0	2	2	47	37
Totals:	1	24		24	0		0	0	З	3	47	37
FIELD GOALS			C	Qtr	•	Tim	е	Di	ist		Re	sult
Caleb Griffin			З	Brd	(03:2	29	3	86		GC	DOD
Caleb Griffin			4	ŧth		11:1	2	4	1			DOD
KICKOFFS			Ν	о.	Y	ards	S	Avg	g	TE	3	OB
Caleb Griffin				6	;	385		64.	2	4		0
ALL-PURPOSE			R	ush	R	cv	KR	P	R	IR		Total
Chase Brown			1	49	1	3	0		0	0		162
Isaiah Williams			-	12	9	93	0	2	24	0		105
Sydney Brown				0		0	0		0	47	'	47
Tip Reiman				0	З	39	0		0	0		39
FUMBLES												

NEBRASKA

RUSHING			No.	Ga	ain	Loss	Net	T	D	Lg	Avg
Anthony Grant			12	6	62	1	61	()	22	5.1
Casey Thompson			2	1	0	0	10	()	7	5.0
Logan Smothers			2		7	1	6	()	7	3.0
TEAM			1	(0	2	-2	()	0	-2.0
Jaquez Yant			3		0	4	-4	()	0	-1.3
Chubba Purdy			5	ļ	5	16	-11	()	3	-2.2
	Tota	ls:	25	8	34	24	60	()	22	2.4
PASSING			C	-A-	l	Yds	TD	Ĺ	on	g	Sack
Casey Thompson			7-	15-	2	172	1		56		0
Chubba Purdy			3-	8-1	1	15	0		8		2
Logan Smothers			1-	-1-0)	1	0		1		0
	Tot	als:	11-	24	-3	188	1		56		2
RECEIVING			TAF	R	No.	Yard	s Y	AC	Т	D	Long
Anthony Grant			3		3	27		29	(0	19
Alante Brown			2		2	47		7	(C	32
Chancellor Brewington			3		2	45		52	(C	45
Travis Vokolek			3		1	56		39	•	1	56
Marcus Washington			2		1	8		5	(C	8
Nate Boerkircher			2		1	4		1	(C	4
Trey Palmer			7		1	1		0	(C	1
Brody Belt			1		0	0		0	(C	0
Rahmir Johnson			1		0	0		0	(C	0
	Tot	als:	24		11	188		133	-	1	56
PUNTING			No.		Yds	Avg	Lo	ong	h	n20	тв
Brian Buschini			6		289	48.2	1	55		1	0
	Tot	als:	6		289	48.2		55		1	0
RETURNS		Pu	nt		I	Kicko	ff		In	terc	ept
	No	Yd	s Lo	g	No	Yds	Lg	Ν	0	Yds	s Lg
Tommi Hill	0	0	0)	1	18	18	()	0	0
Zach Weinmaster	0	0	0)	1	14	14	()	0	0
Totals:	0	0	0)	2	32	18	0)	0	0
FIELD GOALS			Qt	r	т	ïme	D	ist		Re	sult
Timmy Bleekrode			1s	t	0	1:49		26	Т	GC	OD
KICKOFFS			No	-	Ya	rds	Av	g	Т	В	OB
Brendan Franke			3		1	95	65	.0	3	3	0
ALL-PURPOSE			Rus	sh	Rc	v K	R P	PR	IF	2	Total
Anthony Grant			6	1	27	7 0		0	C)	88
Travis Vokolek			0		56	6 0		0	C)	56
Alante Brown			0		47	7 0		0	C)	47
Chancellor Brewington			0		45	5 0		0	C)	45

#17 Illinois - Isaiah Williams 1-1

Nebraska - Anthony Grant 1-1





FULL GAME	ILL	NEB
FIRST DOWNS	18	9
Rushing	8	3
Passing	9	5
Penalty	1	1
NET YARDS RUSHING	188	60
Rushing Attempts	48	25
Average Per Rush	3.9	2.4
Rushing Touchdowns	1	0
Yards Gained Rushing	213	84
Yards Lost Rushing	25	24
NET YARDS PASSING	179	188
Completions-Attempts-Int	20-22-0	11-24-3
Average Per Attempt	8.1	7.8
Average Per Completion	9.0	17.1
Passing Touchdowns	2	1
TOTAL OFFENSE YARDS	367	248
Total offense plays	70	49
Average Gain Per Play	5.2	5.1
Fumbles: Number-Lost	1-1	1-1
Penalties: Number-Yards	8-72	3-30
PUNTS-YARDS	6-264	6-289
Average Yards Per Punt	44.0	48.2
Net Yards Per Punt	37.3	44.2
Inside 20	2	1
50+ Yards	2	3
Touchbacks	2	0
Fair catch	3	3
KICKOFF-YARDS	6-385	3-195
Average Yards Per Kickoff	64.2	65.0
Net Yards Per Kickoff	42.2	40
Touchbacks	4	3
Fair Catch Yards	0	0
Punt returns: Number-Yards-TD	1-24-0	0-0-0
Average Per Return	24.0	0.0
Kickoff returns: Number-Yds-TD	0-0-0	2-32-0
Average Per Return	0.0	16.0
nterceptions: Number-Yds-TD	3-47-0	0-0-0
Fumble Returns: Number-Yds-TD	0-0-0	0-0-0
Aliscellaneous Yards	3	0
Possession Time	38:13	21:47
1st Quarter	08:25	06:35
2nd Quarter	09:43	05:17
3rd Quarter	09:14	05:46
4th Quarter	10:51	04:09
Third-Down Conversions	7-15	2-12
Fourth-Down Conversions	0-0	0-0
Red-Zone Scores-Chances	3-3	1-1
Touchdowns	2-3	0-1
Field goals	1-3	1-1
Sacks By: Number-Yards	2-16	2-19
PAT Kicks	2-16	0-1
2Pts Conversions	0-0	0-0
Field Goals	2-2	1-1
Points off Turnover	13	0





FULL GAME #17 ILLINOIS

#	Name		Solo	Ast	Total	Sacks-Yds	TFL-Yds	FF	FR-Yds	Int-Yds	BrUp	Blks	QBH
30	Sydney Brown		4	2	6	0.0-0	1.5-2	0	0-0	2-47	0	0	0
21	Jartavius Martin		4	0	4	0.0-0	0.0-0	1	0-0	1-0	1	0	0
10	Tahveon Nicholson		3	1	4	0.0-0	0.0-0	0	0-0	0-0	0	0	0
88	Keith Randolph Jr.		3	1	4	0.0-0	1.0-1	0	0-0	0-0	0	1	0
49	Seth Coleman		2	1	3	0.0-0	0.5-1	0	0-0	0-0	2	0	0
5	Calvin Hart Jr.		1	2	3	0.0-0	0.0-0	0	0-0	0-0	0	0	0
4	Jer'Zhan Newton		2	0	2	1.0-10	1.0-10	0	1-0	0-0	0	0	0
31	Devon Witherspoon		2	0	2	0.0-0	0.0-0	0	0-0	0-0	0	0	0
90	Alec Bryant		2	0	2	0.0-0	1.0-2	0	0-0	0-0	0	0	0
6	Terrell Jennings		1	1	2	0.0-0	0.0-0	0	0-0	0-0	0	0	0
38	Isaac Darkangelo		1	0	1	0.0-0	0.0-0	0	0-0	0-0	0	0	1
7	Kendall Smith		1	0	1	0.0-0	0.0-0	0	0-0	0-0	0	0	0
39	Kenenna Odeluga		1	0	1	1.0-6	1.0-6	0	0-0	0-0	0	0	0
93	Calvin Avery		0	1	1	0.0-0	0.0-0	0	0-0	0-0	0	0	0
8	Tarique Barnes		0	1	1	0.0-0	0.0-0	0	0-0	0-0	0	0	0
91	Jamal Woods		0	1	1	0.0-0	0.0-0	0	0-0	0-0	0	0	1
42	Michael Marchese		0	1	1	0.0-0	0.0-0	0	0-0	0-0	0	0	0
		Totals	27	12	39	2.0-16	6.0-22	1	1-0	3-47	3	1	2

NEBRASKA

# 1	Name	Solo	Ast	Total	Sacks-Yds	TFL-Yds	FF	FR-Yds	Int-Yds	BrUp	Blks	QBH
28 L	_uke Reimer	5	4	9	0.0-0	0.5-1	0	0-0	0-0	0	0	0
1 N	Marques Buford Jr.	3	4	7	0.0-0	1.0-1	0	0-0	0-0	0	0	0
8 N	Vyles Farmer	2	5	7	0.0-0	0.0-0	0	0-0	0-0	0	0	0
23 I	saac Gifford	4	2	6	1.0-7	1.0-7	0	0-0	0-0	0	0	0
99 T	Ty Robinson	3	3	6	0.0-0	0.5-1	0	0-0	0-0	0	0	0
82 (Colton Feist	2	4	6	0.0-0	1.5-2	0	0-0	0-0	0	0	0
5 E	Eteva Mauga-Clements	1	5	6	0.0-0	0.5-0	0	0-0	0-0	0	0	0
6 (Quinton Newsome	2	2	4	1.0-12	2.5-16	0	1-0	0-0	0	0	0
13 N	Valcolm Hartzog	2	2	4	0.0-0	0.0-0	0	0-0	0-0	0	0	0
31 (Chris Kolarevic	1	3	4	0.0-0	0.0-0	0	0-0	0-0	0	0	0
44 C	Garrett Nelson	2	1	3	0.0-0	0.0-0	0	0-0	0-0	0	0	0
52 N	Mosai Newsom	1	2	3	0.0-0	0.0-0	0	0-0	0-0	0	0	0
2 (Caleb Tannor	1	2	3	0.0-0	0.0-0	0	0-0	0-0	0	0	0
32 (Ochaun Mathis	1	2	3	0.0-0	0.0-0	0	0-0	0-0	0	0	0
37 F	Phalen Sanford	1	1	2	0.0-0	0.0-0	0	0-0	0-0	0	0	0
10 J	Jimari Butler	0	2	2	0.0-0	0.5-0	0	0-0	0-0	0	0	0
72 N	Nash Hutmacher	0	2	2	0.0-0	0.0-0	0	0-0	0-0	0	0	0
15 E	Ernest Hausmann	0	2	2	0.0-0	0.0-0	0	0-0	0-0	0	0	0
33 J	Javin Wright	0	2	2	0.0-0	0.0-0	0	0-0	0-0	0	0	0
59 H	Henry Lutovsky	1	0	1	0.0-0	0.0-0	0	0-0	0-0	0	0	0
55 E	Brady Weas	0	1	1	0.0-0	0.0-0	0	0-0	0-0	0	0	0
57 E	Ethan Piper	0	1	1	0.0-0	0.0-0	0	0-0	0-0	0	0	0
82 (Chancellor Brewington	0	1	1	0.0-0	0.0-0	0	0-0	0-0	0	0	0
90 5	Stephon Wynn Jr.	0	1	1	0.0-0	0.0-0	0	0-0	0-0	0	0	0
	Totals	32	54	86	2.0-19	8.0-28	0	1-0	0-0	0	0	0





#17 ILLINOIS

Pos	##	OFFENSE	Pos	##	OFFENSE
WR	1	Williams, Isaiah	RB	10	Grant, Anthony
WR	13	Bryant, Pat	QB	11	Thompson, Casey
RB	2	Brown, Chase	WR	4	Brown, Alante
QB	3	Devito, Tommy	TE	49	Boerkircher, Nate
OL	54	Pearl, Julian	OL	54	Benhart, Bryce
OL	63	Palczewski, Alex	OL	57	Piper, Ethan
WR	7	Hightower, Brian	OL	59	Lutovsky, Henry
OL	72	Crisler, Zy	OL	69	Corcoran, Turner
OL	75	Pihlstrom, Alex	WR	7	Washington, Marcus
OL	78	Adams, Isaiah	OL	75	Hixson, Trent
TE	89	Reiman, Tip	TE	83	Vokolek, Travis
Pos	##	DEFENSE	Pos	##	DEFENSE
Pos DB	## 10	DEFENSE Nicholson, Tahveon	Pos DB	## 1	DEFENSE Buford Jr., Marques
		-			-
DB	10	Nicholson, Tahveon	DB	1	Buford Jr., Marques
DB LB	10 17	Nicholson, Tahveon Jacas, Gabe	DB DB	1 13	Buford Jr., Marques Hartzog, Malcolm
DB LB DB	10 17 21	Nicholson, Tahveon Jacas, Gabe Martin, Jartavius	DB DB LB	1 13 15	Buford Jr., Marques Hartzog, Malcolm Hausmann, Ernest
DB LB DB DB	10 17 21 30	Nicholson, Tahveon Jacas, Gabe Martin, Jartavius Brown, Sydney	DB DB LB LB	1 13 15 2	Buford Jr., Marques Hartzog, Malcolm Hausmann, Ernest Tannor, Caleb
DB LB DB DB DB	10 17 21 30 31	Nicholson, Tahveon Jacas, Gabe Martin, Jartavius Brown, Sydney Witherspoon, Devon	DB DB LB DB	1 13 15 2 23	Buford Jr., Marques Hartzog, Malcolm Hausmann, Ernest Tannor, Caleb Gifford, Isaac
DB LB DB DB DB DL	10 17 21 30 31 4	Nicholson, Tahveon Jacas, Gabe Martin, Jartavius Brown, Sydney Witherspoon, Devon Newton, Jer'Zhan	DB DB LB DB LB	1 13 15 2 23 28	Buford Jr., Marques Hartzog, Malcolm Hausmann, Ernest Tannor, Caleb Gifford, Isaac Reimer, Luke
DB LB DB DB DB DL LB	10 17 21 30 31 4 49	Nicholson, Tahveon Jacas, Gabe Martin, Jartavius Brown, Sydney Witherspoon, Devon Newton, Jer'Zhan Coleman, Seth	DB DB LB LB DB LB LB	1 13 15 2 23 28 44	Buford Jr., Marques Hartzog, Malcolm Hausmann, Ernest Tannor, Caleb Gifford, Isaac Reimer, Luke Nelson, Garrett
DB LB DB DB DB DL LB LB	10 17 21 30 31 4 49 5	Nicholson, Tahveon Jacas, Gabe Martin, Jartavius Brown, Sydney Witherspoon, Devon Newton, Jer'Zhan Coleman, Seth Hart Jr., Calvin	DB DB LB DB LB LB DB	1 13 15 2 23 28 44 6	Buford Jr., Marques Hartzog, Malcolm Hausmann, Ernest Tannor, Caleb Gifford, Isaac Reimer, Luke Nelson, Garrett Newsome, Quinton

NEBRASKA

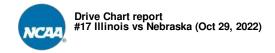
#17 Illinois

0-McCray, Josh, 1-Curry, Kionte, 14-Washington, Casey, 14-Scott, Xavier, 16-Vining, Peyton, 19-Robertson, Hugh, 2-Bailey, Matthew, 20-Strain, Tyler, 23-Love III, Reggie, 23-Edwards, TeRah, 24-Fedanzo, Nick, 28-Rosiek, Dylan, 32-Leitzsey, Tailon, 34-Meed, Ryan, 36-Hansen, Lane, 38-Darkangelo, Isaac, 39-Odeluga, Kenenna, 39-Hall, Aidan, 4-Thompson, Khmari, 42-Marchese, Michael, 43-Moore, Griffin, 48-Barnes, Bryce, 57-Kirts, Evan, 6-Jennings, Terrell, 6-Hollins, Ashton, 64-Kreutz, Josh, 66-Slaughter, Jordyn, 68-Barlev, Zachary, 7-Smith, Kendall, 70-Cronin, Tommy, 71-Whitenack, Hunter, 73-Gesky, Josh, 80-Beatty, Hank, 82-Ford, Luke, 85-Scott, Miles, 90-Bryant, Alec, 91-Woods, Jamal, 93-Griffin, Caleb, 94-McManus, Will, 98-Pinton, Fabrizio

Nebraska

0-Yant, Jaquez, 10-Butler, Jimari, 12-Brown, Omar, 14-Johnson, Rahmir, 16-Weinmaster, Zach, 17-Hahn, Ty, 2-Hill, Tommi, 21-Pola-Gates, Noa, 24-Moore, Brandon, 3-Palmer, Trey, 31-Kolarevic, Chris, 32-Mathis, Ochaun, 32-Belt, Brody, 33-Wright, Javin, 35-Bullock, John, 37-Sanford, Phalen, 38-Bleekrode, Timmy, 5-Mauga-Clements, Eteva, 52-Newsom, Mosai, 55-Weas, Brady, 56-Tagge, Grant, 58-Boerkircher, Ian, 6-Purdy, Chubba, 72-Hutmacher, Nash, 74-Banks, Brant, 77-Anthony, Hunter, 8-Smothers, Logan, 82-Brewington, Chancellor, 85-Liewer, Wyatt, 86-Rollins, AJ, 89-Martin, Oliver, 9-Singleton, DeShon, 90-Wynn Jr., Stephon, 91-Pieper, Cameron, 91-Drew, Devin, 92-Franke, Brendan, 95-Buschini, Brian, 97-Gunnerson, Blaise





#17 ILLINOIS

			Drive Sta	rted		Driv	ve Ended		Consu	imed
Team	Qtr	Spot	Time	Obtained	Spot	Time	He	ow lost	PI - Yds	TOP
ILL	1st	ILL25	15:00	Kickoff	NEB00	12:33	*TOL	JCHDOWN	5 - 75	02:27
ILL		ILL17	10:51	Interception	ILL23	08:41		Punt	3 - 6	02:10
ILL		ILL34	07:03	Punt	ILL41	05:04		Punt	3 - 7	01:59
ILL		ILL25	01:49	Kickoff	NEB39	12:02		Punt	9 - 36	04:47
ILL	2nd	ILL25	09:38	Kickoff	ILL23	07:29		Punt	32	02:09
ILL		NEB11	06:31	Interception	NEB00	06:03	*TOL	JCHDOWN	2 - 11	00:28
ILL		ILL28	04:31	Punt	NEB00	00:23	*TOL	JCHDOWN	11 - 72	04:08
ILL	3rd	ILL09	12:38	Punt	ILL23	11:51	F	umble	2 - 14	00:47
ILL		ILL12	10:56	Interception	NEB18	03:29	*FIE	LD GOAL	13 - 70	07:27
ILL		ILL27	01:00	Punt	NEB50	13:26		Punt	5 - 23	02:34
ILL	4th	NEB25	13:12	Fumble	NEB23	11:12	*FIE	LD GOAL	4 - 2	02:00
ILL		ILL23	09:32	Punt	ILL48	03:01		Punt	10 - 25	06:31
ILL		ILL37	00:46	Punt	ILL35	00:00	En	d of half	22	00:46
#17 Illinoi	is			Q1	Q2	Q3	Q4	H1	H2	Total
Time of po	ossession			08:25	09:43	09:14	10:51	18:08	20:05	38:13
3rd down d	conversions			2-5	1-2	2-4	2-4	3-7	4-8	7-15
Average fi	eld position			ILL25	ILL47	ILL16	ILL45	ILL35	ILL31	ILL33
4th down o	conversions			0-0	0-0	0-0	0-0	0-0	0-0	0-0

NEBRASKA

			Drive Starte	ed		Drive E	Ended	Consu	med
Team	Qtr	Spot	Time	Obtained	Spot	Time	How lost	PI - Yds	TOP
NEB	1st	NEB25	12:33	Kickoff	ILL31	10:51	Interception	6 - 44	01:42
NEB		NEB34	08:41	Punt	NEB39	07:03	Punt	3 - 5	01:38
NEB		NEB19	05:04	Punt	ILL08	01:49	*FIELD GOAL	9 - 73	03:15
NEB	2nd	NEB07	12:02	Punt	ILL00	09:38	*TOUCHDOWN	5 - 93	02:24
NEB		NEB30	07:29	Punt	NEB29	06:31	Interception	31	00:58
NEB		NEB25	06:03	Kickoff	NEB32	04:31	Punt	3 - 7	01:32
NEB		NEB25	00:23	Kickoff	NEB23	00:00	End of half	12	00:23
NEB	3rd	NEB25	15:00	Kickoff	NEB47	12:38	Punt	6 - 22	02:22
NEB		ILL23	11:51	Fumble	ILL23	10:56	Interception	3 - 0	00:55
NEB		NEB18	03:24	Kickoff	NEB26	01:00	Punt	4 - 8	02:24
NEB	4th	NEB20	13:26	Punt	NEB25	13:12	Fumble	1 - 5	00:14
NEB		NEB19	11:07	Kickoff	NEB25	09:32	Punt	3 - 6	01:35
NEB		NEB20	03:01	Punt	NEB08	00:46	Punt	312	02:15

Nebraska	Q1	Q2	Q3	Q4	H1	H2	Total
Time of possession	06:35	05:17	05:46	04:09	11:52	09:55	21:47
3rd down conversions	1-4	1-3	0-3	0-2	2-7	0-5	2-12
Average field position	NEB26	NEB22	NEB40	NEB20	NEB24	NEB30	NEB26
4th down conversions	0-0	0-0	0-0	0-0	0-0	0-0	0-0





			Drive Sta	rted		Drive I	Ended	Consu	med
Team	Qtr	Spot	Time	Obtained	Spot	Time	How lost	PI - Yds	TOP
ILL	1st	ILL25	15:00	Kickoff	NEB00	12:33	*TOUCHDOWN	5 - 75	02:27
NEB		NEB25	12:33	Kickoff	ILL31	10:51	Interception	6 - 44	01:42
ILL		ILL17	10:51	Interception	ILL23	08:41	Punt	3 - 6	02:10
NEB		NEB34	08:41	Punt	NEB39	07:03	Punt	3 - 5	01:38
ILL		ILL34	07:03	Punt	ILL41	05:04	Punt	3 - 7	01:59
NEB		NEB19	05:04	Punt	ILL08	01:49	*FIELD GOAL	9 - 73	03:15
ILL		ILL25	01:49	Kickoff	NEB39	12:02	Punt	9 - 36	04:47
NEB	2nd	NEB07	12:02	Punt	ILL00	09:38	*TOUCHDOWN	5 - 93	02:24
ILL		ILL25	09:38	Kickoff	ILL23	07:29	Punt	32	02:09
NEB		NEB30	07:29	Punt	NEB29	06:31	Interception	31	00:58
ILL		NEB11	06:31	Interception	NEB00	06:03	*TOUCHDOWN	2 - 11	00:28
NEB		NEB25	06:03	Kickoff	NEB32	04:31	Punt	3 - 7	01:32
ILL		ILL28	04:31	Punt	NEB00	00:23	*TOUCHDOWN	11 - 72	04:08
NEB		NEB25	00:23	Kickoff	NEB23	00:00	End of half	12	00:23
NEB	3rd	NEB25	15:00	Kickoff	NEB47	12:38	Punt	6 - 22	02:22
ILL		ILL09	12:38	Punt	ILL23	11:51	Fumble	2 - 14	00:47
NEB		ILL23	11:51	Fumble	ILL23	10:56	Interception	3 - 0	00:55
ILL		ILL12	10:56	Interception	NEB18	03:29	*FIELD GOAL	13 - 70	07:27
NEB		NEB18	03:24	Kickoff	NEB26	01:00	Punt	4 - 8	02:24
ILL		ILL27	01:00	Punt	NEB50	13:26	Punt	5 - 23	02:34
NEB	4th	NEB20	13:26	Punt	NEB25	13:12	Fumble	1 - 5	00:14
ILL		NEB25	13:12	Fumble	NEB23	11:12	*FIELD GOAL	4 - 2	02:00
NEB		NEB19	11:07	Kickoff	NEB25	09:32	Punt	3 - 6	01:35
ILL		ILL23	09:32	Punt	ILL48	03:01	Punt	10 - 25	06:31
NEB		NEB20	03:01	Punt	NEB08	00:46	Punt	312	02:15
ILL		ILL37	00:46	Punt	ILL35	00:00	End of half	22	00:46

1st Quarter

Nebraska wins toss and defers; ILL will receive; NEB will defend South end-zone.

#92 B.Franke kickoff 65 yards to the ILL00, Touchback.

#17 Illinois drive starts at 15:00

- 1-10 ILL25 No Huddle-Shotgun #2 C.Brown rush middle for 4 yards gain to the ILL29 (#23 I.Gifford).
- 2-6 ILL29 No Huddle-Shotgun #3 T.Devito pass complete deep right to #89 T.Reiman for 20 yards to the ILL49 (#23 I.Gifford), 1ST P1 DOWN.
- No Huddle-Shotgun #2 C.Brown rush middle for 1 yard gain to the ILL50 (#28 L.Reimer; #99 T.Robinson). 1-10 ILL49
- No Huddle-Shotgun #3 T.Devito rush middle for 4 yards gain to the NEB46, End Of Play. 2-9 ILL50
- 3-5 NEB46 No Huddle-Shotgun #3 T.Devito pass complete deep left to #1 I.Williams for 46 yards to the NEB00 TOUCHDOWN, clock P2 12:33, 1ST DOWN.

NEB03 #98 F.Pinton kick attempt failed (H: #19 H.Robertson, LS: #36 L.Hansen). #

17	Illir	nois	6,	Neb	raska 0.	
-			-	,	<u> </u>	

		#17 mmois 0, Nebraska 0.	
		5 plays, 75 yards, 02:27	
		#93 C.Griffin kickoff 65 yards to the NEB00, Touchback.	
Nebr	aska dri	ve starts at 12:33	
1-10	NEB25	No Huddle-Shotgun #11 C.Thompson pass complete deep right to #10 A.Grant for 19 yards to the NEB44 (#49 S.Coleman),	P1
		1ST DOWN.	
1-10	NEB44	No Huddle-Shotgun #11 C.Thompson rush middle for 3 yards gain to the NEB47 (#93 C.Avery; #8 T.Barnes).	
2-7	NEB47	No Huddle-Shotgun #10 A.Grant rush right for 22 yards gain to the ILL31 (#30 S.Brown; #10 T.Nicholson), 1ST DOWN.	R2
1-10	ILL31	No Huddle-Shotgun #11 C.Thompson pass incomplete short left to #3 T.Palmer.	
-	ILL31	No Huddle-Shotgun #11 C.Thompson pass incomplete short middle to #83 T.Vokolek broken up by #49 S.Coleman.	
	ILL31	No Huddle-Shotgun #11 C.Thompson pass intercepted by #21 J.Martin at ILL17, End Of Play.	
		6 plays, 44 yards, 01:42	
#17 I	llinois d	rive starts at 10:51	
	ILL17	PENALTY ILL False Start (#75 A.Pihlstrom) 5 yards from ILL17 to ILL12. NO PLAY.	
-	ILL12	No Huddle-Shotgun #3 T.Devito pass complete short left to #1 I.Williams for 1 yard loss to the ILL11 (#1 M.Buford Jr.).	
-	ILL11	No Huddle-Shotgun #2 C.Brown rush middle for 6 yards gain to the ILL17 (#8 M.Farmer).	
	ILL17	No Huddle-Shotgun #3 T.Devito pass complete short left to #1 I.Williams for 6 yards to the ILL23 (#28 L.Reimer).	
	ILL23	#19 H.Robertson punt 43 yards to the NEB34 fair catch by #3 T.Palmer at NEB34.	
• •	0	3 plays, 6 yards, 02:10	
Nebr	aska dri	ve starts at 08:41	
1-10	NFB34	No Huddle-Shotgun #11 C.Thompson pass incomplete short left to #32 B.Belt.	
		No Huddle-Shotgun #10 A.Grant rush right for 4 yards gain to the NEB38 (#4 J.Newton).	
		No Huddle-Shotgun #11 C.Thompson pass complete short right to #10 A.Grant for 1 yard to the NEB39 (#31	
00	NEBOO	D.Witherspoon).	
4-5	NFB39	#95 B.Buschini punt 51 yards to the ILL10 #1 I.Williams return 24 yards to the ILL34 (#55 B.Weas; #23 I.Gifford).	
	NEBOU	3 plays, 5 yards, 01:38	
#17 I	llinois d	rive starts at 07:03	
	ILL34	No Huddle-Shotgun #0 J.McCray rush left for 4 yards gain to the ILL38 (#31 C.Kolarevic; #82 C.Feist).	
-	ILL38	No Huddle-Shotgun #3 T.Devito pass complete short right to #80 H.Beatty for 3 yards loss to the ILL35 (#6 Q.Newsome).	
-	ILL35	No Huddle-Shotgun #3 T.Devito rush right for 6 yards gain to the ILL41, out of bounds at ILL41.	
	ILL41	#19 H.Robertson punt 40 yards to the NEB19 fair catch by #89 O.Martin at NEB19.	
- -0	16641	<i>a plays. 7 yards. 01:59</i>	
Nebr	aska dri	ve starts at 05:04	
		No Huddle-Shotgun #10 A.Grant rush right for 1 yard gain to the NEB20 (#88 K.Randolph Jr.; #5 C.Hart Jr.).	
2-9		No Huddle-Shotgun #10 A.Grant fush right for 1 yard gain to the NEB20 (#86 K.Randolph 31., #5 C.Hart 31.). No Huddle-Shotgun #11 C.Thompson pass complete short left to #49 N.Boerkircher for 4 yards to the NEB24 (#5 C.Hart	
2-9		No huddle-onolgun #11 0. moltipson pass complete short leit to #49 N.DoerNicher for 4 yards to the NED24 (#5 C.Halt	

		Jr.).	
3-5	NEB24	No Huddle-Shotgun #11 C.Thompson pass complete deep middle to #4 A.Brown for 15 yards to the NEB39 (#38	P3
		I.Darkangelo), 1ST DOWN.	
1-10	NEB39	No Huddle-Shotgun #11 C.Thompson pass incomplete short right to #3 T.Palmer.	
2-10	NEB39	No Huddle-Shotgun #11 C.Thompson pass complete deep left to #82 C.Brewington for 45 yards to the ILL16 (#31	P4
		D.Witherspoon), 1ST DOWN.	
1-10	ILL16	No Huddle-Shotgun #11 C.Thompson pass incomplete short left to #83 T.Vokolek QB hurried by #91 J.Woods.	
2-10	ILL16	No Huddle #10 A Grant rush middle for 8 yards gain to the ILL08 (#21 J.Martin).	
3-2	ILL08	No Huddle #10 A Grant rush middle for 0 yards to the ILL08 (#90 A Bryant).	
4-2	ILL08	#38 T.Bleekrode field goal attempt from 26 yards GOOD (H: #95 B.Buschini, LS: #91 C.Pieper), clock 01:49.	
		#17 Illinois 6, Nebraska 3.	

9 plays, 73 yards, 03:15

#92 B.Franke kickoff 65 yards to the ILL00, Touchback.

#17 Illinois drive starts at 01:49 1-10 ILL25 No Huddle-Shotgun #3 T.Devito pass complete deep right to #89 T.Reiman for 19 yards to the ILL44 (#6 Q.Newsome; #8 P3 M.Farmer), 1ST DOWN.

No Huddle-Shotgun #2 C.Brown rush middle for 2 yards gain to the ILL46 (#31 C.Kolarevic). 1-10 ILL44

No Huddle-Shotgun #3 T.Devito pass complete deep left to #1 I.Williams for 12 yards to the NEB42 (#1 M.Buford Jr.), 1ST P4 2-8 ILL46 DOWN.

1-10 NEB42 No Huddle-Shotgun #2 C.Brown rush left for 1 yard gain to the NEB41 (#28 L.Reimer), out of bounds. (12:13) Timeout by ILL.

	Time				owns		Conve	ersions			
Summary	Score	Poss	R	Р	Х	т	3rd	4td	Rushing	Passing	Penalties
#17 Illinois	6	08:25	0	4	0	4	1-3	0-0	8-28	7-7-0-99	1-5
Nebraska	3	06:35	1	3	0	4	1-4	0-0	6-38	5-11-1-84	0-0





FIRST QUARTER									I	_L				NEB			
Score										6				3			
FIRST DOWNS										4							
RUSHES-YARDS (NE	T)								8-	6-38							
PASSING YDS (NET)									ç	84							
Passes Cmp-Att-Int									7-7-0					5-11-	1		
TOTAL OFFENSE PL	AYS-YAF	RDS							15-			17-12	2				
Fumble Returns-Yards									0	-0				0-0			
Punt Returns-Yards									1-	24				0-0			
Kickoff Returns-Yards									0	-0				0-0			
Interception Returns-Y	ards								1	-0				0-0			
Punts (Number-Avg)									2-4	1.5				1-51.	0		
Fumbles-Lost									0	-0		0-0					
Penalties-Yards									1	-5			0-0				
Possession Time									08	:25				06:35	5		
Third-Down Conversion	าร								1 (of 3				1 of 4	1		
Fourth-Down Conversion	ons								0 0	of 0				0 of ()		
Red-Zone Scores-Char	nces								0	-0				1-1			
	#1	17 ILL	INOIS							1	IEBR	ASKA					
Rushing	No.	Gain	Loss	Net	TD	Lg	Avg		Rushing	No.	Gain	Loss	Net	TD	Lg	Avg	
Chase Brown	5	14	0	14	0	6	2.8		Anthony Grant	5	35	0	35	0	22	7.0	
Tommy Devito	2	10	0	10	0	6	5.0		Casey Thompson	1	3	0	3	0	3	3.0	
Josh McCray	1	4	0	4	0	4	4.0										
Passing	C-A-I	Y	′ds T	D	Long		Sack		Passing	C-A	-1	Yds	TD	Lon	g	Sack	
Tommy Devito	7-7-0		99	1	46		0		Casey Thompson	5-11	-1	84	0	45		0	
Receiving	TAR	No.	Yards	YA		ГD	Long		Receiving	TAR	No.	Yards		-	TD	Long	
Isaiah Williams	4	4	63	62		1	46		Anthony Grant	2	2	20	1		0	19	
Tip Reiman	2	2	39	32	2	0	20		Chancellor Brewington	1	1	45	5	2	0	45	
Hank Beatty	1	1	-3	0)	0	0		Alante Brown	1	1	15	-	l	0	15	
									Nate Boerkircher	1	1	4	1		0	4	
Punting	No.	Yds	Avg	Lon	ng	In20	ТВ		Punting	No.	Yds	Avg	Lor	ıg	In20	ТВ	
Hugh Robertson	2	83	41.5	43	3	1	0		Brian Buschini	1	51	51.0	51		0	0	
Punt Returns	No.		Yards	٦	TD	L	ong		Punt Returns	No.		Yards		ΓD	L	ong	
Isaiah Williams	1		24		0		24										
Kick Returns	No.		Yards	٦	TD	L	ong		Kick Returns	No.		Yards		ГD	L	ong	
Tackles	UA-A	4	Total	ę	Sacks		TFL		Tackles	UA-	A	Total	:	Sacks		TFL	
Calvin Hart Jr.	1-1		2		0.0		0.0		Isaac Gifford	2-1		3		0.0		0.0	
Devon Witherspoon	2-0		2		0.0		0.0		Luke Reimer	2-1		3		0.0		0.0	
Alec Bryant	1-0		1		0.0		0.0		Chris Kolarevic 1-1 2					0.0		0.0	
Calvin Avery	0-1		1		0.0		0.0		Marques Buford Jr.	2-0)	2		0.0		1.0	
Qtr Time Scoring F	Play															V-H	
1st 12:33 ILL - #1 I.	Williams 4	46 yd p	ass from	#3 T.D	Devito (#98 F	.Pinton ki	ck mi	ssed), 5-75, 02:27							6-0	
1st 01:49 NEB - #38		roda 26	vd FG 9	-73 03	₹•15											6-3	





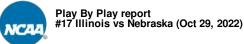
2nd Quarter	
 2-9 NEB41 No Huddle-Shotgun #2 C.Brown rush middle for 8 yards gain to the NEB33 (#8 M.Farmer; #1 M.Buford Jr.). 3-1 NEB33 No Huddle-Shotgun #2 C.Brown rush middle for 8 yards gain to the NEB25 (#8 M.Farmer; #52 M.Newsom), 1ST DOWN. 1-10 NEB25 No Huddle-Shotgun #3 T.Devito rush middle for 0 yards to the NEB25 (#44 G.Nelson). 2-10 NEB25 No Huddle-Shotgun #3 T.Devito pass complete short left to #1 I.Williams for 3 yards to the NEB22 (#28 L.Reimer; #2 	R5
C.Tannor). 3-7 NEB22 No Huddle-Shotgun #1 I.Williams sacked for loss of 12 yards to the NEB34 (#6 Q.Newsome).	
 (12:13) Timeout by ILL. 4-19 NEB34 PENALTY ILL False Start (#71 H.Whitenack) 5 yards from NEB34 to NEB39. NO PLAY. 4-24 NEB39 #19 H.Robertson punt 32 yards to the NEB07. 	
9 plays, 36 yards, 04:47	
 Nebraska drive starts at 12:02 1-10 NEB07 No Huddle-Shotgun #0 J.Yant rush left for 2 yards loss to the NEB05 (#30 S.Brown; #49 S.Coleman). 2-12 NEB05 No Huddle-Shotgun #11 C.Thompson pass complete deep left to #4 A.Brown for 32 yards to the NEB37 (#21 J.Martin), 1ST DOWN. 	P5
 1-10 NEB37 No Huddle-Shotgun #0 J.Yant rush middle for 0 yards to the NEB37 (#49 S.Coleman). 2-10 NEB37 No Huddle-Shotgun #11 C.Thompson rush left for 7 yards gain to the NEB44, out of bounds at NEB44. 3-3 NEB44 No Huddle-Shotgun #11 C.Thompson pass complete deep left to #83 T.Vokolek for 56 yards to the ILL00 TOUCHDOWN, clock 09:38, 1ST DOWN. 	P6
ILL #30 S.Brown at ILL01 #30 S.Brown return 3 yards to the ILL04 (#95 B.Buschini).	
#17 Illinois 6, Nebraska 9.	
<i>5 plays, 93 yards, 02:24</i> #92 B.Franke kickoff 65 yards to the ILL00, Touchback.	
#17 Illinois drive starts at 09:38	
 1-10 ILL25 No Huddle-Shotgun #2 C.Brown rush left for 1 yard loss to the ILL24 (#28 L.Reimer; #10 J.Butler). 2-11 ILL24 No Huddle-Shotgun #3 T.Devito pass complete short right to #1 I.Williams for 6 yards to the ILL30 (#1 M.Buford Jr.; #23 I.Gifford). 	
 3-5 ILL30 No Huddle-Shotgun #3 T.Devito sacked for loss of 7 yards to the ILL23 (#23 I.Gifford). 4-12 ILL23 #19 H.Robertson punt 47 yards to the NEB30 fair catch by #3 T.Palmer at NEB30. 3 plays2 yards. 02:09 	
Nebraska drive starts at 07:29	
 1-10 NEB30 No Huddle-Shotgun #11 C.Thompson pass incomplete short left to #14 R.Johnson. 2-10 NEB30 No Huddle-Shotgun #10 A.Grant rush right for 1 yard loss to the NEB29 (#30 S.Brown). (06:45) Timeout by NEB. 	
3-11 NEB29 No Huddle-Shotgun #11 C.Thompson pass intercepted by #30 S.Brown at NEB48 broken up by #49 S.Coleman #30 S.Brown return 37 yards to the NEB11 (#57 E.Piper; #82 C.Brewington). 3 plays, -1 yards, 00:58	
#17 Illinois drive starts at 06:31	De
 1-10 NEB11 No Huddle-Shotgun #2 C.Brown rush middle for 10 yards gain to the NEB01 (#28 L.Reimer), 1ST DOWN. 1-G NEB01 No Huddle-Shotgun #2 C.Brown rush middle for 1 yard gain to the NEB00 TOUCHDOWN, clock 06:03. NEB03 #93 C.Griffin kick attempt good (H: #19 H.Robertson, LS: #36 L.Hansen). 	R6
#17 Illinois 13, Nebraska 9.	
<i>2 plays, 11 yards, 00:28</i> #93 C.Griffin kickoff 65 yards to the NEB00, Touchback. Nebraska drive starts at 06:03	
 1-10 NEB25 No Huddle-Shotgun #8 L.Smothers pass complete short right to #3 T.Palmer for 1 yard to the NEB26 (#10 T.Nicholson). 2-9 NEB26 No Huddle-Shotgun #8 L.Smothers rush right for 7 yards gain to the NEB33 (#30 S.Brown), out of bounds. 3-2 NEB33 No Huddle-Shotgun #8 L.Smothers rush left for 1 yard loss to the NEB32 (#88 K.Randolph Jr.). 4-3 NEB32 #95 B.Buschini punt 40 yards to the ILL28 fair catch by #1 I.Williams at ILL28. 	
<i>3 plays, 7 yards, 01:32</i> #17 Illinois drive starts at 04:31	
1-10 ILL28 No Huddle-Shotgun #2 C.Brown rush middle for 9 yards gain to the ILL37 (#2 C.Tannor; #31 C.Kolarevic).	
 2-1 ILL37 No Huddle-Shotgun #2 C.Brown rush middle for 5 yards gain to the ILL42 (#99 T.Robinson), 1ST DOWN. 1-10 ILL42 No Huddle-Shotgun #2 C.Brown rush right for 21 yards gain to the NEB37 (#28 L.Reimer), 1ST DOWN. 	R7 R8
 1-10 NEB37 No Huddle-Shotgun #23 R.Love III rush right for 2 yards gain to the NEB35 (#44 G.Nelson; #72 N.Hutmacher). 2-8 NEB35 No Huddle-Shotgun #3 T.Devito pass complete short left to #14 C.Washington for 8 yards to the NEB27, End Of Play, 1ST 	P9
DOWN. 1-10 NEB27 No Huddle-Shotgun #23 R.Love III rush left for 5 yards gain to the NEB22 (#72 N.Hutmacher; #5 E.Mauga-Clements). 2-5 NEB22 No Huddle-Shotgun #2 C.Brown rush right for 3 yards gain to the NEB19 (#1 M.Buford Jr.; #5 E.Mauga-Clements). 3-2 NEB19 No Huddle-Shotgun #2 C.Brown rush middle for 2 yards gain to the NEB17 (#99 T.Robinson), 1ST DOWN.	R10
(00:34) Timeout by ILL. 1-10 NEB17 No Huddle-Shotgun #3 T.Devito pass complete deep right to #82 L.Ford for 15 yards to the NEB02, End Of Play PENALTY ILL Illegal Block in Back (#89 T.Reiman) 10 yards from NEB02 to NEB12.	
 1-5 NEB12 No Huddle-Shotgun #3 T.Devito pass incomplete short right to #13 P.Bryant. 2-5 NEB12 No Huddle-Shotgun #3 T.Devito pass complete deep right to #2 C.Brown for 12 yards to the NEB00 TOUCHDOWN, clock 	P11
00:23, 1ST DOWN. NEB03 #93 C.Griffin kick attempt good (H: #19 H.Robertson, LS: #36 L.Hansen).	
#17 Illinois 20, Nebraska 9.	
11 plays 72 yards 04:08	

#17 Illinois 20, Nebraska 9. 11 plays, 72 yards, 04:08

#93 C.Griffin kickoff 65 yards to the NEB00, Touchback. Nebraska drive starts at 00:23 1-10 NEB25 Kneel down by Nebraska at NEB23 for loss of 2 yards.

1 plays, -2 yards, 00:23

POWERED BY **Senius sports**



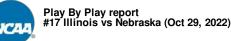
	Time				owns		Conve	ersions			
Summary	Score	Poss	R	Р	Х	Т	3rd	4td	Rushing	Passing	Penalties
#17 Illinois	14	09:43	5	2	0	7	2-4	0-0	15-54	5-6-0-44	2-15
Nebraska	6	05:17	0	2	0	2	1-3	0-0	7-8	3-5-1-89	0-0





SECOND QUARTER									ILL				NEE	3	
Score									14				6		
FIRST DOWNS									7				2		
RUSHES-YARDS (NE	T)								15-54				7-8		
PASSING YDS (NET))								44				89		
Passes Cmp-Att-Int									5-6-0				3-5-	1	
TOTAL OFFENSE PL	AYS-YAF	RDS							21-98				12-9	7	
Fumble Returns-Yards	3								0-0				0-0		
Punt Returns-Yards									0-0				0-0		
Kickoff Returns-Yards									0-0				0-0		
Interception Returns-Y	'ards								1-37				0-0		
Punts (Number-Avg)									2-39.5				1-40	0	
Fumbles-Lost									0-0				0-0	-	
Penalties-Yards									2-15				0-0		
Possession Time									09:43				05:1		
Third-Down Conversion	ns								2 of 4				1 of		
Fourth-Down Conversion	-								0 of 0				0 of	-	
Red-Zone Scores-Cha									2-2				0-0		
			INOIS							IEBR/			0-0		
Rushing		Gain	Loss	Net	TD	Lg	Avg	Rushing	No.	Gain	Loss	Net	TD	Lg	Av
Chase Brown	10	67	1	66	1	21	6.6	Casey Thompson	1	7	0	7	0	<u>_</u> 7	7.
Reggie Love III	2	7	0	7	0	5	3.5	Logan Smothers	2	7	1	6	0	7	3.
Tommy Devito	2	0	7	-7	0	0	-3.5	Anthony Grant	1	0	1	-1	0	0	-1.
Isaiah Williams	1	0	12	-12	0	0	-3.5	Jaquez Yant	2	0	2	-2	0	0	-1.
Passing	C-A-I	-		-12 [D		-	Sack	Passing	2 C-A-I	-	_	-2 TD	Lon	-	Sack
•	5-6-0			1	Long 15	J	1	<u> </u>	2-4-1		us 88	1	56	y	
Tommy Devito					0		1	Casey Thompson			00 1				0
Isaiah Williams	0-0-0		-	0	-			Logan Smothers	1-1-0		-	0	1		0
Receiving	TAR	No.	Yards			TD	Long	Receiving	TAR	No.	Yards		AC	TD	Lon
Isaiah Williams	2	2	9		1	0	6	Travis Vokolek	1	1	56		9	1	56
Luke Ford	1	1	15	8	-	0	15	Alante Brown	1	1	32		3	0	32
Chase Brown	1	1	12		1	1	12	Trey Palmer	1	1	1)	0	1
Casey Washington	1	1	8	()	0	8	Rahmir Johnson	1	0	0	()	0	0
Punting	No.	Yds	Avg	Lor	-	In20	TB	Punting	No.	Yds	Avg	Loi	-	In20	TE
Hugh Robertson	2	79	39.5	47	7	1	0	Brian Buschini	1	40	40.0	40)	0	0
Punt Returns	No.		Yards		TD	L	.ong	Punt Returns	No.		Yards		TD	L	.ong
Kick Returns	No.		Yards		TD	L	.ong	Kick Returns	No.		Yards		TD	L	.ong
Tackles	UA-A	4	Total	:	Sacks		TFL	Tackles	UA	-A	Total		Sacks	6	TFL
Sydney Brown	2-1		3		0.0		1.5	Luke Reimer	2-	2	4		0.0		0.5
Seth Coleman	1-1		2		0.0		0.5	Marques Buford Jr.	0-	3	3		0.0		0.0
Jartavius Martin	1-0		1		0.0		0.0	Caleb Tannor	0-	2	2		0.0		0.0
Keith Randolph Jr.	1-0		1		0.0		1.0	Eteva Mauga-Cleme	nts 0-	2	2		0.0		0.0
Qtr Time Scoring I	Play														V-
-	-	ek 56 v	vd pass fr	om #1 ⁻	1 C.Th	ompso	on (#38 T.E	leekrode kick blocked), 5-	93, 02:24						0-0
2nd 06:03 ILL - #2 C		-				· ·			,						7-6
2nd 00:23 ILL - #2 C		-), 11-72, 04:08							, 14
		- , , , , ,		5				,, , L , 01.00							1-7





R7

3rd Quarter

#93 C.Griffin kickoff 65 yards to the NEB00, Touchback.

Nebraska drive starts at 15:00

- 1-10 NEB25 No Huddle-Shotgun #6 C.Purdy pass complete short right to #10 A.Grant for 7 yards to the NEB32 (#88 K.Randolph Jr.).
- NEB32 No Huddle-Shotgun #6 C.Purdy rush left for 3 yards gain to the NEB35, End Of Play, 1ST DOWN. 2-3
- 1-10 NEB35 No Huddle-Shotgun #6 C.Purdy rush right for 2 yards gain to the NEB37, End Of Play PENALTY ILL Personal Foul (#30 X8 S.Brown) 15 yards from NEB37 to ILL48, 1ST DOWN.
- 1-10 ILL48 No Huddle #6 C.Purdy pass incomplete short right to #82 C.Brewington broken up by #21 J.Martin.
- 2-10 ILL48 PENALTY NEB False Start (#75 T.Hixson) 5 yards from ILL48 to NEB47. NO PLAY.
- 2-15 NEB47 No Huddle-Shotgun #6 C.Purdy pass incomplete short right to #3 T.Palmer.
- 3-15 NEB47 No Huddle-Shotgun #10 A.Grant rush middle for 0 yards to the NEB47 (#5 C.Hart Jr.; #91 J.Woods).

4-15 NEB47 #95 B.Buschini punt 44 yards to the ILL09.

6 plays, 22 yards, 02:22

#17 Illinois drive starts at 12:38

- 1-10 ILL09 No Huddle-Shotgun #2 C.Brown rush middle for 8 yards gain to the ILL17 (#8 M.Farmer; #15 E.Hausmann).
- No Huddle-Shotgun #3 T.Devito pass complete short left to #1 I.Williams for 6 yards to the ILL23 fumbled by #1 I.Williams at 2-2 ILL17 ILL23 recovered by NEB #6 Q.Newsome at ILL23, End Of Play.

2 plays, 14 yards, 00:47

Nebraska drive starts at 11:51

- No Huddle-Shotgun #6 C.Purdy pass incomplete short left to #3 T.Palmer. 1-10 ILL23
- No Huddle-Shotgun #6 C.Purdy rush left for 0 yards to the ILL23 (#7 K.Smith). 2-10 ILL23
- No Huddle-Shotgun #6 C.Purdy pass intercepted by #30 S.Brown at ILL14 QB hurried by #38 I.Darkangelo #30 S.Brown 3-10 ILL23

return 10 yards to the ILL24 (#59 H.Lutovsky) PENALTY ILL Personal Foul (#93 C.Avery) 12 yards from ILL24 to ILL12. 3 plays, 0 yards, 00:55

#17 Illinois drive starts at 10:56

- 1-10 ILL12 No Huddle-Shotgun #2 C.Brown rush left for 1 yard gain to the ILL13 (#8 M.Farmer; #28 L.Reimer).
- ILL13 No Huddle-Shotgun #2 C.Brown rush middle for 5 yards gain to the ILL18 (#82 C.Feist; #13 M.Hartzog). 2-9
- No Huddle-Shotgun #3 T.Devito pass complete short left to #14 C.Washington for 8 yards to the ILL26 (#13 M.Hartzog), P12 3-4 ILL18 1ST DOWN.
- 1-10 ILL26 No Huddle-Shotgun #2 C.Brown rush left for 5 yards gain to the ILL31 (#23 I.Gifford).
- 2-5 ILL31 No Huddle-Shotgun #3 T.Devito pass complete short right to #23 R.Love III for 3 yards to the ILL34 (#28 L.Reimer).
- ILL34 No Huddle-Shotgun #3 T.Devito pass complete short left to #7 B.Hightower for 3 yards to the ILL37 (#1 M.Buford Jr.; #15 P13 3-2 E.Hausmann), 1ST DOWN. R14
- 1-10 ILL37 No Huddle-Shotgun #2 C.Brown rush middle for 17 yards gain to the NEB46 (#2 C.Tannor), 1ST DOWN.
- 1-10 NEB46 No Huddle-Shotgun #2 C.Brown rush middle for 2 yards loss to the NEB48 (#82 C.Feist).
- No Huddle-Shotgun #3 T.Devito rush middle for 1 yard gain to the NEB47 (#1 M.Buford Jr.) PENALTY ILL Holding declined 2-12 NEB48 ILL Holding (#78 I.Adams) 10 yards from NEB48 to ILL42. NO PLAY
- No Huddle-Shotgun #3 T.Devito rush left for 16 yards gain to the NEB42, out of bounds at NEB42 PENALTY NEB Personal 2-22 ILL42 X15 Foul (#28 L.Reimer) 15 yards from NEB42 to NEB27, 1ST DOWN.
- 1-10 NEB27 No Huddle-Shotgun #2 C.Brown rush middle for 3 yards gain to the NEB24 (#1 M.Buford Jr.).
- (04:55) Timeout by NEB.

No Huddle-Shotgun #2 C.Brown rush right for 3 yards gain to the NEB21 (#5 E.Mauga-Clements; #52 M.Newsom). 2-7 NEB24

- NEB21 No Huddle-Shotgun #2 C.Brown rush middle for 3 yards gain to the NEB18 (#5 E.Mauga-Clements; #10 J.Butler). 3-4
- NEB18 #93 C.Griffin field goal attempt from 36 yards GOOD (H: #19 H.Robertson, LS: #36 L.Hansen), clock 03:29 4-1

#17 Illinois 23, Nebraska 9. 13 plays, 70 yards, 07:27

#93 C.Griffin kickoff 65 yards to the NEB00 #2 T.Hill return 18 yards to the NEB18 (#6 T.Jennings).

Nebraska drive starts at 03:24

1-10 NEB18 No Huddle-Shotgun #10 A.Grant rush middle for 10 yards gain to the NEB28 (#10 T.Nicholson), 1ST DOWN, PENALTY NEB R9 Holding (#7 M.Washington) 10 yards from NEB28 to NEB18.

- 1-10 NEB18 No Huddle-Shotgun #10 A.Grant rush left for 0 yards to the NEB18 (#30 S.Brown).
- 2-10 NEB18 No Huddle-Shotgun #10 A.Grant rush middle for 8 yards gain to the NEB26 (#10 T.Nicholson).
- 3-2 NEB26 No Huddle-Shotgun #6 C.Purdy pass complete short left to #82 C.Brewington for 0 yards to the NEB26 (#21 J.Martin).
- NEB26 #95 B.Buschini punt 47 yards to the ILL27 fair catch by #1 I.Williams at ILL27. 4-2
 - 4 plays, 8 yards, 02:24

#17 Illinois drive starts at 01:00

1-10 ILL27 No Huddle-Shotgun #23 R.Love III rush middle for 3 yards gain to the ILL30 (#90 S.Wynn Jr.; #32 O.Mathis). The previous play is under review. The ruling on the field is confirmed.

2-7 ILL30 No Huddle-Shotgun #3 T.Devito rush right for 18 yards gain to the ILL48, out of bounds at ILL48, 1ST DOWN. R16

		1st D	owns		Conve	rsions					
Summary	Score	Poss	R	Р	Х	Т	3rd	4td	Rushing	Passing	Penalties
#17 Illinois	3	09:14	2	2	1	5	2-3	0-0	12-80	4-4-0-20	3-37
Nebraska	0	05:46	2	0	1	3	0-3	0-0	7-23	2-6-1-7	3-30





Score FIRST DOWNS RUSHES-YARDS (NET) PASSING YDS (NET) PASSING YDS (NET) PASSING YDS (NET) Passes Cmp-Att-Int TOTAL OFFENSE PLAYSYRDS Fumble Returns-Yards Fumble Returns-Yards Number-Avg) Further returns-Yards Pounts (Number-Avg) Fumbles-Lost Possession Time Third-Down Conversions Fourth-Down Conversions Fourth-Down Conversions Fourth-Down Conversions Faster FILLINCIS Rushing No. Gain Loss Part Rushing Charles Er FILLINCIS Rushing No. Gain Loss Arthony Grant Charles Er FILLINCIS Further State State Fourth-Down Conversions State State <th c<="" th=""><th>3 5 12-80 20 4-4-0 16-100 0-0 0-0 0-0 1-10 0-0.0 1-1 3-37 09:14 2 of 3 0 of 0 1-1 No.</th><th>NEBR Gain 18 5</th><th>Loss 0</th><th></th><th>0 3 7-23 7 2-6-1 13-30 0-0 0-0 1-18 0-0 2-45.5 0-0 3-30 0-2 -45.5 0-0 3-30 05:46 0 of 3 0 of 0 0-0 TD</th><th>Lg</th><th></th></th>	<th>3 5 12-80 20 4-4-0 16-100 0-0 0-0 0-0 1-10 0-0.0 1-1 3-37 09:14 2 of 3 0 of 0 1-1 No.</th> <th>NEBR Gain 18 5</th> <th>Loss 0</th> <th></th> <th>0 3 7-23 7 2-6-1 13-30 0-0 0-0 1-18 0-0 2-45.5 0-0 3-30 0-2 -45.5 0-0 3-30 05:46 0 of 3 0 of 0 0-0 TD</th> <th>Lg</th> <th></th>	3 5 12-80 20 4-4-0 16-100 0-0 0-0 0-0 1-10 0-0.0 1-1 3-37 09:14 2 of 3 0 of 0 1-1 No.	NEBR Gain 18 5	Loss 0		0 3 7-23 7 2-6-1 13-30 0-0 0-0 1-18 0-0 2-45.5 0-0 3-30 0-2 -45.5 0-0 3-30 05:46 0 of 3 0 of 0 0-0 TD	Lg				
RUSHES-YARDS (NET)PASSING YDS (NET)Passes Cmp-Att-IntTOTAL OFFENSE PLAYS-YARDSFumble Returns-YardsPunt Returns-YardsInterception Returns-YardsInterception Returns-YardsPunts (Number-Avg)Fumbles-LostPossession TimeThird-Down ConversionsRed-Zone Scores-ChancesFushingNo.QaiAdsTo Log AvgChase Brown9AfsColspan="4">Authony GrantChase Brown9AfsAuthony GrantChase Brown9AfsAuthony GrantChase Brown9AfsColspan="4">Authony GrantChase Brown9AfsTommy Devito2AdsTommy DevitoColspan="4">Authony GrantChubba PurdyReceivingTommy DevitoAtriceTommy DevitoA No.Yards <td <="" colspan="4" td=""><td>12-80 20 4-4-0 16-100 0-0 0-0 1-10 0-0.0 1-1 3-37 09:14 2 of 3 0 of 0 1-1 No.</td><td>Gain 18</td><td>Loss 0</td><td>2 2 0 0 0 0 0 0 0 0 0 0 0 0 0 0 0 0 0 0</td><td>7-23 7 2-6-1 13-30 0-0 0-0 1-18 0-0 2-45.5 0-0 2-45.5 0-0 3-30 05:46 0 of 3 0 of 0 0-0 0-0 TD</td><td>Lg</td><td></td></td>	<td>12-80 20 4-4-0 16-100 0-0 0-0 1-10 0-0.0 1-1 3-37 09:14 2 of 3 0 of 0 1-1 No.</td> <td>Gain 18</td> <td>Loss 0</td> <td>2 2 0 0 0 0 0 0 0 0 0 0 0 0 0 0 0 0 0 0</td> <td>7-23 7 2-6-1 13-30 0-0 0-0 1-18 0-0 2-45.5 0-0 2-45.5 0-0 3-30 05:46 0 of 3 0 of 0 0-0 0-0 TD</td> <td>Lg</td> <td></td>				12-80 20 4-4-0 16-100 0-0 0-0 1-10 0-0.0 1-1 3-37 09:14 2 of 3 0 of 0 1-1 No.	Gain 18	Loss 0	2 2 0 0 0 0 0 0 0 0 0 0 0 0 0 0 0 0 0 0	7-23 7 2-6-1 13-30 0-0 0-0 1-18 0-0 2-45.5 0-0 2-45.5 0-0 3-30 05:46 0 of 3 0 of 0 0-0 0-0 TD	Lg	
PASSING YDS (NET) Passes Cmp-Att-Int TOTAL OFFENSE PLAYS-YARDS Fumble Returns-Yards Punt Returns-Yards Punt Returns-Yards Interception Returns-Yards Punts (Number-Avg) Fumbles-Lost Possession Time Third-Down Conversions Fourth-Down Conversions Fourth-Down Conversions Fushing No. Red-Zone Scores-Chances Fushing No. Ret Math Million S No. No. <th co<="" td=""><td>20 4-4-0 16-100 0-0 0-0 1-10 0-0.0 1-1 3-37 09:14 2 of 3 0 of 0 1-1 No.</td><td>Gain 18</td><td>Loss 0</td><td>2 2 0 0 0 0 0 0 0 0 0 0 0 0 0 0 0 0 0 0</td><td>7 2-6-1 13-30 0-0 0-0 1-18 0-0 2-45.5 0-0 3-30 0-0 3-30 05:46 0 of 3 0 of 0 0-0 TD</td><td>Lg</td><td></td></th>	<td>20 4-4-0 16-100 0-0 0-0 1-10 0-0.0 1-1 3-37 09:14 2 of 3 0 of 0 1-1 No.</td> <td>Gain 18</td> <td>Loss 0</td> <td>2 2 0 0 0 0 0 0 0 0 0 0 0 0 0 0 0 0 0 0</td> <td>7 2-6-1 13-30 0-0 0-0 1-18 0-0 2-45.5 0-0 3-30 0-0 3-30 05:46 0 of 3 0 of 0 0-0 TD</td> <td>Lg</td> <td></td>	20 4-4-0 16-100 0-0 0-0 1-10 0-0.0 1-1 3-37 09:14 2 of 3 0 of 0 1-1 No.	Gain 18	Loss 0	2 2 0 0 0 0 0 0 0 0 0 0 0 0 0 0 0 0 0 0	7 2-6-1 13-30 0-0 0-0 1-18 0-0 2-45.5 0-0 3-30 0-0 3-30 05:46 0 of 3 0 of 0 0-0 TD	Lg				
Passes Cmp-Ati-IntTOTAL OFFENSE PLAYS-YARDSFumble Returms-YardsPunt Returms-YardsInterception Returms-YardsInterception Returms-YardsPunts (Number-Avg)Fumbles-LostPenalties-YardsPossession TimeThird-Down ConversionsFourth-Down ConversionsFourth-Down ConversionsFed-Zone Scores-ChancesFullisingNo.CainLossNetTDLgAvgChase Brown9452430174.8Tommy Devito23403401817.0Reggie Love III13033.0PassingC-A-IYdsTDLongSackTommy Devito2-080ReceivingChubba PurdyReggie Love III18108Isaiah Williams11806Anthony GrantChasel Washington1133033ReceivingTARNo.YardsYACTDLongReceivingTAR133033ReceivingTA133033Reggie Love III11360<	4-4-0 16-100 0-0 0-0 1-10 0-0.0 1-1 3-37 09:14 2 of 3 0 of 0 1-1 No.	Gain 18	Loss 0	22 (((((((((((((((((())))))	2-6-1 13-30 0-0 0-0 1-18 0-0 2-45.5 0-0 3-30 0-0 3-30 05:46 0 of 3 0 of 0 0-0 TD	Lg					
TOTAL OFFENSE PLAYS-YARDSFumble Returns-YardsPunt Returns-YardsInterception Returns-YardsPunts (Number-Avg)Fumbles-LostPossession TimePossession TimeFourth-Down ConversionsRed-Zone Scores-ChancesFushingNo.NetTDLgAvgRehingNo.GainLossNetTDLgAvgChancesFushingNo.CalsNo.TDLgAvgChancesNo.Sald0174.8Tomy Devito23401817.0ReseingCA-IYdsYACTDLongChancesSald033.0PassingCA-IYdsYACTDLongChancesYadsNo.YadsNo.ReceivingCasey Washington118108ReceivingTANo.YadsYACTDLongCasey Washington1133033Casey Washington113603Marcus WashingtonRegigie Love III1136033 <td co<="" td=""><td>16-100 0-0 0-0 1-10 0-0.0 1-1 3-37 09:14 2 of 3 0 of 0 1-1 No.</td><td>Gain 18</td><td>Loss 0</td><td>22 (((((((((((((((((())))))</td><td>13-30 0-0 1-18 0-0 2-45.5 0-0 3-30 05:46 0 of 3 0 of 0 0-0 TD</td><td>Lg</td><td></td></td>	<td>16-100 0-0 0-0 1-10 0-0.0 1-1 3-37 09:14 2 of 3 0 of 0 1-1 No.</td> <td>Gain 18</td> <td>Loss 0</td> <td>22 (((((((((((((((((())))))</td> <td>13-30 0-0 1-18 0-0 2-45.5 0-0 3-30 05:46 0 of 3 0 of 0 0-0 TD</td> <td>Lg</td> <td></td>	16-100 0-0 0-0 1-10 0-0.0 1-1 3-37 09:14 2 of 3 0 of 0 1-1 No.	Gain 18	Loss 0	22 (((((((((((((((((())))))	13-30 0-0 1-18 0-0 2-45.5 0-0 3-30 05:46 0 of 3 0 of 0 0-0 TD	Lg				
Fumble Returns-YardsPunt Returns-YardsInterception Returns-YardsPunts (Number-Avg)Fumbles-LostPenalties-YardsPossession TimeThird-Down ConversionsFourth-Down ConversionsFed-Zone Scores-CharcesFutble LostPossession TimeFourth-Down ConversionsFourth-Down ConversionsFourtheit	0-0 0-0 1-10 0-0.0 1-1 3-37 09:14 2 of 3 0 of 0 1-1 No.	Gain 18	Loss 0	2 ((((() ()	0-0 0-0 1-18 0-0 2-45.5 0-0 3-30 05:46 0 of 3 0 of 0 0-0 TD	Lg					
Punt Returns-Yards Kickoff Returns-Yards Interception Returns-Yards Punts (Number-Avg) Fumbles-Lost Penalties-Yards Possession Time Third-Down Conversions Fourth-Down Conversions Red-Zone Scores-Chances Fullering No. Gain Loss Net TD Lg Avg Chase Brown 9 45 2 43 0 17 4.8 Tommy Devito 2 34 0 34 0 18 17.0 Reggie Love III 1 3 0 3 0 3 0 3 3.0 Passing C-A-I Yds Yds TD Lorg Sack Receiving AR No. Yards YAC TD Long Chubba Purdy Passing C-A-I Yds Yds Yd Chubba Purdy Passing C-A-I Yd Cubba Passing C-A-I Yd C-A-I	0-0 0-0 1-10 0-0.0 1-1 3-37 09:14 2 of 3 0 of 0 1-1 No.	Gain 18	Loss 0	22 ((((((((() () () ((((())))))	0-0 1-18 0-0 2-45.5 0-0 3-30 05:46 0 of 3 0 of 0 0-0 TD	Lg					
Kickoff Returns-YardsPunts (Number-Avg)Fumbles-LostPenalties-YardsPossession TimeThird-Down ConversionsFourth-Down ConversionsFourt	0-0 1-10 0-0.0 1-1 3-37 09:14 2 of 3 0 of 0 1-1 No.	Gain 18	Loss 0	22 ((((((((() () () ((((())))))	1-18 0-0 2-45.5 0-0 3-30 05:46 0 of 3 0 of 0 0-0 TD	Lg					
Interception Returns-Yards Punts (Number-Avg) Fumbles-Lost Penalties-Yards Possession Time Third-Down Conversions Fourth-Down Conversions Fourth-Down Conversions Red-Zone Scores-Charces FullINUS Red-Zone Scores-Charces FullINUS Red-Zone Scores-Charces Full 1 S S S S S S S S S S S S S S S S S S S	1-10 0-0.0 1-1 3-37 09:14 2 of 3 0 of 0 1-1 No.	Gain 18	Loss 0	22 ((((((((() () () ((((())))))	0-0 2-45.5 0-0 3-30 05:46 0 of 3 0 of 0 0-0 TD	Lg	A				
Punts (Number-Avg)Fumbles - LostPenalties - YardsPossession TimeThird-Down ConversionsFourth-Down ConversionsFourth-Down ConversionsRed-Zone Scores-Chances TILINOISRushing No.GainLossNetTDLgAvgChase Brown9452430174.8Tommy Devito23403401817.0Regie Love III13033.03.0PassingC-A-IYdsYdcTDLongCasey Washington118108Casey Washington113303Regie Love III133036Regie Love III118108Gasey Washington113303I an Hightower113603	0-0.0 1-1 3-37 09:14 2 of 3 0 of 0 1-1 No.	Gain 18	Loss 0	((() ()	2-45.5 0-0 3-30 05:46 0 of 3 0 of 0 0-0 TD	Lg	A-1-2-				
Fumbles-LostPenalties-YardsPossession TimeThird-Down ConversionsFourth-Down ConversionsFourth-Down ConversionsFourth-Down ConversionsFed-Zone Scores-ChancesFITILINOISRed-Zone Scores-ChancesFurth-Down ConversionsFurth-Down ConversionsFurth-Down ConversionsFITILINOISRed-Zone Scores-ChancesFITILINOISRed-Zone Scores-ChancesFurth I ConsLgAvgChance Brown9452430174.8Tommy Devito23403401817.0Chubba PurdyReggie Love III130806PassingC-A-IYdsTDLongSackTommy Devito4-4-0200806ReceivingTARNo.YardsYACTDLongCasey Washington118108Isaiah Williams113303Brian Hightower113603	1-1 3-37 09:14 2 of 3 0 of 0 1-1 No.	Gain 18	Loss 0	((() ()	0-0 3-30 05:46 0 of 3 0 of 0 0-0 TD	Lg	A				
Penalties-YardsPossession TimeThird-Down ConversionsFourth-Down ConversionsFourth-Down ConversionsFourth-Down ConversionsRed-Zone Scores-Chances Bushing No.GainLossNetTDLgAvgChase Brown9452430174.8Tommy Devito23403401817.0Reggie Love III13033.03.0PassingC-A-IVdsVdcVdSackCasey Washington118108Casey Washington113303Isaiah Williams1133031Reggie Love III1130331Isaiah Williams1130331Isaiah Hightower1136033	3-37 09:14 2 of 3 0 of 0 1-1 No.	Gain 18	Loss 0	(((() () ()	3-30 05:46 0 of 3 0 of 0 0-0 TD		Aur				
Possession TimeThird-Down ConversionsFourth-Down ConversionsRed-Zone Scores-Chances#IT ILLINOISRushingNo.GainLossNetTDLgAvgChase Brown9452430174.8Tommy Devito23403401817.0Reggie Love III13033.030PassingC-A-IYdsYd<	09:14 2 of 3 0 of 0 1-1 No.	Gain 18	Loss 0	(((() () ()	05:46 0 of 3 0 of 0 0-0 TD		Aur				
Third-Down Conversions Fourth-Down Conversions Red-Zone Scores-Chauces #ITILINOIS Rushing No. Gain Loss Net TD Lg Avg Rushing No. Gain Loss Net TD Lg Avg Chase Brown 9 45 2 43 0 17 4.8 Tommy Devito 2 34 0 34 0 18 17.0 Reggie Love III 1 3 0 34 0 38 3.0 Tommy Devito 4-4-0 20 0 8 0 6 Passing Casey Washington 1 1 8 1 0 8 Anthony Grant Isaiah Williams 1 1 3 3 0 3 6 6 70 70 70 70 70 70 70 70 70 70 70 70 70 70 70 70 70 70 70 <th< td=""><td>2 of 3 0 of 0 1-1 No.</td><td>Gain 18</td><td>Loss 0</td><td>((Net</td><td>0 of 3 0 of 0 0-0 TD</td><td></td><td>Avre</td></th<>	2 of 3 0 of 0 1-1 No.	Gain 18	Loss 0	((Net	0 of 3 0 of 0 0-0 TD		Avre				
Fourth-Down ConversionsFourth-Down ConversionsRed-Zone Scores-Chances#17 ILLINOISRushingNo.GainLossNetTDLgAvgRushing9452430174.8Chase Brown94524301817.0Reggie Love III1303033.0PassingC-A-IYdsTDLongSackTommy Devito4-4-020080ReceivingTARNo.YardsYACTDLongCasey Washington118108Isaiah Williams113303Brian Hightower113603	0 of 0 1-1 No.	Gain 18	Loss 0	(Net	0 of 0 0-0 TD		Ave				
Red-Zone Scores-Chances#I ILLINOISRushingNo.GainLossNetTDLgAvgChase Brown9452430174.8Tommy Devito23403401817.0Reggie Love III1303033.0PassingC-AIYdsTJLongSackTommy Devito4-4-020080ReceivingTARNo.YardsYACTDLongCasey Washington118108Isaiah Williams113303Brigie Love III113603	1-1 No.	Gain 18	Loss 0	Net	0-0 TD		Ave				
#ITILLINOISRushingNo.GainLossNetTDLgAvgChase Brown9452430174.8Tommy Devito23403401817.0Reggie Love III1303033.0PassingC-A-IYdsTJLongSackTommy Devito4-4-020080ReceivingTARNo.YardsYACTDLongReceiving118108Casey Washington116806Reggie Love III113303I an Hightower113603	No.	Gain 18	Loss 0		TD		A				
RushingNo.GainLossNetTDLgAvgChase Brown9452430174.8Tommy Devito23403401817.0Reggie Love III1303033.0PassingC-A-IYdsTDLongSackTommy Devito4-4-0200806ReceivingTARNo.YardsYACTDLongCasey Washington118108Isaiah Williams113303Brian Hightower113603	-	Gain 18	Loss 0				A				
RushingNo.GainLossNetTDLgAvgChase Brown9452430174.8Tommy Devito23403401817.0Reggie Love III1303033.0PassingC-A-IYdsTDLongSackTommy Devito4-4-0200806ReceivingTARNo.YardsYACTDLongCasey Washington118108Isaiah Williams113303Brian Hightower113603	-	18	0				A				
Chase Brown 9 45 2 43 0 17 4.8 Tommy Devito 2 34 0 34 0 18 17.0 Reggie Love III 1 3 0 3 0 3 3.0 Passing C-A-I Yds TD Long Sack Passing Tommy Devito 4-4-0 20 0 8 0 0 Chubba Purdy Receiving TAR No. Yards YAC TD Long Eceiving Casey Washington 1 1 8 1 0 8 Anthony Grant Isaiah Williams 1 1 6 8 0 6 Trey Palmer Brian Hightower 1 1 3 6 0 3 Marcus Washing	4	-		18	0		Avg				
Tommy Devito 2 34 0 34 0 18 17.0 Reggie Love III 1 3 0 3 0 3 3.0 3.0 Passing C-A-I Yds TD Long Sack Passing Passing Chubba Purdy Tommy Devito 4-4-0 20 0 8 0 8 0 Receiving Receiving Chubba Purdy Receiving Receiving Chubba Purdy Chubba Purdy		F			0	10	4.5				
Reggie Love III1303033.0PassingC-A-IYdsTDLongSackTommy Devito4-4-020080ReceivingTARNo.YardsYACTDLongCasey Washington118108Isaiah Williams116806Reggie Love III113303In Hightower113603	3	5	0	5	0	3	1.7				
PassingC-A-IYdsTDLongSackTommy Devito4-4-020080ReceivingTARNo.YardsYACTDLongCasey Washington118108Isaiah Williams116806Reggie Love III113303Brian Hightower113603			-	-	-	-					
Tommy Devito4-4-020080Chubba PurdyReceivingTARNo.YardsYACTDLongCasey Washington118108Isaiah Williams116806Reggie Love III113303Brian Hightower113603	C-	A-I `	íds T	DL	Long	;	Sack				
ReceivingTARNo.YardsYACTDLongCasey Washington118108Isaiah Williams116806Reggie Love III113303Brian Hightower113603	2-	6-1	7	0	7		0				
Casey Washington118108Isaiah Williams116806Chancellor BrevReggie Love III113303Trey PalmerBrian Hightower113603Marcus Washing	TA	R No.	Yards	YAC	; ті	D	Long				
Isaiah Williams116806Chancellor BreeReggie Love III113303Trey PalmerBrian Hightower113603Marcus Washing	1	1	7	10	0		7				
Reggie Love III113303Trey PalmerBrian Hightower113603Marcus Washir	vington 2	1	0	0	0	-	0				
Brian Hightower 1 1 3 6 0 3 Marcus Washin	2	0	0	0	0		0				
		0	0	0	0		0				
Punting No. Yds Avg Long In20 TB Punting	No.	-	Avg	Long		n20	тв				
Brian Buschini	2	91	45.5	47		1	0				
Punt Returns No. Yards TD Long Punt Returns	- N	-	Yards	T			ong				
Kick Returns No. Yards TD Long Kick Returns	N		Yards	T			ong				
Tormi Hill			18	0			8				
Tackles UA-A Total Sacks TFL Tackles		JA-A	Total	-	acks		TFL				
Tableton2-020.00.0Colton Feist		1-1	2		0.0		1.0				
Calvin Hart Jr. 0-1 1 0.0 0.0 Ernest Hausma		0-2	2		0.0		0.0				
	nn	0-2	2		0.0		0.0				
Jartavius Martin 1-0 1 0.0 0.0 Luke Reimer		-		0.0			0.0				
Qtr Time Scoring Play		1-1	2		5.0		0.0 V-H				





R18

4th Quarter

- 1-10 ILL48 No Huddle-Shotgun #2 C.Brown rush right for 5 yards gain to the NEB47 (#52 M.Newsom).
- 2-5 NEB47 No Huddle-Shotgun #3 T.Devito pass incomplete short right to #89 T.Reiman.
- 3-5 NEB47 No Huddle-Shotgun #3 T.Devito pass complete short right to #2 C.Brown for 2 yards to the NEB45 (#44 G.Nelson).
- 4-3 NEB45 PENALTY ILL False Start (#2 M.Bailey) 5 yards from NEB45 to NEB50. NO PLAY.
- 4-8 NEB50 #19 H.Robertson punt 50 yards to the NEB00, Touchback.

5 plays, 23 yards, 02:34

Nebraska drive starts at 13:26

- 1-10 NEB20 No Huddle-Shotgun #10 A.Grant rush middle for 5 yards gain to the NEB25 fumbled by #10 A.Grant at NEB25 forced by #21 J.Martin recovered by ILL #4 J.Newton at NEB25, End Of Play.
 - 1 plays, 5 yards, 00:14

#17 Illinois drive starts at 13:12

- 1-10 NEB25 No Huddle-Shotgun #2 C.Brown rush middle for 0 yards to the NEB25 (#99 T.Robinson).
- 2-10 NEB25 No Huddle-Shotgun #3 T.Devito pass complete short right to #2 C.Brown for 1 yard loss to the NEB26 (#6 Q.Newsome; #82 C.Feist).
- 3-11 NEB26 No Huddle-Shotgun #2 C.Brown rush middle for 3 yards gain to the NEB23 (#32 O.Mathis).

		#17 Illinois 26, Nebraska 9.
4-8	NEB23	#93 C.Griffin field goal attempt from 41 yards GOOD (H: #19 H.Robertson, LS: #36 L.Hansen), clock 11:12.
0 1 1	11CDC0	

4 plays, 2 yards, 02:00

#93 C.Griffin kickoff 60 yards to the NEB05 #16 Z.Weinmaster return 14 yards to the NEB19 (#6 T.Jennings; #42 M.Marchese).

Nebraska drive starts at 11:07

- 1-10 NEB19 No Huddle-Shotgun #6 C.Purdy pass incomplete short right to #3 T.Palmer.
- 2-10 NEB19 No Huddle-Shotgun #0 J.Yant rush middle for 2 yards loss to the NEB17 (#90 A.Bryant).
- 3-12 NEB17 No Huddle-Shotgun #6 C.Purdy pass complete short middle to #7 M.Washington for 8 yards to the NEB25 (#30 S.Brown).
- 4-4 NEB25 #95 B.Buschini punt 52 yards to the ILL23 fair catch by #1 I.Williams at ILL23.
 - 3 plays, 6 yards, 01:35

#17 Illinois drive starts at 09:32

- 1-10 ILL23 No Huddle-Shotgun #2 C.Brown rush right for 3 yards gain (3) to the ILL26 (#37 P.Sanford), out of bounds PENALTY ILL Holding (#78 I.Adams) 10 yards from ILL26 to ILL16.
- 1-17 ILL16 No Huddle-Shotgun #2 C.Brown rush right for 3 yards gain to the ILL19 (#8 M.Farmer).
- 2-14 ILL19 No Huddle-Shotgun #3 T.Devito pass complete short left to #1 I.Williams for 9 yards to the ILL28 (#13 M.Hartzog; #37 P.Sanford).
 - (07:38) Timeout by ILL.
- 3-5 ILL28 No Huddle-Shotgun #3 T.Devito pass complete short right to #1 I.Williams for 6 yards to the ILL34 (#13 M.Hartzog), 1ST P17 DOWN.
- 1-10 ILL34 No Huddle-Shotgun #2 C.Brown rush middle for 6 yards gain to the ILL40 (#32 O.Mathis; #33 J.Wright).
- 2-4 ILL40 No Huddle-Shotgun #2 C.Brown rush left for 0 yards to the ILL40 (#99 T.Robinson; #82 C.Feist).
- 3-4 ILL40 No Huddle-Shotgun #2 C.Brown rush left for 6 yards gain to the ILL46 (#5 E.Mauga-Clements), 1ST DOWN.
- 1-10 ILL46 No Huddle-Shotgun #23 R.Love III rush left for 0 yards to the ILL46 (#82 C.Feist).
- 2-10 ILL46 No Huddle-Shotgun #23 R.Love III rush left for 3 yards gain to the ILL49 (#33 J.Wright; #31 C.Kolarevic).
- (03:53) Timeout by NEB.
- 3-7 ILL49 No Huddle-Shotgun #23 R.Love III rush right for 1 yard loss to the ILL48 (#99 T.Robinson; #5 E.Mauga-Clements).
- 4-8 ILL48 #19 H.Robertson punt 52 yards to the NEB00, Touchback.

10 plays, 25 yards, 06:31

Nebraska drive starts at 03:01

- 1-10 NEB20 No Huddle-Shotgun #6 C.Purdy sacked for loss of 6 yards to the NEB14 (#39 K.Odeluga).
- 2-16 NEB14 No Huddle-Shotgun #10 A.Grant rush middle for 4 yards gain to the NEB18 (#88 K.Randolph Jr.).
- 3-12 NEB18 No Huddle-Shotgun #6 C.Purdy sacked for loss of 10 yards to the NEB08 (#4 J.Newton).
- 4-22 NEB08 #95 B.Buschini punt 55 yards to the ILL37.

3 plays, -12 yards, 02:15

#17 Illinois drive starts at 00:46

- 1-10 ILL37 Kneel down by #17 Illinois at ILL36 for loss of 1 yards.
- 2-11 ILL36 Kneel down by #17 Illinois at ILL35 for loss of 1 yards.

2 plays, -2 yards, 00:46

		Time		1st D	owns		Conve	ersions			
Summary	Score	Poss	R	Р	Х	Т	3rd	4td	Rushing	Passing	Penalties
#17 Illinois	3	10:51	1	1	0	2	2-5	0-0	13-26	4-5-0-16	2-15
Nebraska	0	04:09	0	0	0	0	0-2	0-0	59	1-2-0-8	0-0





FOURTH QUARTER										ILL				NE	в	
Score										3				0		
FIRST DOWNS						2			0							
RUSHES-YARDS (NE	T)							13-26				59				
PASSING YDS (NET)										16				8		
Passes Cmp-Att-Int									4-5-0				1-2-0			
TOTAL OFFENSE PL	AYS-YAF					18-42				71						
Fumble Returns-Yards								0-0				0-0				
Punt Returns-Yards								0-0				0-0				
Kickoff Returns-Yards	0-0				1-14											
Interception Returns-Y	0-0				0-0											
Punts (Number-Avg)	2-51.0				2-53.5											
Fumbles-Lost		0-0				1-1										
Penalties-Yards										2-15				0-0)	
Possession Time										10:51				04:0)9	
Third-Down Conversion	ns					2 of 5				0 of 2						
Fourth-Down Conversions									(0 of 0			0 of 0			
Red-Zone Scores-Cha	nces					0-0				0-0)					
	#17 ILLINOIS								Ν	IEBR	ASKA					
Rushing	No.	Gain	Loss	Net	TD	Lg	Avg	_	Rushing	No.	Gain	Loss	Net	TD	Lg	Avg
Chase Brown	8	26	0	26	0	6	3.2		Anthony Grant	2	9	0	9	0	5	4.5
Reggie Love III	3	3	1	2	0	3	0.7		Jaquez Yant	1	0	2	-2	0	0	-2.0
TEAM	2	0	2	-2	0	0	-1.0		Chubba Purdy	2	0	16	-16	0	0	-8.0
Passing	C-A-I	۱	/ds 1	D Lon		g	Sack		Passing	C-A-	l 1	/ds T	D	Lon	g	Sack
Tommy Devito	4-5-0		16	0	9		0		Chubba Purdy	1-2-0)	8	0	8		2
Receiving	TAR	No.	Yards	S Y	AC	TD	Long		Receiving	TAR	No.	Yards	Y	AC	TD	Long
Isaiah Williams	2	2	15	1	5	0	9	-	Marcus Washington	1	1	8	Ę	5	0	8
Chase Brown	2	2	1	2	2	0	2		Trey Palmer	1	0	0	()	0	0
Tip Reiman	1	0	0	()	0	0									
Punting	No.	Yds	Avg	Loi	ng	In20	ТВ		Punting	No.	Yds	Avg	Loi	ng	In20	тв
Hugh Robertson	2	102	51.0	52	2	0	2	_	Brian Buschini	2	107	53.5	55	5	0	0
Punt Returns	No. Yar		Yards	ls TD		L	ong		Punt Returns	No.		Yards	Yards TD		Long	
Kick Returns	No.		Yards		TD	L	.ong		Kick Returns	No.		Yards		TD	L	ong
									Zach Weinmaster	1		14		0		14
Tackles	UA-A		Total		Sacks		TFL		Tackles	UA-A		Total	Sack		-	
Alec Bryant	1-0		1		0.0		1.0		Colton Feist	1-2		3	0.0			0.5

Qtr Time Scoring Play

Jartavius Martin

Jer'Zhan Newton

Keith Randolph Jr.

4th 11:12 ILL - #93 C.Griffin 41 yd FG, 4-2, 02:00

1-0

1-0

1-0

1

1

1

0.0

1.0

0.0

0.0

1.0

0.0

Ty Robinson

Javin Wright

Eteva Mauga-Clements

1-2

1-1

0-2

3

2

2

0.0

0.0

0.0

0.5

0.5

0.0

V-H

3-0

