SCORE BY QUARTERS

Team	1st	2nd	3rd	4th	Total
#6 Oklahoma	14	21	14	0	49
Nebraska	7	0	0	7	14

SCORING SUMMARY

Qtr	Time	Scoring Play	V-H
1st	11:19	NEB - #3 T.Palmer 32 yd pass from #11 C.Thompson (#38 T.Bleekrode kick), 6-77, 01:57	0-7
1st	09:30	OU - #8 D.Gabriel 61 yd rush (#34 Z.Schmit kick), 5-75, 01:49	7-7
1st	01:57	OU - #3 J.Farooq 25 yd pass from #8 D.Gabriel (#34 Z.Schmit kick), 7-63, 02:17	14-7
2nd	14:48	OU - #24 M.Major 1 yd rush (#34 Z.Schmit kick), 5-23, 00:55	21-7
2nd	11:35	OU - #24 M.Major 24 yd pass from #9 B.Willis (#34 Z.Schmit kick), 6-63, 01:55	28-7
2nd	01:44	OU - #0 E.Gray 16 yd rush (#34 Z.Schmit kick), 5-65, 01:10	35-7
3rd	13:13	OU - #0 E.Gray 21 yd rush (#34 Z.Schmit kick), 7-46, 01:41	42-7
3rd	08:59	OU - #10 T.Wease 15 yd pass from #8 D.Gabriel (#34 Z.Schmit kick), 9-60, 03:10	49-7
4th	03:17	NEB - #6 C.Purdy 8 yd rush (#38 T.Bleekrode kick), 13-82, 05:04	49-14

TIME DETAILS

Kickoff time: 11:05 AM End of Game: 02:25 PM Total elapsed: 03:19

OFFICIALS

Referee: David Alvarez Umpire: Stuart Schake Linesman: Rick Smith Line judge: Mark Estermyer Back judge: Terry Jones Field judge: Joseph Martinez Side judge: Corey Luxner Center judge: Abram Anaya Replay Official: Ronnie Ford

WEATHER

Weather: Cloudy 69 F Wind: South West 10 mph



FULL GAME

#6 OKLAHOMA

RUSHING		No.	Ga	ain	Loss	Ne	et	TD	Lç	J Avg
Eric Gray		11	1	13	0	11	3	2	25	10.3
Jovantae Barnes		13	7	77	0	7	7	0	31	5.9
Dillon Gabriel		6	6	35	10	5	5	1	61	9.2
Marcus Major		12	3	36	1	3	5	1	11	2.9
Tawee Walker		4	1	7	0	1	7	0	7	4.2
Davis Beville		3	1	4	1	13	3	0	13	4.3
Drake Stoops		2		5	0	5	5	0	5	2.5
Marvin Mims		1		4	0	4	ļ	0	4	4.0
TEAM		2		0	7	-7	7	0	0	-3.5
To	otals:	54	3	31	19	31	2	4	61	5.8
PASSING		C)-A	-1	Yds	T	D	Lo	ng	Sack
Dillon Gabriel		16	6-27	⁷ -0	230	2	2	3	38	2
Davis Beville		2	2-2-	0	14	()	-	10	0
Brayden Willis		1	-1-	0	24	1		4	24	0
•	Totals	: 19	9-30)-0	268	63	3	•	38	2
RECEIVING		TA	R	No.	Yard	ls	YA	C	TD	Long
Marvin Mims		6	;	4	66		4	4	0	38
Jalil Farooq		5	,	3	58		2	0	1	25
Drake Stoops		3	,	3	32		ę	9	0	13
Theo Wease		5	,	2	46		2	1	1	31
Brayden Willis		4		2	19		1	5	0	12
Marcus Major		1		1	24		5	5	1	24
LV Bunkley-Shelton		1		1	10		1	2	0	10
Daniel Parker		1		1	5		4	1	0	5
Eric Gray		3		1	4		2	2	0	4
Kaden Helms		1		1	4		5	5	0	4
-	Totals	30	ו	19	268	3	13	37	3	38

PUNTING	No.	Yds	Avg	Long	In20	ТВ
Michael Turk	3	146	48.7	56	1	0
Totals	: 3	146	48.7	56	1	0

Punt			r	Cickot	T	Intercept			
No	Yds	Lg	No	Yds	Lg	No	Yds	Lg	
3	60	34	0	0	0	0	0	0	
1	1	1	0	0	0	0	0	0	
0	0	0	0	0	0	1	0	0	
4	61	34	0	0	0	1	0	0	
•	•	Qtr	Ti	me	Dist		Resu	lt	
		2nd	04	:58	39		MISS	ED	
		No.	Ya	rds	Avg	1	В	ОВ	
		8	5	17	64.6	6	7	0	
		Rush	Rc	v KF	R PI	R I	R T	otal	
		4	66	0	6	0	0	130	
		113	4	0	C) (0	117	
		77	0	0	C)	0	77	
		35	24	. 0	C		0	59	
	3 1 0	3 60 1 1 0 0 4 61	3 60 34 1 1 1 0 0 0 4 61 34	3 60 34 0 1 1 1 0 0 0 0 0 0 4 61 34 0 Qtr Ti 2nd 04 No. Yal 8 5: Rush Rc 4 66 113 4	3 60 34 0 0 1 1 1 1 0 0 0 0 0 0 0 4 61 34 0 0 Qtr Time 2nd 04:58 No. Yards Rush Rcv KF 4 66 0 113 4 0	3 60 34 0 0 0 0 1 1 1 1 0 0	3	3	

NEBRASKA

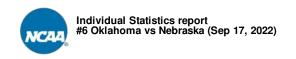
RUSHING	No.	Gain	Loss	Net	TD	Lg	Avg
Gabe Ervin Jr.	7	60	0	60	0	14	8.6
Ajay Allen	11	52	3	49	0	13	4.5
Anthony Grant	13	44	8	36	0	12	2.8
Chubba Purdy	5	29	0	29	1	10	5.8
Jaquez Yant	4	19	0	19	0	9	4.8
Casey Thompson	5	2	32	-30	0	2	-6.0
Totals:	45	206	43	163	1	14	3.6

PASSING	C-A-I	Yds	TD	Long	Sack
Casey Thompson	14-20-0	129	1	32	4
Chubba Purdy	7-11-1	35	0	18	0
Totals:	21-31-1	164	1	32	4

									_
RECEIVING	TAR	No.	Yards	Y/	AC	TD	Long		
Trey Palmer			11	10	92	4	2	1	32
Marcus Washington			3	2	17	(3	0	9
Brody Belt			2	2	9	1	2	0	9
Oliver Martin			1	1	18	-	1	0	18
Alante Brown			3	1	11	į	5	0	11
Chancellor Brewington			1	1	6	()	0	6
Wyatt Liewer			2	1	5	()	0	5
Nate Boerkircher			1	1	4	9	9	0	4
Travis Vokolek			2	1	2	()	0	2
Isaiah Garcia-Castaneda			1	1	0	0		0	0
Anthony Grant			1	0	0	()	0	0
Broc Bando			0	0	0	(0	0	0
Omar Manning			1	0	0	()	0	0
Chris Hickman			1	0	0	(0	0	0
AJ Rollins			1	0	0	()	0	0
	Tot	als:	31	21	164	7	0	1	32
PUNTING			No.	Yds	Avg	Lo	ng	In20	ТВ
Brian Buschini			6	245	40.8	4	7	1	0
Timmy Bleekrode			1	51	51.0	5	1	0	0
	Tot	als:	7	296	42.3	5	1	1	0
RETURNS		Pun	t	I	Kickoff		li	Interd	ept
	No	Yds	s Lg	No	Yds	Lg	No	Yd	s Lg
Trey Palmer	1	-1	0	0	0	0	0	0	0
Totals:	1	-1	0	0	0	0	0	0	0

FIELD GOALS	Qtr	Tim	е	Dist	R	esult
KICKOFFS	No.	Yard	s i	Avg	ТВ	ОВ
Brendan Franke	3	195	(65.0	3	0
ALL-PURPOSE	Rush	Rcv	KR	PR	IR	Total
Trey Palmer	0	92	0	-1	0	91
Gabe Ervin Jr.	60	0	0	0	0	60
Ajay Allen	49	0	0	0	0	49
Anthony Grant	36	0	0	0	0	36
Ajay Allen	49	0	0	0	0	49





#6 Oklahoma - TEAM 1-0,Trevon West 1-0,Davis Beville 1-1 Nebraska - Trey Palmer 1-1,Isaiah Garcia-Castaneda 1-0



FULL GAME	OU	NEB
FIRST DOWNS	31	21
Rushing	14	11
Passing	16	7
Penalty	1	3
NET YARDS RUSHING	312	163
Rushing Attempts	54	45
Average Per Rush	5.8	3.6
Rushing Touchdowns	4	1
Yards Gained Rushing	331	206
Yards Lost Rushing	19	43
NET YARDS PASSING	268	164
Completions-Attempts-Int	19-30-0	21-31-1
Average Per Attempt	8.9	5.3
Average Per Completion	14.1	7.8
Passing Touchdowns	3	1
TOTAL OFFENSE YARDS	580	327
Total offense plays	84	76
Average Gain Per Play	6.9	4.3
Fumbles: Number-Lost	3-1	2-1
Penalties: Number-Yards	6-65	5-40
PUNTS-YARDS	3-146	7-296
Average Yards Per Punt	48.7	42.3
Net Yards Per Punt	49	33.6
Inside 20	1	1
50+ Yards	2	1
Touchbacks	0	0
Fair catch	1	2
KICKOFF-YARDS	8-517	3-195
Average Yards Per Kickoff	64.6	65.0
Net Yards Per Kickoff	40	40
Touchbacks	7	3
Fair Catch Yards	22	0
Punt returns: Number-Yards-TD	4-61-0	11-0
Average Per Return	15.2	-1.0
Kickoff returns: Number-Yds-TD	0-0-0	0-0-0
Average Per Return	0.0	0.0
nterceptions: Number-Yds-TD	1-0-0	0-0-0
Fumble Returns: Number-Yds-TD	0-0-0	0-0-0
Miscellaneous Yards	0	0
Possession Time	29:36	30:24
1st Quarter	07:13	07:47
2nd Quarter	05:20	09:40
3rd Quarter	08:40	06:20
4th Quarter	08:23	06:37
Third-Down Conversions	10-16	6-17
Fourth-Down Conversions	1-2	0-17
Red-Zone Scores-Chances	3-4	1-2
Touchdowns	3-4	1-2
Field goals	0-4	0-2
Sacks By: Number-Yards	4-32	2-7
Sacks by: Number-Yards PAT Kicks	4-32 7-7	2-7 2-2
PH'S Conversions	0-0	0-0
Field Goals	0-1	0-0
Points off Turnover	7	0



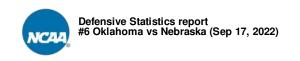
FULL GAME #6 OKLAHOMA

#	Name		Solo	Ast	Total	Sacks-Yds	TFL-Yds	FF	FR-Yds	Int-Yds	BrUp	Blks	QBH
7	Jaren Kanak		3	7	10	0.0-0	0.0-0	1	1-0	0-0	0	0	1
23	DaShaun White		4	2	6	1.0-4	1.0-4	0	0-0	0-0	1	0	0
12	Key Lawrence		4	2	6	0.0-0	0.0-0	1	0-0	1-0	1	0	0
2	David Ugwoegbu		3	3	6	0.0-0	0.0-0	0	0-0	0-0	0	0	0
37	Justin Harrington		1	4	5	0.0-0	0.0-0	0	0-0	0-0	1	0	0
5	Billy Bowman		3	1	4	0.0-0	0.0-0	0	0-0	0-0	0	0	0
20	Clayton Smith		3	1	4	0.0-0	1.0-5	0	0-0	0-0	0	0	0
28	Danny Stutsman		2	2	4	0.0-0	0.0-0	0	0-0	0-0	0	0	0
6	Trey Morrison		2	2	4	0.0-0	1.0-10	0	0-0	0-0	0	0	0
13	Shane Whitter		1	3	4	0.0-0	0.0-0	0	0-0	0-0	0	0	0
40	Ethan Downs		3	0	3	1.0-10	2.0-16	0	0-0	0-0	0	0	0
0	Woodi Washington		2	1	3	0.0-0	0.0-0	0	0-0	0-0	0	0	0
14	Reggie Grimes		2	1	3	0.0-0	1.0-2	0	0-0	0-0	0	0	0
9	D.J. Graham		1	2	3	0.0-0	0.0-0	0	0-0	0-0	0	0	0
17	Damond Harmon		1	1	2	0.0-0	0.0-0	0	0-0	0-0	0	0	0
8	Jonah Laulu		1	1	2	1.0-7	1.5-8	0	0-0	0-0	0	0	0
33	Marcus Stripling		0	2	2	0.0-0	0.0-0	0	0-0	0-0	0	0	0
56	Gracen Halton		0	2	2	0.0-0	0.0-0	0	0-0	0-0	0	0	0
31	Jalen Redmond		1	0	1	1.0-11	1.0-11	0	0-0	0-0	0	0	0
4	Jaden Davis		1	0	1	0.0-0	0.0-0	0	0-0	0-0	0	0	0
44	Kelvin Gilliam		1	0	1	0.0-0	0.0-0	0	0-0	0-0	0	0	0
21	Kendall Dennis		1	0	1	0.0-0	0.0-0	0	0-0	0-0	0	0	0
25	Justin Broiles		0	1	1	0.0-0	0.0-0	0	0-0	0-0	0	0	0
26	Kani Walker		0	1	1	0.0-0	0.5-0	0	0-0	0-0	0	0	0
88	Jordan Kelley		0	1	1	0.0-0	0.0-0	0	0-0	0-0	0	0	0
24	Gentry Williams		0	1	1	0.0-0	0.0-0	0	0-0	0-0	0	0	0
22	C.J. Coldon		0	1	1	0.0-0	0.0-0	0	0-0	0-0	0	0	0
		Totals	40	42	82	4.0-32	9.0-56	2	1-0	1-0	3	0	1

NEBRASKA

#	Name	Solo	Ast	Total	Sacks-Yds	TFL-Yds	FF	FR-Yds	Int-Yds	BrUp	Blks	QBH
28	Luke Reimer	3	5	8	1.0-4	1.0-4	0	0-0	0-0	0	0	0
31	Chris Kolarevic	2	6	8	0.0-0	0.0-0	0	0-0	0-0	0	0	0
1	Marques Buford Jr.	6	1	7	0.0-0	0.0-0	0	0-0	0-0	0	0	0
32	Ochaun Mathis	4	3	7	0.0-0	0.0-0	0	0-0	0-0	0	0	1
8	Myles Farmer	4	2	6	0.0-0	1.0-3	0	0-0	0-0	0	0	0
42	Nick Henrich	3	3	6	0.0-0	1.0-1	0	0-0	0-0	0	0	0
6	Quinton Newsome	4	1	5	0.0-0	0.0-0	0	0-0	0-0	0	0	0
44	Garrett Nelson	3	2	5	0.0-0	0.0-0	0	1-0	0-0	0	0	1
5	Eteva Mauga-Clements	3	2	5	0.0-0	0.0-0	0	0-0	0-0	0	0	0
90	Stephon Wynn Jr.	1	3	4	0.0-0	0.0-0	0	0-0	0-0	0	0	0
23	Isaac Gifford	3	0	3	0.0-0	0.0-0	0	0-0	0-0	0	0	1
91	Devin Drew	1	2	3	1.0-3	1.0-3	0	0-0	0-0	0	0	0
2	Caleb Tannor	1	1	2	0.0-0	0.0-0	0	0-0	0-0	0	0	0
72	Nash Hutmacher	0	2	2	0.0-0	0.0-0	0	0-0	0-0	0	0	0
0	Tommi Hill	1	0	1	0.0-0	0.0-0	0	0-0	0-0	0	0	0
95	Brian Buschini	1	0	1	0.0-0	0.0-0	0	0-0	0-0	0	0	0
37	Phalen Sanford	1	0	1	0.0-0	0.0-0	0	0-0	0-0	0	0	0
99	Ty Robinson	1	0	1	0.0-0	0.0-0	0	0-0	0-0	0	0	0
11	Braxton Clark	1	0	1	0.0-0	0.0-0	0	0-0	0-0	1	0	0
7	Tamon Lynum	1	0	1	0.0-0	0.0-0	0	0-0	0-0	0	0	0
10	Jimari Butler	1	0	1	0.0-0	1.0-1	0	0-0	0-0	0	0	0
15	Ernest Hausmann	1	0	1	0.0-0	0.0-0	0	0-0	0-0	0	0	0





82 Chancellor Brewington	0	1	1	0.0-0	0.0-0	0	0-0	0-0	0	0	0
Totals	46	34	80	2.0-7	5.0-12	0	1-0	0-0	1	0	3



#6 OKLAHOMA

NEBRASKA

Pos	##	OFFENSE	Pos	##	OFFENSE
RB	0	Gray, Eric	RB	10	Grant, Anthony
WR	10	Wease, Theo	QB	11	Thompson, Casey
WR	17	Mims, Marvin	WR	3	Palmer, Trey
WR	3	Farooq, Jalil	WR	4	Brown, Alante
OL	56	Murray, Chris	OL	54	Benhart, Bryce
OT	60	Guyton, Tyler	OL	69	Corcoran, Turner
OL	71	Harrison, Anton	WR	7	Washington, Marcus
OL	72	Mettauer, McKade	OL	73	Bando, Broc
OL	73	Raym, Andrew	OL	75	Hixson, Trent
QB	8	Gabriel, Dillon	OL	78	Williams Jr., Kevin
TE	9	Willis, Brayden	TE	83	Vokolek, Travis
Doo	##	DEFENCE	Doo	##	DEFENCE
Pos	##	DEFENSE	Pos	##	DEFENSE
СВ	0	Washington, Woodi	DB	0	Hill, Tommi
СВ	0	Washington, Woodi	DB	0	Hill, Tommi
CB DE	0 14	Washington, Woodi Grimes, Reggie	DB DB	0 1	Hill, Tommi Buford Jr., Marques
CB DE DB	0 14 17	Washington, Woodi Grimes, Reggie Harmon, Damond	DB DB LB	0 1 2	Hill, Tommi Buford Jr., Marques Tannor, Caleb
CB DE DB LB	0 14 17 2	Washington, Woodi Grimes, Reggie Harmon, Damond Ugwoegbu, David	DB DB LB DB	0 1 2 23	Hill, Tommi Buford Jr., Marques Tannor, Caleb Gifford, Isaac
CB DE DB LB	0 14 17 2 23	Washington, Woodi Grimes, Reggie Harmon, Damond Ugwoegbu, David White, DaShaun	DB DB LB DB LB	0 1 2 23 28	Hill, Tommi Buford Jr., Marques Tannor, Caleb Gifford, Isaac Reimer, Luke
CB DE DB LB LB DB	0 14 17 2 23 25	Washington, Woodi Grimes, Reggie Harmon, Damond Ugwoegbu, David White, DaShaun Broiles, Justin	DB DB LB DB LB LB	0 1 2 23 28 42	Hill, Tommi Buford Jr., Marques Tannor, Caleb Gifford, Isaac Reimer, Luke Henrich, Nick
CB DE DB LB LB DB LB	0 14 17 2 23 25 28	Washington, Woodi Grimes, Reggie Harmon, Damond Ugwoegbu, David White, DaShaun Broiles, Justin Stutsman, Danny	DB DB LB DB LB LB LB	0 1 2 23 28 42 44	Hill, Tommi Buford Jr., Marques Tannor, Caleb Gifford, Isaac Reimer, Luke Henrich, Nick Nelson, Garrett
CB DE DB LB LB DB LB CB	0 14 17 2 23 25 28 4	Washington, Woodi Grimes, Reggie Harmon, Damond Ugwoegbu, David White, DaShaun Broiles, Justin Stutsman, Danny Davis, Jaden	DB DB LB DB LB LB LB DB	0 1 2 23 28 42 44 6	Hill, Tommi Buford Jr., Marques Tannor, Caleb Gifford, Isaac Reimer, Luke Henrich, Nick Nelson, Garrett Newsome, Quinton

#6 Oklahoma

1-Gibson, Jayden, 11-Beville, Davis, 12-Stoops, Drake, 12-Lawrence, Key, 13-Whitter, Shane, 13-Hester, JJ, 18-Helms, Kaden, 2-Barnes, Jovantae, 20-Smith, Clayton, 21-Dennis, Kendall, 22-Parker, Daniel, 22-Coldon, C.J., 24-Williams, Gentry, 24-Major, Marcus, 26-Walker, Kani, 29-Walker, Tawee, 31-Redmond, Jalen, 33-Stripling, Marcus, 34-Schmit, Zach, 36-Taylor, Ty, 37-Turk, Michael, 37-Harrington, Justin, 39-Schuh, Peter, 41-McCoy, Jake, 44-Gilliam, Kelvin, 49-Hudgens, Pierce, 51-Kelleher, Kasey, 56-Halton, Gracen, 59-Byrd, Savion, 6-Morrison, Trey, 6-Bunkley-Shelton, LV, 63-Ergenbright, Kyle, 64-Morris, Wanya, 69-Anderson, Nate, 7-Kanak, Jaren, 70-Walker, Brey, 76-Sexton, Jacob, 78-Hicks, Marcus, 79-Taylor, Jake, 8-Laulu, Jonah, 81-West, Trevon, 82-Freeman, Gavin, 84-Groos, Carsten, 87-Llewellyn, Jason, 88-Kelley, Jordan, 9-Graham, D.J., 90-Ellison, Josh, 94-Coe, Isaiah

Nebraska

0-Yant, Jaquez, 10-Butler, Jimari, 11-Clark, Braxton, 13-Hartzog, Malcolm, 14-Johnson, Rahmir, 15-Hausmann, Ernest, 16-Weinmaster, Zach, 17-Hahn, Ty, 18-Gould, Jaeden, 2-Garcia-Castaneda, Isaiah, 22-Ervin Jr., Gabe, 24-Moore, Brandon, 25-Morton, Javier, 29-Jewett, Cooper, 31-Kolarevic, Chris, 32-Mathis, Ochaun, 32-Belt, Brody, 34-Otte, Simon, 37-Sanford, Phalen, 38-Bleekrode, Timmy, 49-Boerkircher, Nate, 5-Mauga-Clements, Eteva, 5-Manning, Omar, 52-Newsom, Mosai, 55-Weas, Brady, 56-Tagge, Grant, 57-Piper, Ethan, 6-Purdy, Chubba, 7-Lynum, Tamon, 72-Hutmacher, Nash, 82-Brewington, Chancellor, 85-Liewer, Wyatt, 86-Rollins, AJ, 87-Hickman, Chris, 89-Martin, Oliver, 9-Singleton, DeShon, 9-Allen, Ajay, 90-Wynn Jr., Stephon, 91-Pieper, Cameron, 91-Drew, Devin, 92-Franke, Brendan, 95-Buschini, Brian, 97-Gunnerson, Blaise



#6 OKLAHOMA

			Drive Sta	rted		Drive E	Ended	Consumed		
Team	Qtr	Spot	Time	Obtained	Spot	Time	How lost	PI - Yds	TOP	
OU	1st	OU 25	15:00	Kickoff	OU 37	13:16	Punt	5 - 12	01:44	
OU		OU 25	11:19	Kickoff	NEB00	09:30	*TOUCHDOWN	5 - 75	01:49	
OU		OU 13	08:02	Punt	OU 17	07:22	Punt	3 - 4	00:40	
OU		OU 37	04:14	Punt	NEB00	01:57	*TOUCHDOWN	7 - 63	02:17	
OU		NEB23	00:43	Punt	NEB00	14:48	*TOUCHDOWN	5 - 23	00:55	
OU	2nd	OU 37	13:30	Punt	NEB00	11:35	*TOUCHDOWN	6 - 63	01:55	
OU		OU 18	07:01	Downs	NEB22	04:58	Missed FG	9 - 60	02:03	
OU		OU 35	02:54	Punt	NEB00	01:44	*TOUCHDOWN	5 - 65	01:10	
OU	3rd	NEB46	14:54	Fumble	NEB00	13:13	*TOUCHDOWN	7 - 46	01:41	
OU		OU 40	12:09	Punt	NEB00	08:59	*TOUCHDOWN	9 - 60	03:10	
OU		OU 23	07:04	Punt	NEB24	03:24	Fumble	7 - 53	03:40	
OU		OU 34	00:09	Downs	NEB28	11:47	Downs	9 - 38	03:22	
OU	4th	OU 20	10:14	Interception	OU 26	08:21	Punt	3 - 6	01:53	
OU		OU 25	03:17	Kickoff	OU 32	00:00	End of half	5 - 7	03:17	

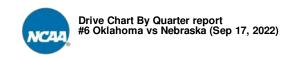
#6 Oklahoma	Q1	Q2	Q3	Q4	H1	H2	Total
Time of possession	07:13	05:20	08:40	08:23	12:33	17:03	29:36
3rd down conversions	3-5	2-3	4-6	1-2	5-8	5-8	10-16
Average field position	OU 35	OU 30	OU 38	OU 23	OU 33	OU 33	OU 33
4th down conversions	0-0	0-0	1-2	0-0	0-0	1-2	1-2

NEBRASKA

			Drive	Started		Drive I	Ended	Consumed		
Team	Qtr	Spot	Time	Obtained	Spot	Time	How lost	PI - Yds	TOP	
NEB	1st	NEB23	13:16	Punt	OU 00	11:19	*TOUCHDOWN	6 - 77	01:57	
NEB		NEB25	09:30	Kickoff	NEB43	08:02	Punt	4 - 18	01:28	
NEB		NEB32	07:22	Punt	NEB34	04:14	Punt	6 - 2	03:08	
NEB		NEB25	01:57	Kickoff	NEB13	00:43	Punt	312	01:14	
NEB	2nd	NEB25	14:48	Kickoff	NEB20	13:30	Punt	35	01:18	
NEB		NEB25	11:35	Kickoff	OU 18	07:01	Downs	11 - 57	04:34	
NEB		NEB22	04:58	FieldGoalMissed	NEB28	02:54	Punt	4 - 6	02:04	
NEB		NEB25	01:44	Kickoff	NEB35	00:00	End of half	6 - 10	01:44	
NEB	3rd	NEB25	15:00	Kickoff	NEB46	14:54	Fumble	1 - 21	00:06	
NEB		NEB25	13:13	Kickoff	NEB31	12:09	Punt	3 - 6	01:04	
NEB		NEB25	08:59	Kickoff	NEB34	07:04	Punt	3 - 9	01:55	
NEB		NEB24	03:24	Fumble	OU 34	00:09	Downs	7 - 42	03:15	
NEB	4th	NEB28	11:47	Downs	OU 38	10:14	Interception	6 - 34	01:33	
NEB		NEB18	08:21	Punt	OU 00	03:17	*TOUCHDOWN	13 - 82	05:04	

Nebraska	Q1	Q2	Q3	Q4	H1	H2	Total
Time of possession	07:47	09:40	06:20	06:37	17:27	12:57	30:24
3rd down conversions	1-4	1-5	0-3	4-5	2-9	4-8	6-17
Average field position	NEB26	NEB24	NEB25	NEB23	NEB25	NEB24	NEB25
4th down conversions	0-0	0-1	0-1	0-0	0-1	0-1	0-2





		Drive Started				Drive l	Consumed		
Team	Qtr	Spot	Time	Obtained	Spot	Time	How lost	PI - Yds	TOP
OU	1st	OU 25	15:00	Kickoff	OU 37	13:16	Punt	5 - 12	01:44
NEB		NEB23	13:16	Punt	OU 00	11:19	*TOUCHDOWN	6 - 77	01:57
OU		OU 25	11:19	Kickoff	NEB00	09:30	*TOUCHDOWN	5 - 75	01:49
NEB		NEB25	09:30	Kickoff	NEB43	08:02	Punt	4 - 18	01:28
OU		OU 13	08:02	Punt	OU 17	07:22	Punt	3 - 4	00:40
NEB		NEB32	07:22	Punt	NEB34	04:14	Punt	6 - 2	03:08
OU		OU 37	04:14	Punt	NEB00	01:57	*TOUCHDOWN	7 - 63	02:17
NEB		NEB25	01:57	Kickoff	NEB13	00:43	Punt	312	01:14
OU		NEB23	00:43	Punt	NEB00	14:48	*TOUCHDOWN	5 - 23	00:55
NEB	2nd	NEB25	14:48	Kickoff	NEB20	13:30	Punt	35	01:18
OU		OU 37	13:30	Punt	NEB00	11:35	*TOUCHDOWN	6 - 63	01:55
NEB		NEB25	11:35	Kickoff	OU 18	07:01	Downs	11 - 57	04:34
OU		OU 18	07:01	Downs	NEB22	04:58	Missed FG	9 - 60	02:03
NEB		NEB22	04:58	FieldGoalMissed	NEB28	02:54	Punt	4 - 6	02:04
OU		OU 35	02:54	Punt	NEB00	01:44	*TOUCHDOWN	5 - 65	01:10
NEB		NEB25	01:44	Kickoff	NEB35	00:00	End of half	6 - 10	01:44
NEB	3rd	NEB25	15:00	Kickoff	NEB46	14:54	Fumble	1 - 21	00:06
OU		NEB46	14:54	Fumble	NEB00	13:13	*TOUCHDOWN	7 - 46	01:41
NEB		NEB25	13:13	Kickoff	NEB31	12:09	Punt	3 - 6	01:04
OU		OU 40	12:09	Punt	NEB00	08:59	*TOUCHDOWN	9 - 60	03:10
NEB		NEB25	08:59	Kickoff	NEB34	07:04	Punt	3 - 9	01:55
OU		OU 23	07:04	Punt	NEB24	03:24	Fumble	7 - 53	03:40
NEB		NEB24	03:24	Fumble	OU 34	00:09	Downs	7 - 42	03:15
OU		OU 34	00:09	Downs	NEB28	11:47	Downs	9 - 38	03:22
NEB	4th	NEB28	11:47	Downs	OU 38	10:14	Interception	6 - 34	01:33
OU		OU 20	10:14	Interception	OU 26	08:21	Punt	3 - 6	01:53
NEB		NEB18	08:21	Punt	OU 00	03:17	*TOUCHDOWN	13 - 82	05:04
OU		OU 25	03:17	Kickoff	OU 32	00:00	End of half	5 - 7	03:17



R1

P2

R3

R4

R7

P5

1st Quarter

Nebraska wins toss and defers; OU will receive; NEB will defend South end-zone.

#92 B.Franke	kickoff 65 yards	to the OU	00, Touchback.

#6	Oklahoma	drive	starts	at	15:00	
----	----------	-------	--------	----	-------	--

1-10 OU 25 No Huddle-Shotgun #0 E.Gray rush middle for 6 yards gain to the OU 31 (#28 L.Reimer).

2-4 OU 31 No Huddle-Shotgun #0 E.Gray rush left for 9 yards gain to the OU 40 (#42 N.Henrich; #28 L.Reimer), 1ST DOWN.

1-10 OU 40 No Huddle-Shotgun #8 D.Gabriel sacked for loss of 4 yards to the OU 36 (#28 L.Reimer).

OU 36 No Huddle-Shotgun #0 E.Gray rush left for 1 yard gain to the OU 37 (#1 M.Buford Jr.). 2-14

No Huddle-Shotgun #8 D.Gabriel pass incomplete short left to #10 T.Wease QB hurried by #44 G.Nelson. 3-13 OU 37

4-13 OU 37 #37 M.Turk punt 40 yards to the NEB23 fair catch by #3 T.Palmer at NEB23.

Nebraska drive starts at 13:16

1-10 NEB23 No Huddle-Shotgun #11 C.Thompson pass complete deep right to #4 A.Brown for 11 yards to the NEB34 (#0 P1 W.Washington; #23 D.White), 1ST DOWN.

5 plays, 12 yards, 01:44

1-10 NEB34 No Huddle-Shotgun #11 C.Thompson pass complete deep left to #3 T.Palmer for 16 yards to the NEB50 (#5 B.Bowman), 1ST DOWN.

1-10 OU 50 No Huddle-Shotgun #10 A.Grant rush middle for 11 yards gain to the OU 39 (#25 J.Broiles; #5 B.Bowman), 1ST DOWN.

1-10 OU 39 No Huddle-Shotgun #11 C.Thompson pass complete short right to #3 T.Palmer for 9 yards to the OU 30 (#0 W.Washington).

No Huddle-Shotgun #10 A.Grant rush middle for 3 yards gain to the OU 27 (#5 B.Bowman), 1ST DOWN. OU 30

1-10 OU 27 PENALTY NEB False Start (#3 T.Palmer) 5 yards from OU 27 to OU 32. NO PLAY.

No Huddle-Shotgun #11 C.Thompson pass complete deep middle to #3 T.Palmer for 32 yards to the OU 00 TOUCHDOWN, 1-15 OU 32 P5 clock 11:19, 1ST DOWN.

#38 T.Bleekrode kick attempt good (H: #95 B.Buschini, LS: #91 C.Pieper) OU 03

#6 Oklahoma 0, Nebraska 7.

6 plays, 77 yards, 01:57

#92 B.Franke kickoff 65 yards to the OU 00, Touchback.

#6 Oklahoma drive starts at 11:19

1-10 OU 25 No Huddle-Shotgun #24 M.Major rush middle for 2 yards gain to the OU 27 (#28 L.Reimer; #72 N.Hutmacher).

OU 27 No Huddle-Shotgun #8 D.Gabriel pass complete short left to #17 M.Mims for 9 yards to the OU 36 (#6 Q.Newsome), 1ST P2 2-8 DOWN.

1-10 OU 36 No Huddle-Shotgun #24 M.Major rush right for 1 yard loss to the OU 35 (#42 N.Henrich).

2-11 OU 35 No Huddle-Shotgun #17 M.Mims rush right for 4 yards gain to the OU 39 (#0 T.Hill)

OU 39 No Huddle-Shotgun #8 D.Gabriel rush middle for 61 yards gain to the NEB00 TOUCHDOWN, clock 09:30, 1ST DOWN. R3

NEB03 #34 Z.Schmit kick attempt good (H: #37 M.Turk, LS: #51 K.Kelleher)

#6 Oklahoma 7, Nebraska 7.

5 plays, 75 yards, 01:49

#34 Z.Schmit kickoff 65 yards to the NEB00, Touchback.

Nebraska drive starts at 09:30

1-10 NEB25 No Huddle-Shotgun #10 A.Grant rush right for 12 yards gain to the NEB37 (#28 D.Stutsman), out of bounds, 1ST DOWN. R6 1-10 NEB37 No Huddle-Shotgun #11 C.Thompson pass complete short right to #7 M.Washington for 8 yards to the NEB45 (#0

4 plays, 18 yards, 01:28

W.Washington).

2-2 NEB45 No Huddle-Shotgun #10 A.Grant rush right for 2 yards loss to the NEB43 (#14 R.Grimes).

NEB43 No Huddle-Shotgun #11 C.Thompson pass incomplete short middle to #7 M.Washington. 3-4

NEB43 #95 B.Buschini punt 44 yards to the OU 13 fair catch by #17 M.Mims at OU 13.

#6 Oklahoma drive starts at 08:02

1-10 OU 13 No Huddle-Shotgun #8 D.Gabriel rush left for 4 yards gain to the OU 17, End Of Play.

No Huddle-Shotgun #8 D.Gabriel pass incomplete short middle to #10 T.Wease. 2-6 OU 17

OU 17 No Huddle-Shotgun #8 D.Gabriel pass incomplete short right to #0 E.Gray QB hurried by #32 O.Mathis. 3-6

No Huddle-Shotgun #11 C.Thompson sacked for loss of 7 yards to the NEB34 (#8 J.Laulu).

OU 17 #37 M.Turk punt 50 yards to the NEB33 #3 T.Palmer return for loss of 1 yard to the NEB32, out of bounds at NEB32.

3 plays, 4 yards, 00:40

Nebraska drive starts at 07:22

3-12 NEB41

1-10 NEB32 PENALTY NEB False Start (#73 B.Bando) 5 yards from NEB32 to NEB27. NO PLAY.

1-15 NEB27 No Huddle-Shotgun #9 A.Allen rush middle for 10 yards gain to the NEB37 (#9 D.Graham).

No Huddle-Shotgun #9 A.Allen rush left for 4 yards gain to the NEB41 (#12 K.Lawrence). NFB37 2-5

3-1 NEB41 No Huddle-Shotgun #9 A.Allen rush middle for 2 yards gain to the NEB43 (#23 D.White), 1ST DOWN.

1-10 NEB43 No Huddle-Shotgun #11 C.Thompson pass complete short right to #83 T.Vokolek for 2 yards to the NEB45 (#17 D.Harmon).

NEB45 No Huddle-Shotgun #11 C.Thompson sacked for loss of 4 yards to the NEB41 (#23 D.White). 2-8

#95 B.Buschini punt 47 yards to the OU 19 #17 M.Mims return 18 yards to the OU 37 (#82 C.Brewington; #28 L.Reimer). 4-19 NEB34

6 plays, 2 yards, 03:08

#6 Oklahoma drive starts at 04:14 1-10 OU 37 No Huddle-Shotgun #8 D.Gabriel rush middle for 3 yards loss to the OU 34 (#8 M.Farmer).

- No Huddle-Shotgun #8 D.Gabriel pass complete deep left to #12 D.Stoops for 13 yards to the OU 47, End Of Play, 1ST 2-13 OU 34 P4 DOWN.
- 1-10 OU 47 No Huddle-Shotgun #8 D.Gabriel pass complete deep right to #17 M.Mims for 11 yards to the NEB42 (#8 M.Farmer; #31 C.Kolarevic), 1ST DOWN.
- 1-10 NEB42 No Huddle-Shotgun #24 M.Major rush middle for 4 yards gain to the NEB38 (#31 C.Kolarevic; #90 S.Wynn Jr.).
- 2-6 NEB38 No Huddle-Shotgun #12 D.Stoops rush left for 0 yards to the NEB38 (#32 O.Mathis).
- No Huddle-Shotgun #8 D.Gabriel pass complete deep middle to #12 D.Stoops for 13 yards to the NEB25 (#8 M.Farmer), 3-6 NEB38 P6 1ST DOWN.
- 1-10 NEB25 No Huddle-Shotgun #8 D.Gabriel pass complete deep right to #3 J.Farooq for 25 yards to the NEB00 TOUCHDOWN, clock 01:57, 1ST DOWN.
 - NEB03 #34 Z.Schmit kick attempt good (H: #37 M.Turk, LS: #51 K.Kelleher)



P8

#6 Oklahoma 14, Nebraska 7.

7 plays, 63 yards, 02:17

#34 Z.Schmit kickoff 62 yards to the NEB03 fair catch by #3 T.Palmer at NEB03.

Nebraska drive starts at 01:57

1-10 NEB25 No Huddle-Shotgun #10 A.Grant rush left for 1 yard loss to the NEB24 (#8 J.Laulu; #26 K.Walker).

2-11 NEB24 No Huddle-Shotgun #11 C.Thompson pass incomplete short right to #4 A.Brown.

3-11 NEB24 No Huddle-Shotgun #11 C.Thompson sacked for loss of 11 yards to the NEB13 (#31 J.Redmond).

4-22 NEB13 #95 B.Buschini punt 44 yards to the OU 43 #17 M.Mims return 34 yards to the NEB23 (#95 B.Buschini).

3 plays, -12 yards, 01:14

#6 Oklahoma drive starts at 00:43

1-10 NEB23 No Huddle-Shotgun #8 D.Gabriel pass incomplete short middle to #9 B.Willis.

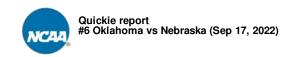
2-10 NEB23 No Huddle-Shotgun #0 E.Gray rush right for 7 yards gain to the NEB16 (#44 G.Nelson).

3-3 NEB16 No Huddle-Shotgun #8 D.Gabriel pass complete short left to #9 B.Willis for 7 yards to the NEB09 (#28 L.Reimer), 1ST DOWN.

(14:51) Timeout by NEB.

		Time		1st D	owns		Conve	rsions			
Summary	Score	Poss	R	Р	X	Т	3rd	4td	Rushing	Passing	Penalties
#6 Oklahoma	14	07:13	2	6	0	8	3-5	0-0	13-90	6-10-0-78	0-0
Nebraska	7	07:47	4	3	0	7	1-4	0-0	11-17	6-8-0-78	2-10





1st 09:30 OU - #8 D.Gabriel 61 yd rush (#34 Z.Schmit kick), 5-75, 01:49

1st 01:57 OU - #3 J.Farooq 25 yd pass from #8 D.Gabriel (#34 Z.Schmit kick), 7-63, 02:17

Date: Sep 17, 2022 Site: Lincoln, Nebraska Stadium: Memorial Stadium Attendance: 87161

7-7

14-7

FIRST QUARTER									OU				NE	3	
Score									14				7		
FIRST DOWNS									8				7		
RUSHES-YARDS (NE	ET)							1	13-90				11-1	7	
PASSING YDS (NET)								78				78		
Passes Cmp-Att-Int								6	-10-0				6-8-	0	
TOTAL OFFENSE PI	LAYS-YAI	RDS						2	3-168				19-9	5	
Fumble Returns-Yards	S								0-0				0-0	1	
Punt Returns-Yards									2-52				11	j	
Kickoff Returns-Yards	3								0-0				0-0	,	
Interception Returns-\	⁄ards								0-0				0-0		
Punts (Number-Avg)								2	-45.0				3-45	.0	
Fumbles-Lost									1-0				0-0)	
Penalties-Yards									0-0				2-10)	
Possession Time								(7:13				07:4	.7	
Third-Down Conversion	ons							3	3 of 5				1 of	4	
Fourth-Down Convers	ions							(of 0				0 of	0	
Red-Zone Scores-Cha	ances								1-1				0-0)	
		N	IEBR	ASKA											
Rushing	No.	Gain	Loss	Net	TD	Lg	Avg	Rushing	No.	Gain	Loss	Net	TD	Lg	Αv
Dillon Gabriel	4	65	7	58	1	61	14.5	Anthony Grant	5	26	3	23	0	12	
Eric Gray	4	23	0	23	0	9	5.8	Ajay Allen	3	16	0	16	0	10	5.3
Marcus Major	3	6	1	5	0	4	1.7	Casey Thompson	3	0	22	-22	0	0	-7.
Marvin Mims	1	4	0	4	0	4	4.0								
Passing	C-A-	I	Yds	TD	Lon	g	Sack	Passing	C-A-I	١	/ds T	D	Lon	g	Sack
Dillon Gabriel	6-10-	0	78	1	25		1	Casey Thompson	6-8-0		78	1	32		3
Receiving	TAR	No.	Yards	Y	AC	TD	Long	Receiving	TAR	No.	Yards	YA	AC .	TD	Long
Drake Stoops	2	2	26	9	9	0	13	Trey Palmer	3	3	57	3	1	1	32
Marvin Mims	2	2	20	4	1	0	11	Alante Brown	2	1	11	5	5	0	11
Jalil Farooq	1	1	25	2	2	1	25	Marcus Washington	2	1	8	C)	0	8
Brayden Willis	2	1	7	6	6	0	7	Travis Vokolek	1	1	2	C)	0	2
Punting	No.	Yds	Avg	Lor	ng	In20	ТВ	Punting	No.	Yds	Avg	Lor	ng	In20	TE
Michael Turk	2	90	45.0	50)	0	0	Brian Buschini	3	135	45.0	47	7	1	0
Punt Returns	No.		Yards		TD		Long	Punt Returns	No.		Yards		TD	L	Long
Marvin Mims	2		52		0		34	Trey Palmer	1		-1		0		0
Kick Returns	No.		Yards		TD		Long	Kick Returns	No.		Yards		TD	L	Long
Tackles	UA-	4	Total	;	Sacks		TFL	Tackles	UA-	A	Total	,	Sacks		TFL
Billy Bowman	2-1		3		0.0		0.0	Luke Reimer	3-3		6		1.0		1.0
	2-1		3		1.0		1.0	Myles Farmer	2-1		3		0.0		1.0
DaShaun White							0.0	Chris Kolarevic	0-2						0.0
DaShaun White Woodi Washington			3		0.0		0.0	Offits Notalevic			2		0.0		
DaShaun White Woodi Washington Jonah Laulu	2-1 1-1		3 2		0.0		1.5	Nick Henrich	1-1		2		0.0		1.0



P12

R10

R15

2nd Quarter

1-G NEB09 No Huddle-Shotgun #8 D.Gabriel pass complete short right to #17 M.Mims for 8 yards to the NEB01, out of bounds at NEB01.

(14:51) Timeout by NEB.

2-G NEB01 No Huddle-Shotgun #24 M.Major rush middle for 1 yard gain to the NEB00 TOUCHDOWN, clock 14:48.

NEB03 #34 Z.Schmit kick attempt good (H: #37 M.Turk, LS: #51 K.Kelleher).

#6 Oklahoma 21, Nebraska 7.

5 plays, 23 yards, 00:55 #34 Z.Schmit kickoff 65 yards to the NEB00, Touchback.

Nebraska drive starts at 14:48

1-10 NEB25 No Huddle-Shotgun #11 C.Thompson pass complete short middle to #3 T.Palmer for 6 yards loss to the NEB19 (#40 E.Downs).

2-16 NEB19 No Huddle-Shotgun #11 C.Thompson pass incomplete short middle to #4 A.Brown.

3-16 NEB19 No Huddle-Shotgun #10 A.Grant rush left for 1 yard gain to the NEB20 (#40 E.Downs).

4-15 NEB20 #95 B.Buschini punt 43 yards to the OU 37 fair catch by #17 M.Mims at OU 37.

#6 Oklahoma drive starts at 13:30

1-10 OU 37 No Huddle-Shotgun #8 D.Gabriel pass incomplete short middle to #17 M.Mims.

2-10 OU 37 No Huddle-Shotgun #12 D.Stoops rush right for 5 yards gain to the OU 42 (#8 M.Farmer; #32 O.Mathis).

3-5 OU 42 No Huddle-Shotgun #8 D.Gabriel pass complete short left to #22 D.Parker for 5 yards to the OU 47 (#31 C.Kolarevic), 1ST P9 DOWN.

3 plays, -5 yards, 01:18

(12:25) Timeout by OU.

1-10 OU 47 No Huddle-Shotgun #8 D.Gabriel pass incomplete short middle to #17 M.Mims PENALTY NEB Pass Interference (#6 X10 Q.Newsome) 15 yards from OU 47 to NEB38, 1ST DOWN. NO PLAY.

1-10 NEB38 No Huddle-Shotgun #24 M.Major rush left for 2 yards gain to the NEB36 (#91 D.Drew; #32 O.Mathis)

2-8 NEB36 No Huddle-Shotgun #8 D.Gabriel pass complete deep left to #9 B.Willis for 12 yards to the NEB24 (#1 M.Buford Jr.), 1ST P11 DOWN.

1-10 NEB24 No Huddle-Shotgun #9 B.Willis pass complete deep left to #24 M.Major for 24 yards to the NEB00 TOUCHDOWN, clock 11:35, 1ST DOWN.

NEB03 #34 Z.Schmit kick attempt good (H: #37 M.Turk, LS: #51 K.Kelleher)

#6 Oklahoma 28, Nebraska 7.

6 plays, 63 yards, 01:55 #34 Z.Schmit kickoff 65 yards to the NEB00, Touchback.

Nebraska drive starts at 11:35

1-10 NEB25 No Huddle-Shotgun #9 A.Allen rush middle for 3 yards loss to the NEB22, End Of Play.

2-13 NEB22 No Huddle-Shotgun #11 C.Thompson pass incomplete short right to #3 T.Palmer broken up by #23 D.White.

3-13 NEB22 No Huddle-Shotgun #11 C.Thompson pass complete deep right to #3 T.Palmer for 15 yards to the NEB37 (#23 D.White), P8 1ST DOWN.

1-10 NEB37 No Huddle-Shotgun #9 A.Allen rush right for 1 yard gain to the NEB38 (#88 J.Kelley; #2 D.Ugwoegbu).

2-9 NEB38 No Huddle-Shotgun #11 C.Thompson pass complete short left to #82 C.Brewington for 6 yards to the NEB44 (#2 D.Ugwoegbu).

3-3 NEB44 PENALTY NEB False Start (#4 A.Brown) 5 yards from NEB44 to NEB39. NO PLAY.

3-3 NEB44 PENALTY NEB False Start (#4 A.Brown) 5 yards from NEB44 to NEB39. NO PLAY.

3-8 NEB39 No Huddle-Shotgun #11 C.Thompson pass incomplete short left to #3 T.Palmer PENALTY OU Pass Interference (#4 X9 J.Davis) 15 yards from NEB39 to OU 46, 1ST DOWN. NO PLAY.

(09:29) Timeout by OU.

1-10 OU 46 No Huddle-Shotgun #9 A.Allen rush left for 6 yards gain to the OU 40 (#4 J.Davis), out of bounds.

2-4 OU 40 No Huddle-Shotgun #9 A.Allen rush left for 13 yards gain to the OU 27 (#5 B.Bowman), 1ST DOWN.

1-10 OU 27 No Huddle-Shotgun #11 C.Thompson pass complete short left to #49 N.Boerkircher for 4 yards to the OU 23 (#28 D.Stutsman).

2-6 OU 23 No Huddle-Shotgun #9 A.Allen rush left for 2 yards gain to the OU 21 (#23 D.White; #14 R.Grimes).

3-4 OU 21 No Huddle-Shotgun #11 C.Thompson rush middle for 2 yards gain to the OU 19 (#2 D.Ugwoegbu, #33 M.Stripling).

4-2 OU 19 No Huddle-Shotgun #10 A.Grant rush right for 1 yard gain to the OU 18 (#23 D.White).

11 plays, 57 yards, 04:34

#6 Oklahoma drive starts at 07:01

1-10 OU 18 No Huddle-Shotgun #8 D.Gabriel pass complete deep middle to #9 B.Willis for 13 yards to the OU 31 (#1 M.Buford Jr.) PENALTY OU Ineligible Downfield on Pass (#56 C.Murray) 5 yards from OU 18 to OU 13. NO PLAY.

1-15 OU 13 No Huddle-Shotgun #8 D.Gabriel pass complete deep right to #3 J.Farooq for 25 yards to the OU 38 (#37 P.Sanford), 1ST P13 DOWN.

1-10 OU 38 No Huddle-Shotgun #8 D.Gabriel pass incomplete short middle to #3 J.Farooq.

2-10 OU 38 No Huddle-Shotgun #0 E.Gray rush left for 25 yards gain to the NEB37 (#6 Q.Newsome), out of bounds, 1ST DOWN.

1-10 NEB37 No Huddle-Shotgun #8 D.Gabriel pass incomplete short left to #17 M.Mims.

2-10 NEB37 No Huddle-Shotgun #0 E.Gray rush middle for 15 yards gain to the NEB22 (#2 C.Tannor), 1ST DOWN.

1-10 NEB22 No Huddle-Shotgun #8 D.Gabriel pass incomplete short left to #10 T.Wease.

2-10 NEB22 No Huddle-Shotgun #8 D.Gabriel pass incomplete short left to #9 B.Willis QB hurried by #23 I.Gifford.

3-10 NEB22 No Huddle-Shotgun #8 D.Gabriel rush middle for 0 yards to the NEB22 (#99 T.Robinson).

4-10 NEB22 #34 Z.Schmit field goal attempt from 39 yards NO GOOD (H: #37 M.Turk, LS: #51 K.Kelleher), clock 04:58. 9 plays, 60 yards, 02:03

Nebraska drive starts at 04:58

1-10 NEB22 No Huddle-Shotgun #10 A.Grant rush left for 5 yards loss to the NEB17 (#20 C.Smith).

2-15 NEB17 No Huddle-Shotgun #11 C.Thompson pass incomplete short left to #5 O.Manning QB hurried by #23 D.White PENALTY OU X11 Targeting (#23 D.White) 15 yards from NEB17 to NEB32, 1ST DOWN. NO PLAY.

#6 Oklahoma #23 D.White has been disqualified.

1-10 NEB32 No Huddle-Shotgun #9 A.Allen rush right for 5 yards gain to the NEB37 (#28 D.Stutsman; #2 D.Ugwoegbu).

2-5 NEB37 No Huddle-Shotgun #11 C.Thompson pass complete short left to #3 T.Palmer for 1 yard to the NEB38 (#7 J.Kanak).

3-4 NEB38 No Huddle-Shotgun #11 C.Thompson sacked for loss of 10 yards to the NEB28 (#40 E.Downs) PENALTY NEB Chop Block



R18

declined.

4-14 NEB28 #95 B.Buschini punt 38 yards to the OU 34 #81 T.West return 1 yard to the OU 34 fumbled by #81 T.West at OU 34 recovered by OU #26 K.Walker at OU 35, End Of Play.

4 plays, 6 yards, 02:04

#6 Oklahoma drive starts at 02:54

1-10 OU 35 No Huddle-Shotgun #24 M.Major rush right for 5 yards gain to the OU 40 (#8 M.Farmer).

No Huddle-Shotgun #24 M.Major rush lett for 4 yards gain to the OU 44 (#31 C.Kolarevic; #42 N.Henrich). OU 40

3-1 OU 44 No Huddle-Shotgun #24 M.Major rush middle for 2 yards gain to the OU 46 (#90 S.Wynn Jr.; #91 D.Drew), 1ST DOWN. R16 No Huddle-Shotgun #8 D.Gabriel pass complete deep right to #17 M.Mims for 38 yards to the NEB16 (#1 M.Buford Jr.), 1ST 1-10 OU 46 P17 DOWN.

1-10 NEB16 No Huddle-Shotgun #0 E.Gray rush middle for 16 yards gain to the NEB00 TOUCHDOWN, clock 01:44, 1ST DOWN. NEB03 #34 Z.Schmit kick attempt good (H: #37 M.Turk, LS: #51 K.Kelleher).

#6 Oklahoma 35, Nebraska 7.

5 plays, 65 yards, 01:10

#34 Z.Schmit kickoff 65 yards to the NEB00, Touchback.

Nebraska drive starts at 01:44

1-10 NEB25 No Huddle-Shotgun #10 A.Grant rush middle for 3 yards gain to the NEB28 (#20 C.Smith; #7 J.Kanak)

NEB28 No Huddle-Shotgun #11 C.Thompson pass complete short left to #7 M.Washington for 9 yards to the NEB37 (#28 P12 D.Stutsman; #9 D.Graham), 1ST DOWN.

 1-10 NEB37 No Huddle-Shotgun #11 C.Thompson pass complete short left to #3 T.Palmer for 1 yard to the NEB38 (#20 C.Smith).
 2-9 NEB38 No Huddle-Shotgun #10 A.Grant rush left for 3 yards gain (3) to the NEB41 (#2 D.Ugwoegbu) PENALTY NEB Holding (#69 T.Corcoran) 10 yards from NEB41 to NEB31.

2-16 NEB31 No Huddle-Shotgun #10 A.Grant rush right for 4 yards gain to the NEB35 (#7 J.Kanak; #17 D.Harmon).

3-12 NEB35 No Huddle-Shotgun #11 C.Thompson pass incomplete short middle to #10 A.Grant QB hurried by #7 J.Kanak. 6 plays, 10 yards, 01:44

		1st D	owns		Conve	rsions					
Summary	Score	Poss	R	Р	X	Т	3rd	4td	Rushing	Passing	Penalties
#6 Oklahoma	21	05:20	4	5	1	10	2-3	0-0	10-75	6-11-0-112	3-35
Nebraska	0	09:40	1	2	2	5	1-5	0-1	14-23	7-10-0-30	3-30





14:48 OU - #24 M.Major 1 yd rush (#34 Z.Schmit kick), 5-23, 00:55

2nd 01:44 OU - #0 E.Gray 16 yd rush (#34 Z.Schmit kick), 5-65, 01:10

2nd $\,$ 11:35 $\,$ OU - #24 M.Major 24 yd pass from #9 B.Willis (#34 Z.Schmit kick), 6-63, 01:55 $\,$

2nd

Date: Sep 17, 2022 Site: Lincoln, Nebraska Stadium: Memorial Stadium Attendance: 87161

7-0

14-0

21-0

SECOND QUARTER	}								C	U				NEE	3	
Score									2	21				0		
FIRST DOWNS									1	0				5		
RUSHES-YARDS (N	ET)								10	-75				14-2	3	
PASSING YDS (NET	Γ)								1	12				30		
Passes Cmp-Att-Int									6-1	1-0				7-10-	0	
TOTAL OFFENSE P	LAYS-YA	RDS							21-	187				24-5	3	
Fumble Returns-Yard	ds								0	-0				0-0		
Punt Returns-Yards								1-1						0-0		
Kickoff Returns-Yard	s							0-0						0-0		
Interception Returns-	Yards								0	-0				0-0		
Punts (Number-Avg)									0-	0.0				2-40.	5	
Fumbles-Lost									1	-0				0-0		
Penalties-Yards									3-	35				3-30)	
Possession Time									05	:20				09:4	0	
Third-Down Conversi	ons								2 (of 3				1 of	5	
Fourth-Down Convers	sions								0 0	of 0				0 of	1	
Red-Zone Scores-Ch	ances								1	-1				0-1		
	#6	OKL	АНОМА							1	NEBR	ASKA				
Rushing	No.	Gain	Loss	Net	TD	Lg	Avg		Rushing	No.	Gain	Loss	Net	TD	Lg	Av
Eric Gray	3	56	0	56	1	25	18.7		Ajay Allen	6	27	3	24	0	13	4.0
Marcus Major	5	14	0	14	1	5	2.8		Anthony Grant	6	12	5	7	0	4	1.2
Drake Stoops	1	5	0	5	0	5	5.0		Casey Thompson	2	2	10	-8	0	2	-4.0
Dillon Gabriel	1	0	0	0	0	0	0.0									
Passing	C-A-	1	Yds	TD	Long	g	Sack		Passing	C-A	-l	Yds	TD	Lon	g	Sack
Dillon Gabriel	5-10-	0	88	0	38	<u>- </u>	0		Casey Thompson	7-10	-0	30	0	15		1
Brayden Willis	1-1-()	24	1	24		0		, ,							
Receiving	TAR	No.	Yard	s Y	AC	TD	Long		Receiving	TAR	No.	Yards	Y	AC .	TD	Long
Marvin Mims	4	2	46		40	0	38		Trey Palmer	5	4	11	8	3	0	15
Jalil Faroog	2	1	25	-	15	0	25		Marcus Washington	1	1	9	3	3	0	9
Marcus Major	1	1	24		5	1	24		Chancellor Brewington	1	1	6	()	0	6
Brayden Willis	2	1	12		9	0	12		Nate Boerkircher	1	1	4	ç)	0	4
Punting	No.	Yds	Avg	Lo	ng	In20	ТВ		Punting	No.	Yds	Avg	Lor	ng	In20	ТВ
.									Brian Buschini	2	81	40.5	43		0	0
Punt Returns	No.		Yards		TD	L	.ong		Punt Returns	No.		Yards		TD	L	.ong
Trevon West	1		1		0		1									
Kick Returns	No.		Yards		TD	L	.ong		Kick Returns	No.		Yards		TD	L	.ong
Tackles	UA-	A	Total		Sacks		TFL		Tackles	UA-	·A	Total	:	Sacks		TFL
David Ugwoegbu	2-3		5		0.0		0.0		Chris Kolarevic	1-1		2		0.0		0.0
Clayton Smith	2-1		3		0.0		1.0		Devin Drew	0-2	2	2		0.0		0.0
Danny Stutsman	1-2		3		0.0		0.0		Marques Buford Jr.	2-0		2		0.0		0.0
DaShaun White	2-1		3		0.0		0.0		Myles Farmer	1-1		2		0.0		0.0
Qtr Time Scoring									·							V-H



R19

R22

R28

3rd Quarter

#34 Z.Schmit kickoff 65 yards to the NEB00, Touchback.

Nebraska drive starts at 15:00

1-10 NEB25 No Huddle-Shotgun #11 C.Thompson pass complete deep middle to #3 T.Palmer for 21 yards to the NEB46 fumbled by #3 T.Palmer at NEB46 forced by #7 J.Kanak recovered by OU #7 J.Kanak at NEB46, End Of Play.

1 plays, 21 yards, 00:06

#6 Oklahoma drive starts at 14:54

- 1-10 NEB46 No Huddle-Shotgun #0 E.Gray rush left for 7 yards gain to the NEB39 (#1 M.Buford Jr.).
- 2-3 NEB39 No Huddle-Shotgun #0 E.Gray rush middle for 3 yards gain to the NEB36 (#44 G.Nelson), 1ST DOWN.
- 1-10 NEB36 No Huddle-Shotgun #8 D.Gabriel pass complete short right to #0 E.Gray for 4 yards to the NEB32 (#42 N.Henrich). No Huddle-Shotgun #8 D.Gabriel pass incomplete short right to #3 J.Faroog broken up by #11 B.Clark. 2-6 NEB32
- No Huddle-Shotgun #8 D.Gabriel pass complete short right to #3 J.Farooq for 8 yards to the NEB24 (#11 B.Clark), 1ST 3-6 P20 NEB32 DOWN.
- 1-10 NEB24 No Huddle-Shotgun #0 E.Gray rush middle for 3 yards gain to the NEB21 (#28 L.Reimer; #44 G.Nelson)
- NEB21 No Huddle-Shotgun #0 E.Gray rush middle for 21 yards gain to the NEB00 TOUCHDOWN, clock 13:13, 1ST DOWN. NEB03 #34 Z.Schmit kick attempt good (H: #37 M.Turk, LS: #51 K.Kelleher). 2-7 R21

#6 Oklahoma 42, Nebraska 7.

7 plays, 46 yards, 01:41

#34 Z.Schmit kickoff 65 yards to the NEB00, Touchback.

Nebraska drive starts at 13:13

- 1-10 NEB25 No Huddle-Shotgun #10 A.Grant rush left for 6 yards gain to the NEB31 (#14 R.Grimes).
- NEB31 No Huddle-Shotgun #10 A.Grant rush middle for 0 yards to the NEB31 (#2 D.Ugwoegbu).
- NEB31 No Huddle-Shotgun #11 C.Thompson pass incomplete short left to #83 T.Vokolek. 3-4
- NEB31 #95 B.Buschini punt 29 yards to the OU 40.

3 plays, 6 yards, 01:04

#6 Oklahoma drive starts at 12:09 1-10 OU 40 No Huddle-Shotgun #24 M.Major rush left for 11 yards gain to the NEB49 (#1 M.Buford Jr.), 1ST DOWN.

- 1-10 NEB49 No Huddle-Shotgun #24 M.Major rush middle for 3 yards gain to the NEB46 (#32 O.Mathis).
- NEB46 No Huddle-Shotgun #24 M.Major rush middle for 2 yards gain to the NEB44 (#32 O.Mathis).
- No Huddle-Shotgun #8 D.Gabriel pass complete short right to #12 D.Stoops for 6 yards to the NEB38 (#31 C.Kolarevic), 3-5 NEB44 P23 1ST DOWN.
- 1-10 NEB38 No Huddle-Shotgun #8 D.Gabriel sacked for loss of 3 yards to the NEB41 (#91 D.Drew).
- 2-13 NEB41 No Huddle-Shotgun #8 D.Gabriel pass complete deep left to #10 T.Wease for 31 yards to the NEB10 (#6 Q.Newsome), 1ST P24 DOWN.
- 1-G NEB10 No Huddle-Shotgun #8 D.Gabriel pass incomplete short middle to #22 D.Parker PENALTY OU Ineligible Downfield on Pass (#60 T.Guyton) 5 yards from NEB10 to NEB15. NO PLAY.
- 1-G NEB15 No Huddle-Shotgun #8 D.Gabriel pass incomplete short middle to #0 E.Gray.
- NEB15 No Huddle-Shotgun #24 M.Major rush middle for 0 yards to the NEB15 (#32 O.Mathis). 2-G
- NEB15 No Huddle-Shotgun #8 D.Gabriel pass complete deep left to #10 T.Wease for 15 yards to the NEB00 TOUCHDOWN, clock 3-G 08:59. 1ST DOWN.

NEB03 #34 Z.Schmit kick attempt good (H: #37 M.Turk, LS: #51 K.Kelleher).

#6 Oklahoma 49, Nebraska 7.

9 plays, 60 yards, 03:10

#34 Z.Schmit kickoff 65 yards to the NEB00, Touchback.

Nebraska drive starts at 08:59

- 1-10 NEB25 No Huddle-Shotgun #9 A.Allen rush left for 9 yards gain to the NEB34 (#37 J.Harrington; #13 S.Whitter).
- NEB34 No Huddle-Shotgun #9 A.Allen rush left for 0 yards to the NEB34 (#44 K.Gilliam).
- #9 A.Allen injured on the play.
- NEB34 No Huddle-Shotgun #6 C.Purdy pass complete short left to #2 I.Garcia-Castaneda for 0 yards to the NEB34 fumbled by #2 I.Garcia-Castaneda at NEB40 forced by #12 K.Lawrence recovered by NEB #73 B.Bando at NEB34, End Of Play. (07:14) Timeout by OU
- 4-1 NEB34 #38 T.Bleekrode punt 51 yards to the OU 15 #17 M.Mims return 8 yards to the OU 23 (#23 I.Gifford), out of bounds. 3 plays, 9 yards, 01:55

#6 Oklahoma drive starts at 07:04

- No Huddle-Shotgun #11 D.Beville pass complete short middle to #6 L.Bunkley-Shelton for 10 yards to the OU 33 (#6 P26 1-10 OU 23 Q.Newsome; #42 N.Henrich), 1ST DOWN. **R27**
- 1-10 OU 33 No Huddle-Shotgun #2 J.Barnes rush left for 31 yards gain to the NEB36 (#1 M.Buford Jr.), 1ST DOWN.
- 1-10 NEB36 No Huddle-Shotgun #2 J.Barnes rush middle for 3 yards gain to the NEB33 (#28 L.Reimer; #2 C.Tannor).
- NEB33 No Huddle-Shotgun #2 J.Barnes rush middle for 2 yards gain to the NEB31 (#42 N.Henrich). 2-7 No Huddle-Shotgun #2 J.Barnes rush left for 1 yard gain to the NEB30 (#44 G.Nelson). 3-5 NEB31
- No Huddle-Shotgun #2 J.Barnes rush middle for 15 yards gain to the NEB15 (#23 I.Gifford), 1ST DOWN. NEB30 4-4
- 1-10 NEB15 No Huddle-Shotgun #11 D.Beville pass complete short middle to #6 L.Bunkley-Shelton for 9 yards to the NEB06, out of
- bounds at NEB06 PENALTY OU Holding (#13 J.Hester) 10 yards from NEB15 to NEB25. NO PLAY. 1-20 NEB25 No Huddle-Shotgun #11 D.Beville rush middle for 1 yard gain to the NEB24 fumbled by #11 D.Beville at NEB24 recovered by

NEB #44 G.Nelson at NEB24, End Of Play.

7 plays, 53 yards, 03:40

Nebraska drive starts at 03:24

- 1-10 NEB24 No Huddle-Shotgun #6 C.Purdy rush right for 10 yards gain to the NEB34 (#12 K.Lawrence), 1ST DOWN. R13
- 1-10 NEB34 No Huddle-Shotgun #22 G.Ervin Jr. rush middle for 11 yards gain to the NEB45 (#7 J.Kanak; #12 K.Lawrence), 1ST DOWN. R14
- 1-10 NEB45 No Huddle-Shotgun #6 C.Purdy pass complete deep left to #3 T.Palmer for 13 yards to the OU 42 (#7 J.Kanak; #9 P15 D.Graham), 1ST DOWN.
- 1-10 OU 42 No Huddle-Shotgun #6 C.Purdy pass complete short right to #3 T.Palmer for 10 yards loss to the NEB48 (#6 T.Morrison).
- 2-20 NEB48 No Huddle-Shotgun #22 G.Ervin Jr. rush middle for 7 yards gain to the OU 45 (#37 J.Harrington; #13 S.Whitter).
- 3-13 OU 45 No Huddle-Shotgun #22 G.Ervin Jr. rush middle for 10 yards gain to the OU 35 (#7 J.Kanak; #13 S.Whitter).
- No Huddle-Shotgun #6 C.Purdy rush middle for 1 yard gain to the OU 34 (#37 J.Harrington; #33 M.Stripling). 4-3 OU 35






7 plays, 42 yards, 03:15

#6 Oklahoma drive starts at 00:09
1-10 OU 34 No Huddle-Shotgun #29 T.Walker rush left for 5 yards gain to the OU 39 (#1 M.Buford Jr.; #5 E.Mauga-Clements).

		Time		1st D	owns		Conve	ersions			
Summary	Score	Poss	R	Р	X	Т	3rd	4td	Rushing	Passing	Penalties
#6 Oklahoma	14	08:40	5	5	0	10	3-4	1-1	16-105	6-8-0-74	2-15
Nebraska	0	06:20	2	1	0	3	0-3	0-1	9-54	4-5-0-24	0-0





THIRD QUARTER	OU	NEB
Score	14	0
FIRST DOWNS	10	3
RUSHES-YARDS (NET)	16-105	9-54
PASSING YDS (NET)	74	24
Passes Cmp-Att-Int	6-8-0	4-5-0
TOTAL OFFENSE PLAYS-YARDS	24-179	14-78
Fumble Returns-Yards	0-0	0-0
Punt Returns-Yards	1-8	0-0
Kickoff Returns-Yards	0-0	0-0
Interception Returns-Yards	0-0	0-0
Punts (Number-Avg)	0-0.0	2-40.0
Fumbles-Lost	1-1	2-1
Penalties-Yards	2-15	0-0
Possession Time	08:40	06:20
Third-Down Conversions	3 of 4	0 of 3
Fourth-Down Conversions	1 of 1	0 of 1
Red-Zone Scores-Chances	1-2	0-0

#6	\sim	1/			\sim	B 4	
#b	u	N	${\sf L}{\sf A}$	П	u	IVI	А

		_	_				
Rushing	No.	Gain	Loss	Net	TD	Lg	Avg
Jovantae Barnes	5	52	0	52	0	31	10.4
Eric Gray	4	34	0	34	1	21	8.5
Marcus Major	4	16	0	16	0	11	4.0
Tawee Walker	1	5	0	5	0	5	5.0
Passing	C-A-I	•	Yds	TD	Long		Sack
Dillon Gabriel	5-7-0		64	1	31		1
Davis Beville	1-1-0		10	0	10		0
Receiving	TAR	No.	Yard	ls YA	C .	TD	Long
Theo Wease	2	2	46	2	1	1	31
LV Bunkley-Shelton	1	1	10	1	2	0	10
Jalil Farooq	2	1	8	3	3	0	8
Drake Stoops	1	1	6	()	0	6
Punting	No.	Yds	Avg	Lor	ng	In20	ТВ

Punt Returns	No.	Yards	TD	Long
Marvin Mims	1	8	0	8
Kick Returns	No.	Yards	TD	Long
Tackles	UA-A	Total	Sacks	TFL
Jaren Kanak	1-3	4	0.0	0.0
Justin Harrington	0-3	3	0.0	0.0
Key Lawrence	2-1	3	0.0	0.0
Shane Whitter	0-3	3	0.0	0.0
Otr Time Scoring P	lav			

Ν	IEB	RA	SKA	

	1.4	LDINA	JIVA				
Rushing	No.	Gain	Loss	Net	TD	Lg	Avg
Gabe Ervin Jr.	3	28	0	28	0	11	9.3
Chubba Purdy	2	11	0	11	0	10	5.5
Ajay Allen	2	9	0	9	0	9	4.5
Anthony Grant	2	6	0	6	0	6	3.0
Passing	C-A-I	Yo	ats	TD	Long	i	Sack
Casey Thompson	1-2-0	2	1	0	21		0
Chubba Purdy	3-3-0	3	3	0	13		0
Receiving	TAR	No.	Yar	ds ۱	/AC	TD	Long
Trey Palmer	3	3	24	1	3	0	21
Isaiah Garcia-Castaneda	. 1	1	0		0	0	0
Travis Vokolek	1	0	0		0	0	0
Broc Bando	0	0	0		0	0	0
Punting	No.	Yds	Avg	Lo	ng	In20	ТВ
Timmy Bleekrode	1	51	51.0	5	1	0	0
Brian Buschini	1	29	29.0	2	9	0	0
Punt Returns	No.	•	Yards		TD	L	.ong

Kick Returns	No.	Yards	TD	Long
Tackles	UA-A	Total	Sacks	TFL
Marques Buford Jr.	3-1	4	0.0	0.0
Garrett Nelson	2-1	3	0.0	0.0
Nick Henrich	2-1	3	0.0	0.0
Ochaun Mathis	3-0	3	0.0	0.0
				V-H

7-0

14-0

3rd 13:13 OU - #0 E.Gray 21 yd rush (#34 Z.Schmit kick), 7-46, 01:41

3rd 08:59 OU - #10 T.Wease 15 yd pass from #8 D.Gabriel (#34 Z.Schmit kick), 9-60, 03:10



4th Quarter

2-5	OU 39	No Huddle-Shotgun #11 D.Beville rush middle for 13 yards gain to the NEB48 (#6 Q.Newsome), 1ST DOWN.	R29
1-10	NEB48	No Huddle-Shotgun #29 T. Walker rush middle for 7 yards gain to the NEB41 (#31 C.Kolarevic; #32 O.Mathis).	
#56 C	C.Murray	rinjured on the play.	
2-3	NEB41	No Huddle-Shotgun #2 J.Barnes rush middle for 1 yard gain to the NEB40 (#5 E.Mauga-Clements).	
3-2	NEB40	No Huddle-Shotgun #2 J.Barnes rush middle for 3 yards gain to the NEB37 (#5 E.Mauga-Clements), 1ST DOWN.	R30
1-10	NEB37	No Huddle-Shotgun #2 J.Barnes rush middle for 0 yards to the NEB37 (#90 S.Wynn Jr.).	
2-10	NEB37	No Huddle-Shotgun #29 T. Walker rush middle for 5 yards gain to the NEB32 (#90 S. Wynn Jr.; #31 C. Kolarevic).	
3-5	NEB32	No Huddle-Shotgun #11 D.Beville pass complete short right to #18 K.Helms for 4 yards to the NEB28 (#7 T.Lynum).	
4-1	NEB28	No Huddle-Shotgun #29 T. Walker rush middle for 0 yards to the NEB28 (#31 C.Kolarevic; #44 G.Nelson).	

Nebraska drive starts at 11:47

1-10	NEB28	No Huddle-Shotgun #0 J.Yant rush right for 4 yards gain to the NEB32 (#13 S.Whitter).	
		No Huddle-Shotgun #0 J.Yant rush middle for 9 yards gain to the NEB41 (#7 J.Kanak; #6 T.Morrison), 1ST DOWN.	R16
		No Huddle-Shotgun #0.1 Yant rush left for 3 yards gain to the NFR44 (#7.1 Kanak), out of bounds PENALTY OLI Face Mask	X17

9 plays, 38 yards, 03:22

(#7 J.Kanak) 15 yards from NEB44 to OU 41, 1ST DOWN.
1-10 OU 41 No Huddle-Shotgun #6 C.Purdy pass incomplete short left to #5 O.Manning.

2-10 OU 41 No Huddle-Shotgun #0 J. Yant rush middle for 3 yards gain to the OU 38 (#7 J. Kanak; #56 G. Halton).

3-7 OU 38 No Huddle #6 C.Purdy pass intercepted by #12 K.Lawrence at OU 00, Touchback.

6 plays, 34 yards, 01:33

#6 Oklahoma drive starts at 10:14

1-10	OU 20	No Huddle-Shotgun #2 J.Barnes rush right for 2 yards gain to the OU 22 (#23 I.Gifford).
2-8	OU 22	No Huddle-Shotgun #2 J.Barnes rush right for 5 yards gain to the OU 27 (#8 M.Farmer).
3-3	OU 27	No Huddle-Shotgun #11 D.Beville rush middle for 1 yard loss to the OU 26 (#10 J.Butler).

4-4 OU 26 #37 M.Turk punt 56 yards to the NEB18.

3 plays, 6 yards, 01:53

Nebraska drive starts at 08:21

1-10 NEB18 No Huddle #6 C.Purdy pass complete short right to #85 W.Liewer for 5 yards to the NEB23 (#21 K.Dennis).

2-5 NEB23 No Huddle #22 G.Ervin Jr. rush right for 1 yard gain to the NEB24 (#12 K.Lawrence).

3-4 NEB24 No Huddle-Shotgun #6 C.Purdy pass complete deep right to #89 O.Martin for 18 yards to the NEB42 (#37 J.Harrington), P18 1ST DOWN.

1-10 NEB42 No Huddle-Shotgun #6 C.Purdy pass complete short right to #32 B.Belt for 0 yards to the NEB42, out of bounds at NEB42.

2-10 NEB42 No Huddle-Shotgun #6 C.Purdy rush middle for 5 yards gain to the NEB47, End Of Play.

3-5 NEB47 No Huddle-Shotgun #22 G.Ervin Jr. rush middle for 13 yards gain to the OU 40 (#6 T.Morrison; #24 G.Williams), 1ST R19 DOWN.

1-10 OU 40 No Huddle-Shotgun #6 C.Purdy pass incomplete short middle to #86 A.Rollins broken up by #12 K.Lawrence.

2-10 OU 40 No Huddle-Shotgun #6 C.Purdy rush middle for 5 yards gain to the OU 35 (#20 C.Smith).

3-5 OU 35 No Huddle-Shotgun #22 G.Ervin Jr. rush middle for 14 yards gain to the OÙ 21 (#56 G.Halton; #22 C.Coldon), 1ST DOWN. R20

1-10 OU 21 No Huddle-Shotgun #6 C.Purdy pass incomplete short middle to #85 W.Liewer broken up by #37 J.Harrington.

2-10 OU 21 No Huddle-Shotgun #6 C.Purdy pass complete short left to #32 B.Belt for 9 yards to the OU 12 (#6 T.Morrison).
 3-1 OU 12 No Huddle-Shotgun #22 G.Ervin Jr. rush middle for 4 yards gain to the OU 08 (#12 K.Lawrence; #37 J.Harrington), 1ST R21

DOWN. I-G OU 08 No Huddle-Shotgun #6 C.Purdy rush right for 8 yards gain to the OU 00 TOUCHDOWN, clock 03:17.

OU 03 #38 T.Bleekrode kick attempt good (H: #95 B.Buschini, LS: #91 C.Pieper).

#6 Oklahoma 49, Nebraska 14. 13 plays, 82 yards, 05:04

#92 B.Franke kickoff 65 yards to the OU 00, Touchback.

#6 Oklahoma drive starts at 03:17

1-10 OU 25 No Huddle-Shotgun #2 J.Barnes rush middle for 5 yards gain to the OU 30 (#5 E.Mauga-Clements; #72 N.Hutmacher).

2-5 OU 30 No Huddle-Shotgun #2 J.Barnes rush middle for 4 yards gain to the OU 34 (#15 E.Hausmann).

3-1 OU 34 No Huddle-Shotgun #2 J.Barnes rush middle for 5 yards gain to the OU 39 (#5 E.Mauga-Clements), 1ST DOWN. R31

1-10 OU 39 Kneel down by #6 Oklahoma at OU 35 for loss of 4 yards.

2-14 OU 35 Kneel down by #6 Oklahoma at OU 32 for loss of 3 yards.

5 plays. 7 vards. 03:17

		Time		1st D	owns		Conve	ersions			
Summary	Score	Poss	R	Р	X	Т	3rd	4td	Rushing	Passing	Penalties
#6 Oklahoma	0	08:23	3	0	0	3	2-4	0-1	15-42	1-1-0-4	1-15
Nebraska	7	06:37	4	1	1	6	4-5	0-0	11-69	4-8-1-32	0-0





FOURTH QUARTER	OU	NEB
Score	0	7
FIRST DOWNS	3	6
RUSHES-YARDS (NET)	15-42	11-69
PASSING YDS (NET)	4	32
Passes Cmp-Att-Int	1-1-0	4-8-1
TOTAL OFFENSE PLAYS-YARDS	16-46	19-101
Fumble Returns-Yards	0-0	0-0
Punt Returns-Yards	0-0	0-0
Kickoff Returns-Yards	0-0	0-0
Interception Returns-Yards	1-0	0-0
Punts (Number-Avg)	1-56.0	0-0.0
Fumbles-Lost	0-0	0-0
Penalties-Yards	1-15	0-0
Possession Time	08:23	06:37
Third-Down Conversions	2 of 4	4 of 5
Fourth-Down Conversions	0 of 1	0 of 0
Red-Zone Scores-Chances	0-0	1-1

#6 OKLAHOMA

Rushing	No.	Gain	Loss	Net	TD	Lg	Avg
Jovantae Barnes	8	25	0	25	0	5	3.1
Tawee Walker	3	12	0	12	0	7	4.0
Davis Beville	2	13	1	12	0	13	6.0
TEAM	2	0	7	-7	0	0	-3.5
Passing	C-A-I	•	Yds	TD	Long		Sack
Davis Beville	1-1-0		4	0	4		0
Receiving	TAR	No.	Yard	s Y	AC 1	ΓD	Long
Kaden Helms	1	1	4	ļ	5	0	4

NEBRASKA								
No.	Gain	Loss	Net	TD	Lg			

Rushing	No.	Gain	Loss	Net	TD	Lg	Avg		
Gabe Ervin Jr.	4	32	0	32	0	14	8.0		
Jaquez Yant	4	19	0	19	0	9	4.8		
Chubba Purdy	3	18	0	18	1	8	6.0		

Passing	C-A-I	Yd	s TD	Lo	ng	Sack
Chubba Purdy	4-8-1	32	2 0	1	8	0
Receiving	TAR	No.	Yards	YAC	TD	Long
Brody Belt	2	2	9	12	0	9
Oliver Martin	1	1	18	-1	0	18
Wyatt Liewer	2	1	5	0	0	5
Omar Manning	1	0	0	0	0	0
Punting	No.	Yds	Avg	Long	In20	ТВ

Punting	No.	Yds	Avg	Long	In20	ТВ
Michael Turk	1	56	56.0	56	1	0
Punt Returns	No.	No. Yards		TD	Lo	ong
Kick Returns	No. Yards		TD	Lo	ong	
Tackles	UA-A		Total	Sacks	3	TFL
Jaren Kanak	1-2		3	0.0		0.0
Trey Morrison	1-2		3	0.0		0.0
Gracen Halton	0-2		2	0.0		0.0
Justin Harrington	1-1		2	0.0		0.0
Qtr Time Scoring Pl	ay					

Punt Returns	No.	Yards	TD	Long	
Kick Returns	No.	Yards	TD	Long	
Tackles	UA-A	Total	Sacks	TFL	
Eteva Mauga-Clements	3-1	4	0.0	0.0	
Chris Kolarevic	0-3	3	0.0	0.0	
Stephon Wynn Jr.	1-1	2	0.0	0.0	
Ernest Hausmann	1-0	1	0.0	0.0	
				V-H	

4th 03:17 NEB - #6 C.Purdy 8 yd rush (#38 T.Bleekrode kick), 13-82, 05:04

0-7

