

# **OHIO STATE** ATHLETICS COMMUNICATIONS

Fawcett Center, 6th Floor | 2400 Olentangy River Rd. | Columbus, Ohio 43210

# Ohio State Football Release Oct. 1, 2012

# **#12 Ohio State** (5-0, 1-0) vs.

**#21/20 Nebraska** (4-1, 1-0) Saturday, Oct. 6, 2012 - 8 p.m. ET Ohio Stadium (102,329) Columbus, Ohio

# **THE BROADCASTS**

Television: ABC will televise the game with Brad Nessler and Todd Blackledge in the booth and Holly Rowe on the sidelines.

**Radio:** WBNS (FM 97.1 The Fan) is the flagship station for the 73-station Ohio State radio network. The Urban Meyer



pregame show airs 30 minutes prior to kickoff. **Paul Keels** will call the play-by-play with former Buckeye **Jim Lachey** in the booth and **Marty Bannister** on the sidelines. The game can also be heard live on Sirius channel 113, XM 191 and Dial Global Sports (formerly Westwood One).

# **HEAD COACH URBAN MEYER**

Alma MaterCincinnati, '88	
Career Record 109-23 (.825), 11th year	ır
Ohio State Record5-0, 1st year	ır
Big Ten Record1-0, 1st year	ır
Career Home Record61-7 (.897	7)
OSU Home Record4-0 (1.000	J)
Career Road Record	3)
Career Neutral Record14-3 (.823	3)
Against Top 25 (AP & Coaches)22-10 (.687	7)
Against Top 10 (AP & Coaches)11-4 (.733	3)
Career in Overtime4-0 (1.000	J)
Career in Bowl Games7-1 (.875	5)
Career in BCS Games4-0 (1.000	J)

# **2012 SCHEDULE**

<b>Date</b> 9/1 9/8 9/15 9/22 9/29	Opponent Miami (OH) UCF California <sup>1</sup> UAB <sup>2</sup> at #20 Michigan State.	W, 31-16 W, 35-28 W, 29-15	BTN .ESPN2 ABC BTN
10/6	#21 Nebraska <sup>3</sup>	8 p.m	ABC
<b>10/20</b> 10/27	at Indiana <b>Purdue</b> at Penn State Illinois	<b>. TBA</b>	<b>TBA</b> ESPN/2
11/10	Open at Wisconsin	TBA	TBA

(1) Hall of Fame game; (2) Alumni Band Day; (3) Homecoming

# No. 12 Ohio State hosts No. 21/20 Nebraska in primetime

Buckeyes looking for second consecutive win over a ranked foe Saturday night at Ohio Stadium

# **FIRST AND 10**

- The game will be the first time Ohio State and Nebraska will meet as ranked teams.
- Both teams are coming off comeback wins over last year's Big Ten championship game teams.
- Nebraska came back from 21 points down in the second half to defeat Ohio State, 34-27, last year in Lincoln, Neb.
- Carlos Hyde had two touchdowns, including a career-long 63-yarder, and 104 yards rushing last year against Nebraska.
- Ohio State is 4-0 at Ohio Stadium this year.
- Ohio State defeated Nebraska, 34-7, to open the 1956 season before an Ohio Stadium record crowd of 82,153.
- Ohio State is playing its 100th season in the Big Ten Conference, having joined the league in 1912 and playing its first season of Big Ten football in 1913.
- Nebraska is in its second season of Big Ten play.
- Nebraska is the first ranked opponent in Ohio Stadium since No. 21 Penn State was here on Nov. 19 of last year.
- Both Ohio State and Nebraska are playing their 123rd season of intercollegiate football.



**Carlos Hyde** ran for 104 yards, including this 63yard touchdown, during last year's game in Lincoln.

# GAME ON

Unbeaten and 12th ranked Ohio State, 5-0 and coming off its biggest win under Coach Urban Meyer, hosts No. 21/20 and 4-1 Nebraska in a huge, Leaders vs. Legends matchup in the Big Ten Conference. ABC will carry the 8 p.m. game to a national television audience.

# **GAME DAY IS GAME NIGHT**

The game will be the 11th night game in Ohio Stadium history. Ohio State is 7-3 all-time in home night games, including a 33-29 win over Wisconsin last year in a game where 31 fourth quarter points were scored.

## Ohio Stadium night games:

- 1. Sept. 14, 1985 10-7 win over Pitt
- 2. Sept. 11, 1993 21-12 win over Washington
- 3. Aug. 28, 1997 24-10 win over Wyoming
- 4. Sept. 11, 1999 42-20 win over UCLA
- 5. Oct. 6, 2001 38-20 win over Northwestern
- 6. Aug. 30, 2003 28-9 win over Washington
- 7. Sept. 10, 2005 25-22 loss to Texas
- 8. Oct. 25, 2008 13-6 loss to Penn State
- 9. Sept. 12, 2009 18-15 loss to USC 10. Oct. 29, 2011 - 33-27 win over Wisconsin

# ------

**1972 TEAM TO BE RECOGNIZED** Members of the 1972 Obio State tear

Members of the 1972 Ohio State team will be recognized during the Nebraska game. The 1972 Buckeyes went 9-2 overall and 7-1 in the Big Ten Conference to earn a share of the championship. It would be the first of a Big Ten-record six consecutive Big Ten titles (outright and shared). Captains were Richard Galbos and George Hasenohrl. LB Randy Gradishar and OT John Hicks were named all Americans while OG Charles Bonica and DT Hasenohrl joined them as all-

# ATHLETICS COMMUNICATIONS STAFF

Associate Director, FB SID	Jerry Emig
emig.2@osu.edu; 614-688-0343 (o); 6	14-203-2766 (c)
Assistant Dir./Secondary FB contact A	dam Widman
widman.12@osu.edu; 614-247-0011 (o); 614	4-572-6903 (c)
Associate AD for Communications Da	n Wallenberg
Associate Director	Leann Parker
Assistant Directors Alissa Clendenen, Ke	endra Willard,
Brett Rybak, Alex Morando, Da	nielle Warner
InternsJulie Brow	n, Ben Vondal
Office Associate Jen	nifer Kirchner
Office Phone/Fax614-292-6861 / 0	614-292-8547
Web site OhioState	Buckeves.com

# OhioStateBuckeyes.com

# WEEKLY MEDIA SCHEDULE

(all times Eastern)

Day	Time	Event/Location
Monday	11 a.m.	Weekly release posted at OhioStateBuckeyes.com
		Media lunch served in Biggs atrium of the WHAC
	11:45 a.m.	Coach Meyer weekly press conference (WHAC Team Meeting Room)
	12:15 p.m.	Assistant coach (two) interviews (WHAC Team Meeting Room)
	12:45 p.m.	Player interviews (WHAC Indoor Field)
Tuesday	1:40 p.m.	Coach Meyer available on the Big Ten Teleconference
Wednesday	6:30 p.m.	Coach Meyer and players available (WHAC Indoor Field)
Thursday	Noon	Coach Meyer Call-In Show (97.1 FM The Fan in Columbus)
Saturday	Postgame	Coach Meyer, requested players, coaches

# Monday/Tues./Wed. Interviews: Wexner Football Complex (WHAC)

- Wexner Football Complex (WHAC) Location: 535 Irving Schottenstein Drive, Columbus, OH 43210
- Fawcett Center is located at 2400 Olentangy River Road, Columbus, OH 43210
- **NEW this year:** Coach Meyer's Monday press confereces are held in the WHAC team meeting room. Parking is available on the north and west sides of the building. Please enter through the Biggs Atrium.
- A complete transcript of head coach Urban Meyer will be available online at OhioStateBuckeyes.com after each Monday press conference and after home games.





Urban Mever	Coach	Bo Pelini
,	School	
Cincinnati	Alma Mater	Ohio State
5-0 (1st)	Record at School	43-17 (5th)
109-23 (11th)	Career Record	43-17 (5th)

# TALE OF THE TAPE



2012 Totals		
	(NCAA Ranking)	
Ohio State	Offense:	Nebraska
33.6 (43)	Scoring	(10) 44.8
224.2 (21)	Rush Yards	(5) 305.8
194.0 (98)	Pass Yards	(77) 215.6
114.1 (35)	Pass Efficiency	(11) 167.6
418.2 (54)	Total Yards	(13) 521.4
376.4 (57)	Total Defense	(35) 340.8
100.8 (19)	Rushing Defense	(62) 152.8
275.6 (94)	Pass Defense	(27) 188.0
17.0 (25)	Scoring Defense	(T-36) 20.6
37.0 (65)	Net Punting	(67) 36.9
6.1 (83)	Punt Returns	(20) 14.2
21.0 (60)	KO Returns	(19) 26.4
+.40 (T-45)	TO Margin	(T-86)60
2.4 (41)	Sacks	
4.0 (113)	TFL	(5) 8.6
1.6 (T-50)	Sacks Allowed	(T-50) 1.6

Big Ten selections. This was the first year freshmen are eligible to play, signaling the start of the Archie Griffin era at Ohio State.

# AND IT'S HOMECOMING, TOO

Ohio Stadium, celebrating its 90th season and where the Buckeyes won their 400th game two weeks ago (400-109-20) over UAB, will play host to the 91st Homecoming game in school history this week with the Cornhuskers in town. Ohio State is officially 65-19-5 in Homecoming games.

#### **OHIO STATE/NEBRASKA SERIES HISTORY**

The game Saturday represents the fourth in the series between the Buckeyes and the Cornhuskers and the second Big Ten contest. Ohio State, under coach Woody Hayes, won both previous meetings in Columbus: 28-20 in its 1955 season opener and 34-7 in 1956 in front of a record Ohio Stadium crowd of 82,153. Last year in Lincoln, and in the first Big Ten game at Memorial Stadium, Ohio State led 27-6 in the third quarter but gave up the final 28 points and lost, 34-27. The 21-point lead was the largest ever surrendered by a Buckeye team in a loss. A few more 2011 game notes:

- Braxton Miller had rushed for 91 yards and passed for 95 with one score before a third-quarter ankle sprain ended his night.
- Carlos Hyde had his first 100-yard rushing game with 104 yards, including TDs of 63 and one yard.
- Jake Stoneburner scored on a 32-yard pass play.
- C.J. Barnett set a then-career best with 10 tackles.
- Nebraska QB Taylor Martinez and RB Rex Burkhead rushed for 102 and 119 yards, respectively.

# **BIG TEN SEASON OPENERS**

In a game coach Urban Meyer referenced as "two sledgehammers going at each other," Ohio State topped Michigan State, 17-16, in East Lansing. The go-ahead score coming with 3:05 to go in the third quarter on a Braxton Miller-to-Devin Smith 63-yard touchdown pass play. Nebraska trailed Wisconsin by 17 points, but four consecutive second-half scoring drives propelled the Huskers past the Badgers, 30-27, in Lincoln.

# FIRST TIME IN 56 YEARS IN OHIO STADIUM

Nebraska is making its first visit to Ohio Stadium in 56 years, or since the Cornhuskers came to Columbus consecutively in 1955 and 1956. Way back then ...

- The games vs. Nebraska were the season openers in both years;
- Jim Parker was starring for the Buckeyes; he was named All-American in 1955 and 1956 and he won the 1956 Outland Trophy;
- Ohio State would set a Big Ten record in 1956 with its 17th consecutive league win; and
- Hopalong Cassady scored three touchdowns in the 1955 game when the defending national champion Buckeyes won, 28-20.

# **URBAN, BO and OHIO**

The game will be the first against each other as head coaches for Urban Meyer and Mark "Bo" Pelini, a couple of northeast Ohio natives who were raised in Ashtabula and Youngstown, respectively. Meyer is 109-23 in his 11th season as a head coach and Pelini is 43-17 in his fifth season as a collegiate head coach.

# **GRADUATES OF "THE"**

Urban Meyer, a 1986 graduate of the University of Cincinnati with a degree in psychology, has his master's degree (sports administration) from Ohio State ('88). Pelini is a 1990 graduate of Ohio State with a degree in business marketing. He was twice named academic all-Big Ten.

# BUCKEYE BO - 1987-90

Bo Pelini is a four-year Ohio State Varsity O letterwinner. His first season with Ohio State was in 1987, the final year for coach Earle Bruce, and he would start at safety in the secondary for the 1989 and 1990 Buckeye teams coached by John Cooper. He was team captain in 1990 along with Jeff Graham, Dan Beatty, Vinnie Clark and Greg Frey.

# SO WHAT WAS LIFE LIKE ... IN 1956

The last time Nebraska played a game in Ohio Stadium (all info gleaned off the World Wide Web):

- The first portable black and white television sets were just hitting the market;
- The average cost of monthly rent was \$88;
- One gallon of gas cost 22 cents;
- A new car cost, on average, about \$2 grand;
- Yankee Don Larsen pitched the only perfect game in World Series history nine days after the Ohio State/Nebraska game;
- These people were born in '56: Larry Bird, Bjorn Borg, Kenny G, Tom Hanks, La Toya Jackson, Sugar Ray Leonard, Barry Melrose, Joe Montana and Ron White.
- Elvis Presley appeared on the Ed Sullivan show

for the first time, and he released the first of his 170 hit songs: "Heartbreak Hotel."

# **A PAIR OF TOP 5 PROGRAMS**

Ohio State and Nebraska are two of the Top 5 winningest teams in college football history. Ohio State is fifth all-time with 830 victories. Nebraska is in fourth place all-time with 845 wins.

# LOTS OF HARDWARE

Ohio State, behind its seven Heisman Trophy winners, has won 36 major national awards. Nebraska players have won three Heisman Trophies and 23 major awards. In terms of Consensus All-Americans, Ohio State has produced a Big Ten-best 78 such honorees while Nebraska has had 55. Here are each school's last

Heisman Trophy Winner

- Ohio State Troy Smith (2006)
- Nebraska Eric Crouch (2001)

**Outland Trophy Winner** 

- Ohio State Orlando Pace (1995)
- Nebraska Ndamukong Suh (2009)

Lombardi Trophy Winner

- Ohio State Orlando Pace (1996)
- Nebraska Ndamukong Suh (2009)

#### Maxwell Award

- Ohio State Eddie George (1995)
- Nebraska Mike Rozier (1983)

Walter Camp Player of the Year

- Ohio State Troy Smith (2006)
- Nebraska Eric Crouch (2001)

# Major Award Winner

- Ohio State James Laurinaitis (2008 Lott Trophy and Lowe's Senior Class Award) and Malcolm Jenkins (2008 Thorpe Award)
- Nebraska Ndamukong Suh (2009 Outland Trophy and Lombardi Award)

### **FIRST IN NFF SCHOLAR-ATHLETES**

Ohio State and Nebraska are tied for first nationally in number of National Football Foundation Scholar-Athletes with 20 apiece.

# **BUCHANAN NFF S-A SEMIFINALIST**

Senior punter Ben Buchanan is a candidate for the 2012 NFF Scholar-Athlete Award and by virtue, a semifinalist for the William V. Campbell Trophy. Buchanan graduated cum laude and with a 3.53 GPA in June with a degree in strategic communications. His resume is full of community service activities and accomplishments and he is a nominee for the 2012 Allstate AFCA Good Works Team. He was a finalist for the 2011 Weurffel Trophy which goes to the player who best combines exemplary community service with athletic and academic achievement.

# **BUCKEYES TOP SPARTANS**

Ohio State's defense held No. 20 Michigan State to 32 yards rushing and to one field goal in its last three possessions and the Buckeyes left East Lansing with a 17-16 win to remain unbeaten under Urban Meyer. Braxton Miller had 315 total yards, including a game-winning 63-yard touchdown pass to Devin Smith late in the third quarter, that helped offset two fumbles and one interception. Corey Brown had 12 receptions for 84 yards while Miller rushed for 136. Bradley Roby blocked a punt and led the defense with nine tackles. Jordan Hall scored on a one-yard touchdown - he later would leave the game with a knee injury - and Drew Basil was good on a 26-yard field goal attempt. Andrew Maxwell threw for 269 yards and one touchdown to lead the Spartans offensively.

# **BELL RINGING GOOD DEFENSE**

Le'Veon Bell came into the game averaging 152.5 yards rushing per game. Ohio State's defense kept him from going north-south by bouncing him around early and often while limiting him to 45 yards off 17 carries with a long gain of just eight yards. Michigan State managed just 34 net rushing yards for the game and did not have a first down rushing.

# **11 DIFFERENT BUCKEYES TACKLE BELL**

A whole defensive unit was in on stopping Le'Veon Bell as 11 different defenders were credited with a tackle or assisted tackle on him. Etienne Sabino and John Simon each had two solo stops of Bell with Sabino in on two assists as well. Bradley Roby had a solo and two assists. Ryan Shazier had three assists.

# A TEAM EFFORT ON DEFENSE

The Ohio State defenders set a season high with 48 assisted tackles on defense vs. the Spartans.

#### **DEFENSE DELIVERS**

Clinging to leads of 17-13 and then 17-16 in the fourth quarter, Ohio State's defense delivered the fourth consecutive win in Spartan Stadium for the Buckeyes with these efforts on MSU's final drives:

- Etienne Sabino sacked Andrew Maxwell (-7) on 3-7 from the OSU 47 on the last play of the third quarter.
- Nathan Williams sacked Maxwell on 3-4 from the OSU 28, setting up a 48-yard field goal to make the score 17-16.
- Sabino pressured Maxwell into an incompletion, forcing an MSU punt.

#### **POWER RUSH GAME GRINDS OUT THE WIN**

The Buckeyes turned to their power rushing game to run the final 4:10 off the clock. Six consecutive carries moved the ball from the OSU 18 to the MSU 44, drained MSU of timeouts and set up three victory formation plays to end the game. Carlos Hyde, returning to action after missing two games with a knee sprain, had two first down carries on the drive and 18 of his 49 yards on the day. The Buckeyes netted 202 yards rushing.

# **QUICK FACTS**

# UNIVERSITY INFORMATION

Location	Columbus, Ohio
Population	1.7 million
Founded	1870
Joined Big Ten	
First Year of Big Ten Football	1913
Enrollment	56,064
Nickname	Buckeyes
Colors	Scarlet and Gray
Marching Band The Oh	io State University
Marching	Band – "TBDBITL"
President	E. Gordon Gee
Director of Athletics	Gene Smith
Senior Woman Administrator	Miechelle Willis
Faculty Representative	John Bruno
Website/Tickets OhioS	

# **TEAM HISTORY**

First Year of Football	
All-Time Record (Years)	830-315-53 (123rd)
All-Time Big Ten Record (Years)	458-171-24 (100th)
Big Ten Championships (Last)	
All-Time Bowl Record	
National Championships	7
Consensus All-America Selections	78
First Team All-Big Ten Selections	

#### **2012 TEAM INFO**

Head Coach	Urban Meyer (Cincinnati, 1986)
Record at Ohio State	
Big Ten Record	1-0 (1st)
Career Record	109-23 (11th year)
National Championship	s2 (2006 & 2008)
Conference Champions	hips4
(2003 & 2004 a	at Utah; 2006 & 2008 at Florida)
NFL Draft Picks	
First-Round NFL Draft P	icks9
Academic All-Conference	ce Players150

# **ASSISTANT COACHES**

Luke Fickell	Defensive Coordinator/Linebackers
Tom Herman	Offensive Coordinator/Quarterbacks
Kerry Coombs	Cornerbacks
Stan Drayton	Running Backs
Tim Hinton	Tight Ends/Fullbacks
Zach Smith	Wide Receivers
Mike Vrabel	Defensive Line
Ed Warinner	. Co-Off. Coordinator/Offensive Line
Everett Withers	Co-Defensive Coordinator/
	Assistant Head Coach/Safeties
Mickey Marotti	Asst. AD for Football
	Sports Performance

# TOP 25 POLLS Associated press poll

ASSOCIATED PRESS POLL				
Rk.	Team (1st votes)	Rcd.	Points F	Prev.
1.	Alabama (60)	5-0	1500	1
2.	Oregon	5-0	1430	2
3.	Florida State	5-0	1349	4
4.	LSU	5-0	1310	3
5.	Georgia	5-0	1252	5
6.	South Carolina	5-0	1152	6
7.	Kansas State	4-0	1123	7
8.	West Virginia	4-0	1066	9
9.	Notre Dame	4-0	1043	10
10.	Florida	4-0	937	11
11.	Texas	4-0	932	12
12.	Ohio State	5-0	793	14
13.	USC	3-1	703	13
14.	Oregon State	3-0	647	18
15.	Clemson	4-1	608	17
15.	TCU	4-0	608	15
17.	Oklahoma	2-1	581	16
18.	Stanford	3-1	509	8
19.	Louisville	5-0	404	19
20.	Mississippi State	4-0	306	21
21.	Nebraska	4-1	240	22
22.	Rutgers	4-0	160	23
23.	Washington	3-1	159	NR
24.	Northwestern	5-0	143	NR
25.	UCLA	4-1	122	NR
<ol> <li>13.</li> <li>14.</li> <li>15.</li> <li>15.</li> <li>17.</li> <li>18.</li> <li>19.</li> <li>20.</li> <li>21.</li> <li>22.</li> <li>23.</li> <li>24.</li> <li>25.</li> </ol>	USC Oregon State Clemson TCU Oklahoma Stanford Louisville Mississippi State <b>Nebraska</b> Rutgers Washington Northwestern	3-1 3-0 4-1 4-0 2-1 3-1 5-0 4-0 <b>4-1</b> 4-0 3-1 5-0 4-1	703 647 608 608 581 509 404 306 <b>240</b> 160 159 143 122	13 18 17 15 16 8 19 21 22 23 NR NR NR

RV: Cincinnati 72, Boise State 53, Texas A&M 51, **Michigan State 43**, Texas Tech 39, **Michigan 38**, Louisiana Tech 37, Baylor 31, Ohio 30, Arizona State 15, Arizona 4, Miami (FL) 4, Iowa State 3, Tennessee 3.

# **USA TODAY/COACHES POLL**

Rk.	Team (1st votes)	Rcd.	Points	Prev.
1.	Alabama (57)	5-0	1472	1
2.	Oregon	5-0	1403	2
3.	LSU (1)	5-0	1327	3
4.	Florida State (1)	5-0	1301	4
5.	Georgia	5-0	1227	5
6.	South Carolina	5-0	1161	6
7.	West Virginia	4-0	1137	7
8.	Kansas State	4-0	1050	8
9.	Texas	4-0	981	10
10.	Notre Dame	4-0	915	11
11.	Florida	4-0	883	12
12.	USC	3-1	784	13
13.	TCU	4-0	749	14
14.	Oklahoma	2-1	684	15
15.	Clemson	4-1	626	16
16.	Louisville	5-0	524	17
17.	Oregon State	3-0	453	21
18.	Stanford	3-1	452	9
19.	Mississippi State	4-0	422	19
20.	Nebraska	4-1	415	20
21.	Rutgers	4-0	206	25
22.	Northwestern	5-0	202	NR
23.	Cincinnati	3-0	175	NR
24.	Texas Tech	4-0	108	NR
25.	Boise State	3-1	83	NR
25.	Boise State	3-1	83	NR

RV: Washington 65, Texas A&M 61, UCLA 58, Louisiana Tech 56, **Michigan State 45**, Baylor 41, Arizona State 40, Miami (FL) 17, **Michigan 11**, Ohio 11, Louisiana-Monroe 8, **Wisconsin 6, Purdue 6**, San Jose State 4, Oklahoma State 3, Toledo 1, Tulsa 1, Virginia Tech 1.

2012 Opponents in Bold

# CHAMPIONS vs. MSU: OL PoW

The starting offensive line - LT Jack Mewhort, LG Andrew Norwell, C Corey Linsley, RG Marcus Hall and RT Reid Fragel - earned champion distinction vs. MSU and was collectively named the offensive player of the week. In addition to grinding the final 4:10 off the clock, the unit paved the way for 202 rushing yards and had 15 knockdown blocks.

# **MORE CHAMPIONS vs. MSU**

Fullback Zach Boren and TE Jeff Heuerman were also named offensive champions vs. the Spartans. Defensively: Etienne Sabino was the player of the week and was joined in the champions club by DL Johnathan Hankins, CB Bradley Roby, CB Travis Howard, LB Ryan Shazier and DL John Simon. Roby was named special teams player of the week.

## **BRAXTON CLIMBS TOTAL OFFENSE CHARTS**

Braxton Miller's 315 yards of offense vs. Michigan State - 136 rushing and 179 passing - was his third such game this season and the fourth of his career, moving him into a tie for third on the school career mark. Miller now has 3,384 total offensive yards, good for 15th place on Ohio State's all-time charts. He is averaging 302.0 yards per game this season and 191.8 for his career. School records for season and career are 270.6 by Joe Germaine in 1998 and 185.2 by Terrelle Pryor, respectively.

Nearing these career total offense totals:

- 13. 4,158 by Rex Kern, 1968-70
- 14. 3,768 by Eddie George, 1992-95

15. 3,553 by Tim Spencer, 1979-82

## **COREY BROWN SETS 15-YEAR BEST**

Corey Brown tied the fourth-best game in Ohio State history with 12 receptions vs. Michigan State. The total was the most in a game for an Ohio State receiver in 15 years, or since David Boston set the school record with 14 vs. Penn State in 1997. Four of Brown's catches went for drive-extending first downs. Last year he tied for the team lead with 14 catches. This year he is tied for the Big Ten lead with 32 receptions and his 6.4 receptions per game rank second in the league.

- Top 5 Receiving Games by a Buckeye:
- 14 David Boston at Penn State, 1997
- 13 David Boston at Indiana, 1996
- 13 Gary Williams vs. Florida State, 1981
- 12 Corey Brown at Michigan State, 2012
- 12 Billy Anders vs. Washington, 1966
- 12 Bob Grimes vs. Pitt, 1952

# 32 RECEPTIONS: TIES ALL-TIME BEST

Corey Brown's 32 receptions through the first five games of the season ties Terry Glenn's total in 1995 as the most catches through the first five games of a season. Some notable five-game receiving runs:

- Santonio Holmes had 29 through five in 2004 and Brian Robiskie had 25 through five in 2007;
- David Boston, who owns school records for career (191) and season (85) receptions, had 28 through five games in 1998 and 25 through five in 1997;

- Cris Carter caught 32 passes in the last five regular season games in 1986 (for 538 yards and seven touchdowns); and
- Boston had one five-game stretch in 1997, starting with Penn State and ending with Minnesota, where he caught 39 passes.

#### **ANOTHER CLUTCH CATCH FOR SMITH**

Devin Smith has caught yet another huge pass: this time it was a 63-yard laser from Braxton Miller that turned into the go-ahead/winning score against the Spartans. It came with just over three minutes remaining in the third quarter. Smith's other great grabs include:

- A one-handed touchdown catch vs. Miami that was the ESPN play of the day;
- A game-winning, 72-yard touchdown reception with 3:26 to play vs. California; and
- Calmly hauling in Braxton Miller's 40-yard touchdown for the game-winner with 20 seconds to play against Wisconsin last year.

## MORE ON THE RECEIVING END OF THINGS

Devin Smith is sixth in the Big Ten with an average of 70.2 receiving yards per game and his 351 yards are fourth-most in the league. Smith (19 receptions) and Corey Brown (32-317) have combined for 51 receptions for 668 yards already. The top four receivers on the team last year combined for 53 catches for 854 yards.

# **FIFTH 5-0 START FOR URBAN MEYER**

Ohio State's 5-0 start represents the fifth 5-0 start for an Urban Meyer team. His others: 2002 Bowling Green, 2004 Utah, 2006 Florida and 2009 Florida.

#### **ONLY TWO WITH BETTER STARTS**

Only two first-year Ohio State coaches have started a season better than 5-0: Carol Widdoes went 9-0 in 1944 and eventually won his first 12 games before his first loss; and Earle Bruce opened 11-0 in 1979.

#### **MEYER TEAMS: 54 BLOCKED KICKS**

Urban Meyer-coached teams, from 2001 to the present, have now blocked 54 kicks in 131 games. Three of those have come this year as Orhian Johnson and Adolphus Washington have blocked extra point attempts and Bradley Roby blocked a punt - assist to the bull rush up the middle by Steve Miller - last week vs. Michigan State. (Source for the first 51 blocks: University of Florida stats)

# SINCE 2005: 17-0 WHEN BLOCKING A PUNT

Urban Meyer's six Florida teams blocked a total of 21 punts, and they were 16-0 in those games. His teams are now 17-0 when blocking a punt since the start of the 2005 season.

# **KENNY G: NOTHING BUT COOL**

Despite not taking a snap from center in the past two games, and only nine total for the season, Kenny Guiton was calm and collected when he had to replace an injured Braxton Miller on the first drive of the game vs. the Spartans. On first down from the MSU 14, he got smacked but made a nice option pitch to Jordan Hall for an 11-yard pickup. Two handoffs later and Hall was in the end zone and the Buckeyes had their first score on what would be a tough day for touchdowns.

# NICE GAME FOR KICKERS

Ohio State's kickers had a fine game vs. the Spartans. On a day when points were at a premium, Drew Basil kicked a 26-yard field goal and two extra points. He also was in on two tackles on kickoffs. Ben Buchanan answered his counterpart's fine 55.4vard average with a season's-best 44.0 average. That average is fourth-best for Buchanan, after a 50.0 average in 2010 vs. Indiana, 47.2 vs. Florida in the 2012 Gator Bowl, 46.5 vs. Miami in 2011 and 44.5 vs. Michigan in 2010.

# **BUCKS DRIVING 70 IS A GOOD THING**

Ohio State had two scoring drives of 70 or more yards vs. Michigan State and now has 12 drives this season of 70 or more yards. Last year, Ohio State had nine drives of 70 or more yards. In 2010, the Buckeyes had 20 such drives. All 12 over-70 yard drives this season have resulted in touchdowns.

Driving 70 (or more) for scores in 2012: Miami - 83 and 73 yards Central Florida - 71 and 76 yards California - 75, 75 and 75 yards UAB - 75, 75 and 71 yards MSU - 75 and 74 yards

# **15 CONSECUTIVE RED ZONE SCORES**

Ohio State has scored on 15 consecutive trips inside the opponent's red zone (13 TDs; 2 FGs), dating back to the fourth guarter of the Miami game. Ohio State was five-of-seven against the Redhawks, including three-of-three in red zone opportunities in the fourth quarter. Ohio State is a perfect 12-for-12 in its last four games.

In the Zone (15 consecutive scores):

Miami – Hyde 8 run, Boren 2 run, Dunn 4 run UCF - Basil 24 FG, Miller 6 run, Stoneburner 12 pass from Miller, Miller 8 run

Cal – Stoneburner 1 pass from Miller, Stoneburner 3 pass from Miller

UAB - Smith 1 run, Miller 12 run, Boren 2 run, Miller 1 run

MSU - Hall 1 run, Basil 26 FG

# **IN LINE FOR A 100-YARD DAY?**

Ohio State has four 100-yard rushing games this season, three by Braxton Miller (161 vs. Miami; 141 vs. UCF; and 136 vs. MSU) and one by Jordan Hall (105 vs. UAB).

Nebraska, meanwhile, leads the Big Ten with six 100-yard rushing games: two by Abdullah Ameer (167 vs. Ark.State and 119 vs. UCLA), and Taylor Martinez (112 vs. UCLA and 107 vs. Wisconsin) and one each by Rex Burkhead (119 vs. Idaho State) and Imani Cross (100 vs. Idaho State).

# **ODDS & END ZONES...**

- Three turnovers dropped Ohio State to fifth in the Big Ten with a plus two margin (9 takes and 7 gives). Ohio State is still plus-32 on points off turnovers, though.
- A 20-yard gain on the first play from scrimmage vs. Michigan State gave Braxton Miller seven rushes of 20-or-more yards this year and 18 for his career. Braxton's top five gainers:
- 1. 81-yard touchdown vs. Indiana (2011)
- 2. 65-yard touchdown vs. Miami (2012)
- 3. 55-yard touchdown vs. California (2012)
- 4. 44-yard touchdown vs. Wisconsin (2011)
- 5. 35-yard gain vs. Illinois (2011).
- Ohio State defenders have come up with three fourth guarter interceptions this season. Travis Howard vs. Miami; Christian Bryant vs. Cal (with 1:09 to play); and Doran Grant's first career interception came inside of five minutes to play against UAB.
- Urban Meyer's teams are 66-14 when ranked.
- Meyer's record against ranked teams is now 22-10, including a 6-6 mark on the road.
- The defense limited Michigan State to 4 of 15 on third down opportunities.
- Ohio State is getting close to having three players with 1,000 career rush yards. Braxton Miller (1,292) and Jordan Hall (1,032) are there; Carlos Hyde has 865 rushing yards.
- Miller is 19th on the school charts with 2,092 yards passing (161-278; 7 Ints; 21 TDs).
- Miller ranks 15th nationally in rushing (115.4 yards per game) and Travis Howard ranks T15 with .40 interceptions per game.
- Devin Smith has scored eight touchdowns. The Buckeyes are 7-0 in games he scores.
- Entering the Michigan State game, DB Orhian Johnson led all players with 78 snaps on special teams. He was followed by Adam Griffin (60), Taylor Rice (49), C.J. Barnett (44) and Corey "Pittsburgh" Brown (42).
- Michael Bennett, projected as a starter on the defensive line, made his first appearance of the season vs. Michigan State after missing four with a lower body issue.
- C.J. Barnett missed his second consecutive game last week with a lower leg issue.
- Ohio State ranks third in the Big Ten in rushing offense, rushing defense and scoring defense, and fifth in scoring offense and total offense.
- Ohio State is 21st nationally in rushing offense (224.2 ypg) and 19th against the run (100.8).
- The Buckeyes' 12 sacks are third-most in the league. Nebraska leads with 19.
- In the red zone: Ohio State's offense is T2nd in the Big Ten (17 of 19; 89.5 pct.) and its defense is 3rd (8 of 12; 66.7 pct.).

**Go Bucks!** 

# 2012 BIG TEN STANDINGS

Legends	W-L	PF	PA	W-L	PF	PA	Strk
Northwestern	1-0	44	29	5-0	169	103	W5
Nebraska	1-0	30	27	4-1	224	103	W3
lowa	1-0	31	13	3-2	113	87	W1
Michigan	0-0	0	0	2-2	114	92	L1
Minnesota	0-1	13	31	4-1	132	98	L1
Michigan Stat	e0-1	16	17	3-2	100	64	L1
Leaders	W-L	PF	PA	W-L	PF	PAS	STRK
<b>Leaders</b> Ohio State	<b>W-L</b> 1-0	<b>PF</b> 17	<b>PA</b> 16	<b>W-L</b> 5-0	<b>PF</b> 168	<b>PAS</b> 85	STRK W5
Ohio State	1-0	17	16	5-0	168	85	W5
Ohio State Penn State	1-0 1-0	17 35	16 7	5-0 3-2	168 123	85 68 83	W5 W3
Ohio State Penn State Purdue	1-0 1-0 0-0	17 35 0	16 7 0	5-0 3-2 3-1	168 123 170 113	85 68 83	W5 W3 W2

### THIS WEEK IN THE BIG TEN Saturday, Oct. 6

on, ESPN2
on, ESPN
) p.m., ABC
m., BTN
m., ABC

# 2012 BIG PLAYS (21) (20+ yards, KO returns 25+ yards

Rushing (8)	
-	55/TD, Miller (California)
	24, Miller (UCF)
	, Miller (at Michigan State)

Receiving (13)72/TD, Smith from Miller (California)
· · · · · · · · · · · · · · · · · · ·
24, Brown from Miller (at Michigan State)
21, Brown from Miller (California)

Punt Returns (0)
------------------

KO Returns (0) .....

Opponent Totals:25
Rushing Total:5
Rushing Long:
Receiving Total:
Receiving Long:
Returns Total:

"MAKE THE GREAT STATE OF OHIO PROUD"

Back home in Ohio to live for the first time in nine

years, Urban Meyer addressed publicly early in his

tenure that his goal was for his coaches and play-

ers and program to "make the great state of Ohio

Meyer's coaching staff includes eight assistants who

were either born, raised and/or schooled in the great

football state of Ohio. Like Meyer, seven of his assis-

graduated from the University of Dayton and has

coached in the state for 30 years; 24 years in the

high school ranks and five years collegiately.

• RB coach Stan Drayton is from Cleveland, gradu-

• Def. coord./LB coach Luke Fickell is from Colum-

• Off. coord/QB coach Tom Herman was born in

• FB/TE coach Tim Hinton is from Amanda, gradu-

• WR coach Zach Smith, the grandson of Earle Bruce, grew up in the Columbus suburb of Dublin.

• DL coach Mike Vrabel is from Akron, graduated

from Ohio State and is in his second year coaching

• Co-off. coord/OL coach Ed Warinner is from Stras-

Meyer's Ohio State coaching staff has 199 combined

experience. The total includes three coaches on staff

with college head coaching experience (Meyer, Luke

Fickell and Everett Withers), two with a combined

32 years of high school head coaching experience

offensive coordinator experience on the collegiate

level (Tom Herman and Ed Warinner) and two with

co-defensive coordinator experience (Withers and

Urban Meyer has held four head coaching positions

and at each school he has retained the previous

staff's defensive coordinator. It's an impressive list

that now includes Luke Fickell, co-defensive coor-

dinator for six years previously at Ohio State. The others: Tim Beckman at Bowling Green (Beckman

is now head coach at Illinois); Kyle Whittingham

in his third season as head coach at Louisville).

at Utah (he is entering his seventh season as Utah

head coach); and Charlie Strong at Florida (Strong is

15 years of collegiate defensive coordinator or

LUKE: FOURTH DC RETAINED BY MEYER

(Kerry Coombs and Tim Hinton), two with 12 years of

burg and graduated from Mount Union.

**199 YEARS OF COACHING EXPERIENCE** 

years of NFL, college and high school coaching

ated from Wilmington College and has coached

collegiately or in the high school ranks in the state

college coach in the state for 14 years.

bus, graduated from Ohio State and has been a

ated from Allegheny College and is in his fourth

**EIGHT ASSISTANTS WITH OHIO TIES** 

• CB coach Kerry Coombs is from Colerain,

tants grew up in the state.

year coaching in the state.

Cincinnati.

for 28 years.

at his alma mater.

Fickell).

proud."

# **BUCKEYES BY THE NUMBERS**

2 – Number of national championships won by Meyer and number of "Coach of the Decade" honors for him (The Sporting News and Sports Illustrated).

**5** – Number of 5-0 starts - officially - for Ohio State in the last 12 years.

 $\mathbf{6}-\mathsf{Different}$  players who have scored rushing touchdowns this season.

**6.4** – Receptions per game for Corey Brown. The Ohio State season record is 7.1 by David Boston in 1998.

**9** – Number of freshmen from the 2012 recruiting class who participated in spring drills (six enrolled in January and three in March).

**11** – Number of 5-0 FBS teams: Ohio State, Ohio, Florida State, Northwestern, Oregon, Georgia, South Carolina, Alabama, LSU and UT-San Antonio.

**15** – Number of Ohio State true freshmen who have seen playing time so far in 2012.

**19** – Games played and consecutive starts for C.J. Barnett before missing the UAB game.

**21** – Season-high points in a quarter for the Buckeyes (in the 2nd quarter vs. UAB and in the 2nd and 4th quarters vs. Miami).

**27** – Combined tackles-for-loss by defensive linemen John Simon and Johnathan Hankins in 2011 (for minus-83 yards).

**35** – Points Ohio State has scored off turnovers this season. Opponents: three.

**35** – Number of wins by Urban Meyer's teams by 30-or-more points (20 by at least 30 points and 15 by at least 40 points).

**95-5** – Urban Meyer's career record when leading at the half (14-2 at BGSU; 19-0 at Utah; 57-3 at Florida; 5-0 at Ohio State).

**100** – Percentage of the six winter quarter enrollees – Jacoby Boren, Bri'onte Dunn, Cardale Jones, Joshua Perry, Tyvis Powell and Michael Thomas – who were named OSU Scholar-Athletes for having at least a 3.0 GPA this winter and spring.

# **TEAM/MISCELLANEOUS NOTES**

# 123RD FOOTBALL SEASON

The 2012 football season will be the 123rd season for the Ohio State football program. Football became a varsity sport at Ohio State in 1890. Ohio State ranks fifth all-time in NCAA Division I history with 826 wins. Ohio State's all-time record is 827-315-53.

# 100TH BIG TEN SEASON

The 2012 season will be Ohio State's 100th season of play in the Big Ten Conference. Ohio State joined the former Western Conference during the 1912-13 academic year, but it could not compete in the conference in football until 1913. Ohio State ranks second in all-time Big Ten wins with a record of 457-171-24. Ohio State also ranks second with 34 outright or shared Big Ten championships.

# 90TH YEAR IN OHIO STADIUM

Ohio Stadium, grand and venerable and registered on the National Register of Historic Places, will host its 90th football season in 2012. Ohio Stadium is endearingly nicknamed the "Horeshoe" or the "Shoe" because of its open south end. It is also referred to as the "House that Harley Built" after Chic Harley, Ohio State's first three-time All-American who fans flocked to see at Ohio Field in 1916-17-19. Just one year after Harley's career at Ohio State was over, things were in motion for a new stadium for the Buckeyes.

From authors Marv Homan, a former Ohio State radio announcer and sports information director, and reporter Paul Hornung, who co-wrote "Ohio State – 100 Years of Football," the stadium took shape this way:

**1919** – Led by Harley, Ohio State recorded its first win over Michigan, 13-3, and the program was becoming a major force in the Western Conference. Ohio Field could not support the legions of fans that wanted to see the team play.

**1920** – Professor and athletic board member Paul French, and Director of Athletics Lynn St. John, started an extensive stadium fund raising campaign while interest was soaring. The goal was to raise the "unrealistic" amount of \$600,000 for the stadium campaign. Five weeks later more than \$900,000 had been pledged. Ohio State went undefeated that season and received its first invitation to the Rose Bowl, further raising interest in the program. **1921** – A ground-breaking ceremony was held Aug. 3 with Ohio Governor Harry Davis part of a crowd of over 2,500 at the event. It was speculated the stadium would hold 35.000 fans. Upon completion, it

stadium would hold 35,000 fans. I would seat over 60,000.

**1922** – The \$1.5 million dollar stadium, of which more than \$1.0 million was donated by proud and dedicated Ohio State football fans, was christened when Ohio State defeated Ohio Wesleyan, 5-0, in front of a crowd of 25,000. Ohio Stadium was dedicated prior to the Oct. 21 game against Michigan. With temporary stands in the south end of the stadium, a crowd of 72,500 was on hand. **1928** – L.W. St. John announces that all stadium

debt has been paid, a remarkable achievement

# **TEAM/MISCELLANEOUS NOTES**

considering Ohio Stadium had only been standing for eight years.

# **OHIO STADIUM STATS**

Ohio State has an all-time record of 399-109-20 in Ohio Stadium and the stadium has an official capacity of 102,329. The Buckeyes have not played before fewer than 100,000 fans in the last 72 games, or since the completion of a three-year renovation project in 2001 that restored and improved the stadium but also boosted attendance from an 88,000-plus capacity to over 100,000. Ohio State has played before more than 105,000 fans 43 times with a record crowd of 106,033 vs. USC on Sept. 12, 2009.

# **OHIO STADIUM SIGHTS AND SOUNDS**

A \$7 million improvements project this summer replaced the 11-year-old Ohio Stadium scoreboard and audio system with a larger, high definition screen flanked by two clusters of speakers with new LED ribbon boards running the length of the south stands. The new Panasonic scoreboard is 42-feetby-124-feet. The improvements project also included the conversion of 223 standard televisions in the stadium to HD sets.

## **FIVE CAPTAINS**

Captaining the Buckeyes in 2012 will be a handful of seniors: FB Zach Boren; DL Garrett Goebel; RB Jordan Hall; LB Etienne Sabino; and DL John Simon.

# SIMON 8TH TWO-TIME CAPTAIN

John Simon is just the seventh two-time captain in Ohio State history and the first since All-American linebacker and St. Louis Ram James Laurinaitis was so honored in 2007 and 2008.

#### **Ohio State Two-Time Captains**

John Simon – 2011-12 James Laurinaitis – 2007-08 Joe Cooper – 2000-01 Steve Belisari – 2000-01 Pepper Johnson – 1984-85 Glen Cobb – 1981-82 Archie Griffin – 1974-75 Richard Ellis – 1891-92

## IT'S ALL ABOUT THE TEAM STATS

Urban Meyer's 10 previous collegiate teams have been extremely balanced in all phases of the game. His teams have led their respective conference in a statistical category 43 times, including in 17 offensive categories, 12 defensive, nine special teams and five times in turnover margin. Some highlights:

- His team's have led in total offense four times, including three times by Florida;
- Four times his teams have led in scoring offense and passing efficiency;
- His defenses have led a league three time against the rush and twice in scoring;
- His return teams punt and kickoff have led a total of five times; and

• His teams have led in net punting three times.

Meyer's teams have been ranked among the nation's Top 10 in team statistical categories 49 times, including NCAA statistical champions in passing efficiency (Florida; 2009) and kickoff returns (Utah; 2003).

# LOGOS

The FieldTurf at Ohio Stadium will wear the logo of the Big Ten Conference this season. B1G logos will be at both ends of the field between the 20 and 30 yard lines and facing the press box. This year the team's jerseys will also sport the B1G logo on the front right chest.

### 100

In honor of the 2012 season being Ohio State's 100th season playing football in the Big Ten Conference, team members will be sporting a decal on the back of their helmets with the number 100 on it.

# **NO B1G CHAMPIONSHIP OR BOWL IN 2012**

Due to an NCAA major infraction, the Ohio State University football program is ineligible for postseason play during the 2012 season. This penalty was imposed by the NCAA Committee on Infractions in response to extra benefits and preferential treatment violations involving institutional memorabilia and apparel. Additional penalties for the football program include the imposition of a three year probationary period from December 20, 2011 to December 19, 2014; the reduction of scholarships from 85 to 82 during the 2012-13, 2013-14, and 2014-15 academic years; and the vacation of all wins from the 2010 season.

In response to the major infraction, the institution has increased its compliance educational and monitoring efforts regarding preferential treatment, extra benefits, institutional memorabilia and apparel. Further, a greater emphasis has been placed on the education of the Columbus community, local businesses, boosters and other constituents to ensure knowledge of NCAA, Big Ten, and institutional regulations. The Ohio State University continues to strive to create a compliance conscience within the university and throughout Buckeye Nation.

#### **NOT SINCE 1922-24**

Ohio State ranks first among all NCAA Div. I programs with 86 consecutive seasons since last posting back-to-back losing records. The Buckeyes have not been under .500 for two or more consecutive seasons since 1922-24. Tennessee had been first until last season; the Vols hadn't had back-to-back losing seasons since 1909-11, a span of 98 consecutive seasons, until going 6-7 and 5-7 in 2010 and 2011, respectively.

# ALL-TIME APPEARANCES AT NO. 1 IN THE AP POLL

(All AP Polls released, including Preseason Polls, from 1936-present)

RK	SCHOOL	TIMES
1.	Oklahoma	101
2.	Notre Dame	95
3.	OHIO STATE	94
4.	USC	91
5.	Nebraska	70
6.	Miami (FL)	68
7.	Florida State	60
8.	Alabama	51
9.	Texas	
10.	Florida	41

# ALL-TIME APPEARANCES IN THE AP POLL OVERALL

(All AP Polls released, including Preseason Polls, from 1936-present)

RK 1.	TEAM OHIO STATE	APP 794
2.	Michigan	778
3.	Oklahoma	726
4.	Notre Dame	720
5.	USC	712
6.	Texas	692
7.	Nebraska	691
8.	Alabama	683
9.	Penn State	591
10.	Tennessee	565

# OHIO STATE AMONG THE NATION'S ELITE IN APR SCORES

The Ohio State football program received a Public Recognition Award from the NCAA in June for having an Academic Progress Rate score in the Top 10 percent of all FBS schools nationally. Ohio State's football APR of 988 was the fourth-highest among major programs nationally and second-highest in the Big Ten Conference. Only 12 FBS schools received a Public Recognition Award. The APR is a measure of a team's academic performance and factors in eligibility, retention and graduation.

# **TOP 10 APR SCORES – FBS SCHOOLS**

1. 2.	Northwestern Boise State	
	Duke	.989
4.	OHIO STATE	.988
5.	Northern Illinois	.987
6.	Rice	.986
7.	Clemson	.983
	Middle Tennessee	.983
9.	Rutgers	.982
10.	Air Force	.980

# **2012 OHIO STATE SCORING DRIVES**

- Total Scoring Drives: 24

- Other Scores: 1 fu	imble recovery
----------------------	----------------

<b>Otr.</b> 2 2 3 4 4 4	Opp. MIAMI MIAMI MIAMI MIAMI MIAMI MIAMI	Scoring Play Smith, Devin 23 yd pass from Miller Brown 5 yd pass from Miller Hyde 4 yd run Miller 65 yd run Hyde 8 yd run Boren 2 yd run Dunn 4 yd run	7 9 1 1 8	<b>Yards</b> 83 57 73 65 8 41 68	<b>TOP</b> 1:03 2:22 3:57 0:17 0:05 2:46 6:15
1 2 2 3 3	UCF UCF UCF UCF UCF	Miller 37 yd run Basil 24 yd FG Miller 6 yd run Stoneburner 12 yd pass from Miller Miller 8 yd run	7 13 8 12	71 67 48 76 32	3:18 5:07 3:03 4:35 0:46
1 1 2 4 4	CAL CAL CAL CAL CAL	Miller 55 yd run Smith, Devin 25 yd pass from Miller Stoneburner 1 yd pass from Miller Stoneburner 3 yd pass from Miller Smith, Devin 72 yd pass from Miller	4 5 11	61 75 45 75 75	0:49 1:11 1:33 3:55 0:54
2 2 2 4	UAB UAB UAB UAB	Smith, Rod 1 yd run Miller 12 yd run Boren 2 yd run Miller 1 yd run	5 3	75 75 32 71	3:56 1:54 0:26 5:00
1 3 3	MSU MSU MSU	Hall 1 yd run Basil 26 yd FG Smith, Devin 63 yd pass from Miller	13	75 66 74	2:51 4:56 1:39

# **2012 OPPONENT SCORING DRIVES**

Total Scoring Drives: 16Other Scores: 1 blocked punt return

<b>Qtr.</b>	<b>Opp.</b>	<b>Scoring Play</b>		<b>Yards</b>	<b>TOP</b>
1	Miami	Patterson 22 yd FG		64	1:23
3	Miami	Harwell 44 yd pass from Dysert		73	2:12
1	UCF	Moffitt 28 yd FG	5	36	3:57
2	UCF	Tukes 1 yd pass from Bortles		78	2:57
3	UCF	Giovanetti 2 yd pass from Bortles		84	6:25
1 3 4 4	CAL CAL CAL CAL	Harper 19 yd pass from Maynard Bigelow 81 yd run Maynard 1 yd run Bigelow 59 yd run	1 8	75 81 46 75	2:33 0:14 2:34 0:21
2	UAB	Long 47 yd FG	6	44	4:23
2	UAB	Long 54 yd FG		19	2:47
4	UAB	Long 34 yd FG		80	7:08
1 3 3 4	MSU MSU MSU MSU	Conroy 34 yd FG Conroy 50 yd FG Mumphrey 29 yd pass from Maxwell Conroy 48 yd FG	9 3	50 49 65 37	3:39 3:52 1:13 5:07

# **2012 OHIO STATE STARTERS BY GAME**

Offense	LT	LG	С	RG	RT	WR (H Back)	QB	RB	FB/TE	WR	WR
MIAMI	Mewhort	Norwell	Linsley	Hall	Fragel	Stoneburner	Miller	Hyde	Boren	Brown	Smith
UCF	Mewhort	Norwell	Linsley	Hall	Fragel	Stoneburner	Miller	Hyde	Boren	Brown	Smith
CALIFORNIA	Mewhort	Norwell	Linsley	Hall	Fragel	Stoneburner	Miller	Hall	Heuerman	Brown	Smith
UAB	Mewhort	Norwell	Linsley	Hall	Fragel	Vannett	Miller	Hall	Heuerman	Brown	Smith
at Michigan St NEBRASKA at Indiana PURDUE at Penn State ILLINOIS at Wisconsin MICHIGAN	Mewhort	Norwell	Linsley	Hall	Fragel	Stoneburner	Miller	Hall	Boren	Brown	Smith
Defense	DE	DT	DT	DE	LB	LB	LB/DB	CB	S	S	СВ
MIAMI	Simon	Hankins	Goebel	Moore	Shazier	Sabino	Grant, C	Roby	Bryant	Barnett	Howard
UCF	Simon	Hankins	Goebel	Schutt	Shazier	Sabino	Grant, C	Roby	Bryant	Barnett	Howard
CALIFORNIA	Simon	Hankins	Goebel	Moore	Shazier	Sabino	Grant, C	Roby	Bryant	Barnett	Howard
UAB	Simon	Hankins	Goebel	Williams	Shazier	Sabino	Klein	Grant, D	Bryant	Johnson	Howard
at Michigan St NEBRASKA at Indiana PURDUE at Penn St ILLINOIS at Wisconsin	Simon	Hankins	Goebel	Williams	Shazier	Sabino	Klein	Roby	Bryant	Johnson	Howard

MICHIGAN

DEFENSE

# **OHIO STATE DEPTH CHART**

Unofficial as of Oct. 1

# **OFFENSE**

LT	<b>74</b> 76	Jack Mewhort**	
	/0	Darryl Baldwin*	
LG	<b>78</b> 73	Andrew Norwell**	
	/3	Antonio Underwood*	6-2, 306, 50.
C	71	Corey Linsley**	
	50	Jacoby Boren	6-2, 287, Fr.
RG	79	Marcus Hall**	
	57	Chase Farris	6-4, 290, Fr.
RT	77	Reid Fragel***	6-8, 310, Sr.
	68	Taylor Decker	6-7, 313, Fr.
TE	86	Jeff Heuerman*	6-5, 250, So.
OF	81	Nick Vannett	6-6, 255, Fr.
WR (H)	11	Jake Stoneburner***	6-5, 245, Sr.
	80	Chris Fields*	6-0, 197, Jr.
QB	5	Braxton Miller*	6-2, 220, So.
	13	Kenny Guiton*	6-3, 210, Jr.
RB	7	Jordan Hall***	5-9, 194, Sr.
OF	3 <b>4</b>	Carlos Hyde**	
FB	44	Zach Boren***	6-1, 245, Sr.
	49	Adam Homan***	6-3, 245, Sr.
WR (X)	15	Devin Smith*	6-1, 200, So.
	83	Michael Thomas	6-2, 198, Fr.
WR (Z)	10	Corey Brown**	6-0, 187, Jr.
. ,	16	Evan Spencer*	
* Indica	tes var	rsity letters earned	
		,	

LE0	<b>54</b> 88	John Simon***	
C	)R 8	Noah Spence	6-3, 240, Fr.
<b>DT</b> 0	<b>52</b> 92 R 90	Johnathan Hankins** Adolphus Washington Tommy Schutt	6-3, 289, Fr.
NT	<b>53</b> 51 72	Garrett Goebel*** Joel Hale* Chris Carter	6-4, 295, So.
DE	<b>43</b> 50 63	Nathan Williams J.T. Moore* Michael Bennett*	6-3, 260, So.
OLB	<b>10</b> 36 25	<b>Ryan Shazier*</b> Conner Crowell David Perkins	6-1, 235, Fr.
MLB	<b>32</b> 14	<b>Storm Klein***</b> Curtis Grant*	
OLB	<b>6</b> 37	Etienne Sabino**** Joshua Perry	
СВ	<b>1</b> 12	Bradley Roby* Doran Grant*	
SAF	<b>2</b> 19	Christian Bryant** Orhian Johnson***	
SAF	<b>4</b> 3	C.J. Barnett** Corey Brown**	
СВ	<b>7</b> 9	Travis Howard*** Adam Griffin	

# **SPECIALISTS**

К	<b>24</b> 39	Drew Basil**6-1, 210, Jr. Kyle Clinton	H	<b>13</b> 17	Kenny Guiton*6-3, 210, Jr. Ben Buchanan***
Р	<b>17</b> 24	<b>Ben Buchanan****</b>	PR	<b>10</b> 15	Corey Brown**6-0, 187, Jr. Devin Smith*6-1, 200, So.
LS	<b>41</b> 56	Bryce Haynes6-4, 220, Fr. George Makridis*6-2, 230, Jr.	KR	<b>15</b> 25	<b>Devin Smith*6-1, 200, So.</b> Bri'onte Dunn6-1, 210, Fr.

# **2012 OHIO STATE ROSTER**

<b>No.</b>	NamePos.Bradley Roby*DB	<b>No.</b> 76	<b>Name</b> Darryl Baldwin*	<b>Pos.</b> OL	<b>Ht.</b>	<b>Wg.</b>	CI./Elg.	Hometown/High School (Last School) Solon, Ohio/Solon
2	Christian Bryant** DB	28	Warren Ball					Columbus, Ohio/St. Francis DeSales
2	Rod Smith* RB	4	C.J. Barnett**					
3	Corey Brown** DB	24	Drew Basil**	K	0 1 6-1			Chillicothe, Ohio/Chillicothe
4	C.J. Barnett** DB	63	Michael Bennett*	וח	0 T 6-3	285	So /So	
5	Braxton Miller* QB	62	Logan Beougher					Alexandria, Va./Mount Vernon
5	Camren Williams LB	64	Ivon Blackman*					
6	Etienne Sabino*** LB	88	Stacey Blount					
7	Jordan Hall*** RB	30	Devan Bogard	DB	0 2 6-0		Fr /Fr	
7	Travis Howard*** DB	50	Jacoby Boren	С С	0 0 6-2		Fr /Fr	
8	Ricquan Southward WR	44	Zach Boren***	FR	0 2 6_1	207 245	Sr /Sr	Pickerington, Ohio/Pickerington Central
8	Noah Spence DE	56	Dalton Britt	ייייים ו	0-1 ຣາ			
9	Adam Griffin DB	3	Corey Brown**	DL קח	0-2 G 1			
9	Verlon Reed* WR	10	Corey Brown**	VD	1-0 6 0		01./01 lr / lr	Upper Darby, Pa./Cardinal O'Hara
10	Corey Brown** WR	55	Tommy Brown	0 VVN	0-0	10/ 015		
10	Ryan Shazier* LB	2	Christian Bryant**					
	,		,	DD				
11		17	Ben Buchanan***	Г I D	D-II 6 1	192 225		
12	Doran Grant* DB	48	Joe Burger	LD	0-1	ZZD 240		
12		72	Chris Carter	UL	b-4			
13	Kenny Guiton* QB	82	Ryan Carter	IE	b-b			
14	Curtis Grant* LB	35	Craig Cataline					Columbus, Ohio/Grandview Heights
15	Devin Smith* WR	39	Kyle Clinton					Dublin, Ohio/Coffman
16	Zach Domicone*** DB	36	Conner Crowell	LB	6-1		So./Fr	
16	Evan Spencer* WR	68	Taylor Decker	0L	6-7			Vandalia, Ohio/Butler
17	Ben Buchanan*** P/K	66	Kyle Dodson					Cleveland, Ohio/Cleveland Heights
17	Justin Siems QB	16	Zach Domicone***	DB	6-2		5th/Sr	Beavercreek, Ohio/Beavercreek
18	Najee Murray DB	20	Russell Doup					Mt. Vernon, Ohio/Mt. Vernon
18	Tyrone Williams* WR	25	Bri'onte Dunn					Canton, Ohio/GlenOak
19	Orhian Johnson*** DB	65	Pat Elflein	0L	6-3		Fr./Fr	Pickerington, Ohio/North
19	Levi Ratliff OB	33	Frank Epitropoulos	WR	6-1	197	Fr./Fr	Upper Arlington, Ohio/Upper Arlington
20	Russell Doup K	38	Craig Fada					
20	Ross Oltorik LB	57	Chase Farris	0L	6-4		So./Fr	
21	Jamie Wood** DB	80	Chris Fields*	WR	6-0	197	Sr./Jr	Painesville, Ohio/Painesville Harvey
23	Tyvis Powell DB	77	Reid Fragel***	0L	6-8	310	Sr./Sr	Grosse Pointe Farms, Mich./Grosse Pointe South
24	Drew Basil** K	94	Rashad Frazier					Middletown, Ohio/Middletown
25	Bri'onte Dunn RB	53	Garrett Goebel***					Villa Park, III./Montini
25	David Perkins LB	14	Curtis Grant*					Richmond, Va./Hermitage
26	Kevin Niehoff P	12	Doran Grant*	DB	5-11	188	So./So	Akron, Ohio/St. Vincent-St. Mary
26	Armani Reeves CB	9	Adam Griffin	DB	5-8	180	Jr./So	Columbus, Ohio/DeSales
28	Warren Ball RB	13	Kenny Guiton*	QB	6-3		Sr./Jr	Houston, Texas/Eisenhower
28	Ron Tanner DB	87	Peter Gwilym					Freeport, Maine/Cheverus
29	Taylor Rice** WR	51	Joel Hale*	DL	6-4		So./So	Greenwood, Ind./Center Grove
30	Devan Bogard DB	7	Jordan Hall***	RB	5-9	194	Sr./Sr	Jeannette, Pa./Jeannette
32	Storm Klein*** LB	79	Marcus Hall**	0L	6-5	315	Sr./Jr	Cleveland, Ohio/Glenville
33	Frank Epitropoulos WR	52	Johnathan Hankins**	DL	6-3	322	Jr./Jr	Dearborn Heights, Mich./Southeastern
33	Nik Sarac DB	41	Bryce Haynes	LS	6-4	220	So./Fr	Cumming, Ga./Pinecrest Academy
34	Carlos Hyde** RB	86	Jeff Heuerman*	TE	6-5	250	So./So	Naples, Fla./Barron Collier
34	Jamal Marcus LB	97	John Holman	DL	6-4		So./So	Riverdale Ga./Union Grove (Mississippi Delta)
35	Craig Cataline FB	49	Adam Homan***		6-3		Sr./Sr	Coldwater, Ohio/Coldwater
35	Vincent Petrella DB	7	Travis Howard***	DB	6-1	200	5th/Sr	Miami, Fla./Dr. Krop
36	Conner Crowell LB	34	Carlos Hyde**					
37	Joshua Perry LB	19	, Orhian Johnson***					St. Petersburg, Fla./Boca Ciega
38	Craig Fada LB	12	Cardale Jones					Cleveland, Ohio/Glendale & F.U.M.A.
39	Kyle Clinton K	32	Storm Klein***	LB	6-2	242	Sr./Sr.	
41	Bryce Haynes LS	69	Eric Kramer	0	6-4	290	Jr/So	Cincinnati, Ohio/St. Xavier
42	Luke Roberts LB	71	Corey Linsley**					Youngstown, Ohio/Boardman
43	Nathan Williams*** DL	56	George Makridis*					
44	Zach Boren*** RB	34	Jamal Marcus					
44	Joe Burger LB	91	William McCary					Carrollton, Texas
40	Adam Homan*** RB	74	Jack Mewhort**					
50	Jacoby Boren OL	5	Braxton Miller*					
50	,	88	Steve Miller*					Canton, Ohio/McKinley
50		00		UL	o-o			

# **2012 OHIO STATE ROSTER**

No.	Name	Pos.	Ht.	Wg.	CI./Elg.	<b>3 .</b>		Name	Pos.
50	J.T. Moore*		6-3			Youngstown, Ohio/Boardman	51	Joel Hale*	DL
18	Najee Murray	DB	5-9	178	Fr./Fr	Steubenville, Ohio/Steubenville	52	Johnathan Hankins	s**DL
26	Kevin Niehoff	Р	6-3	200	Fr./Fr	Mason, Ohio/Mason	53	Garrett Goebel***	DL
78	Andrew Norwell**	0L	6-6	310	Jr./Jr	Cincinnati, Ohio/Anderson	54	John Simon***	DT
60	Joey O'Connor	0L	6-3	305	Fr./Fr		55	Tommy Brown	OL
20	Ross Oltorik					Cincinnati, Ohio/Moeller	56	Dalton Britt	DL
25	David Perkins					South Bend, Ind./ South Bend Washington	56	George Makridis*	LS
37	Joshua Perry	LB	6-4	238	Fr./Fr	Lewis Center, Ohio/Olentangy	57	Chase Farris	DL
35	Vincent Petrella	DB	5-11	175	5th/Sr	Blacklick, Ohio/Bishop Hartley	59	Stewart Smith	LB
95	Se'Von Pittman	DL	6-3	268	Fr./Fr	Canton, Ohio/McKinley	60	Joey O'Connor	OL
23	Tyvis Powell	DB	6-3	199	Fr./Fr	Bedford, Ohio/Bedford	62	Logan Beougher	OL
19	Levi Ratliff					West Portsmouth, Ohio/Portsmouth West	63	Michael Bennett*	DL
9	Verlon Reed	WR	6-0	205	Jr./So	Columbus, Ohio/Marion-Franklin	64	Ivon Blackman*	OL
26	Armani Reeves	DB	5-10	194	Fr./Fr		65	Pat Elflein	OL
29	Taylor Rice**	WR	5-10	185	5th/Sr	Dublin, Ohio/Scioto	66	Kyle Dodson	OL
42	Luke Roberts	LB	6-1	228	Fr./Fr	Lancaster, Ohio/Lancaster	67	Ben St. John	OL
1	Bradley Roby*	DB	5-11	190	Jr./So	Suwanee, Ga./Peachtree Ridge	68	Taylor Decker	OL
6	Etienne Sabino***					North Miami Beach, Fla./Dr. Krop	69	Eric Kramer	OL
33	Nik Sarac	DB	5-9	182	So./Fr	Cleveland, Ohio/St. Ignatius	71	Corey Linsley**	OL
90	Tommy Schutt	DT	6-2	295	Fr./Fr	Glen Ellyn, III./Glenbard	72	Chris Carter	DL
10	Ryan Shazier*	LB	6-2	230	So./So		73	Antonio Underwoo	d* OL
17	Justin Siems	QB	6-2	215	Sr./Sr		74	Jack Mewhort**	OL
54	John Simon***	DL	6-2	263	Sr./Sr	Youngstown, Ohio/Cardinal Mooney	76	Darryl Baldwin*	OL
15	Devin Smith*	WR	6-1	200	So./So	Massillon, Ohio/Washington	77	Reid Fragel***	OL
2	Rod Smith*	RB	6-3	228	Jr./So	Fort Wayne, Ind./Paul Harding	78	Andrew Norwell**	OL
59	Stewart Smith	LB	6-3	230	5th/Sr	New Albany, Ohio/Gahanna Lincoln	79	Marcus Hall**	OL
8	Ricquan Southward	WR	6-0	185	Fr./Fr	Lakeland, Fla./Lakeland	80	Chris Fields*	WR
8	Noah Spence	DE	6-3	240	Fr./Fr		81	Nick Vannett	TE
16	Evan Spencer*	WR	6-2	205	So./So	Vernon Hills, III./Vernon Hills	82	Ryan Carter	TE
67	Ben St. John					Elmore, Ohio/Woodmore	83	Michael Thomas	WR
96	Kharim Stephens	DL	6-2	280	5th/Sr	St. Alban, N.Y./Martin Van Buren	86	Jeff Heuerman*	TE
11	Jake Stoneburner***					Dublin, Ohio/Dublin Coffman	87	Peter Gwilym	WR
28	Ron Tanner					Columbus, Ohio/Eastmoor Academy	88	Stacey Blount	WR
89	Blake Thomas	TE	6-4	238	Fr./Fr	Cleveland, Ohio/St. Ignatius	88	Steve Miller*	DL
83	Michael Thomas	WR	6-2	198	Fr./Fr	Los Angeles, Calif./Woodland Hills Taft & FUMA	89	Blake Thomas	TE
73	Antonio Underwood*	0L	6-2	306	So./So	Shaker Heights, Ohio/Shaker Heights	90	Tommy Schutt	DT
81	Nick Vannett	TE	6-6	255	So./Fr	Westerville, Ohio/Central	91	William McCary	DL
92	Adolphus Washington	DE	6-3	289	Fr./Fr	Cincinnati, Ohio/Taf	92	Adolphus Washing	ton DE
5	Camren Williams	LB	6-1	225	Fr./Fr		94	Rashad Frazier	DL
43	Nathan Williams***	DL	6-3	249	5th/Sr	Washington C.H., Ohio/Miami Trace	95	Se'Von Pittman	DL
18	Tyrone Williams*	WR	6-6	229	Jr./So	East Cleveland, Ohio/Shaw	96	Kharim Stephens	DL
21	Jamie Wood**	DB	6-1	207	Sr./Jr	Pickerington, Ohio/Pickerington Central	97	John Holman	DL

# **PRONUNCIATION GUIDE**

Name	Pronunciation(s)
Drew Basil	BAY-sul
Logan Beougher	BOOK-er
Devan Bogard	DEH-vin BOE-gard
Connor Crowell	CROW-ull
Zach Domicone	DOM-uh-cone
	DOWP (like "ow" not soup)
Bri'onte Dunn	(like "eye") BRI-on-tay
Pat Elflein	ELF-line
Frank Epitropoulos	EP-uh-trop-uh-lis
Craig Fada	FAY-da
Reid Fragel	FRAY-gul
Garrett Goebel	GO-bul
Doran Grant	der-RAN

Name	Pronunciation(s)
Kenny Guiton	GUY-tun
Peter Gwilym	GWIL-um
Jeff Heuerman	HIRE-mun
Orhian Johnson	OR-ee-un
George Makridis	muh-KREE-dus
Jack Mewhort	MYOU-hort
Najee Murray	NAH-jee
Kevin Niehoff	NEE-hof
Ross Oltorik	ol-TOR-ik
Vincent Petrella	puh-TREL-la
Se'Von Pittman	SAY-von
Tyvis Powell	TIE-vus
Verlon Reed	

Name	Pronunciation(s)
Armani Reeves	AR-mah-nee
Etienne Sabino	A-T-N suh-BEAN-oh
Nic Sarac	suh-RACK
Tommy Schutt	SHUT
Ryan Shazier	SHAY-zeer
Justin Siems	SEEMS
Ricquan Southward	RIK-juan
Kharim Stephens	kuh-RÉEM
Nick Vannett	van-NET

# HEAD COACH URBAN MEYER



**Quick Facts** 

Hometown: Ashtabula, Ohio High School: St. John Alma Mater: Cincinnati, 1986 Master's Degree: Ohio State, 1988 Year in Coaching: 26th (First year at Ohio State) Wife: Shelley Children: Daughters, Nicki and Gigi, and son, Nathan



On the morning of November 28, 2011, Ohio native Urban Meyer returned home. It was at that time when the then-47-year-old Meyer, born in Toledo, raised in Ashtabula and with degrees from the University of Cincinnati and The Ohio State University, signed a six-year agreement to become the 24th head coach in the storied history of Ohio State football.

The only candidate interviewed by a five-member search committee of senior Ohio State leaders, headed by President E. Gordon Gee and Director of Athletics Gene Smith, Meyer, now 48, returns to collegiate coaching after sitting out the past year to devote time to his family – wife Shelley, college-age daughters Nicki and Gigi and 13-year-old son Nathan – and to work as an analyst for ESPN.

It's easy to see why he was the No. 1 choice of the search committee. Through 10 full seasons as a head coach, Meyer has the tenth-best winning percentage in major college football history with a winning rate of .825 (109-23). He is No. 2 among current major college coaches with that percentage, trailing only the .913 percentage owned by Boise State's Chris Peterson.

Meyer has already won two national championships – in 2006 and 2008 with the University of Florida – and no less than three national coach of the year honors, including *The Sporting News* honor in 2003 and the Eddie Robinson and Home Depot Coach of the Year awards, respectively, in 2004.

Meyer has not only won big at each of his three previous head coaching positions, but he has won immediately. He led Bowling Green to the best turnaround season in the nation in 2001 with an 8-3 record and he went 9-3 in Year 2. He was 22-2 in two seasons at Utah, including a 16-game winning streak and a 12-0 campaign in 2004 when he led the first-ever non-Bowl Championship Season program into a BCS game.

He was 65-15 in his six seasons at Florida with the two national titles, two Southeastern Conference championships and three 13-win seasons, including consecutive 13-win seasons in 2008 and 2009 to become the first coach ever to accomplish that feat.

And now he brings his coaching talents home to Ohio, the state where he has lived for 25 of his 47 years and where he met his wife, the former Shelley Mather, who grew up in Frankfort, Ohio.

Read Urban Meyer's full bio at OhioStateBuckeyes.com

# **COACHING ASSIGNMENTS**

2012	Head Coach	Ohio State
2005-10	Head Coach	Florida
2003-04	Head Coach	Utah
2001-02	Head Coach	Bowling Green
1996-2000	Wide Receivers	Notre Dame
1990-95	Wide Receivers	Colorado State
1989	Quarterbacks/Wide Receivers	Illinois State
1988	Outside Linebackers	Illinois State
1987	Grad Assistant (Wide Receivers)	Ohio State
1986	Grad Assistant (Tight Ends)	Ohio State

# HEAD COACHING RECORD

			Conf.	Final	
Year	School	Record	Rec.	Poll	Bowl
2001	Bowling Green	8-3	5-3	NR	None
2002	Bowling Green	9-3	6-2	NR	None
2003	Utah	10-2	6-1 (First)	21/21	Liberty
2004	Utah	12-0	7-0 (First)	4/5	Fiesta
2005	Florida	9-3	5-3	12/16	Outback
2006	Florida	13-1	7-1 (First)	1/1	BCS National
					Championship Game
2007	Florida	9-4	5-3	13/16	Capital One
2008	Florida	13-1	7-1 (First)	1/1	BCS National
					Championship Game
2009	Florida	13-1	8-0 (First, East)	3/3	Sugar
2010	Florida	8-5	4-4	NR	Outback
2012	Ohio State	5-0	1-0		
Totals:	11 Years	109-23	61-18		

HEAD	COA	CHING	RECO	RD BY	MONTH
Year	Aug.	Sept.	Oct.	Nov.	Dec./Jan.
2001	0-0	3-1	2-1	3-1	0-0
2002	1-0	2-0	4-0	2-3	0-0
2003	1-0	2-1	3-1	3-0	1-0
2004	0-0	4-0	4-0	3-0	1-0
2005	0-0	4-0	2-2	2-1	1-0
2006	0-0	5-0	2-1	4-0	2-0
2007	0-0	4-1	1-2	4-0	0-1
2008	1-0	2-1	3-0	5-0	2-0
2009	0-0	4-0	4-0	4-0	1-1
2010	0-0	4-0	1-3	2-2	1-0
2012	0-0	5-0	0-0	0-0	0-0
Totals	3-0	39-4	25-10	32-7	9-2

# HEAD COACH URBAN MEYER

"I am honored and humbled by the opportunity to return to Ohio State," said Meyer on the day he was hired. "This University and the state of Ohio have enormous meaning to me. My duty is to ensure that Ohio State's football program reflects and enhances the academic mission of the institution. I am part of it, I believe in it, and I will live it."

# More Notes on Urban Meyer:

- Only two coaches have had more victories in their first 10 years as a head coach than Meyer's 104: George Woodruff (124 between 1892-1901 at Pennsylvania) and Bob Stoops (109 between 1999-2008). Note: records include at least five years as a Division I coach.
- Meyer has won 13 games three times during his career, including back-toback in 2008 and 2009 to become the first BCS coach to ever accomplish that feat.
- His teams are 21-3 in "rivalry games." Bowling Green was 1-1 vs. Toledo; Utah was 4-0 vs. Utah State and BYU; and Florida was 16-2 vs. Florida State, Tennessee and Georgia.
- His teams are also 61-18 in conference play with four championships (two apiece at Utah and Florida). They are also 2-1 in SEC title games, 7-1 in bowl games and 4-0 in BCS bowl games.
- Meyer has coached his teams to winning streaks of 11 games (Bowling Green), 20 games (16 at Utah and four at Florida), 11 games (Florida) and 22 games (Florida).
- His teams have 15 wins by 40-or-more points and another 21 wins by at least 30 points for a total of 35 blowouts.
- Meyer's teams are 2-2 vs. the No. 1 team in the nation, 7-3 vs. Top 5 teams, 11-4 vs. Top 10 teams and 20-7 vs. Top 25 teams.
- Both the *Sporting News* and *Sports Illustrated* named Meyer "Coach of the Decade" in December 2009.
- So far, 30 of his former Florida Gator players have been chosen in the NFL Draft, including more first-round selections – eight – than any other school has produced in the last five years.
- Meyer has watched a total of 36 players that he coached for at least two years get selected in the NFL Draft, including nine first-round draft picks.
- Of those 36 NFL Draft picks, three were quarterbacks: Bowling Green's Josh Harris was a sixth-round selection by Baltimore in the 2004 NFL Draft and Utah's Alex Smith (San Francisco, 2005) and Florida's Tim Tebow (Denver, 2010) were each No. 1 draft picks with Smith the overall No. 1 pick.
- In addition to Smith and Tebow, Meyer's first-round draft picks include offensive linemen Maurkice Pouncey (Pittsburgh, 2010) and Mike Pouncey (Miami, 2011); defensive linemen Jarvis Moss (Denver, 2007) and Derrick Harvey (Jacksonville, 2008); defensive backs Reggie Nelson (Jacksonville, 2007) and Joe Haden (Cleveland, 2010); and wide receiver/running back Percy Harvin (Minnesota, 2009).
- With the exception of kickers, Meyer has had multiple players at every position drafted into the NFL, including a position-best 10 defensive linemen, seven wide receivers, six defensive backs and five offensive linemen.
- Six of Meyer's former assistant coaches are head coaches: Steve Addazio (Temple); Tim Beckman (Illinois); John "Doc Holliday (Marshall); Dan Mc-Carney (North Texas); Dan Mullen (Mississippi State) and Charlie Strong (Louisville).
- Nine of his former assistant coaches are offensive (OC) defensive (DC), passing game (PG) or run game (RG) coordinators: Vance Bedford (DC at Louisville); Gregg Brandon (OC at Wyoming); Billy Gonzales (co-OC at Illinois); Chuck Heater (DC at Temple); John Hevesy (RG at Mississippi State); Scot Loeffler (OC at Auburn); Greg Mattison (DC at Michigan) and Greg Studrawa (OC at LSU).

# THE PLAN TO WIN

One of only two active collegiate coaches with multiple BCS national championships and one of only 13 coaches in the last 50 years to win multiple national championships, Meyer's plan to win includes four tenets: play great defense; score in the red zone; dominate turnovers; and win the kicking game. His teams have succeeded in each of those competencies.

# **Play Great Defense**

Meyer's 10 previous teams have led a conference in a key defensive category 12 times and have had a national Top 10 rushing defense four times. And in his six seasons at Florida, his teams ranked second in the Southeastern Conference with a cumulative, six-year average of 100.9 rushing yards per game allowed, a key defensive stat that ranked sixth nationally.

# **Dominate Turnovers**

In his six years at Florida, Meyer's teams committed only 108 turnovers, a total that ranked fourth in the nation for fewest committed. Four times - twice at Florida and once at Utah and Bowling Green, respectively - Meyer had a team in the Top 5 nationally in turnover margin. Meyer enters the 2012 season with a career team turnover ratio of plus-112.

### Score in the Red Zone

From the 2007 season through the 2010 season, Meyer's Florida Gators had the best touchdown percentage in the red zone in the SEC: 66 percent (265 chances; 175 touchdowns). His teams score touchdowns...a lot. Four times they have led a conference in scoring and five times they ranked in the Top 10 nationally.

## Win the Kicking Game

Meyer's teams consistently win the kicking game. Three of his Florida teams led the SEC in net punting and five of six were in the Top 10 nationally (with a sixth team 12th). Four of his teams - two at Florida and two at Utah - led a conference in kickoff returns, with his 2003 Utah team the NCAA's best with a 28.2-yard average.

Two more impressive statistics (and special thanks to the University of Florida sports information department for these) contribute to Meyer teams winning the kicking game: his six Florida teams blocked a total of 32 kicks (21 punts, eight field goals and three extra points), never failing to block multiple punts in a season and blocking multiple field goals in five of six seasons; and Florida led the nation over Meyer's tenure by allowing just 361 cumulative punt return yards.

## **Big Wins and Winning Big**

Meyer is the second-winningest active collegiate coach with an .823 winning percentage, a figure that is 10th-best all-time among major college coaches.

Since 1945, only the legendary Bud Wilkinson has reached 100 wins faster than Meyer, who won his 100th game in his 118th game as coach on Sept. 25, 2010. All-time, he is sixth-fastest to reach 100 wins.

#### Fastest to 100 Wins

- 1. Gil Dobie 108 games
- 2. George Woodruff 109 games
- 3. Bud Wilkinson 111 games
- 4. Fielding Yost 114 games
- 5. Knute Rockne 117 games
- 6. Urban Meyer 118 games

# **COACH OF THE DECADE**

Meyer was chosen by two - *Sports Illustrated* and *The Sporting News* - as the Coach of the Decade (2000-09) and he has earned three national Coach of the Year honors (by The Sporting News in 2003 and the Eddie Robinson and Home Depot Coach of the Year honors in 2004).

# **OHIO STATE OFFENSIVE CAREER BESTS**

# 44 • ZACH BOREN

Most Yds. Rushing	16 vs. UCF (9/8/12)
Most Attempts	7 vs. UCF (9/8/12)
Longest Rush	8 (2x) last vs. UCF (9/8/12)
Most Rushing TD	1 (2x) last vs. UAB (9/22/12)
Most Rec	2 (3x) last vs. Miami, Ohio (9/1/12)
Most Rec. Yards	25 vs. Indiana (11/5/11)
Longest Rec	25 vs. Indiana (11/5/11)
Most Rec. TD	1 at Indiana (10/3/09)

# 10 • COREY "PHILLY" BROWN

Most Rec	12 at Michigan State (9/29/12)
Most Yds. Rec.	87 vs. Miami, Ohio (9/1/12)
Most Rec. TD	1 (3x) last vs. Miami, Ohio (9/1/12)
Longest Rec	54/TD at Michigan (11/26/11)
Most Rush Attempts	2 vs. UCF (9/8/12)
Longest Rush	19 vs. UCF (9/8/12)

# 25 • BRI'ONTE DUNN

Most Yds. Rushing	31 vs. Miami, Ohio (9/1/12)
Most Attempts	7 vs. Miami, Ohio (9/1/12)
Longest Rush	7 vs. Miami, Ohio (9/1/12)
Most Rushing TD	1 vs. Miami, Ohio (9/1/12)

# **80 • CHRIS FIELDS**

Most Rec.	2 (2x) last vs. Michigan State (10/1/11)
Most Yds. Rec.	.45 vs. Michigan State (10/1/11)
Longest Rec	.33 vs. Michigan State (10/1/11)
Punt Returns	3 vs. Toledo (9/10/11)
Longest Punt Return	69 (TD) vs. Toledo (9/10/11)

# 7 • JORDAN HALL

 Most Yds. Rushing
 105 vs. UAB (9/22/12)

 Most Attempts
 18 (2x) last vs. Michigan State (10/1/11)

 Longest Rush
 39 vs. New Mexico State (10/31/09)

 Most rushing TDs
 1 (3x) last vs. Colorado (9/24/11)

 Most Rec.
 4 at Michigan (11/26/11)

 Most Rec. Yards
 58 at Purdue (11/12/11)

 Most Rec. TDs
 2 at Purdue (11/12/11)

 Longest Rec.
 38 at Purdue (11/12/11)

 Longest KO return
 90 vs. Colorado (9/24/11)

 Longest punt return
 70 at Minnesota (10/30/10)

# 34 • CARLOS HYDE

Most Yds. Rushing	105 vs. Indiana (11/5/11)
Most Attempts	20 vs. Toledo (9/10/11)
Longest Rush	63 (TD) at Nebraska (10/8/11)
Most Rushing TDs	2 (3x) last vs. Miami, Ohio (9/1/12)
Most Rec	4 vs. Toledo (9/10/11)
Most Yds. Rec	28 vs. Toledo (9/10/11)
Longest Rec	11 vs. Akron (9/3/11)

## **5 • BRAXTON MILLER**

• • • • • • • • • • • • • • • • • • • •	
Most Comp	18 (2x) last vs. UCF (9/8/12)
Most Attempts	30 vs. California (9/15/12)
Most Yds Passing	249 vs. California (9/15/12)
Most TD passes	4 vs. California (9/15/12)
Longest Completion	72 (TD) vs. California (9/15/12)
Most Yds. Rushing	161 vs. Miami, Ohio (9/1/12) school record by a QB
Most Rushing Attempts	27 vs. UCF (9/8/12)
Longest Rush	81 (TD) vs. Indiana (11/5/11) school record by a QB
Most rushing TDs	3 vs. UCF (9/8/12)
Total Offense	368 vs. Miami, Ohio (9/1/12)
Career 100-yd rushing gms	6, last at Michigan State (9/29/12)

# 9 • VERLON REED

Most Rec.	.4 vs. Michigan State (10/1/11)
Most Yds. Rec.	.66 vs. Akron (9/3/11)
Longest Rec	.33 vs. Michigan State (10/1/11)
Most Rush Att.	.2 vs. Akron (9/3/11)
Longest Rush	.12 vs. Akron (9/3/11)

# 15 • DEVIN SMITH

Most Rec.	6 vs. UCF (9/8/12)
Most Yds. Rec	
Longest Rec	72 (TD) vs. California (9/15/12)
TDs	2 (2x) last vs. California (9/15/12)

# 2 • ROD SMITH

Most Yds. Rushing	74 vs. Akron (9/3/11)
Most Attempts	18 vs. Akron (9/3/11)
Longest Rush	19 vs. Akron (9/3/11)
Most rushing TDs	1 (2x) last vs. UAB (9/22/12)

# 16 • EVAN SPENCER

Most Rec	3 vs. Miami, Ohio (9/1/12)
Most Yds. Rec	54 vs. Miami, Ohio (9/1/12)
Longest Rec	44 vs. Miami, Ohio (9/1/12)
TDs	1 vs. Michigan State (10/1/11)

# **11 • JAKE STONEBURNER**

Most Rec	5 vs. Ohio (9/18/10)
Most Yds. Rec	61 vs. Ohio (9/18/10)
Longest Rec	40 vs. California (9/15/12)
TDs	3 vs. Akron (9/3/11)

# 81 • NICK VANNETT

Most Rec	2 (2x) last vs. California (9/15/12)
Most Yds. Rec	13 vs. Miami, Ohio (9/1/12)
Longest Rec	7 vs. Miami, Ohio (9/1/12)

# **18 • TYRONE WILLIAMS**

Most Rec	2 (2x) last at Purdue (11/12/11)
Most Yds. Rec	34 vs. Akron (9/3/11)
Longest Rec	23 vs. Akron (9/3/11)

# **OHIO STATE DEFENSIVE/SPECIALISTS CAREER BESTS**

# 4 • C.J. BARNETT

Most tackles	12 at Michigan (11/26/11)
Most solo tackles	6 (2x) last vs. California (9/15/12)
Pass BrUp	2 (2x) last vs. UCF (9/8/12)
Interceptions	1 (2x) last vs. Michigan State (10/1/11)
TFL	1 (2x) last vs. California (9/15/12)

# **63 • MICHAEL BENNETT**

# 3 • COREY BROWN

Most tackles	6 vs. UAB (9/22/12)
Most solo tackles	3 (2x) last vs. UAB (9/22/12)

# **2 • CHRISTIAN BRYANT**

Most tackles	10 at Nebraska (10/8/11)
Most solo tackles	7 at Purdue (11/12/11)
Interceptions	1 vs. California (9/15/12)
Pass BrUp	2 at Illinois (10/15/11)

# 14 • CURTIS GRANT

Most tackles	3 (2x) last vs. UCF (9/8/12)
Most solo tackles	1 (3x) last vs. UCF (9/8/12)

# 12 • DORAN GRANT

Most tackles	7 vs. UAB (9/22/12)
Most solo tackles	5 vs. UAB (9/22/12)
Most sacks	1.0 vs. UAB (9/22/12)
Most TFL	1.0 vs. UAB (9/22/12)
Pass BrUp	1 vs. UCF (9/8/12)
Interceptions	1 vs. UAB (9/22/12)

# **52 • JOHNATHAN HANKINS**

Most tackles	10 (2x) last vs. UAB (9/22/12)
Most solo tackles	6 vs. California (9/15/12)
Most TFL	2.0 (2x) last at Illinois (10/15/11)
Most sacks	1 (4x) last vs. California (9/15/12)

# 7 • TRAVIS HOWARD

Most tackles	10 vs. Michigan State (10/1/11)
Most solo tackles	5 (2x) last vs. UAB (9/22/12)
Interceptions	2 vs. Miami, Ohio (9/1/12)
Pass BrUp	2 vs. Colorado (9/24/11)

#### 53 • GARRETT GOEBEL

Most tackles	7 vs. Indiana (11/5/11)
Most solo tackles	4 vs. Indiana (11/5/11)
Most TFL	1.5 at Michigan (11/26/11)
Most Sacks	1 (2x) last vs. California (9/15/12)

# **19 • ORHIAN JOHNSON**

Most tackles	9 vs. Toledo (9/10/11)
Most solo tackles	5 (3x) last vs. UCF (9/8/12)
Interceptions	1 (5x) last vs. UCF (9/8/12)
Pass BrUp	2 vs. UAB (9/22/12)

# 50 • J.T. MOORE

Most tackles	3 (2x) last vs. Toledo (9/10/11)
Most solo tackles	3 vs. Akron (9/3/11)
Most TFL	1 vs. Akron (9/3/11)

#### **1 • BRADLEY ROBY**

Most tackles	9 (2x) last at Michigan State (9/29/12)
Most solo tackles	7 vs. California (9/15/12)
Most TFL	2.0 vs. California (9/15/12)
Most Sacks	1.0 vs. California (9/15/12)
Interceptions	1 (3x) last at Illinois (10/15/11)
Pass BrUp	2 (3x) last at Michigan State (9/29/12)

# 6 • ETIENNE SABINO

Most tackles	11 vs. UAB (9/22/12)
Most solo tackles	7 vs. UAB (9/22/12)
Most TFL	3.0 vs. Toledo (9/10/11)
Most Sacks	1 (4x) last at Michigan State (9/29/12)
Interceptions	1 vs. UCF (9/8/12)

# **10 • RYAN SHAZIER**

Most tackles	.15 vs. Penn State (11/19/11)
Most solo tackles	.10 vs. California (9/15/12)
Most TFL	.2.0 (2x) last vs. California (9/15/12)
Most sacks	.1 (4x) last vs. California (9/15/12)

# 90 • TOMMY SCHUTT

Most tackles	3 vs. Miami, Ohio (9/1/12)	
Most solo tackles	2 vs. Miami, Ohio (9/1/12)	

# 54 • JOHN SIMON

Most tackles	10 vs. Indiana (11/5/11)
Most solo tackles	8 vs. Indiana (11/5/11)
Most TFL	4.0 at Illinois (10/15/11)
Most sacks	2.0 at Illinois (10/15/11)

# 8 • NOAH SPENCE

Most tackles	1 (2x) last vs. UCF (9/8/12)
Most solo tackles	1 (2x) last vs. UCF (9/8/12)
Sacks	1.0 vs. Miami, Ohio (9/1/12)
TFL	1.0 vs. Miami, Ohio (9/1/12)
Pass BrUp	1 vs. UCF (9/8/12)

# 92 • ADOLPHUS WASHINGTON

Most tackles	2 vs. Miami, Ohio (9/1/12)
Most solo tackles	2 vs. Miami, Ohio (9/1/12)
Sacks	1.0 vs. Miami, Ohio (9/1/12)
TFL	1.0 vs. Miami, Ohio (9/1/12)

# **43 • NATHAN WILLIAMS**

Most tackles	9 at Illinois (10/2/10)
Most solo tackles	5 vs. Wisconsin
Most sacks	2.0 at Northwestern (11/8/08)
Most TFL	2.5 vs. Michigan (11/27/10)
Interceptions	1 vs. Miami (9/11/10)

# 24 • DREW BASIL

Most FG	3 vs. Colorado (9/24/11)
Most FGA	3 vs. Colorado (9/24/11)
Longest FG	47 vs. Colorado (9/24/11)
Most Kickoffs	12 vs. Eastern Michigan (9/25/10) tied school record
Touchbacks	3 (2x) last vs. California (9/15/12)

### **17 • BEN BUCHANAN**

Most Punts	10 vs. Michigan State (10/1/11)
Longest Punt	60 at Miami (9/17/11)
Punts inside the 20	3 (5x) last vs. UAB (9/22/12)

# THE LAST TIME ...

IEAIVI	
Scored 45 points in a half	
4 Straight 40+ games	at Indiana (41), 10-22-05, at Minn. (45), 10-29-05
	Illinois (40), 11-5-05 and Northwestern (48), 11-12-05
Rushed for 500+ yards	
Rushed for 400-499 yards	
Rushed for 300-399 yards	
Passed for 300-399 yards	
Passed for 6 TDs	vs. EMU (T. Pryor 4, J. Bauserman 1, J. Hall 1), 9-25-10
Passed for 5 TDs	vs. Indiana (T. Smith 4, Ginn Jr. 1), 10-21-06
Rushed/Passed for 300+ yards	R-342, P-303, vs. Eastern Michigan 9-25-10
Had 700+ yards in total offense	715 (R-394, P-321), Utah, 8-27-86
Had 400+ yards in a half	
	at Penn State, 10-27-00,
	vs. Ohio, 9-18-10
	at Michigan, 11-26-11
÷	vs. UAB, 9-22-12
	vs. UAB, 9-22-12
	at Purdue, 11-12-11
••	
	B. Miller (rush) vs. UAB, 9-22-12
	vs. Wisconsin, 10-29-11
	vs. UAB, 9-22-12
	vs. UAB, 9-22-12
	Bradley Roby (fumble recovery) vs. Miami (OH), 9-1-12
	Bradiey hoby (rumble recovery) vs. ivitami (OH), 9-1-12 Penn State (2 INT), 11-13-10
Descended from defension TD-	Devon Torrence (34 yds), Travis Howard (30 yds) 
	vs. UCF, 9-8-12
	vs. Miami, 9-11-10
0	vs. California, 9-15-12
	Akron (42-0), 9-3-11
	at Purdue, 10-6-07 (17 att./4 yds)
	vs. Northwestern, 9-22-07 (33 att./0 yds)
	vs. Miami (OH), 9-1-12 (20 att./-1 yds)
	vs. Kent St. (51 pts./47 plays), 9-7-02
Scored 4 TDs in a Quarter	vs. Purdue, 10-23-10
Scored on 7 cons. possessions	vs. Eastern Michigan, 9-25-10
Played a 3-Overtime Game	W, 44-38 vs. N.C. State, 9-13-03
Played a 2-Overtime Game	W, 31-24 vs. Miami, 1-3-03
Played a 1-Overtime Game	L, 23-26, at Purdue, 11-12-11
Came back from 10+ points down to win	
Completed 1 pass in a game	at Illinois (1 of 4), 10-15-11
	at Nebraska, 10-8-11 (led 27-6)
-	

# **INDIVIDUAL**

INDIVIDUAL	
Rushed for 300+ yardsEddi	e George (314, 36 att), Illinois, 11-11-95
Rushed for 200-299 ydsChris W	/ells (222/39 att.) at Michigan, 11-17-07
Rushed for 100 yards in a half Braxton Miller (	108 yards, 14 attempts), vs. UCF, 9-8-12
Rushed for 5 TDs	Keith Byars, Illinois, 11-2-84
Rushed for 4 TDs	Eddie George, Iowa, 10-28-95
Running back rushed for 3 TDs	Chris Wells vs. Wisconsin, 11-3-07
Quarterback rushed for 3 TDs	Braxton Miller vs. UCF, 9-9-12
Three players rushed for 100 yards	vs. Indiana, 11-5-11
(Dan Herron 141, 14 att; Braxton Mi	ller 105, 14 att; Carlos Hyde 105, 15 att)
Opponent had two players rush for 100 yards	at Michigan, 11-26-11
Robinson, D. (170 yards, 26 attem)	ots), Toussaint, F. (120 yards, 20 carries)
Opponent rushed for 200 yards Eric McCoo (21	1 yards, 22 att) at Penn State, 10-16-99
Opponent rushed for 300 yards Tim Biakabutuka (	313 yards, 37 att) at Michigan, 11-25-95
100+yards rushing, 200+ passingBraxton Miller (16	1 rush, 207 pass) vs. Miami (OH), 9-1-12

300+vards total offenseBra	axton Miller 315 (179 pass, 136 rush) at Michigan State, 9-29-12
	Ted Ginn (1 Rush, 1 PR, 1 Rec.) vs. MSU, 11-6-04
	Art Schlitcher (458) Florida State, 10-3-81
Passed for 300-399 yards	Troy Smith (316) vs. Michigan, 11-18-06
Passed for 5 TDs	Bobby Hoying, at Pitt, 9-23-95
Passed for 4 TDs	Braxton Miller vs. California, 9-15-12
	Braxton Miller (4 pass, 1 rush) vs. California, 9-15-12
	Art Schlichter (52) Florida State, 10-3-81
Had 40-49 pass attempts	Troy Smith (41) vs. Michigan, 11-18-06
Had 30-39 pass atts.	Braxton Miller (30) vs. California, 9-15-12
Had 30-39 pass completions	Joe Germaine (31) at Indiana, 10-31-98
	Corey Brown (12) at Michigan State, 9-29-12
Had 100-199 yards receiving	Devin Smith (145) vs. California, 9-15-12
Had 200-299 yards receiving	Santonio Holmes (224), vs. Marshall, 9-11-04
Had 4 TD recentions	
	, ,
	Devin Smith, Akron, 9-3-11
	Damon Moore, at Iowa, 10-26-96
Intercepted 2 passes	Travis Howard vs. Miami (OH), 9-1-12
Intercepted pass in 4 consecutive game	s:James Laurinaitis (LB) vs. Texas, UC, PSU, Iowa, 2006
Returned KO for TD	Jordan Hall (85) vs. Michigan 11-27-10
	Chris Fields (69), vs. Toledo, 9-10-11
Ret. punt for ID/consec. gms	
	Ted Ginn (60 yds. at Michigan State, 11-6)
Opponent Returned KO for TD	Andre Debose (99), Florida, 1-2-12
Opponent Returned opening KO for TD	David Gilreath (97), Wisconsin 10-16-10
	ame game Miami FL, 9-11-10
opponent netamed i any to for 10 in 3	(Lamar Miller, 88 KO return; Travis Benjamin 79 punt return
	Travis Benjamin, Miami FL (79 yards), 9-11-10
	Nick Adams, UAB (20 yds), 9-22-12
Ret. 4 punts for TDs/same season by in	dividual
(65 vs. Wisc	
	onsin, 67 vs. Penn State, 60 at Michigan State, 82 vs. Michigan)
Ret. 2 punts for TDs/same game	onsin, 67 vs. Penn State, 60 at Michigan State, 82 vs. Michigan) Michael Jenkins (54), Donte Whitner (0) vs. Iowa, 10-18-03
Ret. 2 punts for TDs/same game	onsin, 67 vs. Penn State, 60 at Michigan State, 82 vs. Michigan) Michael Jenkins (54), Donte Whitner (0) vs. Iowa, 10-18-03 Garcia Lane (63, 71)
Ret. 2 punts for TDs/same game Ret. 2 punts for TDs/same game by ind.	onsin, 67 vs. Penn State, 60 at Michigan State, 82 vs. Michigan) Michael Jenkins (54), Donte Whitner (0) vs. Iowa, 10-18-03 Garcia Lane (63, 71) vs. Purdue, 10-8-83
Ret. 2 punts for TDs/same game Ret. 2 punts for TDs/same game by ind. Returned INT for TD	onsin, 67 vs. Penn State, 60 at Michigan State, 82 vs. Michigan) Michael Jenkins (54), Donte Whitner (0) vs. Iowa, 10-18-03 Garcia Lane (63, 71) vs. Purdue, 10-8-83 Travis Howard (30), vs. Penn State, 11-13-10
Ret. 2 punts for TDs/same game Ret. 2 punts for TDs/same game by ind. Returned INT for TD Opponent returned INT for TD	onsin, 67 vs. Penn State, 60 at Michigan State, 82 vs. Michigan) Michael Jenkins (54), Donte Whitner (0) vs. Iowa, 10-18-03 Garcia Lane (63, 71) vs. Purdue, 10-8-83 Travis Howard (30), vs. Penn State, 11-13-10 Ray Maualuga (48), at USC, 9-13-08
Ret. 2 punts for TDs/same game Ret. 2 punts for TDs/same game by ind. Returned INT for TD Opponent returned INT for TD Returned fumble for TD	onsin, 67 vs. Penn State, 60 at Michigan State, 82 vs. Michigan) Michael Jenkins (54), Donte Whitner (0) vs. Iowa, 10-18-03 Garcia Lane (63, 71) vs. Purdue, 10-8-83 Travis Howard (30), vs. Penn State, 11-13-10 Ray Maualuga (48), at USC, 9-13-08 Bradley Roby (1 yd) vs. Miami (OH), 9-1-12
Ret. 2 punts for TDs/same game Ret. 2 punts for TDs/same game by ind. Returned INT for TD Opponent returned INT for TD Returned fumble for TD	onsin, 67 vs. Penn State, 60 at Michigan State, 82 vs. Michigan) Michael Jenkins (54), Donte Whitner (0) vs. Iowa, 10-18-03 Garcia Lane (63, 71) vs. Purdue, 10-8-83 Travis Howard (30), vs. Penn State, 11-13-10 Ray Maualuga (48), at USC, 9-13-08 Bradley Roby (1 yd) vs. Miami (OH), 9-1-12
Ret. 2 punts for TDs/same game         Ret. 2 punts for TDs/same game by ind.         Returned INT for TD         Opponent returned INT for TD         Returned fumble for TD         Returned 2 fumbles for TD	onsin, 67 vs. Penn State, 60 at Michigan State, 82 vs. Michigan) Michael Jenkins (54), Donte Whitner (0) vs. Iowa, 10-18-03 Garcia Lane (63, 71) vs. Purdue, 10-8-83 Travis Howard (30), vs. Penn State, 11-13-10 Ray Maualuga (48), at USC, 9-13-08 Bradley Roby (1 yd) vs. Miami (OH), 9-1-12 . Thaddeus Gibson (69), Jermale Hines (48) at Mich St, 10-18-08
Ret. 2 punts for TDs/same game         Ret. 2 punts for TDs/same game by ind.         Returned INT for TD         Opponent returned INT for TD         Returned fumble for TD         Returned 2 fumbles for TD         Recovered fumble for TD	onsin, 67 vs. Penn State, 60 at Michigan State, 82 vs. Michigan) Michael Jenkins (54), Donte Whitner (0) vs. Iowa, 10-18-03 Garcia Lane (63, 71) vs. Purdue, 10-8-83 Travis Howard (30), vs. Penn State, 11-13-10 Ray Maualuga (48), at USC, 9-13-08 Bradley Roby (1 yd) vs. Miami (OH), 9-1-12 . Thaddeus Gibson (69), Jermale Hines (48) at Mich St, 10-18-08 Dane Sanzenbacher vs. Arkansas, 1-4-11
Ret. 2 punts for TDs/same game         Ret. 2 punts for TDs/same game by ind.         Returned INT for TD         Opponent returned INT for TD         Returned fumble for TD         Returned 2 fumbles for TD         Recovered fumble for TD         Scored Defensive PAT	onsin, 67 vs. Penn State, 60 at Michigan State, 82 vs. Michigan) Michael Jenkins (54), Donte Whitner (0) vs. Iowa, 10-18-03 Garcia Lane (63, 71) vs. Purdue, 10-8-83 Travis Howard (30), vs. Penn State, 11-13-10 Ray Maualuga (48), at USC, 9-13-08 Bradley Roby (1 yd) vs. Miami (OH), 9-1-12 . Thaddeus Gibson (69), Jermale Hines (48) at Mich St, 10-18-08 Dane Sanzenbacher vs. Arkansas, 1-4-11 Brian Rolle (99 int) vs. Navy, 9-5-09
Ret. 2 punts for TDs/same game         Ret. 2 punts for TDs/same game by ind.         Returned INT for TD         Opponent returned INT for TD         Returned fumble for TD         Returned 2 fumbles for TD         Recovered fumble for TD         Scored Defensive PAT         Allowed Defensive PAT	onsin, 67 vs. Penn State, 60 at Michigan State, 82 vs. Michigan) Michael Jenkins (54), Donte Whitner (0) vs. Iowa, 10-18-03 Garcia Lane (63, 71) vs. Purdue, 10-8-83 Travis Howard (30), vs. Penn State, 11-13-10 Ray Maualuga (48), at USC, 9-13-08 Bradley Roby (1 yd) vs. Miami (0H), 9-1-12 . Thaddeus Gibson (69), Jermale Hines (48) at Mich St, 10-18-08 Dane Sanzenbacher vs. Arkansas, 1-4-11 Brian Rolle (99 int) vs. Navy, 9-5-09 
Ret. 2 punts for TDs/same game         Ret. 2 punts for TDs/same game by ind.         Returned INT for TD         Opponent returned INT for TD         Returned fumble for TD         Returned 2 fumbles for TD         Recovered fumble for TD         Scored Defensive PAT         Allowed Defensive PAT         Blocked a field goal	onsin, 67 vs. Penn State, 60 at Michigan State, 82 vs. Michigan) Michael Jenkins (54), Donte Whitner (0) vs. Iowa, 10-18-03 Garcia Lane (63, 71) vs. Purdue, 10-8-83 Travis Howard (30), vs. Penn State, 11-13-10 
Ret. 2 punts for TDs/same game         Ret. 2 punts for TDs/same game by ind.         Returned INT for TD         Opponent returned INT for TD         Returned fumble for TD         Returned 2 fumbles for TD         Recovered fumble for TD         Scored Defensive PAT         Allowed Defensive PAT         Blocked a field goal         Blocked a PAT	onsin, 67 vs. Penn State, 60 at Michigan State, 82 vs. Michigan) Michael Jenkins (54), Donte Whitner (0) vs. Iowa, 10-18-03 Garcia Lane (63, 71) vs. Purdue, 10-8-83 Travis Howard (30), vs. Penn State, 11-13-10 
Ret. 2 punts for TDs/same game         Ret. 2 punts for TDs/same game by ind.         Returned INT for TD         Opponent returned INT for TD         Returned fumble for TD         Returned 2 fumbles for TD         Recovered fumble for TD         Scored Defensive PAT         Allowed Defensive PAT         Blocked a Fleid goal         Blocked a PAT         Blocked a PAT	onsin, 67 vs. Penn State, 60 at Michigan State, 82 vs. Michigan) Michael Jenkins (54), Donte Whitner (0) vs. Iowa, 10-18-03 Garcia Lane (63, 71) vs. Purdue, 10-8-83 Travis Howard (30), vs. Penn State, 11-13-10 Ray Maualuga (48), at USC, 9-13-08 Bradley Roby (1 yd) vs. Miami (0H), 9-1-12 . Thaddeus Gibson (69), Jermale Hines (48) at Mich St, 10-18-08 
Ret. 2 punts for TDs/same game         Ret. 2 punts for TDs/same game by ind.         Returned INT for TD         Opponent returned INT for TD         Returned fumble for TD         Returned 2 fumbles for TD         Recovered fumble for TD         Scored Defensive PAT         Allowed Defensive PAT         Blocked a Fleid goal         Blocked a PAT         Blocked a PAT	onsin, 67 vs. Penn State, 60 at Michigan State, 82 vs. Michigan) Michael Jenkins (54), Donte Whitner (0) vs. Iowa, 10-18-03 Garcia Lane (63, 71) vs. Purdue, 10-8-83 Travis Howard (30), vs. Penn State, 11-13-10 Ray Maualuga (48), at USC, 9-13-08 Bradley Roby (1 yd) vs. Miami (0H), 9-1-12 . Thaddeus Gibson (69), Jermale Hines (48) at Mich St, 10-18-08 
Ret. 2 punts for TDs/same game Ret. 2 punts for TDs/same game by ind. Returned INT for TD Opponent returned INT for TD Returned fumble for TD Returned 2 fumbles for TD Scored Defensive PAT Allowed Defensive PAT Blocked a field goal Blocked a PAT Blocked 2 FGs in single game Blocked FG ret. for TD	onsin, 67 vs. Penn State, 60 at Michigan State, 82 vs. Michigan) Michael Jenkins (54), Donte Whitner (0) vs. Iowa, 10-18-03 Garcia Lane (63, 71) vs. Purdue, 10-8-83 Travis Howard (30), vs. Penn State, 11-13-10 Ray Maualuga (48), at USC, 9-13-08 Bradley Roby (1 yd) vs. Miami (0H), 9-1-12 . Thaddeus Gibson (69), Jermale Hines (48) at Mich St, 10-18-08 
Ret. 2 punts for TDs/same game         Ret. 2 punts for TDs/same game by ind.         Returned INT for TD	onsin, 67 vs. Penn State, 60 at Michigan State, 82 vs. Michigan) Michael Jenkins (54), Donte Whitner (0) vs. Iowa, 10-18-03 Garcia Lane (63, 71) vs. Purdue, 10-8-83 Travis Howard (30), vs. Penn State, 11-13-10 Ray Maualuga (48), at USC, 9-13-08 Bradley Roby (1 yd) vs. Miami (0H), 9-1-12 . Thaddeus Gibson (69), Jermale Hines (48) at Mich St, 10-18-08 
Ret. 2 punts for TDs/same game Ret. 2 punts for TDs/same game by ind. Returned INT for TD Opponent returned INT for TD Returned 2 fumbles for TD Recovered fumble for TD Scored Defensive PAT Allowed Defensive PAT Blocked a field goal Blocked a PAT Blocked 2 FGs in single game Blocked 2 FG ret. for TD Opponent blocked FG ret. for TD Blocked a punt	onsin, 67 vs. Penn State, 60 at Michigan State, 82 vs. Michigan) Michael Jenkins (54), Donte Whitner (0) vs. Iowa, 10-18-03 Garcia Lane (63, 71) vs. Purdue, 10-8-83 Travis Howard (30), vs. Penn State, 11-13-10 Ray Maualuga (48), at USC, 9-13-08 Bradley Roby (1 yd) vs. Miami (0H), 9-1-12 . Thaddeus Gibson (69), Jermale Hines (48) at Mich St, 10-18-08 
Ret. 2 punts for TDs/same game         Ret. 2 punts for TDs/same game by ind.         Returned INT for TD         Opponent returned INT for TD         Returned fumble for TD         Returned 2 fumbles for TD         Recovered fumble for TD         Scored Defensive PAT         Allowed Defensive PAT         Blocked a Field goal.         Blocked 2 FGs in single game         Blocked FG ret. for TD         Opponent blocked FG ret. for TD         Deponent blocked FG ret. for TD         Returned 2 for D	onsin, 67 vs. Penn State, 60 at Michigan State, 82 vs. Michigan) Michael Jenkins (54), Donte Whitner (0) vs. Iowa, 10-18-03 Garcia Lane (63, 71) vs. Purdue, 10-8-83 Travis Howard (30), vs. Penn State, 11-13-10 Ray Maualuga (48), at USC, 9-13-08 Bradley Roby (1 yd) vs. Miami (0H), 9-1-12 . Thaddeus Gibson (69), Jermale Hines (48) at Mich St, 10-18-08 
Ret. 2 punts for TDs/same game Ret. 2 punts for TDs/same game by ind. Returned INT for TD Opponent returned INT for TD Returned fumble for TD Returned 2 fumbles for TD Recovered fumble for TD Scored Defensive PAT Allowed Defensive PAT Blocked a field goal. Blocked a PAT Blocked FG ret. for TD Opponent blocked FG ret. for TD. Blocked a punt. Returned a blocked punt for TD Recorded 15-tackle game	onsin, 67 vs. Penn State, 60 at Michigan State, 82 vs. Michigan) Michael Jenkins (54), Donte Whitner (0) vs. Iowa, 10-18-03 Garcia Lane (63, 71) vs. Purdue, 10-8-83 Travis Howard (30), vs. Penn State, 11-13-10 Ray Maualuga (48), at USC, 9-13-08 Bradley Roby (1 yd) vs. Miami (0H), 9-1-12 . Thaddeus Gibson (69), Jermale Hines (48) at Mich St, 10-18-08 
Ret. 2 punts for TDs/same game Ret. 2 punts for TDs/same game by ind. Returned INT for TD Opponent returned INT for TD Returned fumble for TD Returned 2 fumbles for TD Recovered fumble for TD Scored Defensive PAT Allowed Defensive PAT Blocked a field goal. Blocked a PAT Blocked FG ret. for TD Opponent blocked FG ret. for TD. Blocked a punt. Returned a blocked punt for TD Recorded 15-tackle game	onsin, 67 vs. Penn State, 60 at Michigan State, 82 vs. Michigan) Michael Jenkins (54), Donte Whitner (0) vs. Iowa, 10-18-03 Garcia Lane (63, 71) vs. Purdue, 10-8-83 Travis Howard (30), vs. Penn State, 11-13-10 Ray Maualuga (48), at USC, 9-13-08 Bradley Roby (1 yd) vs. Miami (0H), 9-1-12 . Thaddeus Gibson (69), Jermale Hines (48) at Mich St, 10-18-08 
Ret. 2 punts for TDs/same game Ret. 2 punts for TDs/same game by ind. Returned INT for TD Opponent returned INT for TD Returned fumble for TD Returned 2 fumbles for TD Recovered fumble for TD Scored Defensive PAT Allowed Defensive PAT Blocked a field goal Blocked a PAT Blocked a PAT Blocked 2 FGs in single game Blocked FG ret. for TD Opponent blocked FG ret. for TD Blocked a punt Returned a blocked punt for TD Recorded 15-tackle game Becorded 20-tackle game	onsin, 67 vs. Penn State, 60 at Michigan State, 82 vs. Michigan) Michael Jenkins (54), Donte Whitner (0) vs. Iowa, 10-18-03 Garcia Lane (63, 71) vs. Purdue, 10-8-83 Travis Howard (30), vs. Penn State, 11-13-10 Ray Maualuga (48), at USC, 9-13-08 Bradley Roby (1 yd) vs. Miami (0H), 9-1-12 .Thaddeus Gibson (69), Jermale Hines (48) at Mich St, 10-18-08 Dane Sanzenbacher vs. Arkansas, 1-4-11 Brian Rolle (99 int) vs. Navy, 9-5-09 
Ret. 2 punts for TDs/same game Ret. 2 punts for TDs/same game by ind. Returned INT for TD Opponent returned INT for TD Returned 2 fumbles for TD Recovered fumble for TD Scored Defensive PAT Allowed Defensive PAT Blocked a field goal Blocked a Far Blocked 2 FGs in single game Blocked FG ret. for TD Opponent blocked FG ret. for TD Blocked a punt Returned a blocked punt for TD Recorded 15-tackle game Recorded 20-tackle game Recorded 4.0 TFL	onsin, 67 vs. Penn State, 60 at Michigan State, 82 vs. Michigan) Michael Jenkins (54), Donte Whitner (0) vs. Iowa, 10-18-03 Garcia Lane (63, 71) vs. Purdue, 10-8-83 
Ret. 2 punts for TDs/same game         Ret. 2 punts for TDs/same game by ind.         Returned INT for TD         Opponent returned INT for TD         Returned fumble for TD         Returned 2 fumbles for TD         Recovered fumble for TD         Scored Defensive PAT         Allowed Defensive PAT         Blocked a field goal         Blocked 2 FGs in single game         Blocked FG ret. for TD         Opponent blocked FG ret. for TD         Blocked a punt         Returned a blocked punt for TD         Recorded 15-tackle game         Recorded 4.0 TFL         Forced 2 fumbles, game	onsin, 67 vs. Penn State, 60 at Michigan State, 82 vs. Michigan) Michael Jenkins (54), Donte Whitner (0) vs. Iowa, 10-18-03 Garcia Lane (63, 71) vs. Purdue, 10-8-83 Travis Howard (30), vs. Penn State, 11-13-10 Ray Maualuga (48), at USC, 9-13-08 Bradley Roby (1 yd) vs. Miami (0H), 9-1-12 .Thaddeus Gibson (69), Jermale Hines (48) at Mich St, 10-18-08 Dane Sanzenbacher vs. Arkansas, 1-4-11 Brian Rolle (99 int) vs. Navy, 9-5-09 
Ret. 2 punts for TDs/same game         Ret. 2 punts for TDs/same game by ind.         Returned INT for TD	onsin, 67 vs. Penn State, 60 at Michigan State, 82 vs. Michigan) Michael Jenkins (54), Donte Whitner (0) vs. Iowa, 10-18-03 Garcia Lane (63, 71) vs. Purdue, 10-8-83 Travis Howard (30), vs. Penn State, 11-13-10 Ray Maualuga (48), at USC, 9-13-08 Bradley Roby (1 yd) vs. Miami (0H), 9-1-12 .Thaddeus Gibson (69), Jermale Hines (48) at Mich St, 10-18-08 Dane Sanzenbacher vs. Arkansas, 1-4-11 Brian Rolle (99 int) vs. Navy, 9-5-09 
Ret. 2 punts for TDs/same game         Ret. 2 punts for TDs/same game by ind         Returned INT for TD         Opponent returned INT for TD         Returned fumble for TD         Returned 2 fumbles for TD         Retorned 2 fumbles for TD         Scored Defensive PAT         Allowed Defensive PAT         Blocked a field goal         Blocked a FG ret. for TD         Opponent blocked FG ret. for TD         Opponent blocked FG ret. for TD         Blocked a punt         Returned a blocked punt for TD         Recorded 15-tackle game         Recorded 4 o TFL         Forced 2 fumbles, game         Scored 2 field goals	onsin, 67 vs. Penn State, 60 at Michigan State, 82 vs. Michigan) Michael Jenkins (54), Donte Whitner (0) vs. Iowa, 10-18-03 Garcia Lane (63, 71) vs. Purdue, 10-8-83 
Ret. 2 punts for TDs/same game         Ret. 2 punts for TDs/same game by ind         Returned INT for TD         Opponent returned INT for TD         Returned fumble for TD         Returned 2 fumbles for TD         Recovered fumble for TD         Scored Defensive PAT         Allowed Defensive PAT         Blocked a field goal         Blocked a FG ret. for TD         Opponent blocked FG ret. for TD         Opponent blocked FG ret. for TD         Blocked a punt         Returned a blocked punt for TD         Recorded 15-tackle game         Recorded 4.0 TFL         Forced 2-boint conversion         Kicked 5+ field goals         Kicked 4 field goals	onsin, 67 vs. Penn State, 60 at Michigan State, 82 vs. Michigan) Michael Jenkins (54), Donte Whitner (0) vs. Iowa, 10-18-03 Garcia Lane (63, 71) vs. Purdue, 10-8-83 
Ret. 2 punts for TDs/same game         Ret. 2 punts for TDs/same game by ind         Returned INT for TD         Opponent returned INT for TD         Returned fumble for TD         Returned 2 fumbles for TD         Recovered fumble for TD         Scored Defensive PAT         Allowed Defensive PAT         Blocked a field goal.         Blocked a FG ret. for TD         Opponent blocked FG ret. for TD         Opponent blocked FG ret. for TD         Blocked a punt.         Returned a blocked punt for TD         Recorded 20-tackle game         Recorded 4.0 TFL         Forced 2 fumbles, game.         Scorde 2-point conversion         Kicked 5+ field goals         Kicked 3 40+ FGs in 1 Gm	onsin, 67 vs. Penn State, 60 at Michigan State, 82 vs. Michigan) Michael Jenkins (54), Donte Whitner (0) vs. Iowa, 10-18-03 Garcia Lane (63, 71) vs. Purdue, 10-8-83 
Ret. 2 punts for TDs/same game         Ret. 2 punts for TDs/same game by ind         Returned INT for TD         Opponent returned INT for TD         Returned fumble for TD         Returned 2 fumbles for TD         Recovered fumble for TD         Scored Defensive PAT         Allowed Defensive PAT         Blocked a field goal.         Blocked a FG ret. for TD         Opponent blocked FG ret. for TD         Opponent blocked FG ret. for TD         Blocked a punt.         Returned a blocked punt for TD         Recorded 20-tackle game         Recorded 4.0 TFL         Forced 2 fumbles, game.         Scorde 2-point conversion         Kicked 5+ field goals         Kicked 3 40+ FGs in 1 Gm	onsin, 67 vs. Penn State, 60 at Michigan State, 82 vs. Michigan) Michael Jenkins (54), Donte Whitner (0) vs. Iowa, 10-18-03 Garcia Lane (63, 71) vs. Purdue, 10-8-83 
Ret. 2 punts for TDs/same game         Ret. 2 punts for TDs/same game by ind         Ret. 2 punts for TDs/same game by ind         Returned INT for TD         Opponent returned INT for TD         Returned fumble for TD         Returned 2 fumbles for TD         Recovered fumble for TD         Scored Defensive PAT         Allowed Defensive PAT         Blocked a field goal.         Blocked a FG ret. for TD         Opponent blocked FG ret. for TD.         Opponent blocked FG ret. for TD         Blocked a punt.         Returned a blocked punt for TD         Recorded 20-tackle game         Recorded 4.0 TFL         Forced 2 fumbles, game.         Scored 2-point conversion         Kicked 5+ field goals         Kicked 54 field goals         Kicked 50+ FG.	onsin, 67 vs. Penn State, 60 at Michigan State, 82 vs. Michigan) Michael Jenkins (54), Donte Whitner (0) vs. Iowa, 10-18-03 Garcia Lane (63, 71) vs. Purdue, 10-8-83 
Ret. 2 punts for TDs/same game         Ret. 2 punts for TDs/same game by ind         Ret. 2 punts for TDs/same game by ind         Returned INT for TD         Opponent returned INT for TD         Returned fumble for TD         Retorned 2 fumbles for TD         Recovered fumble for TD         Scored Defensive PAT         Allowed Defensive PAT         Blocked a field goal.         Blocked a FG ret. for TD         Opponent blocked FG ret. for TD.         Opponent blocked FG ret. for TD         Blocked a punt.         Returned a blocked punt for TD         Recorded 15-tackle game         Recorded 4.0 TFL         Forced 2 fumbles, game.         Scored 2-point conversion         Kicked 54 field goals.         Kicked 3 40+ FGs in 1 Gm         Kicked 50+ FG.	onsin, 67 vs. Penn State, 60 at Michigan State, 82 vs. Michigan) Michael Jenkins (54), Donte Whitner (0) vs. Iowa, 10-18-03 Garcia Lane (63, 71) vs. Purdue, 10-8-83 Travis Howard (30), vs. Penn State, 11-13-10 Ray Maualuga (48), at USC, 9-13-08 Bradley Roby (1 yd) vs. Miami (0H), 9-1-12 . Thaddeus Gibson (69), Jermale Hines (48) at Mich St, 10-18-08 Dane Sanzenbacher vs. Arkansas, 1-4-11 Brian Rolle (99 int) vs. Navy, 9-5-09 
Ret. 2 punts for TDs/same game         Ret. 2 punts for TDs/same game by ind         Ret. 2 punts for TDs/same game by ind         Returned INT for TD         Opponent returned INT for TD         Returned 2 fumbles for TD         Retored fumble for TD         Recovered fumbles for TD         Scored Defensive PAT         Allowed Defensive PAT         Blocked a field goal.         Blocked a FG ret. for TD         Opponent blocked FG ret. for TD.         Opponent blocked FG ret. for TD         Blocked a punt.         Returned a blocked punt for TD         Recorded 15-tackle game         Recorded 4.0 TFL         Forced 2 fumbles, game.         Scored 2-point conversion         Kicked 3 40+ FGs in 1 Gm         Kicked 50+ FG.         Team Kicked 250+ FGs in 1 Gm         Indv. Kicked back-to-back 50 FGs	onsin, 67 vs. Penn State, 60 at Michigan State, 82 vs. Michigan) Michael Jenkins (54), Donte Whitner (0) vs. Iowa, 10-18-03 Garcia Lane (63, 71) vs. Purdue, 10-8-83 
Ret. 2 punts for TDs/same game Ret. 2 punts for TDs/same game by ind Returned INT for TD Opponent returned INT for TD Returned 2 fumbles for TD Returned 2 fumbles for TD Scored Defensive PAT Allowed Defensive PAT Blocked a field goal Blocked a FG ret. for TD Opponent blocked FG ret. for TD Blocked FG ret. for TD Opponent blocked FG ret. for TD Returned a blocked punt for TD Recorded 15-tackle game Recorded 2-backle game Recorded 4.0 TFL Forced 2 fumbles, game Scored 2-point conversion Kicked 54 field goals Kicked 50+ FG Team Kicked 250+ FGs in 1 Gm Indv. Kicked back-to-back 50 FGs Kicked 80+ punt	onsin, 67 vs. Penn State, 60 at Michigan State, 82 vs. Michigan) Michael Jenkins (54), Donte Whitner (0) vs. Iowa, 10-18-03 Garcia Lane (63, 71) vs. Purdue, 10-8-83 Travis Howard (30), vs. Penn State, 11-13-10 Ray Maualuga (48), at USC, 9-13-08 Bradley Roby (1 yd) vs. Miami (0H), 9-1-12 . Thaddeus Gibson (69), Jermale Hines (48) at Mich St, 10-18-08 
Ret. 2 punts for TDs/same game         Ret. 2 punts for TDs/same game by ind.         Returned INT for TD         Opponent returned INT for TD         Returned 2 fumbles for TD         Recovered fumble for TD         Scored Defensive PAT         Allowed Defensive PAT         Blocked a field goal.         Blocked a FG ret. for TD         Opponent blocked FG ret. for TD         Opponent blocked FG ret. for TD         Blocked a punt         Returned a blocked punt for TD         Recorded 15-tackle game         Recorded 4.0 TFL         Forced 2 fumbles, game         Scored 2-point conversion         Kicked 50+ FG in 1 Gm         Kicked 50+ FG         Team Kicked 250+ FGs in 1 Gm         Indv. Kicked box-to-back 50 FGs         Kicked 70-79 punt	onsin, 67 vs. Penn State, 60 at Michigan State, 82 vs. Michigan) Michael Jenkins (54), Donte Whitner (0) vs. Iowa, 10-18-03 Garcia Lane (63, 71) vs. Purdue, 10-8-83 Travis Howard (30), vs. Penn State, 11-13-10 Ray Maualuga (48), at USC, 9-13-08 Bradley Roby (1 yd) vs. Miami (0H), 9-1-12 .Thaddeus Gibson (69), Jermale Hines (48) at Mich St, 10-18-08 
Ret. 2 punts for TDs/same game Ret. 2 punts for TDs/same game by ind. Returned INT for TD Opponent returned INT for TD Returned fumble for TD Returned 2 fumbles for TD Recovered fumble for TD Scored Defensive PAT Allowed Defensive PAT Blocked a Field goal. Blocked a PAT Blocked 2 FGs in single game Blocked FG ret. for TD Opponent blocked FG ret. for TD Blocked a punt. Returned a blocked punt for TD Recorded 15-tackle game Recorded 20-tackle game Recorded 4.0 TFL Forced 2 fumbles, game Scored 2-point conversion Kicked 50+ field goals Kicked 3 40+ FGs in 1 Gm Kicked 50+ FG. Team Kicked 2 50+ FGs in 1 Gm Indv. Kicked back-to-back 50 FGs. Kicked 80+ punt.	onsin, 67 vs. Penn State, 60 at Michigan State, 82 vs. Michigan) Michael Jenkins (54), Donte Whitner (0) vs. Iowa, 10-18-03 Garcia Lane (63, 71) vs. Purdue, 10-8-83 Travis Howard (30), vs. Penn State, 11-13-10 Ray Maualuga (48), at USC, 9-13-08 Bradley Roby (1 yd) vs. Miami (0H), 9-1-12 .Thaddeus Gibson (69), Jermale Hines (48) at Mich St, 10-18-08 
Ret. 2 punts for TDs/same game Ret. 2 punts for TDs/same game by ind. Returned INT for TD Opponent returned INT for TD Returned fumble for TD Returned 2 fumbles for TD Recovered fumble for TD Scored Defensive PAT Allowed Defensive PAT Blocked a Field goal. Blocked a PAT Blocked 2 FGs in single game Blocked FG ret. for TD Opponent blocked FG ret. for TD Blocked a punt. Returned a blocked punt for TD Recorded 15-tackle game Recorded 20-tackle game Recorded 4.0 TFL Forced 2 fumbles, game Scored 2-point conversion Kicked 50+ field goals Kicked 3 40+ FGs in 1 Gm Kicked 50+ FG. Team Kicked 2 50+ FGs in 1 Gm Indv. Kicked back-to-back 50 FGs. Kicked 80+ punt.	onsin, 67 vs. Penn State, 60 at Michigan State, 82 vs. Michigan) Michael Jenkins (54), Donte Whitner (0) vs. Iowa, 10-18-03 Garcia Lane (63, 71) vs. Purdue, 10-8-83 Travis Howard (30), vs. Penn State, 11-13-10 Ray Maualuga (48), at USC, 9-13-08 Bradley Roby (1 yd) vs. Miami (0H), 9-1-12 .Thaddeus Gibson (69), Jermale Hines (48) at Mich St, 10-18-08 
Ret. 2 punts for TDs/same game Ret. 2 punts for TDs/same game by ind. Returned INT for TD Opponent returned INT for TD Returned fumble for TD Returned 2 fumbles for TD Scored Defensive PAT Allowed Defensive PAT Blocked a PAT Blocked a PAT Blocked a Fort. for TD Opponent blocked FG ret. for TD Blocked a punt Returned a blocked punt for TD Recorded 15-tackle game Recorded 20-tackle game Recorded 4.0 TFL Forced 2 fumbles, game Scored 2-point conversion Kicked 54 field goals Kicked 54 FG in 1 Gm Kicked 54 FG. Team Kicked 250+ FGs in 1 Gm Indv. Kicked back-to-back 50 FGs. Kicked 80+ punt Kicked 70-79 punt Kicked 60-69 punt Played Off./Def. in same game.	onsin, 67 vs. Penn State, 60 at Michigan State, 82 vs. Michigan) Michael Jenkins (54), Donte Whitner (0) vs. Iowa, 10-18-03 Garcia Lane (63, 71) vs. Purdue, 10-8-83 Travis Howard (30), vs. Penn State, 11-13-10 Ray Maualuga (48), at USC, 9-13-08 Bradley Roby (1 yd) vs. Miami (0H), 9-1-12 .Thaddeus Gibson (69), Jermale Hines (48) at Mich St, 10-18-08 

# LAST YEAR VS. NEBRASKA No. 14/15 Nebraska Rallies Past Ohio State, 34-27

Ohio State can't hold on to 21-point lead; Hyde rushes for 104 yards and two TDs

LINCOLN, Neb. - Taylor Martinez ran for a touchdown and passed for two others while bringing No. 14 Nebraska back from a 21-point second-half deficit, and the Cornhuskers defeated Ohio State 34-27 in the first Big Ten game at Memorial Stadium.

Rex Burkhead scored the go-ahead touchdown on a 17-yard run with 5:10 left.

Ohio State (3-3, 0-2 Big Ten) built a 27-6 lead behind freshman quarterback Braxton Miller, who sprained his right ankle in the third quarter and did not return.

Miller ran for 91 yards and went 5 of 8 passing for 95 yards before he got hurt.

Huskers linebacker Lavonte David stripped the ball from Miller in the middle of third quarter to start the rally.

Then Martinez ran 18 yards for a touchdown, threw a 36-yard TD pass to Quincy Enunwa and tied it with a 30-yard catch-and-run to Burkhead after Stanley Jean-Baptiste intercepted Bauserman in his first game at cornerback after moving from receiver.

Martinez ran for 102 yards and was 16 of 22 passing for 191 yards for Nebraska (5-1, 1-1). Burkhead ran 26 times for 119 yards.

Carlos Hyde led the Buckeyes with 104 yards rushing -- Ohio State's first 100-yard rusher of the season -- and two touchdowns, including a career-long 63-varder in the second quarter.

The biggest deficit Nebraska had overcome previously was 17 points, most recently against Texas A&M in 2002.

An upset looked to be brewing in the first half, and the Buckeyes' momentum continued to roll when Hyde scored from a yard out to give Ohio State a 27-6 lead early in the third quarter.


David, who made 13 tackles, changed the game with his biggest play of the night. As Miller fought for yards up the middle, he stuck his arms in and pulled the ball away from the guarterback.

Martinez scored two plays later, going untouched up the middle on a zone read to pull the Huskers to 27-13.

The Buckeyes did a good job containing Martinez in the first half, but the sophomore broke loose for 93 yards on the ground after halftime.

Martinez's passing and decision-making had been skewered after the loss at Wisconsin, but he threw a perfect strike to Enunwa to pull the Huskers within a touchdown. Martinez freelanced in the backfield before dumping off to Burkhead, who dodged a tackler and went 30 yards for the tying touchdown with 7:35 left.

C.J. Barnett was called for a facemask on Martinez during the Huskers' winning drive, and Burkhead ran for 22 yards before he broke free for the go-ahead score.



Sophomore running back Carlos Hvde busts loose for a 63yard touchdown run in the second quarter.

#### GAME NOTES

- · Ohio State went 2-of-2 in the red zone against Nebraska and is now 16 of 19 on the season. The only three times Ohio State has failed to score inside the red zone was on a fumble and on two end-ofgame possessions to run out the clock against Akron and Colorado.
- Corev "Philly" Brown hauled in a career-long 27vard reception in the third quarter.
- Braxton Miller rushed 10 times for 91 vards before leaving the game in the third guarter. He also had a career-long 24-yard run in the first quarter.
- Jake Stoneburner hauled in a career-long 32-yard TD reception in the first quarter.
- · Carlos Hyde's 63-yard TD run in the second quarter was a career long and Ohio State's longest play from scrimmage this season. Hyde finished with a career high 104 yards on 13 carries and 2 TDs.
- Carlos Hyde's 104 yards rushing represented Ohio State's first 100-yard rusher this season.
- · Michael Bennett recorded his second sack of the season in the second quarter.
- Orhian Johnson recorded his first INT of the season and the second of his career late in the second quarter, setting up a 35-yard field goal by Drew Basil going into halftime.
- C.J. Barnett recorded a career-high 10 tackles.
- Drew Basil finished 2-for-2 on FGs and has now made seven in a row on the season.

# STAT INFO

<b>OHIO STATE NO. 14/15 NEE</b> Oct. 8, 2011 - N ABC	27 34						
SCORING	1	2	3	4	E		
Ohio State	10	10	7	0	27		
Nebraska	3	3	14	14	34		

# SCORING SUMMARY:

FIRST (	QUART	ER
07:16	OSU	Basil 41 yd field goal
05:15	NEB	Maher 50 yd field goal
01:51	OSU	Stoneburner 32 yd pass from Miller
		(Basil kick)

# **SECOND QUARTER**

12:46	OSU	Hyde 63 yd run (Basil kick)	

- NEB Maher 34 yd field goal 02:44
- 00:00 OSU Basil 35 yd field goal

#### **THIRD QUARTER**

10:53	OSU	Hyde 1 yd run (Basil kick)
07:23	NEB	Martinez 18 yd run (Maher kick)
01:44	NEB	Enunwa 36 yd pass from Martine
		(Maher kick)

# **FOURTH QUARTER**

07:35	NEB	Burkhead 30 yd pass from Martinez
		(Maher kick)
05.10	NFB	Burkhead 17 vd run (Maher kick)

05:10 NEB	Burkhead	17	yd run	(Maher	kick)	
-----------	----------	----	--------	--------	-------	--

TEAM STATISTICS	OSU	NEB
FIRST DOWNS	16	25
RUSHES-YARDS (NET)	41-243	51-232
PASSING YDS (NET)	108	191
Passes Att-Comp-Int	18-6-1	22-16-1
TOTAL OFFENSE PLAYS-YARDS	59-351	73-423
Fumble Returns-Yards	0-0	0-0
Punt Returns-Yards	0-0	2-6
Kickoff Returns-Yards	5-116	5-111
Interception Returns-Yards	1-7	1-0
Punts (Number-Avg)	6-43.3	4-44.2
Fumbles-Lost	2-1	2-0
Penalties-Yards	9-75	6-50
Possession Time	29:17	30:43
Third-Down Conversions	5 of 13	7 of 15
Fourth-Down Conversions	0 of 0	0 of 1
Red-Zone Scores-Chances	2-2	3-4
Sacks By: Number-Yards	2-8	1-1

#### **INDIVIDUAL STATISTICS**

RUSHING: Ohio State-Hyde, Carlos 13-104; Miller, Braxton 10-91; Hall, Jordan 17-49; Bauserman, Joe 1-minus 1. Nebraska-Burkhead, Rex 26-119; Martinez, T. 17-102; Abdullah, Ameer 2-16; Green, Aaron 1-7; Marlowe, Tim 1-2; Turner, Jamal 1-minus 7; TEAM 3-minus 7.

PASSING: Ohio State-Bauserman, Joe 1-10-1-13; Miller, Braxton 5-8-0-95. Nebraska-Martinez, T. 16-22-1-191.

RECEIVING: Ohio State-Brown, Corey 3-61; Stoneburner, Jake 1-32; Boren, Zach 1-11; Smith, Devin 1-4. Nebraska-Burkhead, Rex 5-59; Bell, Kenny 3-33; Reed, Kyler 3-28; Kinnie, Brandon 2-14; Enunwa, Quincy 1-36; Cooper, Khiry 1-17; Cotton, Ben 1-4.

INTERCEPTIONS: Ohio State-Johnson, Orhian 1-7. Nebraska-Jean-Baptiste 1-0.

FUMBLES: Ohio State-Miller, Braxton 2-1. Nebraska-Abdullah, Ameer 1-0; Turner, Jamal 1-0.

# **GAME 1: MIAMI** Ohio State cruises past Miami in Urban Meyer's debut, 56-10

Braxton Miller rushes for and Ohio State QB-record 161 yards; throws for 207

COLUMBUS, Ohio (AP) – Braxton Miller made Urban Meyer's debut even more memorable.

Miller rushed for 161 yards, a record for an Ohio State quarterback, and threw for two scores to lead the 18thranked Buckeyes to a 56-10 victory over Miami (Ohio).

The slow-starting Miller, who stutter-stepped for a 65-yard score just 17 seconds into the second half, was 14-of-24 passing for 207 yards. He connected with Devin Smith for one highlight-reel score and also hit Corey Brown on a 5-yard TD pass.

After Miller's long run made it 28-3, Bradley Roby recovered a high Miami punt snap in the end zone and the rout was on.

Travis Howard had two interceptions and Carlos Hyde scored on 4- and 8-yard runs for Ohio State.

Miller and Hyde, who had 82 yards on 17 carries, helped the Buckeyes roll up 294 yards on the ground and 244 through the air.

Much like during the early spring the Buckeyes struggled at the outset. With Miller completing just one of his first seven passes, Ohio State was outgained 172-48 in the opening quarter before a stunned crowd of 105,039 at Ohio Stadium which came expecting to see a refurbished and cutting-edge offense. The first four possessions ended with punts.

Meanwhile, the RedHawks bumbled despite taking a 3-0 lead after the first 15 minutes.

Zac Dysert, who completed 31 of 53 passes for 303 yards and one touchdown with the two interceptions, was victimized by dropped catches again and again. Three times it appeared the RedHawks had a first down after a catch when the ball abruptly came loose.

Taking over at their own 17 after a punt, the Buckeyes needed just four plays to cover the distance and take the lead for good. Miller used a play-action fake to freeze the defense before hitting Brown for a 38-yard gain to the Miami 23. Miller then threw high and hard into the right corner of the end zone where Smith leaped, snagged the ball with his right hand and, while twisting, tucked it in as he crashed to the ground.

Once they figured out how to score, the Buckeyes kept it up.

Miller rolled right and flipped a short pass to Brown for a TD before Hyde burst in off right tackle for a 21-3 lead.

A 44-yard throw from Miller to Evan Spencer with 3 seconds left in the half gave Ohio State the ball at the 1, but Hyde was stopped by Miami's Justin Bowers short of the goal line.

Miller scored just 17 seconds into the second half, juking and then speeding past the Redhawks' D.J. Brown down the left sideline for the lengthy score. Moments later, a high snap tipped off the fingertips of Miami punter Zac Murphy, with Roby winning a scrum in the end zone for the touchdown and a 35-3 lead.

Miami's Nick Harwell, fourth in the nation a year ago in yards receiving per game, had a couple of the drops



Head coach **Urban Meyer** and the Buckeyes posted a 56-10 win over Miami (OH) in Meyer's debut as OSU head coach.

but still finished with 120 yards on eight receptions. Harwell caught a 44-yarder from Dysert for the RedHawks' touchdown early in the third quarter.

The RedHawks had taken advantage of Ohio State's early offensive misplays to take the lead on freshman Kaleb Patterson's 22-yard field goal - not long after he had missed a chip shot from almost the same distance.

Miller's rushing total eclipsed the previous record of 146 yards set by Cornelius Greene against Wisconsin in 1974.

Brown finished with seven catches. The Buckeyes' leading receivers a year ago had 14 receptions in 13 games.

# **STAT INFO**

<b>MIAMI (OH)</b> <b>NO. 18 OHIO STATE</b> Sept. 1, 2012 - Ohio Stadium (105,039)	10 56

<b>SCORING</b>			- 3	4		
Miami (OH)	3	0	7	0	10	
Ohio State	0	21	14	21	56	

# **SCORING SUMMARY:**

FIRST OUARTER 05:06 MU Palmore-Lett 22 yd field goal

## **SECOND QUARTER**

13:49	OSU Smith, D. 23 yd pass from Miller
	(Basil kick)
11:03	OSU Brown, C 5 yd pass from Miller
	(Basil kick)
05:17	OSU Hyde 4 yd run (Basil kick)

#### THIRD QUARTER

- 14:43 OSU Miller 65 yd run (Basil kick)
- 12:41 OSU Roby 1 yd fumble recovery (Basil kick)
- 10:24 MU Harwell 44 yd pass from Dysert (Palmore-Lett kick)

# FOURTH QUARTER

- 14:04 OSU Hyde 8 yd run (Basil kick)
- 09:33 OSU Boren 2 yd run (Basil kick)
- 00:44 OSU Dunn, Bri'onte 4 yd run (Basil kick)

TEAM STATISTICS FIRST DOWNS	<b>MIAMI</b> 12	<b>0SU</b> 27
RUSHES-YARDS (NET)	201	53-294
PASSING YDS (NET)	313	244
Passes Att-Comp-Int	54-32-2	33-19-0
TOTAL OFFENSE PLAYS-YARDS	74-312	86-538
Fumble Returns-Yards	0-0	1-1
Punt Returns-Yards	0-0	3-8
Kickoff Returns-Yards	5-92	2-45
Interception Returns-Yards	0-0	2-17
Punts (Number-Avg)	9-37.1	7-42.1
Fumbles-Lost	1-1	2-0
Penalties-Yards	6-33	3-20
Possession Time	28:34	31:26
Third-Down Conversions	5 of 19	9 of 17
Fourth-Down Conversions	0 of 2	1 of 1
Red-Zone Scores-Chances	1-2	5-7
Sacks By: Number-Yards	3-22	2-28

#### **INDIVIDUAL STATISTICS**

RUSHING: Miami-Semms 5-13; Green 3-10; Kennedy 4-7; Scott 1-4; Treadwell 2-4; Boucher 2-minus 8; Dysert 2-minus 14. Ohio State-Miller, Braxton 17-161; Hyde, Carlos 17-82; Dunn, Bri'onte 7-31; Smith, Rod 3-16; Guiton, Kenny 5-14; Boren, Zach 2-10; Smith, Devin 1-2

PASSING: Miami-Dysert 31-53-2-303; Boucher 1-1-0-10. Ohio State-Miller, Braxton 14-24-0-207; Guiton, Kenny 5-9-0-37.

RECEIVING: Miami-Harwell 8-120; Cruse 8-48; Scott 5-87; Kennedy 4-19; Frazier 2-15; Green 2-7; Semmes 1-10; Givens 1-4; Marck 1-3. Ohio State-Brown 7-87; Spencer 3-54; Smith 2-31; Stoneburner 2-28; Boren 2-18; Vannett 2-13; Reed 1-13.

# **GAME 2: UCF** Miller leads No. 14 Ohio State past stingy UCF squad, 31-16

QB rushes for 141 yards and 3 TDs, throws for 155 on 18 of 24 passing

COLUMBUS, Ohio -- No. 14 Ohio State downed UCF 31-16 in front of a crowd of 104,745 Sept. 8 at Ohio Stadium. The game marked the first meeting between the two teams.

Sophomore quarterback Braxton Miller became the first Ohio State quarterback in 34 years to rush for three touchdowns in a game and finished with 141 yards rushing. He ran for over 100 yards in the first half for the second consecutive week.

"I like to give credit to a very good team we faced in Central Florida," head coach Urban Meyer said. "We knew going in they would try to run downhill on us. I think this is the second week in a row we held a team under 100 yards rushing. However, pass defense, we have a long way to go. Getting pressure on the quarterback.

"Offensively, we're down to our third tailback, and it looked like it. We have to get better. The guys carrying the ball are talented, just terrible mistakes. Penalties and turnovers are not in the first game, very minimal penalties and zero turnovers."

Miller, who last weekend broke the single-game record for rushing yards by a Buckeye quarterback, went over 1,000 yards for his collegiate career on a run in the third quarter. He also opened up the game completing his first seven pass attempts and his 18 completions tied a career best set last season against Florida.

Miller rushed for 42 yards on the Buckeyes opening drive, including a 37-yard scamper up the middle for a touchdown. The point after by junior kicker Drew Basil put Ohio State up early, 7-0. A 28-yard field goal from UCF sophomore kicker Shawn Moffitt cut the score to 7-3 at the end of the first quarter.

Basil hit on his first field goal attempt of the season, a 24-yard try, to put the Buckeyes back up by seven with 9:58 remaining in the first half.

The Knights pulled even with the Buckeyes with 6:54 left in the half as sophomore tight end Justin Tukes hauled in a one-yard pass from redshirt-sophomore quarterback Blake Bortles. Central Florida sophomore running back Storm Johnson broke off a 48-yard run to put Central Florida into scoring position. Johnson finished the day with 75 yards rushing.

Miller ran in from six yards out with 15 seconds remaining in the second quarter to give the Buckeyes a 17-10 halftime lead. Senior cornerback Travis Howard intercepted his third pass of the season to set up the scoring drive.

Ohio State opened up the second half with a 12-play, 76-yard drive, capped off by a 12-yard touchdown pass from Miller to senior Jake Stoneburner. The touchdown was the 10th of Stoneburner's career. The success on the ground continued for Miller as he put Ohio State up 31-10 on an eight-yard run with 8:08 remaining in quarter number three.



Sophomore **Braxton Miller** became the first OSU QB since Art Schlicter in 1978 to rush for 3 TDs.

UCF scored on a two-yard pass from Bortles to senior fullback Billy Giovanetti with 46 seconds remaining in the third quarter, but Ohio State freshman Adolphus Washington blocked the Knight's point after try to keep the score at 31-16.

The Buckeyes finished with 411 yards of total offense, 256 of that coming on the ground. Junior wide-out Corey "Philly" Brown had 48 yards receiving on six catches and another 33 yards on two carries. Sophomore receiver Devin Smith also had six receptions for 57 yards.

Each team had three turnovers in the game. Ohio State also got interceptions from seniors Orhian Johnson and Etienne Sabino. For Johnson it was the fifth of his career and Sabino's marked his first.

Student-athletes from the other 35 Ohio State varsity sports were recognized on the field during halftime.

# **STAT INFO**

<b>UCF NO. 14 OHIO STATE</b> Sept. 1, 2012 - Ohio Stadium (104,745)						16 31	
SCORING	1	2	3	4	F		
	0	7	C	0	10		

UCF	3	7	6	0	16
Ohio State	7	10	14	0	31

# SCORING SUMMARY:

FIRST OUARTER 09:35 OSU Miller 37 yd run (Basil kick) 00:12 UCF Moffitt 28 yd field goal

#### SECOND QUARTER

les
)

#### **THIRD QUARTER**

10:25	OSU	Stoneburner 12 yd pass from Miller
		(Basil kick)
08:08	OSU	Miller 8 yd run (Basil kick)
01:37	UCF	Giovanetti 2 yd pass from Bortles
		(Moffitt kick blocked)

TEAM STATISTICS	UCF	OSU
FIRST DOWNS	16	25
RUSHES-YARDS (NET)	23-103	51-256
PASSING YDS (NET)	249	155
Passes Att-Comp-Int	41-25-3	24-18-1
TOTAL OFFENSE PLAYS-YARDS	64-352	75-411
Fumble Returns-Yards	0-0	0-0
Punt Returns-Yards	1-7	0-0
Kickoff Returns-Yards	5-82	2-50
Interception Returns-Yards	1-3	3-14
Punts (Number-Avg)	2-39.0	2-36.5
Fumbles-Lost	0-0	2-2
Penalties-Yards	6-45	10-79
Possession Time	26:44	33:16
Third-Down Conversions	7 of 15	6 of 12
Fourth-Down Conversions	1 of 3	1 of 2
Red-Zone Scores-Chances	3-5	4-4
Sacks By: Number-Yards	1-6	1-10

### **INDIVIDUAL STATISTICS**

RUSHING: UCF-Johnson, Storm 12-75; Harvey, Brynn 7-36; Calabrese, Rob 1-2; McDuffie, Q. 1-1; Bortles, Blake 1-minus 10. Ohio State-Miller, Braxton 27-141; Brown, Philly 2-33; Dunn, Bri'onte 5-29; Hyde, Carlos 7-27; Boren, Zach 7-16; Smith, Rod 3-10.

PASSING: UCF-Bortles, Blake 25-41-3-249. Ohio State-Miller, Braxton 18-24-1-155.

RECEIVING: UCF-Worton, J.J. 7-96; HALL, Rannell 5-40; McDuffie, Q. 3-44; Johnson, Storm 3-22; Godfrey, Jeff 2-17; Floyd, D. 2-16; Reese, Josh 1-11; Giovanetti, B. 1-2; Tukes, Justin 1-1. Ohio State-Smith, Devin 6-57; Brown, Philly 6-48; Stoneburner, J 2-20; Boren, Zach 1-13; Heuerman, Jeff 1-9; Spencer, Evan 1-6; Hyde, Carlos 1-2.

INTERCEPTIONS: UCF-Bouye, A.J. 1-3. Ohio State-Howard, Travis 1-9; Johnson, Orhian 1-3; Sabino, Etienne 1-2.

# GAME 3: CALIFORNIA No. 12 Ohio State Holds Off Cal, 35-28

Braxton Miller accounts for 324 yards of total offense and 5 touchdowns

COLUMBUS, Ohio - No. 12 ranked Ohio State got all it could handle from California, hanging on for a 35-28 non-conference victory in front of 105,232 fans at Ohio Stadium.

California had 512 yards of offense compared to 412 for Ohio State, outgaining the Buckeyes both on the ground and through the air, but three missed field goals and some big plays by sophomore quarterback Braxton Miller and his receiving group doomed the Golden Bears in the end.

Miller accounted for all five scores on the day for Ohio State, including a personal-best four passing touchdowns. The game featured numerous big plays from both teams, with each squad having two touchdowns over 50 yards. Not one of the nine scoring drives took more than four minutes off the clock.

Following a turnover on downs forced by the Ohio State defense, Miller broke off a 55-yard touchdown run to put the Buckeyes out front with 5:11 to play in the first quarter. A failed point after attempt kept the score at 6-0.

California did not take long to respond as it marched 75 yards in just 2:38 on its next possession to jump ahead 7-6. Chris Harper hauled in a screen pass from quarterback Zach Maynard and took it 19 yards for the score.

Sophomore wide receiver Devin Smith beat his defender to bring in a 25-yard strike from Miller to put the Buckeyes back in the lead. Drew Basil's point after made the score 13-7 with 1:11 to play in the first quarter. Miller hit senior Jake Stoneburner on a 40-yard pass down the middle of the field to set up the score on the next play.

The next drive by Ohio State put the Buckeyes up 20-7. This time they were set up by a 35-yard Smith reception and finished off by a Stoneburner touchdown, a 1-yard connection from Miller.

Brendan Bigelow dashed 81 yards for California to cut the Buckeye lead to six with 9:34 to play in the third quarter. The run was the third longest by an OSU opponent and the longest against the Buckeyes in Ohio Stadium history.

Maynard punched in a 1-yard touchdown run to put the Golden Bears out front 21-20 with 12:26 remaining in quarter number four.

Ohio State answered with an 11-play, 75-yard scoring drive, capped off by a 3-yard pass from Miller to Stoneburner. The second touchdown of the game for Stoneburner was the 12th of his career. Miller rushed in for a successful two-point conversion attempt and the Buckeyes held a 28-21 advantage.

Cal answered quickly with a 59-yard touchdown run from Bigelow to even things up with 8:10 to play in regulation.

Following the third missed field goal of the afternoon for California, Miller hooked up on a 72 yard score with Smith to put the Buckeyes back on top for good, 35-28,



Junior **Christian Bryant** iced the win for the Buckeyes with his first career interception in the final minutes.

with 3:26 left on the clock. For Smith it was his second touchdown of the game and seventh of his career.

Junior Christian Bryant sealed the win for the Buckeyes with his first career interception.

Miller finished with 249 yards through the air and 75 rushing on 12 carries. Leading the way on the ground for the Buckeyes was senior Jordan Hall who had 87 yards on 17 rush attempts. Devin Smith ended up with five receptions for 145 yards.

Sophomore linebacker Ryan Shazier led the way defensively for Ohio State. Shazier had 13 tackles (with one sack), including 10 solos, on the day. The Buckeyes had six sacks total vs. the Golden Bears. Juniors C.J. Barnett and Johnathan Hankins each had 10 tackles for the Buckeyes.

# **STAT INFO**

<b>CALIFORNIA</b> <b>NO. 12 OHIO</b> Sept. 15, 2013	STAT	_	dium	(105,2		28 35
SCORING	1	2	3	4	F	
California	7	0	7	14	28	
Ohio State	13	7	0	15	35	

#### SCORING SUMMARY: FIRST QUARTER

05:11	OSU	Miller 55 yd run (Basil kick failed)
02:38	CAL	Harper 19 yd pass from Maynard
		(D'Amato kick)

01:27 OSU Smith 25 yd pass from Miller (Basil kick)

#### **SECOND QUARTER**

13:30 OSU Stoneburner 1 yd pass from Miller (Basil kick)

#### **THIRD QUARTER**

09:34 CAL Bigelow 81 yd run (D'Amato kick)

#### **FOURTH QUARTER**

- 12:26 CAL Maynard 1 yd run (D'Amato kick)
- 08:31 OSU Stoneburner 3 yd pass from Miller (Miller rush)
- 08:10 CAL Bigelow 59 yd run (D'Amato kick)

03:26 OSU Smith 72 yd pass from Miller (Basil kick)

TEAM STATISTICS	CAL	OSU
FIRST DOWNS	22	14
RUSHES-YARDS (NET)	41-224	33-163
PASSING YDS (NET)	288	249
Passes Att-Comp-Int	38-27-1	30-16-1
TOTAL OFFENSE PLAYS-YARDS	79-512	63-412
Fumble Returns-Yards	0-0	0-0
Punt Returns-Yards	19	1-2
Kickoff Returns-Yards	3-74	2-42
Interception Returns-Yards	1-0	1-38
Punts (Number-Avg)	5-43.2	8-40.9
Fumbles-Lost	1-0	1-0
Penalties-Yards	4-40	11-101
Possession Time	35:10	24:50
Third-Down Conversions	6 of 15	5 of 15
Fourth-Down Conversions	0 of 2	0 of 0
Red-Zone Scores-Chances	2-3	2-2
Sacks By: Number-Yards	0-0	6-50

#### **INDIVIDUAL STATISTICS**

RUSHING: California-Bigelow, Brenda 4-160; Sofele, Isi 21-86; Anderson, C.J. 4-13; Stevens, Eric 2-11; Maynard, Zach 10-minus 46. Ohio State-Hall, Jordan 17-87; Miller, Braxton 12-75; Brown, Philly 1-5; TEAM 3-minus 4.

PASSING: California-Maynard, Zach 26-37-1-280; Allen, Keenan 1-1-0-8. Ohio State-Miller, Braxton 16-30-1-249.

RECEIVING: California-Allen, Keenan 9-80; Anderson, C.J. 4-65; Harper, Chris 3-32; Treggs, Bryce 3-28; Powe, Darius 2-44; Stevens, Eric 2-13; Wark, Jacob 2-12; Maynard, Zach 1-8; Sofele, Isi 1-6. Ohio State-Smith, Devin 5-145; Stoneburner, J 3-44; Brown, Philly 3-31; Vannett, Nick 2-6; Spencer, Evan 1-10; Heuerman, Jeff 1-9; Boren, Zach 1-4.

# **GAME 4: UAB** Miller, Hall lead Buckeyes past UAB, 29-15

Senior RB rushes for a career-best 105 yards in the win

COLUMBUS, Ohio - Braxton Miller ran for two touchdowns and No. 16 Ohio State overcame a slow start to hold off UAB, 29-15, Sept. 22 in the Buckeyes' final tuneup before Big Ten play.

UAB (0-3) more than held its own against the Buckeyes (4-0), who committed drive-killing penalties, had a punt blocked for a touchdown and had trouble scoring at times.

The Blazers scored on special teams and started the second half by recovering an onside kick, but were undone by four chop-block penalties and a giveaway that led to a score.

Miller completed passes for 12, 14 and 18 yards and ran for 26 yards to set up his own clinching 1-yard TD run with 5:03 left.

Miller completed 12 of 20 passes for 143 yards and rushed for 64 yards on 11 carries. Jordan Hall, meanwhile, was another bright spot for Ohio State, gaining a career-high 105 yards on 17 carries.

Ohio State was a 37-point favorite against UAB, which had lost at home to in-state rival Troy 39-29 in its opener and then been pounded 49-6 by No. 8 South Carolina a week ago.

UAB outgained the Buckeyes, 403-347 and had more first downs, 22-20.

Austin Brown completed 21 of 35 passes for 196 yards with one interception, while Jonathan Perry hit on 7 of 11 passes for 63 yards before leaving after the opening guarter for UAB. Darrin Reaves rushed for 72 yards on

16 carries. The Blazers, down by nine points at the half, showed some moxie against a ranked opponent by kicking onside and recovering.

They then dominated the statistics in a scoreless third quarter, running 25 plays to Ohio State's 12. The Buckeyes had an interception nullified by a defensive offside penalty.

Ty Long booted his third field goal of the afternoon for UAB to cut the gap to 21-15 early in the fourth quarter.


Ohio State's offense sputtered at times. The Buckeyes lost a yard on three plays and punted, UAB driving to the Ohio State 28 before Long finally misfired on a 47-yard attempt.

After foundering for the entire half, the Buckeyes finally got untracked to put the lead out of reach, embarking on a 71-yard drive that ended with Miller picking his spot and bulling in off left tackle on a 1-yard carry. Miller then raced around left end for the two-point conversion and a 29-15 lead.

Doran Grant's interception ended the next UAB possession and the Blazers' hopes.

UAB quickly grabbed a 9-0 lead, quieting a crowd of 105,019.

Meyer, who has taken over coaching Ohio State's special teams, was particularly miffed after the Blazers broke through easily and snuffed a punt before it got to the toe of Ben Buchanan. Linebacker Jesse Parrish



Senior **Jordan Hall** rushed 17 times for a career-high 105 yards in the win over UAB.

was credited with the block, with receiver Nick Adams scooping up the loose ball and running 20 yards for the touchdown.

The Buckeyes were able to punt after each of their next two possessions - a mark of how well UAB's defense was playing and how sporadic the offense looked with several dropped passes and missed assignments.

After Long's 47-yard field goal pushed the lead to nine points, the Buckeyes woke up and went 75 yards to score on a 1-yard plunge by Rod Smith, his second career touchdown. But the Blazers came right back to make it 12-7 with just 3:44 left in the half when Long converted a 54-yard field goal - the longest in UAB history and the third longest by an Ohio State opponent at Ohio Stadium.

From there, however, everything unraveled for the Blazers.

It took just 2:42 for the Buckeyes to grab a 21-12 lead.

Miller completed four straight passes and then covered the last 12 yards himself - pirouetting to leave linebacker Greg Irvin grasping at air at the 7 - to give Ohio State its first lead of the day.

Two snaps later, Brown tossed a quick pass in the right flat to tight end Kennard Backman, who was upended by Christian Bryant and Grant - Backman leaving the ball on the ground where Grant fell on it.

It took just three plays for the Buckeyes to cover the 32 yards, with Zach Boren going the last 2 for the score.

# **STAT INFO**

UAB NO. 18 OHIO S Sept. 22, 2012		-	dium (	105,0		15 29	
SCORING	1	2	3	4	F		
	~	~	~	~			

UAB	6	6	0	3	15
Ohio State	0	21	0	8	29

## SCORING SUMMARY: FIRST QUARTER

09:21 UAB Adams 20 yd blocked punt return (Long kick blockd)

#### **SECOND QUARTER**

10:27 UAB Long 47 yd field goal
06:31 OSU Smith 1 yd run (Basil kick)
03:44 UAB Long 54 yd field goal
01:50 OSU Miller 12 yd run (Basil kick)
01:02 OSU Boren 2 yd run (Basil kick)

## **FOURTH QUARTER**

13:44 UAB Long 34 yd field goal05:03 OSU Miller 1 yd run (Miller rush)

TEAM STATISTICS FIRST DOWNS	UAB	<b>0SU</b>
RUSHES-YARDS (NET)	22 34-144	20 37-204
PASSING YDS (NET)	259	143
Passes Att-Comp-Int	46-28-1	20-12-0
TOTAL OFFENSE PLAYS-YARDS	80-403	57-347
Fumble Returns-Yards	0-0	0-0
Punt Returns-Yards	3-42	0-0
Kickoff Returns-Yards	3-67	1-10
Interception Returns-Yards	0-0	1-0
Punts (Number-Avg)	3-31.0	7-36.4
Fumbles-Lost	2-1	0-0
Penalties-Yards	9-99	7-60
Possession Time	33:55	26:05
Third-Down Conversions	7 of 17	3 of 10
Fourth-Down Conversions	0 of 1	0 of 0
Red-Zone Scores-Chances	1-1	4-4
Sacks By: Number-Yards	2-13	1-8

# **INDIVIDUAL STATISTICS**

RUSHING: UAB-REAVES, Darrin 16-72; PERRY, Jonathan 5-26; COLES, Bashr 3-21; FRANKLIN, Greg 3-21; JACKSON, Dontav 2-10; BROWN, Austin 5-minus 6. Ohio State-Hall, Jordan 17-105; Miller, Braxton 11-64; Smith, Rod 6-24; Boren, Zach 2-7; Brown, Philly 1-4.

PASSING: UAB-BROWN, Austin 21-35-1-196; PERRY, Jonathan 7-11-0-63. Ohio State-Miller, Braxton 12-20-0-143.

RECEIVING: UAB-REAVES, Darrin 7-42; WILLIAMS, Jacki 5-55; ADAMS, Nick 5-45; HEARN, Patrick 4-40; NELSON, Jamarcu 2-17; DAVIS, Jay 2-14; COLES, Bashr 1-32; BACKMAN, Kennar 1-7; ACCURSIO, Sam 1-7. Ohio State-Brown, Philly 4-67; Smith, Devin 4-39; Hall, Jordan 2-21; Heuerman, Jeff 1-10; Thomas, Michael 1-6.

INTERCEPTIONS: UAB-None. Ohio State-Grant, Doran 1-0.

# **GAME 5: AT #20/18 MICHIGAN STATE** No. 14 Buckeyes move to 5-0 with 17-16 win

Urban Meyer collects his first Big Ten and road victory at Ohio State

EAST LANSING, Mich. (AP) -- Urban Meyer's first Big Ten game as Ohio State coach turned out to be a classic welcome to the conference.

His quarterback got shaken up twice, but Braxton Miller kept coming back on the field, and in the end the Buckeyes played just well enough defensively to come away with a bruising victory.

"This was a war. This was two sledgehammers going at each other," Meyer said. "I know the Big Ten has taken some heat. That was a great game. Great atmosphere, a bunch of great players on the field that are going to be playing at the next level, and that was good for college football and good for the Big Ten."

Miller threw for 179 yards and ran for 136, and No. 14 Ohio State held off No. 20 Michigan State 17-16 on Saturday. Miller put Ohio State ahead 17-13 with a 63-yard touchdown pass to Devin Smith in the third quarter, and the Buckeyes' maligned defense held Le'Veon Bell and the Michigan State running game in check.

Meyer becomes the third coach to start 5-0 in his first season at Ohio State. Carol Widdoes and Earle Bruce also did it in 1944 and 1979, respectively.

Michigan State (3-2, 0-1) has lost four home games in a row against Ohio State.

The Buckeyes (5-0, 1-0) aren't eligible to win the Big Ten title because of sanctions, but they handed the Spartans an early loss.

Michigan State took a 13-10 advantage in the third on a terrific individual effort by Keith Mumphery. With the ball on the Ohio State 29 after a personal foul call on the Buckeyes, Mumphery took Andrew Maxwell's short pass and eluded four tacklers before dragging a couple more Buckeyes into the end zone.


The lead didn't last long. Miller managed to pick up a first down, just barely, with a run on third-and-1, then lofted a deep pass on the next play to Smith, who beat Johnny Adams along the right sideline to put Ohio State ahead to stay.

Miller turned the ball over three times in Michigan State territory, including a fumble early in the fourth -- but the Buckeyes actually caught a break on that play. The ball bounced right to Kurtis Drummond of the Spartans, who began running down the right sideline before the play was blown dead and Miller was ruled down.

The call was reversed after a review, giving Michigan State the ball at its own 32 -- but the Buckeyes were saved from a big return that almost would surely have followed if the call had been correct to begin with.

The Buckeyes then appeared to have stopped the Spartans when Maxwell underthrew a pass on fourthand-1 from the Ohio State 44, but Travis Howard was called for defensive holding on the opposite side of the field, keeping the drive alive.

Dan Conroy's 48-yard field goal pulled Michigan State within a point with 7:07 remaining.



Orhian Johnson and Nathan Williams celebrate after Bradley Roby blocked an MSU punt in the second quarter.

Miller remained down holding his left knee after his fumble but was able to come back the next time Ohio State had the ball. The Spartans forced a three-andout anyway and took over at their own 20 with 5:39 left, down 17-16.

They could manage only one first down before having to punt, and they never got the ball back.

Miller was 16 of 23 with an interception. Maxwell went 22 of 42 for 269 yards.

"Braxton Miller is a very exciting player," Michigan State coach Mark Dantonio said. "We knew that coming into the game. He took a lot of bad plays and made them good ones.

"A great team win," Meyer said. "We found out something about our team today, to go on the road in a hostile environment against a quality, quality football team and find a way to win."

Ohio State drove 75 yards in eight plays to open the game, taking a 7-0 lead on Jordan Hall's 1-yard scoring run. Miller had runs of 20 and 13 yards on the drive, but he was hit along the sideline at the end of the latter one and was shaken up.

He had to leave the game but was back for his team's next possession.

The Spartans answered immediately with a 34-yard field goal by Conroy, and that was all the scoring for the half. Miller threw an interception and lost a fumble in second quarter, but Conroy missed a 42-yard attempt in the final minute.

## **STAT INFO**

NO. 14 OHIO STATE NO. 20 MICHIGAN STATE Sept. 29, 2012 - Spartan Stadium (76,705			1	7 6		
SCORING	1	2	3	4	F	
Ohio State	7	0	10	0	17	
Michigan State	3	0	10	3	16	

# SCORING SUMMARY:

LIK2I	UUAKIEK
12:09	OSU Hall 1 yd run (Basil kick)
08:23	MSU Conroy 34 yd field goal

# **THIRD QUARTER**

11:04	MSU Conroy 50 yd field goal
06:08	OSU Basil 26 yd field goal
04:49	MSU Mumphery 29 yd pass from Maxwell
	(Conroy kick)
03:05	OSU Smith 63 yd pass from Miller
	(Basil kick)

#### **FOURTH QUARTER**

07:07 MSU Conroy 48 yd field goal

TEAM STATISTICS FIRST DOWNS	<b>OSU</b> 21	<b>MSU</b> 17
RUSHES-YARDS (NET)	44-204	22-34
PASSING YDS (NET)	179	269
Passes Att-Comp-Int	23-16-1	42-22-0
TOTAL OFFENSE PLAYS-YARDS	67-383	64-303
Fumble Returns-Yards	0-0	0-0
Punt Returns-Yards	3-33	1-10
Kickoff Returns-Yards	1-21	4-102
Interception Returns-Yards	0-0	1-0
Punts (Number-Avg)	4-44.0	6-46.2
Fumbles-Lost	3-2	0-0
Penalties-Yards	6-65	4-35
Possession Time	30:27	29:33
Third-Down Conversions	6 of 13	4 of 15
Fourth-Down Conversions	0 of 0	0 of 0
Red-Zone Scores-Chances	2-2	1-1
Sacks By: Number-Yards	2-10	1-6

#### **INDIVIDUAL STATISTICS**

RUSHING: Ohio State-Miller, Braxton 23-136; Hyde, Carlos 11-49; Hall, Jordan 6-26; Brown, Philly 1-6; TEAM 3-minus 13. Michigan State-Bell, Le'Veon 17-45; Caper, Larry 1-2; Hill, Nick 1-minus 3; Maxwell, Andrew 3-minus 10.

PASSING: Ohio State-Miller, Braxton 16-23-1-179. Michigan State-Maxwell, Andrew 22-42-0-269.

RECEIVING: Ohio State-Brown, Philly 12-84; Smith, Devin 2-79; Hall, Jordan 1-10; Hyde, Carlos 1-6. Michigan State-Bell, Le'Veon 8-58; Mumphery, Keith 5-79; Lippett, Tony 4-46; Fowler, Bennie 2-46; Sims, Dion 2-36; Lang, Paul 1-4.

INTERCEPTIONS: Ohio State-None. Michigan State-Drummond, K. 1-0.

# Ohio State Combined Team Statistics (as of Sep 30, 2012) All games

Date Sep 01, 2012 Sep 08, 2012 Sep 15, 2012 Sep 22, 2012 * Sep 29, 2012	Opponent MIAMI UCF CALIFORNIA UAB at #20 Michig			/ 31-16 / 35-28 / 29-15	Att. 105039 104745 105232 105019 76705
Rushing Miller, Braxton Hall, Jordan Hyde, Carlos Dunn, Bri'onte Smith, Rod Brown, Philly Boren, Zach Guiton, Kenny Smith, Devin TEAM Total Opponents	5 4 3 5 5 5 5 5 5 5 5 5 5 5 5 5 5 5 5 5	90         655           40         224           35         160           12         60           12         50           5         48           11         40           5         23           1         2           7         0           18         1262	loss         net           78         577           6         218           2         158           0         60           0         50           0         48           7         33           9         14           0         2           39         -39           141         1121           146         504	avg         td           6.4         7           5.4         1           4.5         2           5.0         1           4.2         1           9.6         0           3.0         2           2.8         0           2.0         0           -5.6         0           5.1         14           3.6         3	lg         avg/g           65         115.4           15         54.5           16         52.7           13         12.0           12         16.7           19         9.6           8         6.6           11         4.7           2         0.4           0         -7.8           65         224.2           81         100.8
Passing Miller, Braxton Guiton, Kenny Total Opponents	3 9 5 14	44.44 76- 90.09 5- 10.68 81-7	121-3 62	.6 37 .3 970	Ig         avg/g           8         72         186.6           0         13         12.3           8         72         194.0           5         58         275.6
Receiving Brown, Philly Smith, Devin Stoneburner, J Spencer, Evan Boren, Zach Vannett, Nick Hall, Jordan Heuerman, Jeff Hyde, Carlos Reed, Verlon Thomas, Michael Total Opponents	5 5 5 5 5 5 5 5 5 5 5 5 5 5 5 5 5 5 5	o.         yds           32         317           19         351           7         92           5         70           4         35           4         19           3         31           3         28           2         8           1         13           1         6           31         970           34         1378	avg         td           9.9         1           18.5         4           13.1         3           14.0         0           8.8         0           4.0         0           9.3         0           4.0         0           13.0         0           6.0         0           12.0         8           10.3         5	Ig         avg/           38         63.           72         70.           40         18.           44         14.           14         7.           7         3.           14         7.           10         5.           6         2.           13         3.           6         1.           72         194.           58         275.	4 2 4 0 0 8 8 6 6 7 2 5 0
Field Goals Basil, Drew	fg 2-2	pct. 01-1 100.0 0-0		0-39 40-49 0-0 0-0	50-99 lg blk 0-0 26 0
Scoring Miller, Braxton Basil, Drew Smith, Devin Stoneburner, J Hyde, Carlos Boren, Zach Roby, Bradley Hall, Jordan Smith, Rod Dunn, Bri'onte Brown, Philly Total Opponents	td 7 4 3 2 2 1 1 1 1 1 2 3 9	fg kic 2-2 20-2  	2-2 21 - - - - - - - - - - - - - - - - - - -	rcv pass       	dxp         saf         pts           -         -         46           -         -         26           -         -         24           -         -         18           -         -         12           -         -         12           -         -         6           -         -         6           -         -         6           -         -         6           -         -         6           -         -         6           -         -         6           -         -         6           -         -         6           -         -         6           -         -         6           -         -         6           -         -         168           -         -         85
Score by Quarter Ohio State Opponents	rs	<u>1st 2nd</u> 27 59 22 13	3rd         4th           38         44           30         20		otal 168 85

Record: All games Conference Non-Conference	Overall 5-0 1-0 4-0	4 0	ome 0 0 0	1 1	<b>vay</b> -0 -0	Neutral 0-0 0-0 0-0
Team Statistics	т U	г	0	OSU	-	OPP
FIRST DOWNS				107		89 22
Rushing Passing				64 40		56
Penalty				3		11
RUSHING YARDAGE				1121		504
Rushing Attempts				218		140
Average Per Rush				5.1		3.6
Average Per Game				224.2		100.8
TDs Rushing				14		3
PASSING YARDAGE			01	970		1378
Comp-Att-Int Average Per Pass			81-	130-3 7.5		134-221-7 6.2
Average Per Catch				12.0		10.3
Average Per Game				194.0		275.6
TDs Passing				8		5
TOTAL OFFENSE				2091		1882
Average Per Play				6.0		5.2
Average Per Game				418.2		376.4
KICK RETURNS: #-Y				8-168		20-417
PUNT RETURNS: #-				7-43		6-50
INT RETURNS: #-Ya FUMBLES-LOST	las			7-69 8-4		3-3 4-2
PENALTIES-Yards			3	7-325		29-252
PUNTS-AVG				3-40.2		25-39.9
TIME OF POSSESSI	ON/Game	:		29:13		30:47
<b>3RD-DOWN</b> Convers	ions			29/67		29/81
4TH-DOWN Convers	ions			2/3		1/8
Interceptions	no.	yds		td	lg 17	
Howard, Travis Sabino, Etienne	3	26 2	8.7 2.0	0 0	17 2	
Johnson, Orhian	1	2	2.0 3.0	0	2	
Bryant, C	1	38	38.0	0	38	
Grant, Doran	1	0	0.0	0	0	
Punting			vg lg			0 50+ blk
Buchanan, Ben		126 41		_		8 2 1
TEAM	1	0 (	0.0 0	0	0	0 0 0
Punt Returns	no.	yds	avg	td	lg	
Brown, Philly	3	12	4.0	0	10	
Smith, Devin	2	14	7.0	0	16	
Hall, Jordan	1	6	6.0	0	6	
Roby, Bradley	1	11	11.0	0	0	
Total	7	43	6.1	0	16	
Opponents	6	50	8.3	1	20	
Kick Returns	no.	yds	avg	td	lg	
Smith, Devin	5	101	•	0	26	
Reeves, Armani	2		22.5	Õ	26	
Dunn, Bri'onte	1		22.0	0	22	
Total	8	168	21.0	0	26	
Opponents	20	417	20.9	0	35	
Total Offense		plays	rush	pass		00
Miller, Braxton Hall, Jordan	5 4	211 40	577 218	933 0		
Hyde, Carlos	4	40 35	158	0		
Total	5	348	1121	970		
Opponents	5	361	504	1378		

CONSTRACTOR OF

# Ohio State Overall Team Statistics (as of Sep 30, 2012) All games

Team Statistics	OSU	OPP
SCORING	168	85
Points Per Game	33.6	17.0
FIRST DOWNS	107	89
Rushing	64	22
Passing	40	56
Penalty	3	11
RUSHING YARDAGE	1121	504
Yards gained rushing	1262	650
Yards lost rushing	141	146
Rushing Attempts	218	140
Average Per Rush	5.1	3.6
Average Per Game	224.2	100.8
TDs Rushing	14	3
PASSING YARDAGE	970	1378
Comp-Att-Int	81-130-3	134-221-7
Average Per Pass	7.5	6.2
Average Per Catch	12.0	10.3
Average Per Game	194.0	275.6
TDs Passing	8	5
TOTAL OFFENSE	2091	1882
Total Plays	348	361
Average Per Play	6.0	5.2
Average Per Game	418.2	376.4
KICK RETURNS: #-Yards	8-168	20-417
PUNT RETURNS: #-Yards	7-43	6-50
INT RETURNS: #-Yards	7-69	3-3
KICK RETURN AVERAGE	21.0	20.9
PUNT RETURN AVERAGE	6.1	8.3
INT RETURN AVERAGE	9.9	1.0
FUMBLES-LOST	8-4	4-2
PENALTIES-Yards	37-325	29-252
Average Per Game	65.0	50.4
PUNTS-Yards	28-1126	25-998
Average Per Punt	40.2	39.9
Net punt average	37.0	34.2
KICKOFFS-Yards	30-1864	21-1326
Average Per Kick	62.1	63.1
Net kick average	52.1	42.0
TIME OF POSSESSION/Game	29:13	30:47
3RD-DOWN Conversions	29/67	29/81
3rd-Down Pct	43%	36%
4TH-DOWN Conversions	2/3	1/8
4th-Down Pct	67%	12%
SACKS BY-Yards	12-106	8-52
MISC YARDS	0	0
TOUCHDOWNS SCORED	23	9
FIELD GOALS-ATTEMPTS	2-2	8-14
ON-SIDE KICKS	0-0	1-1
RED-ZONE SCORES	(17-19) 89%	(8-12) 67%
RED-ZONE TOUCHDOWNS	(15-19) 79%	(4-12) 33%
PAT-ATTEMPTS	(20-21) 95%	(7-9) 78%
ATTENDANCE	420035	76705
Games/Avg Per Game	4/105009	1/76705
Neutral Site Games		0/0

Score by Quarters	1st	2nd	3rd	4th	ОТ	Total
Ohio State	27	59	38	44	0	168
Opponents	22	13	30	20	0	85

and the state of the second second second

# Ohio State Individual Season/Career Statistics (as of Sep 30, 2012) All games

		SEA	SON										CA	AREER	2					
Rushing	gp	att	gain	loss	net	avg	td	lg	avg/	n		gp	att	gain	loss	net	avg	td	lg	avg/g
Miller, Braxton	<u> </u>	90	655	78	577	6.4	7	65	115.4			17	249	1606	314	1292	5.2	14	81	76.0
Hall, Jordan	4	40	224	6	218	5.4	1	15	54.			33	224	1068	36	1032	4.6	6	39	31.3
Hyde, Carlos	3	35	160	2	158	4.5	2	16	52.			23	165	883	18	865	5.2	8	63	37.6
Dunn, Bri'onte	5	12	60	0	60	5.0	1	13	12.			5	12	60	0	60	5.0	1	13	12.0
Smith, Rod	3	12	50	0	50	4.2	1	12	16.			14	41	166	0	166	4.0	2	19	11.9
Brown, Philly	5	5	48	0	48	9.6	0	19	9.			27	7	75	0	75	10.7	0	19	2.8
Boren, Zach	5	11	40	7	33	3.0	2	8	6.			44	12	42	7	35	2.9	2	8	0.8
Guiton, Kenny	3	5	23	9	14	2.8	0	11	4.			9	9	44	9	35	3.9	1	15	3.9
Smith, Devin	5	1	2	0	2	2.0	0	2	0.			18	1	2	0	2	2.0	0	2	0.1
TEAM	5	7	0	39		-5.6	0	0	-7.											
Total	5	218	1262		1121		14	65	224.											
Opponents	5	140	650	146	504	3.6	3	81												
Passing	gp	eff	ic com	np-att-in	t po	ct y	yds	td	lg	avg/g		gp	effi	c com	o-att-int	pct	yds	td	l	g avg/g
Miller, Braxton	5	144.4		-121-3	62.		, 933	8		186.6		17	141.0		-278-7	57.9	2092		7	
Guiton, Kenny	3	90.0		5-9-0	55.		37	0	13	12.3		9	68.4		11-1	54.5	42		1	
Total	5	140.6		-130-3	62.		970	8	72	194.0										
Opponents	5	114.1	4 134	4-221-7	60.	6 13	378	5	58	275.6										
Receiving	gp	no.	yds	avg	td	lg	avg/	/g				gp	no.	yds	avg	td	lg	avg/g		
Brown, Philly	5	32	317	9.9	1	38	63.					27	54	627	11.6	3	54	23.2		
Smith, Devin	5	19	351	18.5	4	72	70.	2				18	33	645	19.5	8	72	35.8		
Stoneburner, J	5	7	92	13.1	3	40	18.	4				41	44	537	12.2	12	40	13.1		
Spencer, Evan	5	5	70	14.0	0	44	14.	.0				14	8	148	18.5	1	44	10.6		
Boren, Zach	5	4	35	8.8	0	14	7.	0				44	24	186	7.8	1	25	4.2		
Vannett, Nick	5	4	19	4.8	0	7	3.	8				5	4	19	4.8	0	7	3.8		
Hall, Jordan	4	3	31	10.3	0	14	7.	8				33	24	233	9.7	4	38	7.1		
Heuerman, Jeff	5	3	28	9.3	0	10	5.	.6				15	4	53	13.2	0	25	3.5		
Hyde, Carlos	3	2	8	4.0	0	6	2.	7				23	12	81	6.8	0	12	3.5		
Reed, Verlon	4	1	13	13.0	0	13	3.	2				11	10	145	14.5	0	28	13.2		
Thomas, Michael	4	1	6	6.0	0	6	1.	5				4	1	6	6.0	0	6	1.5		
Total	5	81	970	12.0	8	72	194.	.0												
Opponents	5	134	1378	10.3	5	58	275.	6												
Total Offense	g	plays	rush	pass	total	avg	/g				g	pla		rush	pass	total	avg/g			
Miller, Braxton	5	211	577	933	1510	302	.0				17	5	627 1	292	2092	3384	199.1			
Hall, Jordan	4	40	218	0	218	54					33	2	25 1	032	20	1052	31.9			
Hyde, Carlos	3	35	158	0	158	52	.7				23	1	65	865	0	865	37.6			
Dunn, Bri'onte	5	12	60	0	60	12	.0				5		12	60	0	60	12.0			
Guiton, Kenny	3	14	14	37	51	17	.0				9		20	35	42	77	8.6			
Smith, Rod	3	12	50	0	50	16	.7				14		41	166	0	166	11.9			
Brown, Philly	5	5	48	0	48	9	.6				27		7	75	0	75	2.8			
Boren, Zach	5	11	33	0	33						44		12	35	0	35	0.8			
Smith, Devin	5	1	2	0	2						18		1	2	0	2	0.1			
TEAM	5	7	-39	0	-39															
Total	5	348	1121	970	2091															
Opponents	5	361	504	1378	1882															

# Ohio State Individual Season/Career Statistics (as of Sep 30, 2012) All games

# SEASON

CAREER

				PAT			I						PA	т				
Scoring	td	fg	kick	rush		pass	dxb	saf	pts	td	fq	kick	rush		pass	dxb	saf	pts
Miller, Braxton	7	-	-	2-2	-	-	-	-	46	14	-	-	2-2			-	-	88
Basil, Drew	-	2-2	20-21	-	-	-	-	-	26	-	18-23	56-58	-	-	-	-	-	110
Smith, Devin	4	-	-	-	-	-	-	-	24	8	-	-	-	-	-	-	-	48
Stoneburner, J	3	-	-	-	-	-	-	-	18	12	-	-	-	-	-	-	-	72
Boren, Zach	2	-	-	-	-	-	-	-	12	3	-	-	-	-	-	-	-	18
Hyde, Carlos	2	-	-	-	-	-	-	-	12	8	-	-	-	-	-	-	-	48
Dunn, Bri'onte	1	-	-	-	-	-	-	-	6	1	-	-	-	-	-	-	-	6
Roby, Bradley	1	-	-	-	-	-	-	-	6	1	-	-	-	-	-	-	-	6
Hall, Jordan	1	-	-	-	-	-	-	-	6	11	-	-	-	-	-	-	-	66
Smith, Rod	1	-	-	-	-	-	-	-	6	2	-	-	-	-	-	-	-	12
Brown, Philly	1	-	-	-	-	-	-	-	6	3	-	-	-	-	-	-	-	18
Total	23	2-2	20-21	2-2	-	-	-	-	168									
Opponents	9	8-14	7-9	-	-	-	-	-	85									
Punt Returns	no.			td lo						no.	yds	avg	td	lg				
Brown, Philly	3			0 10						9	72	8.0	0	17				
Smith, Devin	2		7.0 11.0	0 16						3	17	5.7	0	16				
Roby, Bradley	1			0 0						1 37	11	11.0	0	0 70				
Hall, Jordan Total	1			0 6 0 16	)					37	314	8.5	0	70				
Opponents	6			1 20														
Opponents	0	00	0.3	1 20	)													
Kick Returns	no.	yds	avg	td lo	1					no.	yds	avg	td	lg				
Smith, Devin	5	101	20.2	0 26	)					9	187	20.8	0	29				
Reeves, Armani	2	45	22.5	0 26	)					2	45	22.5	0	26				
Dunn, Bri'onte	1		22.0	0 22	)					1	22	22.0	0	22				
Total	8		21.0	0 26														
Opponents	20	417	20.9	0 35	5													
Interceptions	<u>no.</u>			td lo	1					no.	yds	avg	td	lg				
Howard, Travis	3			0 17						7	85	12.1	1	30				
Sabino, Etienne	1			0 2						1	2	2.0	0	2				
Grant, Doran	1			0 (						1	0	0.0	0	0				
Johnson, Orhian	1			0 3						5	32	6.4	0	15				
Bryant, C	1		38.0	0 38	5					1	38	38.0	0	38				
Total	7			0 38														
Opponents	3	3	1.0	0 3	5													
Fumble Returns	no.	yds	avg	td lo	1					no.	yds	avg	td	lg				
Roby, Bradley	1			1 1						 1	<u> </u>	1.0	1	<u>- 19</u>				
Total	1			1 1									•					
Opponents	0			0 0														
- ppononio	0	0	0.0		•													

# Ohio State Individual Season/Career Statistics (as of Sep 30, 2012) All games

CAREER

SEASON
--------

av<u>g/g</u> All Purpose g rush rcv pr kr ir total avg/g rush rcv pr kr ir total g Miller, Braxton 115.4 76.0 Smith, Devin 93.6 47.3 Brown, Philly 75.4 30.3 Hall, Jordan 63.8 83.8 Hyde, Carlos 55.3 43.2 Stoneburner, J 18.4 13.1 Dunn, Bri'onte 16.4 16.4 Spencer, Evan 14.0 10.6 Boren, Zach 13.6 5.0 Smith, Rod 12.9 16.7 22.5 Reeves, Armani 22.5 7.6 1.6 Bryant, C Heuerman, Jeff 5.6 3.5 Howard, Travis 5.2 2.4 Vannett, Nick 3.8 3.8 Guiton, Kenny 4.7 3.9 Reed, Verlon 3.2 16.0 Roby, Bradley 2.8 4.0 Thomas, Michael 1.5 1.5 Johnson, Orhian 0.6 0.8 Sabino, Etienne 0.5 0.4 -39 -39 -7.8 474.2 Opponents 504 1378 3 2352 470.4 Field Coal . . . .. . ... ... . . .. . .

Field Goals	att	good	long	blkd			att	good	lon	ig	blkd
Basil, Drew	2	2	26	0			23	18	4	7	2
Total	2	2	26	0							
Opponents	14	8	54	0							
Punting			no. yd	s avg	lg bl	C. C	no.	yds	avg	lg	blk
Buchanan, Ben			27 112	6 41.7	55		145	5991	41.3	60	3
TEAM			1	0.0	0 (	)					
Total			28 112	6 40.2	55	-					
Opponents			25 99	8 39.9	70						
Kickoffs	no. yo	ls avg	tb o	b			no.	yds	avg	tb	ob
Basil, Drew	28 173	37 62.0	9	0			178	11282	63.4	32	4
Clinton, Kyle	2 12	27 63.5	1	0			2	127	63.5	1	0

Total 30 1864 62.1 10 Opponents 21 1326 63.1 11 2

TEAM

Total

# Ohio State Passing Game-by-Game (as of Sep 30, 2012) All games

#5 Miller, Braxton	Comp	Att	Int	Pct	Yards	TD L	ong	Sacked	Effic
Miami	14	24	0	58.3	207	2	44	2-16	158.28
UCF	18	24	1	75.0	155	1	15	1-6	134.67
California	16	30	1	53.3	249	4	72	1-5	160.39
UAB	12	20	0	60.0	143	0	25	2-13	120.06
Michigan State	16	23	1	69.6	179	1	63	1-6	140.59
TOTALS	76	121	3	62.8	933	8	72	7-46	144.44
#13 Guiton, Kenny	Comp	Att	Int	Pct	Yards	TD L	ong	Sacked	Effic
Miami	5	9	0	55.6	37	0	13	1-6	90.09
TOTALS	5	9	0	55.6	37	0	13	1-6	90.09

# Ohio State Rushing/Receiving Game-by-Game (as of Sep 30, 2012) All games

RUSHING	No-Yds/TD	MIAMI	UCF	CAL	UAB	MSU
Miller, Braxton QB	90-577/7	17-161/1	27-141/3	12-75/1	11-64/2	23-136/0
Hall, Jordan RB	40-218/1	-	DNP	17-87/0	17-105/0	6-26/1
Hyde, Carlos RB	35-158/2	17-82/2	7-27/0	DNP	DNP	11-49/0
Dunn, Bri'onte RB	12-60/1	7-31/1	5-29/0	-	-	-
Smith, Rod RB	12-50/1	3-16/0	3-10/0	DNP	6-24/1	DNP
Brown, Philly WR	5-48/0	-	2-33/0	1-5/0	1-4/0	1-6/0
Boren, Zach RB	11-33/2	2-10/1	7-16/0	-	2-7/1	-
Guiton, Kenny QB	5-14/0	5-14/0	-	DNP	DNP	-
Smith, Devin WR	1-2/0	1-2/0	-	-	-	-
TEAM	739/0	122/0	-	34/0	-	313/0
RECEIVING	No-Yds/TD	MIAMI	UCF	CAL	UAB	MSU
RECEIVING Smith, Devin WR	No-Yds/TD 19-351/4	MIAMI 2-31/1	UCF 6-57/0	CAL 5-145/2	UAB 4-39/0	<u>MSU</u> 2-79/1
					-	
Smith, Devin WR	19-351/4	2-31/1	6-57/0	5-145/2	4-39/0	2-79/1
Smith, Devin WR Brown, Philly WR	19-351/4 32-317/1	2-31/1 7-87/1	6-57/0 6-48/0	5-145/2 3-31/0	4-39/0	2-79/1
Smith, Devin WR Brown, Philly WR Stoneburner, J TE	19-351/4 32-317/1 7-92/3	2-31/1 7-87/1 2-28/0	6-57/0 6-48/0 2-20/1	5-145/2 3-31/0 3-44/2	4-39/0	2-79/1
Smith, Devin WR Brown, Philly WR Stoneburner, J TE Spencer, Evan WR	19-351/4 32-317/1 7-92/3 5-70/0	2-31/1 7-87/1 2-28/0 3-54/0	6-57/0 6-48/0 2-20/1 1-6/0	5-145/2 3-31/0 3-44/2 1-10/0	4-39/0	2-79/1
Smith, Devin WR Brown, Philly WR Stoneburner, J TE Spencer, Evan WR Boren, Zach RB	19-351/4 32-317/1 7-92/3 5-70/0 4-35/0	2-31/1 7-87/1 2-28/0 3-54/0 2-18/0	6-57/0 6-48/0 2-20/1 1-6/0 1-13/0	5-145/2 3-31/0 3-44/2 1-10/0 1-4/0	4-39/0 4-67/0 - -	2-79/1 12-84/0 - -
Smith, Devin WR Brown, Philly WR Stoneburner, J TE Spencer, Evan WR Boren, Zach RB Hall, Jordan RB	19-351/4 32-317/1 7-92/3 5-70/0 4-35/0 3-31/0	2-31/1 7-87/1 2-28/0 3-54/0 2-18/0	6-57/0 6-48/0 2-20/1 1-6/0 1-13/0 DNP	5-145/2 3-31/0 3-44/2 1-10/0 1-4/0 -	4-39/0 4-67/0 - - 2-21/0	2-79/1 12-84/0 - -
Smith, Devin WR Brown, Philly WR Stoneburner, J TE Spencer, Evan WR Boren, Zach RB Hall, Jordan RB Heuerman, Jeff TE	19-351/4 32-317/1 7-92/3 5-70/0 4-35/0 3-31/0 3-28/0	2-31/1 7-87/1 2-28/0 3-54/0 2-18/0 -	6-57/0 6-48/0 2-20/1 1-6/0 1-13/0 DNP 1-9/0 -	5-145/2 3-31/0 3-44/2 1-10/0 1-4/0 - 1-9/0	4-39/0 4-67/0 - - 2-21/0	2-79/1 12-84/0 - -
Smith, Devin WR Brown, Philly WR Stoneburner, J TE Spencer, Evan WR Boren, Zach RB Hall, Jordan RB Heuerman, Jeff TE Vannett, Nick TE	19-351/4 32-317/1 7-92/3 5-70/0 4-35/0 3-31/0 3-28/0 4-19/0	2-31/1 7-87/1 2-28/0 3-54/0 2-18/0 - - 2-13/0	6-57/0 6-48/0 2-20/1 1-6/0 1-13/0 DNP 1-9/0 -	5-145/2 3-31/0 3-44/2 1-10/0 1-4/0 - 1-9/0	4-39/0 4-67/0 - - 2-21/0	2-79/1 12-84/0 - - - 1-10/0 - -

# 2012 OHIO STATE FOOTBALL • NEBRASKA GAME NOTES Ohio State Total Tackles Game-by-Game (as of Sep 30, 2012) All games

Total Tackles	UA-A	Total	MIAMI	UCF	CAL	UAB	MSU
Shazier, Ryan LB	27-21	48	7-2	2-3	10-3	7-6	1-7
Sabino, Etienne LB	19-17	36	4-1	1-4	3-4	7-4	4-4
Bryant, C DB	14-18	32	3-2	4-3	3-2	4-4	0-7
Hankins, J DL	10-18	28	0-2	0-3	6-4	4-6	0-3
Roby, Bradley DB	18-10	28	4-2	3-1	7-2	DNP	4-5
Johnson, Orhian DB	10-9	19	0-1	5-1	1-2	3-1	1-4
Goebel, Garrett DL Howard, Travis DB	6-12 12-6	18 18	0-1 -	1-2 2-0	3-3 2-1	2-2 5-3	0-4 3-2
Barnett, C.J. DB	9-8	17	1-1	2-0	6-4	DNP	DNP
Simon, John DE	7-10	17	1-2	2-3	1-0	1-3	2-2
Williams, N DE	6-8	14	2-0	DNP	2-0	1-4	1-4
Grant, Doran DB	10-2	12	2-0	3-0	-	5-2	-
Brown, Corey DB	5-6	11	2-1	DNP	-	3-3	0-2
Grant, Curtis LB Klein, Storm LB	2-5 3-4	7	0-3 DNP	1-2 DNP	1-0 1-1	- 1-1	DNP 1-2
Marcus, Jamal LB	5-0	5	1-0	2-0	1-1	1-1	-
Griffin, Adam DB	4-0	4	2-0	-	1-0	-	1-0
Basil, Drew	2-2	4	-	0-1	1-0	-	1-1
Schutt, Tommy DL	2-1	3	2-1	-	-	-	DNP
Spence, Noah DE	2-0	2	1-0	1-0	-	-	DNP
Miller, Steve DL Washington, A DL	2-0 2-0	2	1-0 2-0	1-0 -	DNP	DNP	DNP DNP
Murray, Najee DB	2-0	2	2-0	-	-	-	DNP
Perry, Joshua LB	1-1	2	1-1	DNP	-	-	DNP
Perkins, David LB	2-0	2	-	2-0	-	-	-
Williams, C LB	1-1	2	-	DNP	DNP	1-0	0-1
Smith, Devin	1-1	2	-	-	1-0	0-1	-
Hyde, Carlos Rice, Taylor	1-0 1-0	1	-	-	DNP	DNP	1-0 1-0
Crowell, Conner LB	1-0	1	1-0	DNP	DNP	-	DNP
Haynes, Bryce	1-0	1	-	1-0	-	-	DNP
Moore, J.T. DL	1-0	1	1-0	-	-	DNP	DNP
Hale, Joel DL	0-1	1	-	DNP	DNP	0-1	-
Brown, Philly	1-0	1	-	1-0	-	-	-
TEAM Domicone, Zach DB	1-0 0-1	1	- DNP	-	-	1-0 0-1	-
Reeves, Armani DB	1-0	1	-	DNP	DNP	DNP	1-0
Cataline, Craig	1-0	1	1-0	DNP	DNP	DNP	DNP
TACKLES FOR LOSS	UA-A	Total	MIAMI	UCF	CAL	UAB	MSU
Shazier, Ryan LB	2-1	2.5		-	2.0-10	_	0.5-2
Simon, John DE	2-1	2.5	-	0.5-0	1.0-7	-	1.0-2
Roby, Bradley DB	2-0	2.0	-			DND	
Hankins, J DL				-	2.0-13	DNP	-
	1-2				2.0-13 1.0-10		
	1-2 2-0	2.0	-	- 0.5-1 -	1.0-10	DNP 0.5-1	-
Sabino, Etienne LB	2-0	2.0 2.0	-	0.5-1 -	1.0-10 1.0-10	0.5-1	
Sabino, Etienne LB Goebel, Garrett DL		2.0 2.0 2.0	-	0.5-1 - 1.0-5	1.0-10	0.5-1 - -	- 1.0-7 -
Sabino, Etienne LB	2-0 2-0	2.0 2.0 2.0 1.5	-	0.5-1 -	1.0-10 1.0-10 1.0-3 -	0.5-1 - - 0.5-1	- 1.0-7 - 1.0-3
Sabino, Etienne LB Goebel, Garrett DL Williams, N DE Barnett, C.J. DB	2-0 2-0 1-1 1-0	2.0 2.0 2.0 1.5 1.0	-	0.5-1 - 1.0-5 DNP -	1.0-10 1.0-10 1.0-3 - 1.0-2	0.5-1 - -	- 1.0-7 - 1.0-3 DNP
Sabino, Etienne LB Goebel, Garrett DL Williams, N DE Barnett, C.J. DB Miller, Steve DL	2-0 2-0 1-1	2.0 2.0 1.5 1.0 1.0	- - - -	0.5-1 - 1.0-5	1.0-10 1.0-10 1.0-3 -	0.5-1 - 0.5-1 DNP DNP	- 1.0-7 - 1.0-3
Sabino, Etienne LB Goebel, Garrett DL Williams, N DE Barnett, C.J. DB Miller, Steve DL Grant, Doran DB	2-0 2-0 1-1 1-0 1-0 1-0	2.0 2.0 1.5 1.0 1.0 1.0	- - - - - -	0.5-1 - 1.0-5 DNP -	1.0-10 1.0-10 1.0-3 - 1.0-2	0.5-1 - 0.5-1 DNP	- 1.0-7 - 1.0-3 DNP DNP -
Sabino, Etienne LB Goebel, Garrett DL Williams, N DE Barnett, C.J. DB Miller, Steve DL Grant, Doran DB Washington, A DL	2-0 2-0 1-1 1-0 1-0 1-0 1-0	2.0 2.0 1.5 1.0 1.0 1.0 1.0 1.0	- - - - - - - - - - - - -	0.5-1 - 1.0-5 DNP - 1.0-10	1.0-10 1.0-10 1.0-3 - 1.0-2 DNP	0.5-1 - 0.5-1 DNP DNP 1.0-8	- 1.0-7 - 1.0-3 DNP DNP - DNP
Sabino, Etienne LB Goebel, Garrett DL Williams, N DE Barnett, C.J. DB Miller, Steve DL Grant, Doran DB	2-0 2-0 1-1 1-0 1-0 1-0	2.0 2.0 1.5 1.0 1.0 1.0	- - - - - -	0.5-1 - 1.0-5 DNP - 1.0-10 -	1.0-10 1.0-10 1.0-3 - 1.0-2 DNP	0.5-1 - 0.5-1 DNP DNP 1.0-8	- 1.0-7 - 1.0-3 DNP DNP -
Sabino, Etienne LB Goebel, Garrett DL Williams, N DE Barnett, C.J. DB Miller, Steve DL Grant, Doran DB Washington, A DL Spence, Noah DE	2-0 2-0 1-1 1-0 1-0 1-0 1-0 1-0 1-0	2.0 2.0 1.5 1.0 1.0 1.0 1.0 1.0 1.0	- - - - - - 1.0-8 1.0-20	0.5-1  1.0-5 DNP  1.0-10 - - -	1.0-10 1.0-10 1.0-3 - 1.0-2 DNP - - -	0.5-1 - 0.5-1 DNP DNP 1.0-8 -	- 1.0-7 - 1.0-3 DNP DNP - DNP DNP
Sabino, Etienne LB Goebel, Garrett DL Williams, N DE Barnett, C.J. DB Miller, Steve DL Grant, Doran DB Washington, A DL Spence, Noah DE Bryant, C DB	2-0 2-0 1-1 1-0 1-0 1-0 1-0 1-0 1-0 0-1	2.0 2.0 1.5 1.0 1.0 1.0 1.0 1.0 0.5	- - - - 1.0-8 1.0-20	0.5-1  1.0-5 DNP  1.0-10  - - - -	1.0-10 1.0-10 1.0-3 - 1.0-2 DNP - - - - -	0.5-1 - 0.5-1 DNP DNP 1.0-8 - -	- 1.0-7 - 1.0-3 DNP DNP DNP 0.5-1
Sabino, Etienne LB Goebel, Garrett DL Williams, N DE Barnett, C.J. DB Miller, Steve DL Grant, Doran DB Washington, A DL Spence, Noah DE Bryant, C DB SACKS	2-0 2-0 1-1 1-0 1-0 1-0 1-0 1-0 1-0 0-1 UA-A	2.0 2.0 1.5 1.0 1.0 1.0 1.0 1.0 0.5 <b>Total</b>	- - - - - 1.0-8 1.0-20 - - MIAMI	0.5-1 - 1.0-5 DNP - 1.0-10 - - - - UCF	1.0-10 1.0-10 1.0-3 - 1.0-2 DNP - - - - - - CAL	0.5-1 - 0.5-1 DNP DNP 1.0-8 - - -	- 1.0-7 - 0.0-3 DNP DNP - DNP 0.5-1 MSU
Sabino, Etienne LB Goebel, Garrett DL Williams, N DE Barnett, C.J. DB Miller, Steve DL Grant, Doran DB Washington, A DL Spence, Noah DE Bryant, C DB SACKS Sabino, Etienne LB	2-0 2-0 1-1 1-0 1-0 1-0 1-0 1-0 0-1 <b>UA-A</b> 2-0 1-0 1-0	2.0 2.0 1.5 1.0 1.0 1.0 1.0 1.0 0.5 <b>Total</b> 2.0	- - - - - - - - - 1.0-8 1.0-20 - - <b>MIAMI</b>	0.5-1 	1.0-10 1.0-10 1.0-3 - 1.0-2 DNP - - - - - - CAL	0.5-1 - 0.5-1 DNP DNP 1.0-8 - - -	- 1.0-7 - 0.0-3 DNP DNP - DNP 0.5-1 MSU 1.0-7
Sabino, Etienne LB Goebel, Garrett DL Williams, N DE Barnett, C.J. DB Miller, Steve DL Grant, Doran DB Washington, A DL Spence, Noah DE Bryant, C DB SACKS Sabino, Etienne LB Spence, Noah DE	2-0 2-0 1-1 1-0 1-0 1-0 1-0 1-0 0-1 <b>UA-A</b> 2-0 1-0	2.0 2.0 1.5 1.0 1.0 1.0 1.0 1.0 0.5 <b>Total</b> 2.0 1.0	- - - - - - - 1.0-8 1.0-20 - <b>MIAMI</b>	0.5-1 	1.0-10 1.0-10 1.0-3 - 1.0-2 DNP - - - - - - CAL	0.5-1 - 0.5-1 DNP DNP 1.0-8 - - - <b>UAB</b>	- 1.0-7 - 1.0-3 DNP DNP - DNP 0.5-1 NSU 1.0-7 DNP
Sabino, Etienne LB Goebel, Garrett DL Williams, N DE Barnett, C.J. DB Miller, Steve DL Grant, Doran DB Washington, A DL Spence, Noah DE Bryant, C DB SACKS Sabino, Etienne LB Spence, Noah DE Grant, Doran DB	2-0 2-0 1-1 1-0 1-0 1-0 1-0 1-0 0-1 <b>UA-A</b> 2-0 1-0 1-0	2.0 2.0 1.5 1.0 1.0 1.0 1.0 0.5 <b>Total</b> 2.0 1.0 1.0 1.0	- - - - - - - 1.0-8 1.0-20 - <b>MIAMI</b>	0.5-1  1.0-5 DNP  1.0-10   UCF        	1.0-10 1.0-10 1.0-3 - 1.0-2 DNP - - - - CAL 1.0-10 - -	0.5-1 - 0.5-1 DNP DNP 1.0-8 - - UAB - UAB	- 1.0-7 - 1.0-3 DNP DNP - DNP 0.5-1 NSU 1.0-7 DNP
Sabino, Etienne LB Goebel, Garrett DL Williams, N DE Barnett, C.J. DB Miller, Steve DL Grant, Doran DB Washington, A DL Spence, Noah DE Bryant, C DB SACKS Sabino, Etienne LB Spence, Noah DE Grant, Doran DB Roby, Bradley DB	2-0 2-0 1-1 1-0 1-0 1-0 1-0 0-1 <b>UA-A</b> 2-0 1-0 1-0 1-0 1-0	2.0 2.0 1.5 1.0 1.0 1.0 1.0 0.5 <b>Total</b> 2.0 1.0 1.0 1.0 1.0 1.0	- - - - - - - - - - - - - - - - - - -	0.5-1 	1.0-10 1.0-3 - 1.0-2 DNP - - - - CAL 1.0-10 - 1.0-11	0.5-1 - 0.5-1 DNP DNP 1.0-8 - - UAB - - - 1.0-8 DNP	- 1.0-7 - 1.0-3 DNP DNP - DNP 0.5-1 MSU 1.0-7 DNP 1.0-7 DNP -
Sabino, Etienne LB Goebel, Garrett DL Williams, N DE Barnett, C.J. DB Miller, Steve DL Grant, Doran DB Washington, A DL Spence, Noah DE Bryant, C DB SACKS Sabino, Etienne LB Spence, Noah DE Grant, Doran DB Roby, Bradley DB Williams, N DE	2-0 2-0 1-1 1-0 1-0 1-0 1-0 0-1 <b>UA-A</b> 2-0 1-0 1-0 1-0 1-0 1-0	2.0 2.0 1.5 1.0 1.0 1.0 1.0 0.5 <b>Total</b> 2.0 1.0 1.0 1.0 1.0 1.0 1.0	- - - - - - - - - - - - - - - - - - -	0.5-1 	1.0-10 1.0-3 1.0-3 - DNP - - - - - - - - - - 1.0-10 - 1.0-11	0.5-1 - 0.5-1 DNP DNP 1.0-8 - UAB - 1.0-8 DNP -	- 1.0-7 - 1.0-3 DNP DNP - DNP 0.5-1 MSU 1.0-7 DNP 1.0-7 DNP -
Sabino, Etienne LB Goebel, Garrett DL Williams, N DE Barnett, C.J. DB Miller, Steve DL Grant, Doran DB Washington, A DL Spence, Noah DE Bryant, C DB SACKS Sabino, Etienne LB Spence, Noah DE Grant, Doran DB Roby, Bradley DB Williams, N DE Shazier, Ryan LB	2-0 2-0 1-1 1-0 1-0 1-0 1-0 0-1 <b>UA-A</b> 2-0 1-0 1-0 1-0 1-0 1-0 1-0 1-0	2.0 2.0 1.5 1.0 1.0 1.0 1.0 0.5 <b>Total</b> 2.0 1.0 1.0 1.0 1.0 1.0 1.0 1.0	- - - - - - - - - - - - - - - - - - -	0.5-1 - 1.0-5 DNP - 1.0-10 - - - - - UCF - - - - - - - - - - - - - - - - - - -	1.0-10 1.0-3 1.0-3 DNP - - - - - - - 1.0-10 1.0-11 - 1.0-9	0.5-1 - 0.5-1 DNP DNP 1.0-8 - - UAB - 1.0-8 DNP - -	- 1.0-7 - 1.0-3 DNP DNP 0.5-1 MSU 1.0-7 DNP - 0.5-1 1.0-3
Sabino, Etienne LB Goebel, Garrett DL Williams, N DE Barnett, C.J. DB Miller, Steve DL Grant, Doran DB Washington, A DL Spence, Noah DE Bryant, C DB SACKS Sabino, Etienne LB Spence, Noah DE Grant, Doran DB Roby, Bradley DB Williams, N DE Shazier, Ryan LB Washington, A DL	2-0 2-0 1-1 1-0 1-0 1-0 1-0 0-1 <b>UA-A</b> 2-0 1-0 1-0 1-0 1-0 1-0 1-0 1-0	2.0 2.0 1.5 1.0 1.0 1.0 1.0 1.0 0.5 <b>Total</b> 2.0 1.0 1.0 1.0 1.0 1.0 1.0 1.0 1.0	- - - - - - - - - - - - - - - - - - -	0.5-1 - 1.0-5 DNP - 1.0-10 - - - - - UCF - - - - - - - - - - - - - - - - - - -	1.0-10 1.0-3 1.0-3 DNP - - - - - - - - - - 1.0-10 1.0-11 - 1.0-9 1.0-9	0.5-1 - 0.5-1 DNP DNP 1.0-8 - - UAB - 1.0-8 DNP - -	- 1.0-7 - 1.0-3 DNP DNP 0.5-1 MSU 1.0-7 DNP - 0.5-1 1.0-3
Sabino, Etienne LB Goebel, Garrett DL Williams, N DE Barnett, C.J. DB Miller, Steve DL Grant, Doran DB Washington, A DL Spence, Noah DE Bryant, C DB SACKS Sabino, Etienne LB Spence, Noah DE Grant, Doran DB Roby, Bradley DB Williams, N DE Shazier, Ryan LB Washington, A DL Simon, John DE Miller, Steve DL Goebel, Garrett DL	2-0 2-0 1-1 1-0 1-0 1-0 1-0 0-1 <b>UA-A</b> 2-0 1-0 1-0 1-0 1-0 1-0 1-0 1-0 1-0 1-0 1	2.0 2.0 1.5 1.0 1.0 1.0 1.0 1.0 0.5 <b>Total</b> 2.0 1.0 1.0 1.0 1.0 1.0 1.0 1.0 1.0 1.0 1	- - - - - 1.0-8 1.0-20 - <b>MIAMI</b> - 1.0-20 - - 1.0-20 - - 1.0-20 -	0.5-1 	1.0-10 1.0-3 1.0-3 DNP - - - - - - - - - - - - -	0.5-1 - 0.5-1 DNP DNP 1.0-8 - - UAB - 1.0-8 DNP - - - - - - - - - - - - -	- 1.0-7 - 0NP DNP 0.5-1 MSU 1.0-7 DNP - 1.0-3 - 1.0-3
Sabino, Etienne LB Goebel, Garrett DL Williams, N DE Barnett, C.J. DB Miller, Steve DL Grant, Doran DB Washington, A DL Spence, Noah DE Bryant, C DB SACKS Sabino, Etienne LB Spence, Noah DE Grant, Doran DB Roby, Bradley DB Williams, N DE Shazier, Ryan LB Washington, A DL Simon, John DE Miller, Steve DL	2-0 2-0 1-1 1-0 1-0 1-0 1-0 0-1 <b>UA-A</b> 2-0 1-0 1-0 1-0 1-0 1-0 1-0 1-0 1-0 1-0 1	2.0 2.0 1.5 1.0 1.0 1.0 1.0 0.5 <b>Total</b> 2.0 1.0 1.0 1.0 1.0 1.0 1.0 1.0 1.0 1.0 1	- - - - - 1.0-8 1.0-20 - <b>MIAMI</b> - 1.0-20 - - 1.0-20 - - 1.0-20 -	0.5-1 - 1.0-5 DNP - 1.0-10 - - UCF - UCF - - DNP - - - - - - - - - - - - - - - - - - -	1.0-10 1.0-3 1.0-3 DNP - - - - - - - - - - - - -	0.5-1 - 0.5-1 DNP DNP 1.0-8 - - UAB - 1.0-8 DNP - - - - - - - - - - - - -	- 1.0-7 - 0NP DNP 0.5-1 MSU 1.0-7 DNP - 1.0-3 - 1.0-3

and the state of the second second second

# Ohio State Team Game-by-Game (as of Sep 30, 2012) All games

# TEAM STATISTICS

			Ru	Ishing	1	Receiving			Pas	ssing			Kio	ck Ret	urns		Pu	nt Ret	urns		tot
Date	Opponent		no.	yds td		yds	td	lg c	mp-att-int	yds	td	Ig	no.	yds	td	lg	no.	yds	td	lg	off
Sep 01	MIAMI		53	294 5	65 19	244	2 4	44	19-33-0	244	2	44	2	45	0	26	3	8	0	10	538
Sep 08	UCF		51	256 3	37 18	155	1 '	15	18-24-1	155	1	15	2	50	0	26	0	0	0	0	411
Sep 15	CALIFORNIA		33	163 1	55 16	249	4	72	16-30-1	249	4	72	2	42	0	22	1	2	0	2	412
Sep 22	UAB		37	204 4	19 12	143	0 2	25	12-20-0	143	0	25	1	10	0	10	0	0	0	0	347
Sep 29	at Michigan State		44	204 1	20 16	179	1 (	63	16-23-1	179	1	63	1	21	0	21	3	33	0	16	383
			218 1	121 14	65 81	970	8	72	81-130-3	970	8	72	8	168	0	26	7	43	0	16	2091
Oppone	nts		140	504 3	81 134	1378	5 5	58 1	34-221-7	1378	5	58	20	417	0	35	6	50	1	20	1882
Games	played: 5																				
	rush: 5.1																				
01	catch: 12.0																				
01	ficiency: 140.68																				
	avg: 21.0																				
	t avg: 6.1																				
	ose avg/game: 474.2																				
	fense avg/gm: 418.2																				
	5.5		Tao	ckles		Sac	:ks	Fun	nble	Pas	s De	fense		BI	kd	PA	F Atte	mpts			
Date	Opponent	ua	а	total	tfl-yds	no-y	ds	ff	fr-yds	int-yds	5	qbh	brup	ki	ck	kio	k rus	sh r	cv	saf	pts
Sep 01	MIAMI	41	20	61	2.0-28	2.0-	28	0	1-1	2-17	7	0	6	6	0	8-	.8	0	0	0	56
Sep 08		34	26	60	3.0-16	1.0-	10	0	0-0	3-14	1	0	9	9	1	4-	4	0	0	0	31
	CALIFORNIA	50	26	76	9.0-55	6.0-	50	1	0-0	1-38	3	0	4	Į.	0	3-	4	1	0	0	35
Sep 22	UAB	46	42	88	2.0-10	1.0	)-8	2	1-0	1-0	)	0	5	5	1	3-	3	1	0	0	29
Sep 29	at Michigan State	22	48	70	4.0-15	2.0-	10	0	0-0	0-0	)	6	6		1	2-	2	0	0	0	17
		193	162	355	20.0-124	12.0-1	06	3	2-1	7-69	9	6	30	)	3	20-2	21	2	0	0	168
Oppone	nts	200	152	352	24.0-101	8.0-	52	6	4-0	3-3	3	1	13	3	1	7.	9	0	0	0	85
		1			Pun	ting						Field	l Goa	als				Kicko	offs		
Date	Opponent	no.	yds	avg	long	blkd	tk	b	fc 50+	i20	n	nd-att	lor	ng bl	kd	no.	yds	S	avg	tb	ob
Sep 01	MIAMI	7	295	42.1	52	0	2	2	4 1	2		0-0		0	0	9	569	9 (	53.2	4	0
Sep 08	UCF	2	73	36.5	38	0	(	)	1 0	1		1-1	2	24	0	6	368	в (	51.3	1	0
Sep 15	CALIFORNIA	8	327	40.9	55	0	(	)	6 1	1		0-0		0	0	6	388	3 (	54.7	3	0
Sep 22	UAB	7	255	36.4	48	1	(	C	0 0	3		0-0		0	0	5	294	4 !	58.8	2	0
Sep 29	at Michigan State	4	176	44.0	47	0	(	C	1 0	1		1-1	2	26	0	4	245	ō	51.2	0	
		28	1126	40.2	55	1			12 2	8		2-2		26	0	30	1864		52.1	10	0
Oppone	nts	25	998	39.9	70	1	Ę	5	7 7	9		8-14	Ę	54	0	21	1326	5 (	53.1	11	2

# Ohio State Opponent Game-by-Game (as of Sep 30, 2012) All games

# **OPPONENT STATISTICS**

		1	F	Rushing	1	Receiving		1	Pas	ssing		T	Kick	Retu	rns		Pu	nt Ret	urns		tot
Date	Opponent		no.	yds td	lg no.	yds t	d lo	al cmp	o-att-int	yds	td	lg n	i0. y	ds	td	lq	no.	yds	td	lq	off
Sep 01	MIAMI		20	-1 0			1 58	4 1	2-54-2	313		58		92	0	26	0	0	0	0	312
Sep 08	UCF		23	103 0			2 35	5 2	5-41-3	249		35		82	0	33	1	7	0	7	352
Sep 15	CALIFORNIA		41	224 3			1 36		7-38-1	288		36		74	0	32	1	-9	0	0	512
Sep 22	UAB		34	144 0	13 28	259	0 32	2 2	8-46-1	259	0	32	3	67	0	35	3	42	1	20	403
Sep 29	at Michigan State		22	34 0	8 22		1 35		2-42-0	269	1	35	4 1	02	0	34	1	10	0	10	303
			140	504 3	81 134	1378	5 58	3 134	-221-7	1378	5	58 2	20 4	17	0	35	6	50	1	20	1882
Ohio Sta	ite		218	1121 14	65 81	970	8 72	2 81	-130-3	970	8	72	8 1	68	0	26	7	43	0	16	2091
Games	played: 5																				
	rush: 3.6																				
	catch: 10.3																				
	ficiency: 114.14																				
Kick ret	avg: 20.9																				
	avg: 8.3																				
All purp	ose avg/game: 470.4																				
Total of	fense avg/gm: 376.4																				
			Т	ackles		Sack	s	Fumble	e	Pass	s Defe	ense		Blk	d	PAT	F Atter	mpts			
Date	Opponent	ua	а	total	tfl-yds				r-yds	int-yds			rup	kic	k		k rus	sh r		saf	pts
Sep 01		50	32	82	7.0-32	3.0-2		1	0-0	0-0		0	4		0	1-		0	0	0	10
Sep 08		45	42	87	6.0-21	1.0-	-	1	2-0	1-3		0	2	(	0	1-		0	0	0	16
	CALIFORNIA	30	26	56	3.0-11	1.0-		1	0-0	1-0		0	0	(	0	4-		0	0	0	28
Sep 22		35	22	57	4.0-20	2.0-1		0	0-0	0-0		0	3		1	0-		0	0	0	15
Sep 29	at Michigan State	40	30	70	4.0-17	1.0-		3	2-0	1-0		1	4		0	1-		0	0	0	16
		200	152	352	24.0-101	8.0-5		6	4-0	3-3		1	13		1	7-	-	0	0	0	85
Ohio Sta	ite	193	162	355	20.0-124	12.0-10	6	3	2-1	7-69	)	6	30		3	20-2	!1	2	0	0	168
					Pur	nting				1	I	Field C	Goals					Kicko	offs		
Date	Opponent	no.	yds	s avg	long	blkd	tb	fc	50+	i20	m	d-att	long	blk	d	no.	yds	5	avg	tb	ob
Sep 01	MIAMI	9	334	4 37.1	51	0	1	4	1	2		1-2	22	(	0	3	183	86	51.0	1	0
Sep 08	UCF	2	78	3 39.0	44	0	0	1	0	1		1-1	28	(	0	4	247	1 6	1.8	1	1
Sep 15	CALIFORNIA	5	216	6 43.2	57	0	1	0	2	2		0-3	0	(	0	5	323	86	6.4	3	0
Sep 22		3	93	3 31.0	44	0	1	1	0	1		3-4	54	(	0	4	256		64.0	3	0
Sep 29	at Michigan State	6	277			1	2	1	4	3		3-4	50		0	5	317		3.4	3	1
		25	998			1	5	7	7	9	8	3-14	54	(	0	21	1326		3.1	11	2
Ohio Sta	ate	28	1126	6 40.2	55	1	2	12	2	8		2-2	26	(	0	30	1864	1 6	2.1	10	0

# Ohio State Red-Zone Results (as of Sep 30, 2012) All games

## Ohio State Inside Opponent Red-Zone

				Times	Times	Total		Rush	Pass	FGs	Failed to score inside RZ					
Date	Opponent		Score	In RZ	Scored	Pts	TDs	TDs	TDs	Made	FGA	Down	Int	Fumb	Half	Game
Sep 01, 2012	MIAMI	W	56-10	7	5	35	5	4	1	0	0	1	0	0	1	0
Sep 08, 2012	UCF	W	31-16	4	4	24	3	2	1	1	0	0	0	0	0	0
Sep 15, 2012	CALIFORNIA	W	35-28	2	2	15	2	0	2	0	0	0	0	0	0	0
Sep 22, 2012	UAB	W	29-15	4	4	29	4	4	0	0	0	0	0	0	0	0
Sep 29, 2012	at Michigan State	W	17-16	2	2	10	1	1	0	1	0	0	0	0	0	0
	Totals			19	17	113	15	11	4	2	0	1	0	0	1	0

17 of 19 (89.5%)

# Opponents Inside Ohio State Red-Zone

				Times	Times	Total		Rush	Pass	FGs	Failed to score inside RZ					
Date	Opponent		Score	In RZ	Scored	Pts	TDs	TDs	TDs	Made	FGA	Down	Int	Fumb	Half	Game
Sep 01, 2012	MIAMI	W	56-10	2	1	3	0	0	0	1	1	0	0	0	0	0
Sep 08, 2012	UCF	W	31-16	5	3	16	2	0	2	1	0	0	1	0	1	0
Sep 15, 2012	CALIFORNIA	W	35-28	3	2	14	2	1	1	0	1	0	0	0	0	0
Sep 22, 2012	UAB	W	29-15	1	1	3	0	0	0	1	0	0	0	0	0	0
Sep 29, 2012	at Michigan State	W	17-16	1	1	3	0	0	0	1	0	0	0	0	0	0
	Totals			12	8	39	4	1	3	4	2	0	1	0	1	0

8 of 12 (66.7%)

# Ohio State By-Quarter Statistics (as of Sep 30, 2012) All games

# **3rd-Down Conversions**

Date	Opponent		Score	Overall		1st Q	1st Qtr		2nd Qtr		3rd Qtr		4th Qtr		ne
Sep 01, 2012	MIAMI	W	56-10	9-17	52.9	0-4	0.0	5-5	100.0	0-4	0.0	4-4	100.0		
Sep 08, 2012	UCF	W	31-16	6-12	50.0	0-1	0.0	3-5	60.0	2-3	66.7	1-3	33.3		
Sep 15, 2012	CALIFORNIA	W	35-28	5-15	33.3	2-4	50.0	1-3	33.3	0-4	0.0	2-4	50.0		
Sep 22, 2012	UAB	W	29-15	3-10	30.0	0-3	0.0	1-1	100.0	0-2	0.0	2-4	50.0		
Sep 29, 2012	at Michigan State	W	17-16	6-13	46.2	2-4	50.0	1-2	50.0	2-3	66.7	1-4	25.0		
	Ohio State			29-67	43.3	4-16	25.0	11-16	68.8	4-16	25.0	10-19	52.6	0-0	0.0
	Opponents			29-81	35.8	6-22	27.3	5-16	31.2	11-23	47.8	7-20	35.0	0-0	0.0

# 4th-Down Conversions

Date	Opponent		Score	Over	Overall		1st Qtr		2nd Qtr		3rd Qtr		2tr	Overtin	ne
Sep 01, 2012	MIAMI	W	56-10	1-1	100.0	0-0	0.0	0-0	0.0	1-1	100.0	0-0	0.0		
Sep 08, 2012	UCF	W	31-16	1-2	50.0	0-1	0.0	1-1	100.0	0-0	0.0	0-0	0.0		
Sep 15, 2012	CALIFORNIA	W	35-28	0-0	0.0	0-0	0.0	0-0	0.0	0-0	0.0	0-0	0.0		
Sep 22, 2012	UAB	W	29-15	0-0	0.0	0-0	0.0	0-0	0.0	0-0	0.0	0-0	0.0		
Sep 29, 2012	at Michigan State	W	17-16	0-0	0.0	0-0	0.0	0-0	0.0	0-0	0.0	0-0	0.0		
	Ohio State			2-3	66.7	0-1	0.0	1-1	100.0	1-1	100.0	0-0	0.0	0-0	0.0
	Opponents			1-8	12.5	0-2	0.0	0-0	0.0	1-4	25.0	0-2	0.0	0-0	0.0

# Time of Possession

Date	Opponent		Score	Overall	1st Qtr	2nd Qtr	3rd Qtr	4th Qtr	Overtime
Sep 01, 2012	MIAMI	W	56-10	31:26	5:53	9:41	6:46	9:06	
Sep 08, 2012	UCF	W	31-16	33:16	7:21	10:41	6:12	9:02	
Sep 15, 2012	CALIFORNIA	W	35-28	24:50	5:30	5:51	6:38	6:51	
Sep 22, 2012	UAB	W	29-15	26:05	6:28	6:26	4:31	8:40	
Sep 29, 2012	at Michigan State	W	17-16	30:27	7:41	7:56	6:40	8:10	
	Ohio State		Total	146:04	32:53	40:35	30:47	41:49	0:00
			Avg.	29:12	6:34	8:07	6:09	8:21	0:00
	Opponents		Total	153:56	42:07	34:25	44:13	33:11	0:00
			Avg.	30:47	8:25	6:53	8:50	6:38	0:00