

Nebraska Media Relations + One Memorial Stadium + Lincoln, NE 68588-0123 + Phone: (402) 472-2263 + sportsinfo@huskers.com

2010 NEBRASKA SCHEDULE

<u>Date</u>	Opponent (TV)	<u>Time/Result</u>
Sept. 4	Western Kentucky (FSN PF	V) W, 49-10
Sept. 11	Idaho (FSN PPV)	W, 38-17
Sept. 18	at Washington (ABC)	W, 56-21
Sept. 25	South Dakota State (FSN P	PV) W, 17-3
Oct. 7	at Kansas State (ESPN)	W, 48-13
Oct. 16	Texas (ABC)	2:30 p.m.
Oct. 23	at Oklahoma State (ABC)	2:30 or 7 p.m.
Oct. 30	Missouri	TBD
Nov. 6	at Iowa State	TBD
Nov. 13	Kansas	TBD
Nov. 20	at Texas A&M	TBD
Nov. 26	Colorado (ABC)	2:30 p.m.
Dec. 4	Big 12 Championship (ABC) 7 p.m.
All times (Central and subject to chang	e

TELEVISION

ABC-HD Sean McDonough, Play-by-Play Matt Millen, Analyst Quint Kessenich, Sidelines

RADIO

Husker Sports Network Greg Sharpe, Play-by-Play Matt Davison, Color Lane Grindle, Sidelines

INTERNET Huskers.com

Husker Sports Network free audio Live stats, blog, game-day information, photos

OTHER

Satellite Radio Sirius Channel 125, XM 241 (Nebraska)

Westwood One Radio Network John Tautges, Play-by-Play Terry Donahue, Analyst

A NUMBERS GAME

11.3

Nebraska's average yards per play against Kansas State-a new school record. The Huskers totaled 587 yards on just 52 snaps, an average of 11.288 yards per play, breaking the previous record of 11.286 yards per play at Minnesota in 1983 (790 yards on 70 snaps). Nebraska also nearly broke the single-game yards per rush average at Kansas State. NU averaged 10.74 yards on 42 rushes, just shy of the 10.82 yards per rush at Minnesota in 1983.

Record: 5-0, 1-0 **Rankings:** Coaches-4 Last Game:

def. Kansas State, 48-13 Coach: Bo Pelini Career/NU Record: 25-8/3rd year vs. UT: 0-1

HUSKERS

AP-5

GAME 6: NEBRASKA VS. TEXAS Oct. 16, 2010 | MEMORIAL STADIUM LINCOLN, NEB. | 2:30 P.M. GAME INFORMATION Television: ABC-HD Radio: Husker Sports Network Series Record: Texas leads, 9-4 Capacity: 81,091 (308th consecutive sellout) Surface: Fieldturf

Special Events: 1970 National Championship **Team Reunion**



LONGHORNS

Record: 3-2, 1-1 Rankings: Coaches, AP-RV Last Game: lost to Oklahoma, 28-20 Coach: Mack Brown Career/UT Record: 217-103-1/27th season 131-29/13th season vs. NU: 7-1

THE MATCHUP

Nebraska returns to Lincoln for its Big 12 home opener taking on Texas in a rematch of the 2009 Big 12 Championship Game. The matchup of two of college football's heavyweights will be televised regionally on ABC, with kickoff set for 2:30 p.m. (CDT). Other parts of the country will be able to see the game on ESPN-HD.

The Huskers head into the contest with a 5-0 record and a 1-0 conference mark after a 48-13 dismantling of Kansas State last Thursday evening in Manhattan. Nebraska rolled up 451 rushing yards for its highest rushing total in nine seasons, and guarterback Taylor Martinez continued the explosive start to his career with four rushing touchdowns. The victory helped Nebraska move up to No. 4 in the USA Today Coaches Poll and fifth in the Associated Press poll, Nebraska's highest ranking since the end of the 2001 season.

Texas heads to Lincoln with a 3-2 overall mark and a 1-1 record in Big 12 Conference play. The Longhorns opened the year with three straight wins, but suffered back-to-back losses to UCLA and Oklahoma before taking a week off this past weekend. The consecutive losses led to the 'Horns falling out of the national rankings for the first time since 2000.

THE SERIES

Texas owns a 9-4 all-time edge in the series between the two schools, including an 8-1 advantage since the formation of the Big 12 Conference in 1996. Texas has won all three meetings in Lincoln since 1998, with the three victories by a total of nine points. In fact, six of UT's eight wins over Nebraska since 1996 have been by four or fewer points.

THE COACHES

Nebraska: Bo Pelini (Ohio State, '90) owns a 25-8 record in his third season. Pelini has guided NU to nine or more wins in each of his first two seasons as head coach, joining Bob Devaney, Tom Osborne and Frank Solich in accomplishing that feat. Pelini is the first coach in Big 12 history to guide his team to at least a share of division titles in each of his first two seasons.

Texas: Mack Brown (Florida State, '74) is in his 13th season as the Texas coach and his 27th season overall as a collegiate head coach. Brown has a 131-29 record with the Longhorns, including the 2005 national championship and a pair of Big 12 crowns. Brown has guided Texas to a 7-1 record against Nebraska.

NEBRASKA FOOTBALL

Nebraska is 832-341-40 all-time, one of just eight schools with 800 all-time victories + Nebraska has won five national championships (1970, 1971, 1994, 1995, 1997). • The Cornhuskers have won 43 conference championships. • Nebraska's 46 all-time bowl appearances rank fifth nationally. • Since 1970, Nebraska has 398 wins, 25 more than any other school.
 Nebraska's 98 football Academic All-Americans lead the nation.
 The Huskers have had 107 All-Americans in school history.





NEBRASKA-KSU STAT WRAP

Team Stats	NU	KSU
First Downs	21	20
Rushes-Yards	42-451	44-180
Passes	6-10-0	19-27-1
Passing Yards	136	135
Total Offense	587	315
3rd-Down Conversions	4-of-9	8-of-18
Turnovers	0	1
Penalties	6-48	4-30
Sacks	2-9	1-9

NU Rushing Leaders

Taylor Martinez–15 carries, 241 yards, 4 TD Roy Helu Jr.–8 carries, 110 yards, TD Rex Burkhead–11 carries, 57 yards **NU Passing Leader**

Martinez-5-7-0, 128 yards, 79-yard TD pass NU Receiving Leader

Kyler Reed–1 reception, 79-yard TD

NU Defensive Leaders

Lavonte David–10 UT, 6 AT, 16 TT, 2-9 TFL, 1-7 sack DeJon Gomes–7 UT, 5 AT, 12 TT, TFL, QB hurry, fumble caused Cameron Meredith–3 UT, 4 AT, 7 TT, 0.5-1 sack, QB hurry Prince Amukamara–2 UT, 4 AT, 6 TT, 2 PBU **NU Special Teams Leaders**

Alex Henery–2-2 FG (39, 40), 6-6 PAT, 49.5 yard punt average

2010 BIG 12 STANDINGS

North Division

	Records	5	
Team	Big 12	Overall	Next Game
Nebraska	1-0	5-0	Texas
Missouri	1-0	5-0	at Texas A&M
Kansas St.	1-1	4-1	at Kansas (10/14)
lowa St.	1-1	3-3	at Oklahoma
Colorado	0-1	3-2	Baylor
Kansas	0-1	2-3	Kansas State (10/14)

South Division

Records

Team	Big 12	Overall	Next Game
Oklahoma	1-0	5-0	Iowa State
Oklahoma St.	1-0	5-0	at Texas Tech
Baylor	1-1	4-2	at Colorado
Texas	1-1	3-2	at Nebraska
Texas Tech	1-2	3-2	Oklahoma State
Texas A&M	0-1	3-2	Missouri

2010 Nebraska Non-Conference Opponents

Team	Record	Next Game
Western Kentucky	0-5	LaMonroe
Idaho	3-2	at La. Tech
Washington	2-3	Oregon State
South Dakota State	1-4	at Southern Illinois

NOTING GAME 5...NEBRASKA 48, KANSAS STATE 13

Nebraska improved to 5-0 for the first time since 2003. The win was also Nebraska's sixth straight over Kansas State, and Nebraska improved to 6-0 in Thursday night ESPN games.

▶ Nebraska won its sixth straight road game, NU's longest road winning streak since winning 10 straight road games from 1996 to 1998. NU has also won six straight road games in the Big 12 Conference, all by at least eight points. That streak is the longest for NU since an eight-game streak in 1996 and 1997.

Nebraska allowed just 13 points, marking the 13th straight Nebraska opponent to score 21 or fewer points, the longest streak in the nation.

▶ Nebraska redshirt freshman quarterback **Taylor Martinez** carried the ball 15 times for 241 yards, including a 14yard touchdown run to open the scoring in the first quarter, a 35-yard TD run in the second quarter, an 80-yard TD in the third quarter and a 41-yarder in the fourth quarter. The 80-yard run was his second 80-yard TD run in the past three games.

▶ The 241 rushing yards by Martinez were the eighth-most in school history and the 34th 200-yard rushing game in NU history. He set a single-game rushing record for a Nebraska quarterback, bettering Jammal Lord's 234 yards against Texas in 2002. The 200-yard rushing day was the first by an NU player since Marlon Lucky had 233 yards against Nevada in 2007, and it is the most yards by any Husker since Calvin Jones' school-record 294 yards at Kansas in 1991 as a redshirt freshman. Martinez owns four of the top 12 rushing efforts by a Nebraska freshman, including the top four among freshmen quarterbacks.

• Martinez's four-TD game marked the first time NU has had a player rush for four touchdowns since true freshman David Horne rushed for four touchdowns at Texas A&M in 2002.

• Martinez also completed 5-of-7 passes for 128 yards, and a 79-yard touchdown pass to tight end Kyler Reed. The Martinez to Reed connection was Nebraska's longest pass play since Jammal Lord connected with Matt Herian for an 80-yard touchdown pass against Colorado in 2002. It was the ninth-longest pass play in school history.

▶ Martinez accounted for a Nebraska freshman record 369 yards of total offense. His total offense mark surpassed Calvin Jones' 294 total offensive yards at Kansas in 1991. The 369 yards of total offense ranks in a tie for 11th in school history. Martinez has had at least 263 yards of total offense in four of five games this season.

▶ Senior I-back **Roy Helu Jr.** rushed for 110 yards on eight carries, marking his third 100-yard rushing game this season and the 10th of his career. Helu Jr. increased his career rushing total to 2,574 yards and moved up three spots to 11th on the NU career rushing list. Helu's 68-yard touchdown run in the third quarter was a career-long rush.

• Nebraska rushed for 451 yards as a team, its first 400-yard rushing game since putting up 413 against Nevada in 2007, and the most since posting 641 yards at Baylor in 2001. It marked NU's first 400-yard rushing game in conference play since 2001.

• Nebraska senior **Mike McNeill** pushed his career receptions total to 67, setting an NU tight end record, surpassing the previous record of 65 by Matt Herian from 2002 to 2006. Although McNeill is lining up at receiver this season, he spent his first three seasons as a tight end and accumulated 61 of his career receptions at that position.

• Nebraska junior linebacker Lavonte David finished with 16 tackles, marking his third double-figure tackle game of the season.

- > Nebraska senior safety DeJon Gomes had a career-high 12 tackles, including a TFL and also forced a fumble.
- ▶ Nebraska had four scoring drives of five plays or less and has 17 scoring drives of five plays or less this season.

Nebraska did not allow a K-State player to account for 300 yards of total offense, marking the 22nd straight game NU has not allowed an opposing player to reach 300 yards of total offense.

Nebraska allowed just 135 passing yards, the fourth time in five games the Husker defense has allowed 135 or fewer passing yards. NU also intercepted a pass for the ninth straight game.

INSIDE THE CORNHUSKERS' 2010 SCHEDULE

Date Opponent Time/Result TV SeriesLast Meeting (Site)/Notes
Sept. 4 Western Kentucky W, 49-10 FSN PPVNU, 1-0Martinez rushes for 127 yards and 3 TD/NU gains 536 total yards to win 25th straight opener
Sept. 11 Idaho
Sept. 18 at Washington W, 56-21ABCNU, 4-3-1 NU posts highest point total in non-conference road game since 1986/383 rushing yards
Sept. 25 South Dakota State W, 17-3 FSN PPVNU, 2-0Huskers hold eight home opponent in 10 games to 10 or fewer points/David 19 tackles
Oct. 7 at Kansas State W, 48-13ESPNNU, 78-15-2 NU rushes for 451 yards/Martinez NU QB record 241 rushing, NU frosh record 369 total offense
Oct. 16 Texas
Oct. 23at Oklahoma State 2:30 or 7 p.m ABCNU, 36-5-12007, OSU 45-14 in Lincoln/NU seeking first win in Stillwater since 199515-3-1 all-time at OSU
Oct. 30 MissouriTBDTBDTBD
Nov. 6 at Iowa State
Nov. 13 Kansas
Nov. 20 at Texas A&M
Nov. 26 Colorado
Dec. 4 Big 12 Championship 7 p.mABC

GAME 6 VS. TEXAS



NOTING PELINI

Born: Dec. 13, 1967 Hometown: Youngstown, Ohio Wife: Mary Pat Children: Patrick, Kate and Caralyn High School: Cardinal Mooney, 1986 College: Ohio State, 1990

Playing Experience 1987-90, Ohio State, free safety

Coaching Experience Nebraska, 2008-present Head Coach	N
LSU, 2005-07 defensive coordinator	Ô
Oklahoma, 2004 co-def. coordinator, defensive backs	Q
Nebraska, 2003 defensive coordinator, interim head coach for Alamo Bowl	N
Green Bay Packers, 2000-02 linebackers	C
New England Patriots, 1997-99 linebackers	
San Francisco 49ers, 1994-96 assistant secondary	Ş
Cardinal Mooney High School, 1993 quarterbacks	
lowa, 1991 graduate assistant	(f)

NU UNDER PELINI

0

verall	25-8
vs. AP Ranked Teams	3-5
vs. AP Top 10 Teams	0-4
vs. Unranked Teams	22-3
vs. Big 12 Teams	12-6
Home	14-4
Road	8-3
Neutral	3-1
In August	1-0
In September	9-2
In October	5-4
In November	7-1
In December	2-1
In January	1-0
When Rushing for 200 or more yards	12-2
When Rushing for 300 or more yards	5-0
When Passing for 200 or more yards	
When Passing for 300 or more yards	6-1
When NU player rushes for 100 yards	13-2
When NU has two 100-yard rushers	3-0
When NU player has 100 yards receiving	
When Opponent has 100 Yd. Rusher	4-2
When Scoring 35 or More Points	14-0
When Holding Opponent to 10 Pts. or less	12-1
When forcing three or more turnovers	
When Nebraska scores first	
When Nebraska leads at halftime	19-1
When Nebraska trails at halftime	
When Nebraska is tied at halftime	3-0
Games decided by 11 points or more	
Games decided by 10 or less	6-4
Games decided by 7 or less	
Games decided by 3 or less	0-3
Overtime games	0-1



NEBRASKA HEAD COACH BO PELINI

Bo Pelini is in his third season as Nebraska's head coach and owns a 25-8 record with the Huskers. Pelini has helped Nebraska to at least a share of the Big 12 North title in each of his first two seasons, becoming the first coach in the history of the Big 12 to win at least a share of a division title in each of his first two seasons.

HUSKERS.COM

Pelini took charge of the Huskers after a highly successful five-year run as a collegiate defensive coordinator, including orchestrating NU's defensive efforts in 2003. Pelini picked up his first college head coaching victory as NU's interim coach in the 2003 Alamo Bowl against Michigan State.

Following his one season at Nebraska, Pelini served as the co-defensive coordinator at Oklahoma in 2004, helping the Sooners to the Big 12 title and BCS title game. He then followed with three seasons as the defensive coordinator at LSU. With the Tigers, Pelini led three consecutive defenses to No. 3 national rankings in total defense. He culminated his time in Baton Rouge by helping the Tigers to the 2007 national championship.

In addition to his five seasons at the collegiate level, Pelini coached in the NFL for nine seasons, serving three years each with the San Francisco 49ers, New England Patriots and Green Bay Packers. Pelini was a team captain and four-year letterman as a safety at Ohio State from 1987 to 1990.

PELINI STACKS UP WELL WITH PEERS

In guiding Nebraska to a 25-8 record in his first three seasons, Pelini put himself in some impressive company. Pelini is the fourth Nebraska head coach to win nine games in each of his first two seasons with the Cornhuskers.

The others to reach that win plateau were Bob Devaney, Tom Osborne and Frank Solich.

Pelini's nine victories in 2008 tied for the most among 18 coaches in their first season at their respective school. Among first-time head coaches, Pelini's victory total was the best in the nation. Pelini's 19 victories in his first two seasons are second among the hiring class of 2008.

> Pelini was just the eighth BCS Conference (since 1998) first-time head coach to post nine or more victories in his first season. He was just the second first-year head coach in that span to win nine games after inheriting a team with a losing record the previous year.

Pelini Continues Defensive Accomplishments at Nebraska

Pelini has led an amazing defensive turnaround at Nebraska. The 2008 Nebraska defense was one of the nation's most improved units. In his first season, Pelini helped Nebraska finish second in the Big 12 in total defense, a year after the Huskers were 100th or worse in nearly every defensive category. Last fall, Nebraska was dominant on defense and its improvement was just as impressive. The Huskers led the nation in total defense and had the nation's best scoring defensive improvement (18.1 ppg).

With Pelini's previous track record, the success of his Nebraska defenses is no surprise.

> Pelini led the 2003 Blackshirts to impressive numbers. NU had a school-record 47 takeaways, including a Big 12-record 32 interceptions, and finished second nationally in scoring defense, first in pass efficiency defense and 11th in total defense.

Pelini guided LSU defenses to No. 3 national finishes in total defense each of his three seasons in Baton Rouge.

In 99 games as a collegiate coach, Pelini's defenses have posted 10 shutouts, held the opposition to seven points or less 34 times and to 20 points or less 65 times.

> Pelini-led defenses have 205 total takeaways, including two top-three national rankings.

STAFF RETURNS INTACT FOR THIRD STRAIGHT SEASON

Nebraska was long known for coaching staff continuity under Hall of Fame Coaches Bob Devaney and Tom Osborne. Third-year Head Coach Bo Pelini appears to embrace that same philosophy. NU is in its third straight season with its staff intact in 2010, as all nine full-time assistants enter at least their third season on the Husker sideline.

Nebraska is one of only nine schools nationally to have the same full-time coaching staff for at least the past three years, including only Baylor and Texas in the Big 12. Prior to last season, Nebraska had not had its full coaching staff remain the same from one season to the next since 2001 to 2002 when Frank Solich's staff was unchanged.

Pelini's staff had extensive ties to Nebraska and the Big 12 prior to the 2008 season. Every member of the Husker coaching staff had prior experience in the Big 12 before joining forces for the Huskers.

NEBRASKA COACHING STAFF



DEFENSE



Shawn Watson Off. Coord./QB 5th Year-Press Box

Running Backs 3rd Year-Press Box

Linebackers

3rd Year-Field









John Papuchis

DE/Spec. Teams Coor.

3rd Year-Press Box





Asst. HC/Secondary

3rd/4th Season-Press Box

Barney Cotton



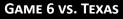
Strength Coach

Ted Gilmor

Asst. HC/WR/RC

6th Year-Field

3rd Year



Def. Coord./DL

3rd Year-Field

NEBRASKA FOOTBALL GAME NOTES



Texas began the year with a top-five preseason ranking and started 3-0 following a road win at Texas Tech. But the Longhorns have lost their last two games, being upset by unranked UCLA at home on Sept. 25 and losing the Red River Rivalry to No. 8 Oklahoma, 28-20, two weeks ago. With the back-to-back losses, Texas fell out of the top 25 for the first time since 2000, ending a streak of 162 consecutive weeks in the rankings. The Longhorns were off last weekend.

After losing only once in both the 2008 and 2009 seasons, Texas has already

TEXAS FACTS

Location: Austin, Texas Nickname: Longhorns Enrollment: 50,170 Colors: Burnt Orange & White Conference: Big 12 Stadium: Darrel K Royal/Memorial Stadium Capacity: 100,119 Series Record: Texas leads, 9-4-0 Head Coach: Mack Brown Alma Mater (Year): Florida State (1974) Record at Texas: 131-29 (13 seasons) Career Record: 217-103 (27 seasons) Record vs. Nebraska: 7-1

TEXAS SCHEDULE (3-2)

Sept. 4	vs. Rice	W, 34-1
Sept. 11	Wyoming	W, 34-7
Sept. 18	at Texas Tech	W, 24-14
Sept. 25	UCLA	L, 12-34
Oct. 2	vs. No. 8 Oklahoma	L, 20-28
Oct. 16	at No. 5 Nebraska	2:30 p.m
Oct. 23	Iowa State	TBA
Oct. 30	Baylor	TBA
Nov. 6	at Kansas State	TBA
Nov. 13	Oklahoma State	TBA
Nov. 20	Florida Atlantic	TBA
Nov. 25	Texas A&M	7 p.m.

suffered its most losses since a 10-3 campaign in 2007. The Longhorns are looking to avoid their first three-game losing streak since 1999 on Saturday.

Texas boasts one of the nation's top defenses, as the Longhorns rank in the top 10 nationally in sacks, tackles for loss and total defense, while ranking 11th against the pass and 23rd against the run. But UT is only 40th in scoring defense, allowing an average of 20.0 points per game.

Part of the reason for that number has been turnovers. The Longhorns have turned the ball over 12 times while forcing only seven turnovers. Offensively, Texas does not rank in the top 50 in either rushing or passing offense, and the Longhorns rank 74th in total offense and 79th in scoring offense.

SERIES HISTORY

Texas leads the all-time series with Nebraska, 9-4. The Longhorns

have won five straight in the series and own an 8-1 advantage over the Huskers since the inception of the Big 12 Conference. The five-game losing streak to Texas marks Nebraska's longest losing streak against any opponent since losing six straight to Oklahoma from 1972 to 1977. It is also the fourth-longest losing streak against a conference opponent in Nebraska history. The Longhorns have won four straight in Lincoln, owning a 4-1 all-time advantage at Memorial Stadium, including a 3-0 mark as conference opponents.

Despite Texas' success in the series, the games have generally been close. The teams have met nine times as conference opponents with an average score of 23-19 in favor of the Longhorns. Six of those nine games have been decided by four points or less, with Texas winning every time.

In the three most recent meetings, Texas has come from behind in the fourth quarter to pull out a victory. In 2006, No. 5 Texas forced a late fumble and kicked a 22-yard field goal with 23 seconds remaining to beat the Huskers, 22-20, in Lincoln. The next season, unranked Nebraska led 17th-ranked Texas by eight early in the fourth quarter, only to see Jamaal Charles break off touchdown runs of 25, 86 and 40 yards in a nine-minute span to rally for a 28-25 win. Then in last year's Big 12 Championship Game, No. 22 Nebraska took a two-point lead with 1:44 remaining, only to see No. 3 Texas kick a game-winning field goal as time expired.

TEXAS HEAD COACH MACK BROWN

GAME 6 VS. TEXAS

Mack Brown owns the best winning percentage of any coach in Texas history and is only the second Longhorn coach ever to win 100 games at the school. A two-time national coach of the year, Brown has guided UT to nine consecutive 10-win seasons, the longest active streak in the country, and the second-longest streak in NCAA history.

The 2009 Big 12 Coach of the Year, Brown owns a 131-29 record at Texas. He has won at least nine games in each of his first 12 seasons at the school. Overall, Brown has produced 14 consecutive nine-win seasons as a head coach, dating back to a pair of 10-win campaigns in his final two seasons at North Carolina in 1996 and 1997.

Brown spent 10 seasons at UNC, posting a 69-46-1 record. He also coached Tulane to an 11-23 record in three seasons as head coach from 1985 to 1987.





(5-0, 1-0 Big 12)

Texas Longhorns (3-2, 1-1 Big 12)

STATISTICAL COMPARISON

Category (per game)	NU	UT	Big 12	Big 12	Natl.	Natl.
Rushing Offense	337.6	129.8	1st	10th	2nd	82nd
Passing Offense	156.8	230.2	11th	7th	106th	53rd
Total Offense	494.4	360.0	2nd	9th	7th	71st
Scoring Offense	41.6	24.8	2nd	10th	9th	80th
Rushing Defense	147.0	104.0	7th	2nd	57th	19th
Pass Efficiency Defense	83.06	117.03	1st	5th	1st	39th
Pass Defense	128.0	150.2	1st	2nd	1st	t-8th
Total Defense	275.0	254.2	2nd	1st	12th	6th
Scoring Defense	12.8	20.0	2nd	4th	4th	36th
Net Punting	37.3	36.54	6th	9th	45th	57th
Punt Returns	9.9	9.75	2nd	3rd	41st	42nd
Kickoff Returns	23.8	19.06	5th	11th	37th	104th
Turnover Margin	0.6	-1.0	6th	10th	29th	t-106th
Sacks	2.2	3.4	6th	1st	50th	9th
Tackles For Loss	4.0	9.2	12th	1st	108th	2nd
Sacks Allowed	1.4	1.6	3rd	5th	t-39th	46th

TEXAS STATISTICAL LEADERS

TEXAS STATISTICA		EKS				
Rushing	G	Att.	Yards	YPC	TD	Avg./G
Foswhitt Whittaker, RB	5	47	234	5.0	2	46.8
Cody Johnson, RB	4	43	146	3.4	3	36.5
D.J. Monroe, RB	5	11	130	11.8	1	26.0
Passing	Comp.	Att.	Pct.	Int.	Yards	TD
Garrett Gilbert, QB	114	180	63.3	5	1,151	4
Receiving	G	No.	Yards	Avg.	TD	Avg./G
James Kirkendoll, WR	5	23	288	12.5	1	57.6
Marquis Goodwin, WR	5	17	171	10.1	0	34.2
Foswhitt Whittaker, RB	5	17	76	4.5	0	15.2
Mike Davis, WR	4	16	133	11.4	2	45.8
Malcolm Williams, WR	5	14	204	14.6	0	40.8
Tackles	G	UT	AT	TT	TFL	Sacks
Keenan Robinson, LB	5	29	21	50	4	1.0
Emmanuel Acho, LB	5	23	17	40	7	2.0
Eddie Jones, DE	5	19	11	30	8	4.0
Kenny Vaccaro, S	5	21	7	28	1	0.0
Blake Gideon, S	5	18	9	27	1	0.0
Punt Returns	No.	Yards	Avg.	TD	Long	
	9	<u>69</u>	<u> </u>		<u>25</u>	
Aaron Williams, CB	9 7			0		
Curtis Brown, CB	/	87	12.4	0	32	
Field Goals	Att.	Made	Pct.	Blkd.	Long	
Justin Tucker, PK/P	11	9	81.8	0	51	
Dunte	No	Varda	A.1.0	Dilid	Long	
Punts	<u>No.</u>	Yards	<u>Avg.</u>	Blkd.	Long	
John Gold, P	13	557	42.8	0	62	
Justin Tucker, PK/P	10	383	38.3	0	48	

800-WIN CLUB

Nebraska is one of eight programs with 800 all-time victories, joining Michigan, Notre Dame, Texas, Ohio State, Penn State, Alabama and Oklahoma. Nebraska's 832 all-time victories is fourth nationally.

1.	Michigan	882	
2.	Texas	848	
3.	Notre Dame	840	
4.	Nebraska	832	
5.	Ohio State	825	
6.	Alabama	818	
7.	Penn State	814	
8.	Oklahoma	804	

Nebraska is in its 121st season of college football, and owns an 832-341-40 all-time record in 1,213 games (.702).

▶ Since the first season of Nebraska football in 1890, Husker teams have won 11 or more games 12 times, including seven times since 1993.

▶ Nebraska has won 12 or more games seven times, including three seasons with 13 wins (1971, 1994, 1997).

▶ NU (702), Michigan (705), Alabama (728) and Notre Dame (736) were the only programs to win 700 games in the 1900s.

NATION'S BEST SINCE '70

Nebraska easily ranks as the nation's winningest program since the start of the 1970s, when Bob Devaney guided NU to back-to-back national titles in 1970 and 1971. During the past four decades, the Huskers have compiled a 398-100-5 record, for a .796 winning percentage in 503 games. NU's 398 wins in that time period are 25 more than any other school since 1970.

1.	Nebraska	398
2.	Ohio State	373
3.	Oklahoma	369
4.	Michigan	364
5.	Penn State	360

▶ Nebraska has 37 nine-win seasons and 22 10-win seasons since 1970. Nebraska posted its first 10-win season since 2003 last fall, and has posted back-to-back nine-win seasons for the first time since 2000-2001.

▶ Nebraska was the first team in college football history to win 100 or more games in consecutive decades, ranking first in the 1980s (103-20) and second in the 1990s (108-16-1). NU narrowly missed 100 wins in the 1970s (98). Nebraska posted 84 wins in the recently completed decade.

1970 CHAMPIONSHIP TEAM TO HAVE REUNION THIS WEEKEND

More than 50 members of the first Nebraska national championship team will be in Lincoln this weekend for the 40th anniversary of the national title. The group will have a private dinner on Friday evening at the Wick Alumni Center. On Saturday, the team members will take part in the Tunnel Walk and will also be honored on the field at halftime.

The 1970 team won the first of Nebraska's five national championships. Led by Coach Bob Devaney, the Huskers finished 11-0-1, and captured the Associated Press title.

Despite an undefeated record, Nebraska needed to win its bowl game and have both Texas and Ohio State lose to jump from third to first in the Associated Press poll. The Huskers took care of business with a 17-12 win over LSU in the Orange Bowl and both the Longhorns and Buckeyes lost their bowl games, allowing Nebraska to move to the No. 1 spot and claim its first-ever national title.

The Huskers shared the crown that season with Texas, who was the No. 1 team in the United Press International (UPI) poll. That final poll was voted on before the bowl season, when the undefeated Longhorns fell to No. 6 Notre Dame, 24-11, in the Cotton Bowl.

NEBRASKA AND TEXAS SHARE LONG HISTORY OF SUCCESS

Texas and Nebraska rank second and fourth, respectively, in all-time victories and are two of just eight schools to record at least 800 wins in program history. The two schools have combined for nine national championships, 71 conference championships and 95 bowl appearances. Since the start of Big 12 play in 1996, the schools have combined for five league titles and 10 Big 12 Championship appearances.

AMAZING SERIES HISTORY

Arguably no series in college football has had more drama in recent years than the Nebraska-Texas matchups. Since the inception of the Big 12 in 1996, the teams have met nine times, six times in the regular season and

three Big 12 Championship games. Texas holds an 8-1 edge in those contests, but they have not come easy. Texas' average margin of victory in those wins has been just 6.4 points, and six of the victories have come by a combined margin of 17 points.

• Two of Texas' past three victories have come on field goals with less than 25 seconds remaining. In 2006, Texas defeated Nebraska 22-20 on a field goal with 23 seconds left. In last year's Big 12 Championship Game, the Longhorns connected on a field goal as time expired for a 13-12 victory.

HUSKERS LOOK TO EXTEND BIG 12 WIN STREAK

Following a 48-13 win at Kansas State last Thursday, Nebraska has won six straight Big 12 regular-seaon games dating back to last October, when NU lost to lowa State in Lincoln. The six-game winning streak is the longest in the Big 12 and marks only the fourth time that Nebraska has won more than five straight Big 12 games since the formation of the conference in 1996.

The Huskers' last conference win streak of longer than six games came in the 2000 and 2001 seasons when they compiled an eight-game Big 12 winning streak. Nebraska won its final 2000 regular-season game and its first seven conference games of the 2001 campaign.

A victory would also give Nebraska a 2-0 Big 12 record for the first time since 2006 and just the second time in the last nine seasons.

NEBRASKA ATTEMPTING TO SECURE WIN IN CONFERENCE HOME OPENER

Saturday's game will mark Nebraska's Big 12 home opener. The Huskers have won 30 of their past 32 conference home openers - including 12 of 14 in the Big 12 era - but Nebraska has lost its first conference home game in each of the past two seasons.

Nebraska won each of its first 12 Big 12 home openers before losing to Missouri in 2008. That loss snapped Nebraska's 30-game overall winning streak in conference home openers. A loss to Texas Tech in last year's Big 12 home opener marked the first time since the 1967 and 1968 seasons that NU lost its first conference home game in back-to-back seasons. The Huskers haven't lost their first league game at home in three straight seasons since losing three in a row from 1959 to 1961.

• In the Big 12 era (1996 to present), Nebraska has been dominant in its first league game at home. The Huskers have nearly doubled their opponents' point total with a combined score of 457-255. The average score of Nebraska's first Big 12 home games has been 33-18.

• Nebraska's victory at Kansas State was the 34th time in the last 36 years Nebraska has won its overall league opener, including a 13-2 record since the start of the Big 12. Nebraska is now 94-19-2 all-time in conference openers.

HUSKERS HOPE TO STAY UNBEATEN AGAINST LONGHORNS

Nebraska enters Saturday's matchup with a 5-0 record, marking the Huskers' first 5-0 start since 2003. Nebraska remains one of just 13 unbeaten teams in the country, including four Big 12 Conference schools. A victory over Texas on Saturday would give Nebraska its first 6-0 start since the Huskers won their first 11 games of the 2001 season.

• Nebraska has won 11 of its last 12 games overall entering this weekend, with the only loss the one-point setback to Texas in the Big 12 Championship Game. Only Ohio State and Boise State are perfect over their past 12 games.

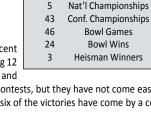
Nebraska's six-game overall win streak is the Huskers' second six-game winning streak under Head Coach Bo Pelini. Nebraska has not trailed at any point in its six-game win streak.

Nebraska will be looking for the 27th 6-0 start in school history, with 19 of those coming since 1962.

NEBRASKA STARTING GAMES STRONG

Led by a quick-strike offense, Nebraska has been accustomed to fast starts this season. The Huskers scored just 3:47 into their season opener against Western Kentucky. A week later against Idaho, Nebraska scored on its opening drive again, with a field goal 7:20 into the game. Then at Washington, Nebraska drove 48 yards in only two plays to take a 7-0 lead just 2:11 into the game. Nebraska did not score until the second quarter against South Dakota State, but put two touchdowns on the board in a span of just 3:45. At K-State, NU scored a touchdown on its first drive, less than nine minutes into the game.

▶ The Huskers have scored on their opening possession in six of their last seven games. During the streak, the Huskers have scored four touchdowns (Arizona in 2009 and Western Kentucky, Washington and Kansas State in 2010) and two field goals (Texas in 2009 and Idaho in 2010).



HUSKERS.COM

<u>Nebraska</u>

832

398

NU-UT BY THE NUMBERS

All-Time Wins

Wins Since 1970



Texas

848

349

4

28

49

25

2

BIG 12 CONFERENCE POW NOMINEES

DIG 12 CONFERENCE I OVV NOWINELS				
Game	Offense	Defense	Sp. Teams	
WKU	Martinez		Paul	
Idaho		Crick	Henery	
UW	Martinez	Hagg	Kinnie	
SDSU				
KSU	Martinez	David	Henery	
UT				
OSU				
MU				
ISU				
KU				
A&M				
CU				

Bold indicates winner

TOP NU RUSHING EFFORTS SINCE 2004

Rk. Game	Yards
1. at Kansas State, 2010	451
2. vs. Nevada, 2007	413
3. at Washington, 2010	383
4. vs. Western Illinois, 2004	363
5. vs. Idaho, 2010	360
6. at Kansas State, 2008	340
7. vs. New Mexico State, 2008	330
8. vs. Troy, 2006	316
9. vs. Western Kentucky, 2010	289
10. vs. Southern Miss, 2004	274

NEBRASKA TOTAL OFFENSE STATS

<u>Year</u>	Total Offense
2001	451.2
2002	373.1
2003	345.0
2004	363.2
2005	320.3
2006	414.6
2007	468.3
2008	450.8
2009	322.8
2010	494.4

NEBRASKA SCORING OFFENSE STATS

<u>Year</u>	Scoring Offense	
2001	37.4	
2002	27.4	
2003	24.8	
2004	25.0	
2005	24.7	
2006	30.6	
2007	33.4	
2008	35.4	
2009	25.1	
2010	41.6	

NEBRASKA RUSHING OFFENSE STATS

<u>Year</u>	<u>Rushing Offense</u>
2001	314.7
2002	268.7
2003	235.6
2004	176.3
2005	96.0
2006	170.5
2007	144.4
2008	169.8
2009	147.1
2010	337.6

HUSKERS.COM

• The Huskers have been especially fast starters on the road, scoring in the first four minutes of the game five times in the past seven games away from Lincoln, in addition to the score less than nine minutes into the game at Kansas State.

• Nebraska has outscored its opponents 38-7 in the first quarter in 2010. Overall, Nebraska has either led or been tied after the first quarter of play in 13 straight games (11 leads, two ties).

▶ The quick scores have afforded Nebraska the luxury of playing with a lead. In fact, the 2010 Huskers have yet to trail, and have only found themselves in scoreless ties. Through five games, Nebraska has been tied at 0-0 for a total of 37:15, and led its opposition for a total of 262:45. When including last year's Holiday Bowl, Nebraska has had a lead for more than 321 of a possible 360 minutes, and has not trailed in those six games.

▶ Forcing turnovers has also been a key part of the quick starts. In nine of the past 12 games, NU has forced a first-half turnover. These turnovers have resulted in seven touchdowns and two field goals.

NEBRASKA CHURNING OUT IMPRESSIVE RUSHING NUMBERS

Nebraska finds itself back among the Big 12 and national leaders in rushing offense. Nebraska is averaging 337.6 rushing yards per game to rank first in the Big 12 and second nationally in rushing.

The Huskers opened the season with 289 rushing yards against Western Kentucky, added 360 yards on the ground against Idaho and pounded Washington for 383 rushing yards. However, NU saved its most powerful running attack for Big 12 play, racking up 451 rushing yards at Kansas State–its most rushing yards in 109 games.

▶ Before its back-to-back 300-yard rushing games in games 2 and 3, NU had not topped 300 rushing yards in consecutive games since late in the 2002 season. NU's five straight 200-yard rushing games to start the season marks the longest streak for the Huskers since posting six straight 200-yard rushing games during the 2002 season.

• Nebraska's 451 rushing yards at Kansas State were its most since posting 641 rushing yards at Baylor in 2001. It also marked just the Huskers' second 400-yard rushing game in the past seven seasons (413 vs. Nevada, 2007).

▶ In thrashing Washington and Kansas State away from Lincoln, Nebraska rushed for more than 300 yards in back-to-back road games for the first time since 2001 when NU topped 300 rushing yards in back-to-back games at Missouri and Baylor.

• Nebraska has produced four of the top nine team rushing efforts since 2004 in the first five games of this season, including the first, third and fifth-best rushing efforts in that stretch.

▶ Nebraska had three players crack the century mark in rushing yards at Washington, as Taylor Martinez, Roy Helu Jr. and Rex Burkhead all surpassed 100 yards. The game marked the fifth time in school history Nebraska has had three players reach 100 rushing yards in the same game, and the first time it has happened since four Husker runners topped 100 yards at Baylor in 2001.

▶ Martinez and Helu Jr. also teamed up to produce double 100-yard rushing games against Idaho and Kansas State. The Idaho game marked the first time since 2006 (Iowa State) NU had a pair of 100-yard rushers in the same game. Nebraska has now had two players rush for 100 yards in the same game 68 times in school history. Nebraska already has had eight 100-yard rushing games this season after having just five each of the past two years and six in 2007.

• On the year, Nebraska is averaging a nation-leading 7.74 yards-per-carry, nearly a yard more than second-place Michigan (6.81 ypc).

HUSKERS SHOWING EXPLOSIVE ABILITY IN ALL PHASES

Nebraska has posted five decisive victories in 2010, and in the process has shown the ability to light up the scoreboard from anywhere on the field.

Quarterback **Taylor Martinez** has been the headliner in an offense that has flashed tremendous big-play ability and finds itself averaging a nation-leading 8.30 yards per play. That is just one of several impressive numbers posted by Nebraska in the first five games.

▶ Nebraska has reached the end zone 28 times in five games. The average length of those 28 touchdown plays has been 34.1 yards, with 15 of those plays covering at least 31 yards.

▶ Including a pair of interception return touchdowns, Nebraska had four scoring plays of 40 yards or more against Idaho, with each of those long scores coming in the second quarter. The four 40+-yard scores marked the first time Nebraska had four touchdowns of at least 40 yards since Nov. 2, 1996 at Oklahoma when NU also had four.

▶ Nebraska showed its lightning-quick scoring ability in a similar way at Washington. The Huskers opened the game with a two-play scoring drive, then scored three times in a span of less than seven minutes to open the second half, with each of those third-quarter scores covering at least 31 yards.

• Nebraska's offensive display at Kansas State was also remarkable. The Huskers had five touchdowns cover at least 35 yards, including scores of 80, 79 and 68 yards. The 79-yard pass play from Taylor Martinez to Kyler Reed was NU's longest pass play in eight seasons. NU set a school record at KSU by averaging 11.3 yards per play.

Through five games, Nebraska has 33 offensive plays from scrimmage of at least 20 yards (21 rush, 12 pass). Last season, Nebraska posted 53 scrimmage plays of 20 yards or more in 14 games.

▶ The Husker offense has found the end zone in five-or-fewer plays on 14 of its 25 touchdown drives, including three one-play scoring drives, three more two-play scoring drives and four three-play touchdown drives. Twelve of the 25 drives have taken less than 2:00 off the clock, including eight touchdown drives using 1:00 or less.

▶ Nebraska's average touchdown drive this season lasts 4.9 plays and covers 67.0 yards in 2:08. The Huskers are averaging 13.6 yards per play during their touchdown drives and a whopping 23.2 yards per play in the 14 touchdown drives of five-or-fewer plays.

▶ Twenty-three of the 25 TD drives have taken less than four minutes. The Huskers' longest touchdown drive of the season came on their final scoring drive at Washington, when it took 5:57 and 11 plays to cover 80 yards. NU had a 5:09 scoring drive against South Dakota State.

NU FROSH SEASON RUSHING YARDS

Rk. Player, Position, Year Yard					
	1.	Ahman Green, IB, 1995	1,086		
	2.	Calvin Jones, IB, 1991	900		
	3.	DeAngelo Evans, IB, 1996	776		
	4.	Taylor Martinez, QB, 2010	737		
	5.	David Horne, IB, 2002	651		
	6.	Monte Anthony, IB, 1974	587		
	7.	Lawrence Phillips, IB, 1993	508		
	8.	Eric Crouch, QB, 1998	459		
	9.	Tommie Frazier, QB, 1992	399		
	10.	Brandon Jackson, IB, 2004	390		

NU FROSH SEASON RUSHING TDS

<u>Rk.</u>	Player, Position, Year	TDs
1.	Calvin Jones, IB, 1991	14
	DeAngelo Evans, IB, 1996	14
3.	Ahman Green, IB, 1995	13
4.	Taylor Martinez, QB, 2010	12

NU QB SEASON RUSHING YARDS

<u>Rk.</u>	Player, Year	Yards
1.	Jammal Lord, 2002	1,412
2.	Eric Crouch, 2001	1,115
3.	Scott Frost, 1997	1,095
4.	Eric Crouch, 2000	971
5.	Jammal Lord, 2003	948
6.	Gerry Gdowski, 1989	925
7.	Eric Crouch, 1999	889
8.	Steve Taylor, 1988	826
9.	Taylor Martinez, 2010	737
10.	Tommie Frazier, 1993	704

MARTINEZ GAME-BY-GAME IN 2010

Rushing			Passing					
Game	Att.	Yards	TD	Lg	C-A-I	Yds.	TD	Lg
WKU	7	127	3	46	9-15-0	136	0	28
IDAHO	14	157	2	67	12-17-1	106	0	31
UW	19	137	3	80	7-11-0	150	1	55
SDSU	13	75	0	33	6-14-2	140	1	64
KSU	15	241	4	80	5-7-0	128	1	79
Totals	68	737	12	80	39-64-3	660	3	79

LONG RUSHES BY MARTINEZ

Rushes of 80 yards or more–2 (2 TD) Rushes of 60 yards or more–3 (3 TD) Rushes of 40 yards or more–7 (6 TD) Rushes of 20 yards or more–12 (8 TD)

Note: Martinez also has 10 passes of 20 yards or more. He has accounted for 22 plays of 20 yards or more, while NU opponents have a total of 11 plays from scrimmage of 20 yards or longer.

NEBRASKA COMPLETES 2010

NON-CONFERENCE PERFECTION

Nebraska' 17-3 win over South Dakota State allowed the Huskers to finish non-league play with a perfect 4-0 mark. It marked just the third perfect non-conference slate for Nebraska since 2002, and the first since 2005.

▶ With a 4-0 record, Nebraska posted its 29th straight winning non-conference season. That streak dates back to a 2-2 non-league record in 1981. Since 1981, the Huskers have lost either one (12 times) or zero (17 times) non-conference games.

MARTINEZ MAKING NAME FOR HIMSELF ON NATIONAL LEVEL

Nebraska redshirt freshman quarterback **Taylor Martinez** has quickly emerged as a leading candidate for National Freshman of the Year, and perhaps bigger honors with his impressive start to the 2010 season. Just five games into his career, Martinez has already made a prominent mark in the Nebraska record book and shown the poise and game-breaking ability that made him the choice in a tight three-quarterback battle for the starting job.

Martinez has already accounted for the top four rushing games in school history by a freshman quarterback and four of the top 12 rushing efforts by any NU frosh. He has also accounted for at least 215 yards of total offense each week, while completing 39-of-64 passes. He is coming off a performance at Kansas State that thrust him into the national conversation as a Heisman Trophy contender. Martinez set an NU quarterback record with 241 rushing yards and four touchdowns on just 15 carries. He also set a Husker freshman total offense record with 369 yards. The explosive effort at K-State was just the latest highlight in Martinez's highlight-filled 2010 campaign:

▶ Martinez has rushed for 737 yards on 53 carries, an average of 10.8 yards per carry. Martinez has 12 rushes of at least 20 yards, including touchdown runs of 67, 46, 43, 20, 80, 35, 80 and 41 yards. The 80-yard touchdown runs against Washington and Kansas State are the longest ever by a Nebraska freshman and the second-longest in school history by a Husker guarterback, trailing only Eric Crouch's school-record 95-yard TD run at Missouri in 2001.

Martinez owns the three longest runs by an NU quarterback in the past nine seasons.
 Martinez averages 147.4 rushing yards per game to rank fourth in the nation and first in the Big 12. He is second among quarterbacks, trailing only Michigan's Dennard Robinson (165.2 ypg). Martinez tops all freshmen nationally in rushing, nearly 30 yards better than San Diego State running back Ronnie Hillman (118.8 ypg).

• Martinez's 10.8 yards per rush is tops among players in the top 100 nationally in rushing, leading Cincinnati running back Isaiah Peed by nearly a yard (9.8 ypc). Martinez easily outdistances all quarterbacks, with Michigan's Robinson second at 8.33 yards per carry.

• Martinez had 127 rushing yards in the opener, the most ever by a Nebraska freshman quarterback, but he has topped that three times since. He had 157 yards on 14 carries against Idaho, 137 yards at Washington, and an NU quarterback record 241 yards at Kansas State. The 241 rushing yards were the second-most ever by an NU freshman, while his 157 yards vs. Idaho were the sixth-most ever for a Husker frosh. The four 100+ outings this season are the top four rushing totals by an NU quarterback in the past eight seasons.

• Martinez's 127 rushing yards against Western Kentucky were the most by an NU quarterback in an opener since Tommie Frazier's 130-yard effort against West Virginia in 1994.

▶ The three straight 100-yard rushing games marks the first time a Nebraska quarterback has topped the century mark in three straight games since Eric Crouch in 2001. Prior to this season, no NU quarterback had topped the century mark on the ground since Jammal Lord in 2003.

• Martinez has rushed for a nation-leading 12 touchdowns, including three each against Western Kentucky and Washington, and four against Kansas State. Martinez is tied for first nationally in scoring, averaging 14.4 points per game. His 12 rushing touchdowns are the fourth-most ever by a Nebraska freshman, just two shy of the record.

• Martinez's three rushing TDs vs. WKU were the most ever by an NU freshman in a season opener. It marked the second straight season an NU player has rushed for three touchdowns in the season opener. Roy Helu Jr. scored three rushing touchdowns against Florida Atlantic last season.

• Martinez is the first player to have three games with three or more rushing touchdowns in a season since Eric Crouch had four games with at least three touchdowns in 2000. Martinez's effort at KSU also marked the most rushing TDs by a Husker since true freshman I-back David Horne had four rushing touchdowns at Texas A&M in 2002.

• Martinez's two 80-yard rushes are the longest by any Nebraska player since Cory Ross had an 86-yard touchdown run against Missouri in 2004.

▶ Martinez's 737 rushing yards already rank fourth on the Nebraska freshman season rushing chart, and tops among quarterbacks. Eric Crouch held the previous Nebraska freshman QB record with 459 yards in 1998. Martinez is 263 yards from the second 1,000-yard rushing season by a Nebraska freshman and the fourth 1,000-yard season by a Nebraska guarterback.

HUSKER FRESHMEN QUARTERBACKS TO RUSH FOR 100 YARDS

		ANTENDACIO I	
<u>Rk.</u>	Player	Yards	Opponent, Year
1.	Taylor Martinez	241	at Kansas State, 2010
2.	Taylor Martinez	157	vs. Idaho, 2010
3.	Taylor Martinez	137	at Washington, 2010
4.	Taylor Martinez	127	vs. Western Kentucky, 2010
5.	Eric Crouch	108	vs. Texas, 1998
6.	Eric Crouch	108	at Kansas, 1998

TOP 10 FRESHMAN SINGLE-GAME RUSHING TOTALS IN NU HISTORY

<u>Rk.</u>	Player	Yards	Opponent, Year
1.	Calvin Jones	294	at Kansas, 1991
2.	Taylor Martinez	241	at Kansas State, 2010
3.	Ahman Green	176	vs. Washington State, 1995
4.	Ahman Green	176	vs. Iowa State, 1995
5.	DeAngelo Evans	168	vs. Kansas State, 1996
6.	Monte Anthony	157	at Colorado, 1974
	Taylor Martinez	157	vs. Idaho, 2010
8.	Lawrence Phillips	137	at UCLA, 1993
	Taylor Martinez	137	at Washington, 2010
10.	DeAngelo Evans	130	vs. Texas, 1996
11.	David Horne	128	at Texas A&M, 2002
12.	Taylor Martinez	127	vs. Western Kentucky, 2010
	Damon Benning	127	vs. Texas Tech, 1993



HUSKERS ON WATCH LISTS/AWARDS Pierre Allen, Senior, DE

Ted Hendricks Award Watch List

Prince Amukamara, Senior, CB Jim Thorpe Award Watch List Lott Trophy Watch List

Mike Caputo, Junior, C Rimington Trophy Watch List

Jared Crick, Junior, DT

Preseason Big 12 Defensive Player of the Year Rotary Lombardi Award Watch List Walter Camp Player of the Year Watch List Lott Trophy Watch List

Roy Helu Jr., Senior, IB Doak Walker Award Watch List Maxwell Award Watch List

Alex Henery, Senior, PK/P Lou Groza Award Watch List

Niles Paul, Senior, WR Biletnikoff Award Watch List Paul Hornung Award Watch List

Taylor Martinez, Freshman, QB

Rivals.com National Freshman of the Week (9-5, 9-19, 10-10) Rivals.com Big 12 Player of the Week (9-19, 10-10) Big 12 Offensive Player of the Week (10-11 vs. Kansas State)

Eric Hagg, Senior, DB

Big 12 Defensive Player of the Week (9-19 vs. Washington)

Lavonte David, Junior, LB

Big 12 Defensive Player of the Week (10-11 vs. Kansas State)

2010 GAME CAPTAINS

Western Kentucky–Niles Paul, Pierre Allen, Alex Henery, Rickey Thenarse

Idaho-Keith Williams, Mike McNeill, Adi Kunalic, Anthony West

Washington–Austin Cassidy, Roy Helu Jr., DeJon Gomes, Jared Crick

South Dakota State–Jim Ebke, Brandon Kinnie, Ricky Henry, Cameron Meredith

Kansas State-Alfonzo Dennard, Lavonte David, D.J. Jones, Ryan Hill

NU CAREER RUSHING

No. Player, Years	Yards
1. Mike Rozier, 1981-83	4,780
6. I.M. Hipp, 1977-79	2,814
7. Lawrence Phillips, 1993-95	2,777
8. Dahrran Diedrick, 1999-2002	2,745
9. Cory Ross, 2002-05	2,743
10. Derek Brown, 1990-92	2,699
11. Roy Helu Jr., 2007-present	2,574
12. Jammal Lord, 2000-03	2,573
13. Correll Buckalter, 1997-2000	2,522

ROY HELU JR. CAREER 100-YARD GAMES 2008

at No. 4 Oklahoma (16 carries, 157 yards, TD) vs. Kansas (16 carries, 152 yards, 2 TD) vs. Colorado (25 carries, 166 yards) 2009

vs. Florida Atlantic (16 carries, 152 yards, 3 TD) at No. 13 Virginia Tech (28 carries, 169 yards) vs. No. 20 Oklahoma (20 carries, 138 yards) at Kansas (28 carries, 156 yards, 3 TD) **2010**

vs. Idaho (9 carries, 107 yards, TD) at Washington (10 carries, 110 yards, 2 TD) at Kansas State (8 carries, 110 yards, TD)

BACKS MAKING MOST OF TOUCHES

Nebraska quarterbacks and I-backs made the most of their offensive touches this season. The explosive Nebraska offense has had just 58, 59, 65, 65 and 52 snaps, respectively, in the first five games, but plenty of players have taken advantage of their opportunities to post impressive numbers.

Nebraska churned out 289 rushing yards on just 33 attempts against Western Kentucky, an average of 8.8 yards per tote, its best since the 2004 opener against Western Illinois when NU averaged 9.3 yards per rush. Nebraska didn't miss a beat against Idaho, again averaging 8.8 yards per attempt with 360 yards on 41 rushing attempts. At Washington, Nebraska totaled 383 yards on 54 carries, an average of 7.1 yards per carry. Those impressive totals were nothing compared to NU's 10.74 yards per rush against Kansas State, just shy of the school record of 10.82 yards per carry set in 1983.

▶ Martinez has averaged more than 10 yards per rush in three of five games, including 18.1 yards on seven rushes vs. WKU, 11.2 yards per attempt on 14 carries against Idaho, and 16.1 yards on 15 carries at Kansas State. He leads the nation at 10.84 yards per carry.

▶ Sophomore I-back Rex Burkhead has 58 touches this season, and has accumulated 458 yards, an average of 7.9 yards per touch. He is averaging 6.9 yards on his 52 rushing attempts and 16.2 yards on six pass receptions. Seven of his touches have covered at least 20 yards.

NU I-E Roy He			1E-B	Y-GA	MEI	N 20	10
	Rush	ning			Rece	iving	
<u>Game</u>	Att.	Yards	TD	Lg	No.	Yds.	TD
WKU	5	29	1	11	0	0	0
IDAHO	9	107	1	58	0	0	0
UW	10	110	2	65	0	0	0
SDSU	19	59	0	14	0	0	0
KSU	8	110	1	68	0	0	0
Totals	51	415	5	68	0	0	0

REX BURKHEAD

ILLA DO	IVIVITE						
	Rush	ning			Rece	iving	
Game	Att.	Yards	TD	Lg	No.	Yds.	TD
WKU	5	57	1	24	2	47	0
IDAHO	9	77	0	28	3	41	0
UW	13	104	1	24	0	0	0
SDSU	14	66	1	17	1	9	0
KSU	11	57	0	13	0	0	0
Totals	52	361	3	24	6	97	0

▶ Senior I-back Roy Helu Jr. has also made the most of 51 rushing attempts, rolling up 415 yards. Helu Jr. is averaging 8.1 yards per carry. Helu has three touchdown runs of at least 58 yards this season and has seven rushes of 50 yards or more in his career. His 68-yard touchdown run at Kansas State was a career long, bettering his 65-yarder at Washington in September.

HELU JR. CLIMBING NEBRASKA RUSHING CHARTS

Nebraska I-back **Roy Helu Jr.** emerged as one of the Big 12's top backs in 2008, and battled through injuries to surpass 1,000 rushing yards last year as a junior. Helu's effort in 2009 earned him second-team All-Big 12 honors and the 6-0, 220-pounder is poised for big things in 2010. Helu is part of an impressive stable of Nebraska running backs that also includes sophomores **Rex Burkhead** and **Dontrayevous Robinson**.

Helu posted four 100-yard rushing games last season, and has topped 100 yards against Idaho, Washington and Kansas State in 2010, giving him 10 career 100-yard games. He is just the 15th player in NU history with at least 10 100-yard rushing games. Helu has scored at least one touchdown four of five games, and his 22 career rushing touchdowns make him one of 24 Nebraska players with at least 20 career rushing touchdowns.

Helu's best games seemed to come against top competition, as he surpassed the century mark against both Virginia Tech and Oklahoma in 2009, including a career-high 169 yards against the Hokies. Helu's 81.9 yards per game in 2009 ranked fourth in the Big 12, and his 1,147 rushing yards were the 16th-most in NU history.

▶ Helu has 2,574 career rushing yards, and moved into the top 20 on the Nebraska career rushing list against Idaho, passing All-Americans Bobby Reynolds and Jeff Kinney, along with Doug DuBose. Helu Jr. is now 11th on the career rushing list and just 125 yards from the career top 10. If he were to post a second 1,000-yard rushing season in 2010, he would finish fourth on the NU career list. Helu is also bidding to be the first Husker to post back-to-back 1,000-yard rushing seasons since Calvin Jones in 1992 and 1993.

▶ Helu has shined against top competition and in road environments. Helu has three 100-yard rushing games in NU's last seven contests against ranked opponents and has averaged 6.2 yards per carry. In 10 road games since the beginning of the 2008 campaign, Helu has rushed for 1,031 yards on 151 carries, 6.8 yards per tote.

Helu had a Big 12-best 12 runs of 20+ yards in 2009, and 23 rushes of at least 20 yards over his past 22 games.
Helu had three of the nine 150-yard rushing games by Big 12 players in 2009, and four of the top 13 rushing efforts in the league last season.

POINTS AT A PREMIUM VS. HUSKERS

9

After holding Kansas State to 13 points last Thursday, Nebraska has now held 13 consecutive opponents to 21 or fewer points. The Huskers' streak of allowing 21-or-fewer points leads the nation after Alabama gave up 35 points to South Carolina last Saturday. Nebraska has allowed an opponent to score 20 points only three times since the start of the 2009 season, the best total in the country.

Nebraska and West Virginia are the only two FBS teams to hold every opponent this season to 21-or-fewer points.

STREAKS OF HOLDING OPPONENTS TO 21 OR FEWER POINTS

Nebraska - 13 games
 West Virginia - 5 games
 Ohio State - 4 games
 Florida State - 4 games



2010 DEFENSE BY THE NUMBERS

				Eno	
AGAINST	THE RUN				
Game	Att.	Yds.	TD	Long	
WKU	40	179	1	46	
IDAHO	38	60	0	20	
WASH	39	175	2	33	
SDSU	37	141	0	26	
KSU	44	180	0	36	
AGAINST	THE PASS	5			
Game	Passes	Yds.	TD	Long	Sacks
WKU	12-22-1	120	0	24	1-8
			0	21	
IDAHO	21-39-5	219	2	29	7-80
idaho Wash	21-39-5 4-20-2	219 71	-		7-80 1-8
			2	29	
WASH	4-20-2	71	2 1	29 45	1-8

TAKEAWAYS

Game	Fumb.	INT	Total
WKU	1	1	2
IDAHO	1	5	6
WASH	0	2	2
SDSU	0	2	2
KSU	0	1	1

SACKS GAME-BY-GAME

Game	Sacks	Yds.	TFL	Yards
WKU	1	8	2	10
IDAHO	7	80	8	82
WASH	1	8	3	12
SDSU	0	0	3	3
KSU	2	9	3	10

BLACKSHIRTS KEEPING OPPOSING QUARTERBACKS IN CHECK

In 14 games last season, no Nebraska opposing individual had a 300-yard total offense game. Nebraska's first five 2010 opponents also have not had a player with 300 yards of total offense. The Huskers also held Clemson, Colorado and Kansas State without a 300-yard total offensive game at the end of the 2008 season, giving NU a streak of 22 straight games without allowing an individual 300 yards of total offense.

The last opponent individual to gain 300 yards of total offense against Nebraska was Todd Reesing, QB, Kansas, Nov. 8, 2008 (304 passing, 35 rushing - 339 total).

▶ 2009 marked the first season since 1995, that Nebraska did not allow at least one opposing individual to amass 300 total offense yards in one game during the season

▶ The 22-game streak without a 300-yard total offensive effort is the longest stretch without an opposing individual producing a 300-yard total offense game since NU had a 42-game streak - Chad May, K-State, 1993 to James Brown, Texas, Big 12 Championship Game, 1996

TOTAL DEFENSIVE DOMINANCE

Nebraska ranked seventh nationally in total defense at 272.0 yards per game in 2009, its best defensive average since allowing 252.3 yards per game in 1999. This fall, Nebraska is allowing 275.0 yards to rank 12th in the nation.

Nebraska held seven straight foes to fewer than 280 total yards from games 2-8, the longest sub-300-yard streak for an NU defense since 1996. Four of those games were against Big 12 foes, the longest streak by the Blackshirts in league play since 1996.

▶ NU held 13 of 14 opponents to fewer total offensive vards than their season average.

Nebraska has held each of its first five opponents this season to 315 or fewer yards.

In terms of keeping points off the board the Husker defense has a tough act to follow after an impressive 2009 effort. The 2009 NU defense finished first nationally in scoring defense at 10.4 points per game, and held seven foes to single digits and eight teams to 10 or fewer points. Both of those totals led the nation. Nebraska posted two shutouts for the first time since 2003. This season, Nebraska has allowed 64 points in five games (12.8 ppg), and ranks fourth nationally in scoring defense.

▶ Nebraska's 10.4 points per game allowed last season were the fewest since the 1984 Nebraska defense also led the nation by allowing just 9.5 points per game. NU had not allowed fewer than 15 points per game since 2003.

> NU allowed just 25 trips into the red zone by its opponents, the second-fewest red-zone chances in the nation. Only 11 of those drives ended in touchdowns and Nebraska's 64 percent rank in red zone defense was the nation's best. Nebraska has allowed 11 red-zone drives in 2010.

> The Huskers had a streak of 11 straight quarters without allowing an offensive touchdown in 2009 and allowed only 10 offensive touchdowns in eight Big 12 games.

> Nebraska allowed a touchdown in the fourth quarter against Western Kentucky, ending a streak of nine straight quarters without allowing a touchdown. It also ended a streak of 13 straight quarters of not allowing a touchdown at Memorial Stadium.

Nebraska held 13 of 14 opponents to 20 or fewer points last season. To put that accomplishment in perspective, NU held just six opponents to less than 20 points in 2007 and 2008 combined.

• Only five Nebraska opponents have scored as many as 17 points since the start of the 2009 season.

> Nebraska allowed just three points against South Dakota State. In the past two seasons, Nebraska has allowed 10 or fewer points in 10 games. In 10 home games over the past two seasons, Nebraska has held eight of 10 opponents to 10 points or less, including two of three in 2010.

NO FREE PASSES

"This is the best pass defense in America."

--Washington Head Coach Steve Sarkisian after Nebraska held the Huskies to just four completions and 71 passing yards

Nebraska led the nation in pass efficiency defense in 2009 and returned eight defensive backs with starting experience this fall, making the Husker secondary one of the most highly regarded in the nation. Through five games, NU is again atop the pass efficiency defense chart. The Huskers also lead the nation in passing yards allowed per game, and have caused major problems for opposing passers, including highly rated prospects Nathan Enderle of Idaho and Jake Locker of Washington.

▶ Nebraska opponents are completing 50.0 percent of their pass attempts, including a 4-of-20 effort by Washington's Jake Locker. The 50.0 percent completion rate is sixth nationally. Opponents have thrown for four touchdown passes in five games. Last season, NU opponents completed 47.8 percent of their passes (No. 4 in nation), and NU allowed just seven passing TDs (second-fewest nationally).

> Nebraska has 11 interceptions this season, with at least one in each game. The 11 picks are tied for fourth nationally. Nebraska has intercepted a nation-leading 8.09 percent of opposing passes. Last season, Nebraska tied for seventh in the nation with 20 interceptions.

> Ten of NU's 14 opponents in 2009 completed 50 percent or less of their pass attempts, and five opponents had less than 150 yards passing. NU's 2010 opponents are averaging 128.0 passing yards per game, including four with 135 yards or less. Washington threw for just 71 passing yards and South Dakota State had 95 yards.

▶ Nebraska allowed an average of 178.9 yards per game through the air in 2009, NU's best pass defense since allowing 177.8 yards per game in 2003.

> The Huskers' five-interception effort against Idaho was the second time in the past two seasons NU has picked off five passes (also Oklahoma, 2009). Nebraska has intercepted at least two passes in seven of its past 12 games. NU has had at least one INT in nine straight games.

Nebraska returned two interceptions for touchdowns against Idaho, tying a school record that had been accomplished five other times. Both of the pick-six scores came in the second quarter marking the first time NU has ever returned two interceptions for touchdowns in the same quarter. Nebraska added an interception return for a touchdown at Washington. It is the first time Nebraska has had three INT returns for a touchdown in a season since 2005. The school record for interceptions for touchdowns is five set in both 1971 and 1995.

> Nebraska has posted 198 return yards on its 11 interceptions, an average of 18.0 yards per return. The school record for most interception return yards in a season is 523 in 1970 on 30 interceptions.

RECENT NEBRASKA PASS DEFENSE EFFORTS AGAINST TOP QUARTERBACKS

Quarterback, School	Date	AttComp.	Pct.	INT	Yards	TD	Lg	Passer Rating
Jake Locker, Washington	9-18-2010	4-20	20.0	2	71	1	45	46.32
Nathan Enderle, Idaho	9-11-2010	16-31	51.6	5	141	1	29	68.21
Nick Foles, Arizona	12-30-2009	6-20	30.0	1	28	0	13	31.76
Colt McCoy, Texas	12-5-2009	20-36	55.6	3	184	1	25	81.82
Landry Jones, Oklahoma	11-7-2009	26-58	44.8	5	245	0	33	63.07

ТЕАМ	
Season of Football	121st
National Championships	
Back-to-Back National Championship	Seasons 2
Undefeated Seasons	
Perfect Seasons	9
Total Conference Championships	
Big 12 Conference Championships	
All-Time Games Played	
All-Time Record	. 832-341-40 (.702)
National Ranking in All-Time Wins	4th
All-Time Bowl Appearances	
National Ranking in Bowl Appearance	es5th
All-Time Bowl Record	
Home Games Played	
Home Games Record	. 501-137-20 (.777)
Memorial Stadium Games Played	503
Memorial Stadium Record	. 376-114-13 (.760)
Consecutive Home Winning Seasons	
Consecutive Home Sellouts	308
Record in Sellout Streak	
vs. Ranked Teams	
All-Time Record in August	
All-Time Record in September	154-37-6 (.797)
All-Time Record in October	. 345-130-19 (.718)
All-Time Record in November	. 287-146-15 (.657)
All-Time Record in December	21-9-0 (.700)
All-Time Record in January	13-19-0 (.406)
All-Time Record in February	1-0-0 (1.000)
Since 1962	
Away	
Road (on campus)	
Neutral Sites	
vs. Big 12 Teams	
In Big 12 Action (since '96)	
Home	
Away	
Neutral	
When Scoring 35+ Points	
When Allowing 10 or Less Points	239-6-1
In Overtime	5-1
At Night	
vs. Ranked Teams	
All-Time	96-112-3
Home	
Away	
Neutral	
as No. 1 Team	
INDIVIDUAL	
College Football Hall of Fame Players	1/
College Football Hall of Fame Coache	
All-Americans	
CoSIDA Academic All-Americans*	
NCAA Top Eight Award Winners*	
Heisman Trophy Winners	

Walter Camp Award Winners...... 3

Maxwell Trophy Winners1

Outland Trophy Winners*9

Lombardi Trophy Winners.....5

Butkus Award Winners.....1 Johnny Unitas Golden Arm Award Winners.....1

Davey O'Brien Award Winners.....1

Rimington Award Winners1

Bednarik Award Winners.....1

Nagurski Trophy Winners1

Retired Jerseys 17

All-Conference Selections 494

NU STREAKS...THE HUSKERS HAVE...

won 98 straight when rushing for 400 yards

scored in 273 straight home games shut out opponents 105 times

*Total leads the nation

PRINCE LEADS A ROYAL NEBRASKA SECONDARY

In the season's first five games it has been hard to single out one player as the standout in the Nebraska. All six players who see the most extensive action have produced big plays and played a key role in the shutdown ability of the Cornhusker secondary.

Senior cornerback **Prince Amukamara** was the most recognizable name coming into the season after earning his share of honors last fall and putting his name on many preseason All-America teams. A first-tem All-Big 12 pick in 2009, Amukamara is regarded as the cornerstone of a deep and veteran Nebraska secondary.

In the season's first five games, Amukamara has shown why he earned the preseason hype, but ironically he is the only player among NU's top seven defensive backs who has not picked off a pass in 2010. Despite not picking off a pass, his lockdown ability has been a key part of Nebraska defenders recording 11 picks.

Amukamara has made 20 tackles, while posting a team-high six pass breakups. He has had two breakups each against Idaho and Kansas State and has six games the past two seasons with multiple pass breakups. His first PBU against the Vandals deflected into the air and was intercepted by P.J. Smith--the first of five NU picks in the game. The 6-1, 205-pounder has 20 career pass breakups, which places him in a tie for 10th on the Husker career list.

BAND OF BLACKSHIRT THIEVES

Amukamara is the highest profile member of the Nebraska secondary, but opposing quarterbacks have found that the football is never safe with the Huskers' ball-hawking secondary crew.

▶ Fellow cornerback Alfonzo Dennard gives Nebraska two of the nation's top cover corners. Dennard has three interceptions this season, including a 31-yard touchdown return for a score against Washington. He is tied for ninth nationally in interceptions, and also has 13 tackles and three pass breakups.

▶ Senior safety **DeJon Gomes** has been a turnover machine during his Nebraska career. Gomes has had a hand in nine turnovers in the past 15 games, including five interceptions and five fumbles caused. Gomes has caused fumbles against Western Kentucky and Kansas State. He also picked off an Idaho pass and returned it 40 yards for a touchdown. Gomes ranks second on the team with 42 tackles, including a career-high 12 stops at Kansas State.

▶ Senior **Eric Hagg** is Nebraska's nickel back. Hagg has two interceptions this season, including Washington's first pass attempt of the game, that set up the Huskers' opening score. He also had two breakups against the Huskies and his three PBU this season are third on the team. Hagg earned Big 12 Co-Defensive Player-of-the-Week honors for his effort at Washington.

• Senior safety **Rickey Thenarse** has returned in style from a season-ending knee injury in 2009. Thenarse had a 47-yard interception return for a touchdown against Idaho. He also ranks third on the team with 28 tackles and forced a fumble against Washington. He had a career-high 10 tackles against South Dakota State.

• Sophomore safety **P.J. Smith** regularly enters the game when Nebraska moves to six defensive backs. Smith is tied for the team lead and ranks in the top 10 nationally with three interceptions. He also has 19 tackles.

BLACKSHIRTS BOAST AMAZING IMPROVEMENTS OVER PAST TWO SEASONS

Nebraska Head Coach Bo Pelini, defensive coordinator Carl Pelini and a strong defensive staff have led one of the most remarkable turnarounds in college football in recent years. Nebraska was one of the nation's most improved defenses in 2008, finishing second in the Big 12 in total defense just one season after ranking last in the Big 12

and 112th nationally in total defense. As impressive as the progress was in 2008, the Blackshirts made even larger strides as a unit in 2009 and are continuing to dominate in 2010.

▶ Two seasons after ranking 116th nationally in scoring defense (37.9 ppg), NU led the nation in that category at 10.4 points per game. NU allowed 28.5 points per game in 2008 and its 18.1 ppg improvement last fall easily led the nation. Nebraska's 79-spot move from 80th nationally in total defense in 2008 to first in 2009 was also the nation's best. This season Nebraska is allowing 12.8 ppg. **NEBRASKA DEFENSIVE IMPROVEMENT** The 2009 Nebraska defense is among the nation's best, after being one of the nation's most improved units in 2008.

nation's most im

» Total Defense					
2007	2008	Improvement	2009	Improvement	
476.8 ypg	349.9 ypg	126.9 ypg	272.0 ypg	77.9 ypg	
» Rushing Defen	ise				
2007	2008	Improvement	2009	Improvement	
232.2 ypg	116.5 ypg	115.7 ypg	93.1 ypg	22.6 ypg	
» Scoring Defen	se				
2007	2008	Improvement	2009	Improvement	
37.9 ppg	28.5 ppg	9.1 ppg	10.4 ppg	18.1 ppg	
» Sacks					
2007	2008	Improvement	2009	Improvement	
13	35	22 (1.7 pg)	44	9 (0.6 pg)	
» Opponent 3rd-Down Conversion Percentage					
2007	2008	Improvement	2009	Improvement	
50.3 %	33.7 %	16.6 %	32.3 %	1.4%	

In two seasons, Nebraska's sack total has increased from 13 to 35 to 44 in 2009. Through five games this

season, NU has 11 sacks, including a seven-sack effort against Idaho.

▶ Against the run, NU cut its per-game average nearly in half in 2008, then shaved another 23 yards per game off its average allowed in 2009. The Huskers are allowing 147.0 rushing ypg in 2010.

• Nebraska improved 48 places (55th to 7th) in total defense in 2009, improving from 349.9 yards per game to 272.0 yards per game and the 77.9-yard improvement was the sixth-best in the nation. The Huskers are allowing 275.0 yards per game this season to rank 12th nationally and have held four of five foes to less than 300 yards.

• Nebraska led the nation in pass efficiency defense and finished 18th in passing yards allowed per game, an improvement of 71 places--the fourth-best in the nation. This season, Nebraska is leading the nation in both pass efficiency defense and passing yards allowed.

scored in 183 consecutive games





THREE TRUE FROSH SEEING ACTION

While redshirt freshman quarterback Taylor Martinez stole the majority of the headlines in the season opener and throughout the season, several other young players have made an impact.

Three true freshmen made their debuts in the opener, including offensive guard **Andrew Rodriguez**, wide receiver **Quincy Enunwa** and cornerback **Ciante Evans**. Rodriguez has played a reserve role throughout the early season Enunwa has one catch for 10 yards and Evans has three tackles.

Rodriguez is just the eighth true freshman offensive lineman to play at Nebraska and the first since 2006. Rodriguez is the first true freshman offensive lineman to play in a season opener since Toniu Fonoti and John Garrison each appeared in the 1999 season opener against Iowa.

FIRST-TIME STARTERS

Seven NU players made their first career starts against Western Kentucky, most notably redshirt freshman quarterback **Taylor Martinez**, the first redshirt or true freshman QB ever to start a season opener for Nebraska.

Joining Martinez on offense in making their first starts were center **Mike Caputo** and left tackle **Jeremiah Sirles.** Defensively, Nebraska's first-time starters included defensive tackle **Baker Steinkuhler**, defensive end **Cameron Meredith** and linebackers **Alonzo Whaley** and **Lavonte David**.

David led the defense with 13 total tackles, while Steinkuhler registered an eight-yard sack, the first of his career. Overall, 16 players made their NU debuts in the opener, including starters Martinez, Sirles, Whaley and David. Safety **P.J. Smith** made his first career start against Idaho and I-back **Rex Burkhead** and linebacker **Eric Martin** were in the starting lineup for the first time at Washington.

NU ADDS TO SEASON-OPENING STREAK

Nebraska extended its season-opening win streak to 25 straight with its 49-10 win over Western Kentucky. The Huskers' streak leads the nation, bettering Florida's 21 straight wins. NU's last loss in a season opener was a 17-13 setback against Florida State at Memorial Stadium in 1985.

▶ Nebraska has won each of the 25 games by at least 10 points, and has scored at least 40 points in 18 of the 25 games, including each of the last five seasons.

• The Cornhuskers have limited the opponent to 14 points or less 17 times in the winning streak.

• NU has won its three openers under Pelini by at least 23 points, with an average margin of victory of 36.0 points.

SEASON-OPENING WIN STREAK

Year	Opponent (rank)	Result
1986	Florida State (11)	W, 34-17
1987	Utah State	W, 56-12
1988	Texas A&M (10)*	W, 23-14
1989	Northern Illinois	W, 48-17
1990	Baylor	W, 13-0
1991	Utah State	W, 59-28
1992	Utah	W, 49-22
1993	North Texas	W, 76-14
1994	West Virginia (24)*	W, 31-0
1995	at Oklahoma State	W, 64-21
1996	Michigan State	W, 55-14
1997	Akron	W, 59-14
1998	Louisiana Tech**	W, 56-27
1999	at Iowa	W, 42-7
2000	San Jose State	W, 49-13
2001	TCU***	W, 21-7
2002	Arizona State@	W, 48-10
2003	Oklahoma St. (24)	W, 17-7
2004	Western Illinois	W, 56-17
2005	Maine	W, 25-7
2006	Louisiana Tech	W, 49-10
2007	Nevada	W, 52-10
2008	Western Michigan	W, 47-24
2009	Florida Atlantic	W, 49-3
2010	Western Kentucky	W, 49-10
	ff Classic ; **-Eddie Ro	
***-Pig	skin Classic; @-BCA Cl	assic

CRICK LOOKING FOR ANOTHER AWARD-WINNING SEASON

Junior defensive tackle **Jared Crick** emerged as a standout performer last fall and is poised for big things in 2010. The 6-6, 285-pound Crick was named the preseason Big 12 Defensive Player of the Year and was a first-team preseason All-America choice by numerous outlets.

Crick has opened 2010 in strong fashion, helping the Nebraska defense set the tone in five comfortable victories. Crick has 23 tackles through four games, good for fourth on the team. He broke out against Idaho with 2.5 sacks for 30 yards and four tackles for losses, totaling 32 yards. Crick ranks second on the team in sacks and his five tackles for loss leads the team. His five quarterback hurries is second on the team.

Crick has pushed his career sack total to 12, just two shy of the Nebraska career top 10.

In 2009, Crick pushed Ndamukong Suh for team statistical leads in tackles, sacks and tackles for loss all season. Crick finished with 73 tackles, 15 tackles for loss, 9.5 sacks, 16 quarterback hurries and two fumble recoveries. Crick had one of the most prolific defensive days in school history with a record-setting performance at Baylor.

• Crick had a school-record five sacks for 24 yards in the game. His five sacks were the most in a single game by any player in the nation in 2009, just ahead of Suh's 4.5 sacks against Texas.

Crick had seven tackles for loss, tying the NU school record also held by Jim Skow (1985 vs. Missouri) and Suh (2009 vs. Texas).

The seven TFLs by Crick and Suh were three more than any other Big 12 player in 2009.

• Crick earned Big 12 and national defensive player-of-the-week honors for his performance, before going on to first-team All-Big 12 honors. Crick's 5.2 tackles per game ranked second only to Suh among Big 12 defensive interior linemen.

DAVID POSTING IMPRESSIVE TACKLE TOTALS

Nebraska junior linebacker **Lavonte David** arrived on the Nebraska campus just a few short months ago. But he has proven to be a quick learner and has moved into a leading role on the Nebraska defense. David has a team-high 60 tackles, and his 12.0 tackles per game leads the Big 12 and ranks in a tie for seventh nationally. David also ranks second on the team with five pass breakups and his four tackles for loss are tied for second on the team.

▶ David had a team season-high 19 tackles in the Huskers' victory over South Dakota State. David's tackle total was the highest for a Nebraska player since Barrett Ruud totaled 19 tackles at Kansas State in 2004. Ruud, a member of the Tampa Bay Buccaneers, is Nebraska's all-time leading tackler.

• The 19 tackles vs. SDSU were not only the best by a Husker in six seasons, but the total also ranked in a tie for the seventh-most tackles in school history.

• David backed that up with 16 tackles at Kansas State, giving him the top two single-game tackle totals for the Huskers in the past six seasons. His effort at Kansas State also earned David Big 12 Defensive Player-of-the-Week honors. His 35 tackles in back-to-back games are the best for a Husker since Ruud had 36 tackles in back-to-back games against Kansas State and Missouri in 2004.

HENERY KICKING WAY INTO NEBRASKA RECORD BOOK

Alex Henery is poised to continue his assault on the NU record book this season, while challenging Big 12 and NCAA records. The senior from Omaha also emerged as one of the conference's top punters last season. Henery was a semifinalist for the Lou Groza Award last season and should be a leading contender for the award in 2010.

Henery connected on a school-record 24-of-28 field goals in 2009, including three games with at least four field goals. He hit 5-of-5 field goals at Virginia Tech, the second-highest field goal total in school history, trailing only Dale Klein's school-record seven field goals in 1985. He also supplied all the scoring by hitting 4-of-4 field goals in a 13-12 loss to Texas in the Big 12 title game, and finished the year with a perfect 4-of-4 effort against Arizona in the Holiday Bowl.

▶ Henery has six career games with four or more field goals, an accomplishment that has already tied an NCAA record. He has 12 multiple-FG games in his career, including two field goals at Kansas State last week.

▶ Henery's 24 field goals in 2009 shattered the school record, and he has made 54 field goals in 61 career attempts, making him the most accurate kicker in school history. His 54 field goals are just three field goals from the school record, held by 11year NFL veteran Kris Brown. Henery has a current streak of 12 straight made field goals.

▶ Henery was the second-most accurate returning field goal kicker in the nation. He is also the most accurate kicker in NU

history on extra points, hitting 167-of-168 in his career, a 99.4 percent accuracy rate. He has made 90 straight PATs, including perfect PAT seasons as a freshman and junior.

▶ Among Henery's seven career missed field goals, just two have come from less than 50 yards. In fact, Henery had a streak of 25 straight made field goals from inside 50 yards. Henery has also made 13 career field goals from 44 yards or longer.

CRICK GAME-BY-GAME IN 2010					
Game	UT-AT-TT	Sack	TFL	QBH	
WKU	3-3-6	-	-	1	
IDAHO	5-1-6	2.5-30	4-32	2	
UW	3-1-4	-	-	1	
SDSU	1-3-4		1-1	0	
KSU	1-2-3			1	
Totals	13-10-23	2.5-30	5-33	5	

NEBRASKA CAREER SCORING

NEBRASKA CAREER FG MADE

NEBRASKA SEASON FG MADE

Points 199

388

368

329

315

312

FGs

57

54

43

<u>FGs</u>

24

19

18

18

Player, Years

Player, Years

<u>Player, Year</u>

1. Kris Brown, 1995-98

2. Eric Crouch. 1998-2001

4. Josh Brown, 1999-2002

5. Mike Rozier. 1981-83

1. Kris Brown, 1995-98

1. Alex Henery, 2009

3. Alex Henery, 2008

Kris Brown, 1997

2. Jordan Congdon, 2005

2. Alex Henery, 2007-present

3. Josh Brown, 1999-2002

3. Alex Henery, 2007-present

NU CAREER RECEPTIONS

No. Player, Years	Catches
1. Nate Swift, 2005-08	166
8. Jeff Kinney, 1969-71	82
9. Niles Paul, 2007-present	75
10. Guy Ingles, 1968-70	74
11. Tim Smith, 1977-79	72
12. Cory Ross, 2002-05	71
13. Wilson Thomas, 1999-2002	68
14. Irving Fryar, 1981-83	67
Mike McNeill, 2007-present	67

NU CAREER RECEIVING YARDS

No.	Player, Years	Yards
1.	Johnny Rodgers, 1970-72	2,479
8.	Matt Herian, 2002-06	1,243
9.	Irving Fryar, 1981-83	1,196
10.	Niles Paul, 2007-present	1,177

NU SINGLE-SEASON RECEIVING YARDS

Rank, Player, Year (Receptions)	Yards
1. Johnny Rodgers, 1972 (55)	942
2. Nate Swift, 2008 (63)	941
3. Johnny Rodgers, 1971 (53)	872
4. Maurice Purify, 2007 (57)	814
5. Niles Paul, 2009 (40)	796
6. Todd Peterson, 2008 (62)	786
7. Irving Fryar, 1983 (40)	780
8. Marlon Lucky, 2007 (75)	705
9. Johnny Rodgers, 1970 (35)	665
10. Nate Swift, 2005 (45)	641

NU SINGLE-GAME RECEIVING YARDS

Rank, Player, Game	Yards
1. Matt Davison, at Texas A&M, Oct. 10, 1998	167
2. Chuck Malito, at Hawaii, Dec. 4, 1976	166
3. Guy Ingles, vs. Oklahoma St., Oct. 25, 1969	163
4. Frantz Hardy, vs. Kansas, Sept. 30, 2006	159
5. Maurice Purify, at Kansas, Nov. 3, 2007	158
6. Niles Paul, at Kansas, Nov. 14, 2009	154
7. Frantz Hardy, vs. Maine, Sept. 3, 2005	152
8. Dennis Richnafsy, at Kansas State, Oct. 7, 1967	145
9. Niles Paul, vs. Iowa State, Oct. 24, 2009	143

10. Frosty Anderson, vs. Wisconsin, Sept. 29, 1973 141

NU POSTS WIN NO. 500 IN LINCOLN

Nebraska posted its 500th all-time victory in Lincoln with its 38-17 victory over Idaho in Lincoln on Sept. 11. The Huskers own a 500-137-20 record all-time home record, with 375 of those victories coming at Memorial Stadium.

The 500th home victory put Nebraska in elite company, as only three other schools have recorded 500 home victories in college football history. The Huskers joined Michigan, Ohio State and Tennessee in the club. Henery became the fifth Nebraska player with at least 300 career points against Idaho. He currently has 32
points to rank third in school history. Henery needs 60 points to set a new career scoring record.

• Henery has scored 110 points each of the past two seasons, eighth on the single-season list. His two 110-point seasons trail only Kris Brown (116 in 1997) for season scoring by a kicker. A third 100-point season this fall would move Henery to the top of Nebraska's career scoring list. Henery is third nationally in scoring among active players.

► Henery averaged 41.4 yards in his first season as Nebraska's starting punter, making him one of only three players nationally to rank in the top 50 in both field goals and punting average. Henery led the Big 12 with 30 punts downed inside the 20, including an impressive eight inside the three-yard line. He is averaging 44.4 yards on 18 punts this season, with seven of those downed inside the 20, and six of his kicks traveling at least 50 yards.

SENIORS PAUL AND MCNEILL HEADLINE RECEIVING CORPS

Nebraska has a pair of senior receiving targets who have made a major impact in the passing game for each of the past three seasons.

Wide receiver **Niles Paul** led NU's receiving corps in 2009, catching 40 passes for 796 yards and four touchdowns. Paul's receiving yardage total was the fifth-best total in school history and his 19.9 yards per catch led the Big 12 Conference. His per-catch average also ranked third in school history among players with at least 20 receptions and top among players with 40 catches in a season.

▶ Paul tied the NU school record in 2009 with four 100-yard receiving games, including three in Big 12 play and against Arizona in the Holiday Bowl. His 154 yards on four catches at Kansas represented the sixth-best receiving day in NU history, while his 143 yards vs. Iowa State ranked ninth.

▶ Paul earned Holiday Bowl Offensive MVP honors by accounting for 237 all-purpose yards, including 123 receiving yards. He had a career-long 74-yard touchdown catch in the third quarter to cap the scoring in a 33-0 rout.

▶ Paul had 11 catches of at least 20 yards, with nine of those covering 35 yards or more. His 38.5 yards per catch at Kansas was the second-best single-game effort in the Big 12 in 2009.

▶ Paul ranked second in the Big 12 in both kickoff return and punt return average in 2009, and his 121.2 allpurpose yards per game ranked ninth in the Big 12.

▶ Paul became the first Husker since Dana Brinson (1986) to lead Nebraska in receiving, kickoff return yards, punt return yards and all-purpose yards. The only other Huskers in history to lead the Huskers in all four categories in the same season are: Johnny Rodgers (1970, 1971, 1972), Pat Fischer (1958) and Dick Hutton (1946). The only other Husker in history to lead NU in four offense/special teams yardage categories in the same season was Frank Solich (1964 – all-purpose, KOR, PR, rushing).

Paul's start to 2010 has shown that he could be poised for big numbers as a senior. Paul accounted for 158 allpurpose yards against Western Kentucky, including five receptions for 92 yards and a 33-yard TD grab. He had two catches of at least 20 yards against the Hilltoppers, then led NU with four catches against Idaho. Paul has had at least four catches in five of his past 10 games dating back to last season.

Paul moved into the top 10 on the Nebraska career receptions list against Idaho, and at 75 career catches, he has an opportunity to become just the sixth player in school history with 100 career catches. Paul's 1,177 career receiving yards are 10th in NU history, and he is less than 500 yards from moving to fourth.

The 6-4, 235-pound McNeill has been a fixture in a deep group of NU tight ends the past two seasons. McNeill was second on the team with 28 catches for 259 yards last season. He also tied with Paul for the team lead with four touchdown catches. McNeill has shifted to receiver where he teams with Paul and junior **Brandon Kinnie** to give Nebraska one of the Big 12's biggest and most physical receiving corps.

▶ In 2008, McNeill set a season position record with 32 receptions, while his six touchdown receptions were just one shy of the position record.

▶ McNeill has 67 career catches to rank in a tie for 14th on the Nebraska career list. McNeill's receptions total represents a Nebraska career tight ends reception record, bettering the 65 by Matt Herian from 2002 to 2006. McNeill is 144 yards from becoming the 19th Husker and fourth NU tight end to reach 1,000 career receiving yards. He snared his 11th career touchdown with a 24-yard grab at Washington, then had a career-long 64-yard reception against South Dakota State.

Kinnie also has made huge strides in the offseason, and opened the year with a career-high six receptions and 59 yards against Western Kentucky, before adding three catches against Idaho. He excelled against Washington with five receptions for a career-high 105 yards. He totaled 180 all-purpose yards, adding 75 yards on kickoff returns. Kinnie leads the team with 17 receptions for 205 yards.

Behind Paul, McNeill and Kinnie, Nebraska is averaging 16.0 yards per completion this season, a mark that ranks fourth in the country.

ROAD WARRIORS

Nebraska's 48-13 win at Kansas State marked the Huskers' sixth straight road victory. Each of the six wins in Nebraska's current road win streak have been by at least eight points. The winning streak is Nebraska's longest on the road since winning 10 straight road games from 1996 to 1998. The Huskers' last road loss was a 16-15 setback at Virginia Tech last season.

Nebraska has also won its last six Big 12 road games, NU's longest since winning its first eight league road games when the Big 12 was formed in 1996 and 1997. Nebraska won 19 straight league road games from 1992 to 1997 (Big Eight and Big 12). The 4-0 record in Big 12 road games in 2009 was the first for Nebraska since 1997.

- ▶ Nebraska was one of just 13 teams nationally to own a perfect conference road record in 2009.
- Nebraska is 7-2 on the road in Big 12 play under Bo Pelini, with both losses against top-10 teams.





HUSKERS PROMINENT ON NATIONAL FOOTBALL LEAGUE ROSTERS

Nebraska has a long-standing tradition of placing large numbers of players in the NFL. Nebraska had 26 players on 2010 NFL opening-day rosters and three other players on practice squads. The Huskers are represented on the rosters of 19 NFL teams. Nearly 40 former Huskers were in NFL training camps.



Nebraska owns one of the most impressive histories of any school in producing NFL-caliber players. Since the start of Big 12 play in 1996, Nebraska has led all Big 12 schools with 65 players selected in the NFL Draft. No other conference school has had more than 57 players chosen in that period. The Huskers have been especially impressive on defense, with 43 players chosen since 1997. No other Big 12 school has had more than 30.

Three Huskers were selected in the 2010 NFL Draft, marking the 41st consecutive season at least three Nebraska players were taken in the draft.

HUSKERS IN THE NFL

Player	Team
Titus Adams, DT	Cleveland (Injured Reserve)
Zack Bowman, CB	Chicago
Stewart Bradley, LB	Philadelphia
Josh Brown, PK	St. Louis
Correll Buckhalter, RB	Denver
Josh Bullocks, S	Chicago
Adam Carriker, DT	Washington
Phillip Dillard, LB	New York Giants
Cody Glenn, LB	Indianapolis
Russ Hochstein, OL	Denver
Brandon Jackson, RB	Green Bay
Chris Kelsay, DE	Buffalo
Sam Koch, P	Baltimore
Lydon Murtha, OL	Miami
Carl Nicks, OL	New Orleans
Chris Patrick, OL	San Francisco (Injured Reserve)
Zach Potter, TE	Jacksonville
Dominic Raiola, C	Detroit
Barrett Ruud, LB	Tampa Bay
Scott Shanle, LB	New Orleans
Matt Slauson, OL	New York Jets
Le Kevin Smith, DT	Denver
Ndamukong Suh, DT	Detroit
Kyle Vanden Bosch, DE	Detroit
Fabian Washington, CB	Baltimore
Demorrio Williams, LB	Kansas City
Practice Squad	
Larry Asante, S	Cleveland
Chris Brooks, WR	Indianapolis
Barry Turner, DE	Chicago

LOFTY RANKINGS

Nebraska finished the 2009 season with its highest post-season ranking (No. 14 in both polls) since the 2001 season. The Huskers also started the 2010 season in its best poll position in several seasons.

> The Huskers were No. 8 in the preseason Associated Press Poll and were ranked ninth in the first USA Today Coaches Poll. The rankings represent NU's highest starting position since opening at No. 4 in the AP poll in 2001.

Nebraska's No. 8 preseason ranking was the first time in the top 10 at any point since being ranked 10th by the AP in October of 2003 following a 5-0 start to the season.

> NU is ranked fifth in the Oct. 10 AP poll and fourth in the coaches poll, Nebraska's highest rankings since entering the 2002 Rose Bowl against Miami ranked fourth in the nation. NUhad been No. 6 in the AP poll three times this season, before moving to fifth this week. NU rose two spots to fourth in the coaches poll after its victory at Kansas State.

> Nebraska received one first-place vote in the Sept. 19 USA Today Coaches Poll, the first time since 2001 that NU has received a first-place vote in either poll. This week, Nebraska received two first-place votes in the coaches poll.

HUSKERS CARRYING LATE-SEASON MOMENTUM INTO 2010

Nebraska entered 2010 with a surge of momentum after playing outstanding football late in the 2009 season.

Nebraska won six of its final seven games last fall, as it also did to finish the 2008 campaign. The 6-1 second-half records the past two seasons are the school's best seven-game finishes since 1999. Nebraska is one of only 12 teams in the FBS to open 2010 having won at least six of its final seven games last season.

▶ Nebraska's win over Kansas State gave the Huskers their 11th win in its past 12 games dating back to last season. Nebraska's 11-1 mark is its best stretch at any point since winning 13 straight games, including its final two games of 2000 and first 11 of 2001. Only Boise State and Ohio State are perfect in the past 12 games.

The Huskers are looking to improve their first-half record over the past two seasons. NU opened with a 3-0 record in 2008, but dropped three straight before its strong finish. Last fall, NU was 4-3 at the midway point of the season before its late-season surge. Pelini-coached Nebraska teams are 15-6 in games played before Halloween and 10-2 in games on or after Nov. 1, with the only losses against teams ranked in the top four nationally. The Huskers have dropped two games in each of the past two Octobers.

NEBRASKA HOPING TO CONTINUE FOURTH-QUARTER EXCELLENCE

Nebraska has been among the nation's best fourth-quarter teams each of the past two seasons. In 2008, NU ranked second nationally in fourth-quarter points scored (155) and fourth-quarter point differential (+103).

The 2009 season was no different as NU outscored the opposition 96-32, with the 32 points allowed tying Alabama for the lowest in the nation. The 64-point differential in the fourth quarter was the fourth-best nationally.

> The fourth-quarter highlight in 2009 was at No. 24 Missouri. NU trailed 12-0 entering the fourth quarter, before scoring 27 unanswered points. The rally from a 12-point fourth-quarter deficit tied a school record, and the 27 points were the most by NU in any quarter since the 2004 season opener, and the most in the fourth quarter since 2001.

> NU allowed nine Big 12 opponents just 23 fourth-quarter points and held eight foes without a fourth-quarter point.

▶ Nebraska outscored its opponents 154-55 in the second half in 2009. The 55 second-half points were the fewest allowed by any team in the nation. Only two opponents scored more than seven points in the second half in 2009 (Baylor-10, Colorado-13), and NU allowed only five offensive TDs in the second half.

• Under Bo Pelini, Nebraska is 24-2 when leading at any point in the fourth quarter. The lone losses were onepoint setbacks against Virginia Tech and Texas in 2009.

This season, Nebraska has allowed 21 fourth-quarter points, while scoring 34 of its own.

HUSKERS LOOK TO BUILD ON SUCCESS AGAINST RANKED TEAMS

Nebraska closed the 2009 season with a 33-0 victory over No. 22 Arizona in the Holiday Bowl--its third win of the year against a ranked opponent. The Huskers were 3-2 against ranked teams last season, defeating No. 24 Missouri, 27-12, and 20th-ranked Oklahoma, 10-3. Nebraska also suffered a pair of one-point setbacks, losing at No. 13 Virginia Tech, 16-15, and to No. 3 Texas, 13-12, in the Big 12 Championship Game.

Nebraska's three victories over ranked teams in 2009 were its most since posting four wins over ranked foes during a 12-1 campaign in 1999. Three upcoming Nebraska opponents-Texas, Oklahoma State and Missouri-are ranked in at least one of the major national polls this week.

INJURY BUG HITS HUSKERS DURING FALL CAMP

Nebraska endured more than its share of injuries during fall camp, with two returning starters sidelined for the entire season and two others out indefinitely.

> Senior offensive lineman Mike Smith suffered a leg injury during the first week of fall camp that will sideline the Las Vegas native for the season. Smith was Nebraska's starting left tackle each of the past two seasons, collecting 26 career starts. Smith was set to play a key role on the line this fall, with the ability to possibly serve as a key backup at tackle, guard or even center.

> Sophomore linebacker Sean Fisher also suffered a season-ending leg injury during fall camp. Fisher started six games as a redshirt freshman last fall, and was expected to be among the Huskers' top linebackers in 2010.

Sophomore linebacker Will Compton joined Fisher on the sidelines when he suffered a foot injury in practice on Sept. 2, just two days before the opener. Compton is hoping to return to action soon.

> Senior tight end Dreu Young underwent back surgery in late August and is out for an extended period of time. Young also battled back issues during his junior campaign.

Junior reserve cornerback Anthony Blue suffered his second knee injury in the past 2 1/2 years during fall camp and will be sidelined for the year. Blue was expected to be among Nebraska's top reserves at corner, and was also one of the Huskers' top special teams perfomers last season.

CONFERENCE CROWNS

Nebraska returned to the Big 12 Championship Game in 2009, making its fifth appearance in the contest.

The Huskers played in three of the first four Big 12 title games. Nebraska is one of three teams to capture two or more Big 12 titles, joining Oklahoma with six and Texas with three. Kansas State, Texas A&M and Colorado each captured one Big 12 crown. Oklahoma leads the way with seven Big 12 title game appearances, followed by Nebraska and Texas with five each. Nebraska and Texas' meeting in the title game was the third meeting between the two schools in the game, the most played matchup in Big 12 Championship history.

The Huskers have won 43 football conference championships overall, including eight under Coach Bob Devaney and 13 under Coach Tom Osborne. Oklahoma has won 37 conference championships to rank second behind NU among league schools.

BIG 12 HISTORY

Championship Game Participants				
Year	North	South	Big 12 Champ	
1996	Nebraska	Texas	Texas	
1997	Nebraska	Texas A&M	Nebraska	
1998	Kansas St.	Texas A&M	Texas A&M	
1999	Nebraska	Texas	Nebraska	
2000	Kansas St.	Oklahoma	Oklahoma	
2001	Colorado	Texas	Colorado	
2002	Colorado	Oklahoma	Oklahoma	
2003	Kansas St.	Oklahoma	Kansas State	
2004	Colorado	Oklahoma	Oklahoma	
2005	Colorado	Texas	Texas	
2006	Nebraska	Oklahoma	Oklahoma	
2007	Missouri	Oklahoma	Oklahoma	
2008	Missouri	Oklahoma	Oklahoma	
2009	Nebraska	Texas	Texas	

NEBRASKA AMONG LEADERS IN

ASSOCIATED PRESS NATIONAL TITLES

Notre Dame leads the nation by winning eight Associated Press national titles since 1936, with Oklahoma (7), Alabama (6), Miami (5), USC (5), Nebraska (4) and Minnesota (4) next in line. While the Huskers were awarded the national title by the coaches in 1997, NU finished second to Michigan in the AP poll.

In 1970, Nebraska was awarded the AP national title, but not the coaches (Texas was first, Ohio State second and NU third) as the final poll was released before the bowl games were played. In the coaches poll (since 1950), Nebraska is tied for fourth with Miami and Texas with four titles, behind Alabama and Oklahoma with six apiece, and USC with five.

HUSKERS' TOP 10 HOME CROWDS

No.	Attend.	Opponent	Date
1.	86,304	LaLafayette (W, 55-0)	Sept. 26, 2009
2.	86,115	Oklahoma (W, 10-3)	Nov. 7, 2009
3.	86,107	Texas Tech (L, 31-10)	Oct. 17, 2009
4.	85,998	Kansas State (W, 17-3)	Nov. 21, 2009
5.	85,938	Iowa State (L, 9-7)	Oct. 24, 2009
6.	85,831	Virginia Tech (L, 35-30)	Sept. 27, 2008
7.	85,800	Colorado (W, 37-14)	Nov. 24, 2006
8.	85,732	Idaho (W, 38-17)	Sept. 11, 2010
9.	85,719	Florida Atlantic (W, 49-3)	Sept. 5, 2009
10.	85,573	So. Dakota St. (W, 17-3)	Sept. 25, 2010

LARGEST CROWDS TO SEE NEBRASKA PLAY

<u>No.</u>	Opponent	Attend.			
1.	at Penn State, Sept. 14, 2002	110,753			
2.	Miami (Rose Bowl), Jan. 3, 2002	93,781			
3.	Stanford (Rose Bowl), Jan. 1, 1941	92,000			
	at USC, Sept. 16, 2006	92,000			
5.	vs. Louisiana-Lafayette, Sept. 26, 2009	86,304			
6.	vs. Oklahoma, Nov. 7, 2009	86,115			
7.	vs. Texas Tech, Oct. 17, 2009	86,107			
8.	vs. Kansas State, Nov. 21, 2009	85,998			
9.	at Texas, Oct. 27, 2007	85,968			
10.	vs. Iowa State, Oct. 24, 2009	85,938			
home games in bold					

NCAA RECORD SELLOUT STREAK

One of the most remarkable streaks in collegiate sports reached another milestone on Sept. 26, 2009, against Louisiana-Lafayette when Nebraska celebrated the 300th consecutive sellout at Memorial Stadium. A stadium record crowd of 86,304 fans were on hand for the historic event, and the streak will reach 308 games this Saturday and is expected to reach 311 by season's end. The sellout streak dates back to Hall of Fame Coach Bob Devaney's first year in 1962 (vs. Missouri on Nov. 3). Notre Dame is second in all-time consecutive sellouts with 217, 91 fewer than Nebraska.

NU Owns Dominant Advantage at Memorial Stadium

Nebraska has rewarded the loyalty of its fans with incredible success at Memorial Stadium through the years.

• Nebraska has won at least six home games in 19 of the past 23 seasons. Nebraska is 132-18 at home in the last 22 seasons (since 1989).

• During Nebraska's run of success at home in the past 25 years, NU has had three home winning streaks of 20 or more games, and overall has posted 40 unbeaten and untied home seasons.

The Huskers are 501-137-20 (.776, 658 games, 121 years) in Lincoln, and 376-114-13 (.759, 503 games, 88 years) in Memorial Stadium (since 1923). Nebraska has had 41 straight winning home seasons.

Nebraska currently carries a five-game home winning streak.

NEBRASKA CRACKS TOP 10 IN AVERAGE HOME ATTENDANCE

Nebraska ranked 10th nationally and second among Big 12 schools in average attendance in 2009. Nebraska averaged a school-record 85,888 fans for seven home games, including a school-record 86,304 fans against Louisiana-Lafayette. Five Big 12 teams ranked in the top 30 nationally in attendance, led by fourth-ranked Texas (101,175 fans per game).

NEBRASKA SET FOR MOVE TO BIG TEN IN 2011

June 11, 2010 was a historic day for the University of Nebraska, as NU was admitted to the Big Ten Conference as the 12th member of the nation's oldest conference. The Cornhuskers will begin play in the Big Ten in 2011-12.

The Huskers have a long history of meeting Big Ten opponents on the gridiron, compiling an 81-68-10 all-time record against the league's other 11 members. Nebraska most recently met a Big Ten opponent in a 32-28 victory over Michigan in the 2005 Alamo Bowl. NU's last regular-season matchup with a Big Ten opponent was a home-and-home series in 2002 and 2003 with Penn State. The schools split the two games, each winning at home.

The Big Ten Conference announced its divisional alignment on Sept. 1. The Huskers will compete in a football division with Iowa, Michigan, Michigan State, Minnesota and Northwestern. The other division is comprised of Illinois, Indiana, Ohio State, Penn State, Purdue and Wisconsin. Nebraska's first Big Ten game will be at Wisconsin on Oct. 1, 2011, with its first Big Ten home game against Ohio State on Oct. 8, 2011.

HUSKERS COMPETE IN FINAL SEASON IN BIG 12 CONFERENCE

With Nebraska's move to the Big Ten on the horizon, 2010 marks Nebraska's final season of action in the Big 12. The conference has been NU's home since 1996 and the Huskers have had their share of football success in the league. Nebraska has played in the Big 12 Championship Game five times, including the 2009 title game at Cowboys Stadium in Arlington, Texas. Nebraska has captured Big 12 titles in 1997 and 1999.

• Nebraska's five Big 12 Championship Game appearances are tied for second among all Big 12 schools along with Texas, trailing only Oklahoma's seven Big 12 Championship Game appearances.

▶ Nebraska has squared off against three conference foes more than 100 times, including 116 meetings with Kansas, 104 with Iowa State and 103 with Missouri.

▶ Nebraska and Kansas will meet for the 105th consecutive season in 2010, which is currently the nation's longest uninterrupted streak. Overall, the 116 meetings are the third most of any series in the country.

▶ Nebraska will play its final Big 12 Conference game against Colorado on Friday, Nov. 26. The 2010 season will mark the 15th straight year the Big 12 North schools have met on the day after Thanksgiving and the 21st straight year Nebraska has played on that date, meeting Oklahoma six consecutive years from 1990 to 1995.

SEEING DOUBLE

15

The 2010 Nebraska roster includes three sets of twins and five total sets of brothers. Courtney and Steven Osborne of Garland, Texas, signed with the Huskers in 2008 and enter their third season in the program—Courtney as a safety and Steven at wide receiver. Colin and Conor McDermott walked on to Nebraska from Omaha Creighton Prep high school and will both be sophomore defensive ends this fall. Jake and Spencer Long also hail from Omaha (Elkhorn High School) and are in their second season in the program. Jake lines up at tight end, while Spencer is an offensive lineman.

In addition to the three sets of twins, Nebraska also has another set of brothers on the roster—Ben and Jake Cotton. The Cottons are the sons of Nebraska associate head coach Barney Cotton, and senior defensive back Adam Watson is the son of offensive coordinator Shawn Watson. In addition, walk-on freshman offensive lineman Mark Pelini is the nephew of Bo and Carl Pelini.





CASSIDY PLACED ON SCHOLARSHIP

Nebraska junior safety **Austin Cassidy** is the latest Husker to go from walk-on to scholarship player. Cassidy was awarded a scholarship by Head Coach Bo Pelini before the 2010 season. Agraduate of Lincoln Southwest High School, Cassidy has been a key performer on NU's special teams in 2008 and 2009. In addition to continuing in that role this fall, the 6-1, 210-pound Cassidy sees action in the secondary.

Pelini has made the walk-on program a huge priority since taking over the Nebraska program. In his first three recruiting classes, Nebraska has welcomed nearly 70 walk-on players into the Nebraska program.

CAPUTO PRESENTED WITH JAKE YOUNG MEMORIAL SCHOLARSHIP

Nebraska junior center Mike Caputo was presented with the Jake Young Memorial Endowed Scholarship before the Idaho game. The scholarship is awarded to a varsity football student-athlete who demonstrates a high level of athletic and academic achievement and effective leadership skills. The scholarship honors the former Nebraska All-America and Academic All-America center who was killed in a terrorist attack in Bali in October of 2002.

Caputo, a graduate of Millard North High School, has moved into the role of starting center this fall. He was Nebraska's No. 2 center each of the past two seasons. Originally a walk-on Caputo was presented a scholarship before the start of the 2009 season.

CRICK EARNS BERRINGER SCHOLARSHIP

Nebraska junior defensive tackle Jared Crick was presented with the Brook Berringer Memorial Endowed Scholarship before the Western Kentucky game. The scholarship was endowed in the memory of former NU quarterback Brook Berringer who died in a plane crash on April 18, 1996. Criteria for the scholarship includes the following: football student-athlete; involved in community service with high ideals, excellent character and integrity.

A native of Cozad, Neb., Crick has excelled on and off the field during his time with the Cornhuskers. Crick was a firstteam all-conference selection last season during a breakout sophomore season. Off the field, Crick was named to the 2010 Brook Berringer Citizenship Team for his work in the community. Crick has volunteered on team hospital visits, as a speaker at elementary schools and during a World War II veterans visit.

FISHER PRESENTED SULLIVAN SCHOLARSHIP

Nebraska sophomore linebacker **Sean Fisher** was presented the George Finley Sullivan Endowed Scholarship before the start of the South Dakota State game. "Sully" as many call him is admired by hundreds of former Husker student-athletes and taped thousands of ankles while serving as Nebraska's head trainer from 1977 to 1995, and as an Assistant Athletic Trainer and Head Physical Therapist from 1953 to 1977.

The scholarship was fully endowed in Sullivan's honor in 2008 by the Touchdown Club of Nebraska, Inc., and many former Husker student-athletes graciously contributed to the fund. The scholarship will be presented annually to a "Nebraska varsity football student-athlete who has demonstrated a high level of athletic and academic achievement, with a strong commitment to community, effective leadership skills, a high degree of integrity, and commitment to excellence in all endeavors." Preference is given to student-athletes who intend to pursue a career in a health-related field.

Fisher suffered an injury during the fall camp and is out for the season, but was a key member of NU's defense in 2009. Fisher carries a 4.0 cumulative grade-point average in business administration.

NEBRASKA FOOTBALL—A FAMILY AFFAIR

The Cotton family is one of just several father-son combinations who have played for Nebraska represented on the 2010 Cornhusker roster. Barney lettered at Nebraska in 1976-78, while Ben is a sophomore tight end and Jake is a freshman defensive lineman.

Other current Nebraska players whose fathers also played at NU include DB Joey Felici (Tony, 1980-82), LB Sean Fisher (Todd, 1983), DE Andy Gdowski (Tom, 1980-82), WR KC Hyland (John, 1970-72), DB Brent Moravec (Mark, 1980-82), DE Jay Martin (Bob, 1973-75), C Cole Pensick (Dan, 1977-79), LB Colby Starkebaum (John, 1972-74) and DT Baker Steinkuhler (Dean, 1981-83).

NFL HAS LARGE INFLUENCE ON NEBRASKA ROSTER

Several players also have family connections with the National Football League. Barney Cotton logged four seasons in the NFL with the Cincinnati Bengals and St. Louis Cardinals from 1979 to 1982. Other players whose fathers played in the NFL include CB Anthony Blue (Anthony, Sr., Seattle, 1987), QB Zac Lee (Bob, Minnesota, Atlanta, L.A. Rams, 1969-80), Jay Martin (Bob, N.Y. Jets, San Francisco, 1976-79), Baker Steinkuhler (Dean, Houston, 1984-91), DB Anthony West (Robert, Kansas City, San Francisco, 1972-74) and IB Lester Ward (Lester, Sr., Dallas).

NEBRASKA FOOTBALL CONTINUES TO WIN IN THE CLASSROOM

Nebraska football has long been one of the nation's most successful programs on the field. Success in the classroom is also a cornerstone of the Nebraska football program.

NU AMONG LEADERS IN ACADEMIC ALL-BIG 12 SELECTIONS

Nebraska had 22 players named to the 2009 academic All-Big 12 team, including 15 first-team selections, and seven second-team honorees. Nebraska's 22 honorees were the second-highest total in the Big 12 Conference.

The group was highlighted by defensive back Austin Cassidy and linebacker Sean Fisher, who were each nominated with a 4.0 grade-point average. Fisher has a perfect cumulative grade-point average, while Cassidy earned a perfect 4.0 grade-point average in the two previous semesters. Fisher and Cassidy were two of just three student-athletes in the Big 12 Conference nominated with a perfect 4.0 grade-point average.

NATION-LEADING TOTAL OF COSIDA ACADEMIC ALL-AMERICANS

Seniors Todd Peterson and Tyler Wortman were selected as second-team ESPN the Magazine/CoSIDA Academic All-Americans in 2008. The selection of Peterson and Wortman gave NU a nation-leading total of 98 CoSIDA Academic All-Americans in football. Nebraska also leads the nation in academic All-Americans with 277 academic All-Americans across all teams and all sports entering the 2010-11 academic year.

SENIOR CLASS IN STRONG ACADEMIC STANDING

Nebraska's 23-player senior class includes six players who will play the 2010 season as graduate students. Among those, defensive end Tyrone Fahie graduated in December of 2009 in just 3 ½ years, while offensive lineman D.J. Jones, quarterback Zac Lee and defensive back Anthony West picked up their degrees in May. Tight end Mike McNeill and offensive lineman Mike Smith joined the group in summer commencement exercises.

Another nine seniors are expected to complete their degree work in the fall, giving the Huskers 15 graduates in time for the bowl game. All but one member of the senior class are expected to complete their degrees by the end of the 2011 spring semester.

Among Bo Pelini's first three senior classes, 52 of 57 players are on track to earn their degree by next August.

NEBRASKA LEADS BIG 12 IN EXHAUSTED ELIGIBILITY GRADUATION RATES

Nebraska athletic teams continue to pace the Big 12 Conference in the classroom, leading the Big 12 in the exhausted eligibility graduation rate for the seventh consecutive year with an impressive 94 percent rate.

Nebraska continues to set the pace in the Big 12 in terms of Exhausted Eligibility graduation rates. The exhausted eligibility rate surveys the graduation rate of scholarship student-athletes in 10 incoming freshman classes who complete their eligibility at the university. Nebraska's exhausted eligibility rate has improved 22 percentage points since the inception of the rate in 1991-92.

NATIONAL RANKINGS

		105	
Asso	OCIATED PRESS (O	ст. 10)	
No.	Team (1st)	Record	Points
1.	Ohio State (34)	6-0	1,453
2.	Oregon (15)	6-0	1,427
3.	Boise State (8)	5-0	1,395
4.	TCU (1)	6-0	1,304
5.	Nebraska	5-0	1,236
6.	Oklahoma (2)	5-0	1,225
7.	Auburn	6-0	1,104
8.	Alabama	5-1	1,021
9.	LSU	6-0	999
10.	South Carolina	4-1	978
11.	Utah	5-0	926
12.	Arkansas	4-1	813
13.	Michigan State	6-0	806
14.	Stanford	5-1	732
15.	lowa	4-1	648
16.	Florida State	5-1	547
17.	Arizona	4-1	472
18.	Wisconsin	5-1	410
19.	Nevada	6-0	376
20.	Oklahoma State	5-0	348
21.	Missouri	5-0	298
22.	Florida	4-2	209
23.	Air Force	5-1	187
24.	Oregon State	3-2	186
25.	West Virginia	4-1	141
	U		
1154	TODAY COACHES (Ост 10)	
	Team (1st)	Record	Points
1.	Ohio State (49)	6-0	1,455
2.	Oregon (6)	6-0	1,388
3.	Boise State (1)	5-0	1,335
4.	Nebraska (2)	5-0	1,272
5.	TCU (1)	6-0	1,213
6.	Oklahoma	5-0	1,193
7.	Auburn	6-0	1,060
8.	Alabama	5-1	1,029
9.	LSU	6-0	1,025
10.	Utah	5-0	940
10.	Michigan State	6-0	838
11. 12.	South Carolina	6-0 4-1	835
12.	Arkansas	4-1 4-1	835 780
13. 14.	lowa	4-1 4-1	780
14. 15.	Stanford	4-1 5-1	618
15. 16.	Wisconsin	5-1 5-1	542
TO.	VV ISCOTISTI	2-T	54Z

14.	IOWa	4-1	/10
15.	Stanford	5-1	618
16.	Wisconsin	5-1	542
17.	Florida State	5-1	496
18.	Oklahoma State	5-0	478
19.	Missouri	5-0	434
20.	Arizona	4-1	367
21.	Nevada	6-0	329
22.	Florida	4-2	242
23.	Air Force	5-1	151
24.	Michigan	5-1	137
25.	West Virginia	4-1	88

HUSKERS IN THE 2010 POLLS Date AP C H Results

Date	AP	C	н	Results
Pre.	8	9		def. Western Kentucky, 49-10
9-7	6	7		def. Idaho, 38-17
9-12	8	8		def. Washington, 56-21
9-19	6	7		def. South Dakota State, 17-3
9-26	6	6		idle
10-3	7	6		def. Kansas State, 48-13
10-10	5	4	5	

NEBRASKA POSSIBLE STARTERS AT A GLANCE Offense Returning Starters (*-Letters Earned)

RETURNING STARTERS (*-LETTERS EARNED)				
Pos.–Player	Yr.	Ht/Wt	Notable	
WR-Niles Paul***	Sr.	6-1/220	Four or more catches in five of past 10 games/Ninth in career receptions	
WR-Brandon Kinnie*	Jr.	6-3/220	Career-high 105 yards at Washington/Team leader with 17 catches	
WR-Mike McNeill***	Sr.	6-4/235	67 career receptions/made move to wide receiver during spring ball	
TE-Ben Cotton*	So.	6-6/255	Brings combination of physical blocker and big receiving target	
LT– Jeremiah Sirles	RFr.	6-6/310	Joins Taylor Martinez as only freshmen to earn starts in 2010	
LG–Keith Williams***	Sr.	6-5/310	Physical presence at guard is in third season as NU starter	
C-Mike Caputo**	Jr.	6-1/275	Smallest of offensive linemen was key reserve each of past two years	
RG–Ricky Henry*	Sr.	6-4/305	Tenacious competitor has started 19 consecutive games	
RT–D.J. Jones**	Sr.	6-5/315	Versatile performer has started eight straight games dating back to 2009	
-or- Marcel Jones**	Jr.	6-7/315	Would give NU strong 1-2 option at RT, but injury has kept him on sideline	
QB– Taylor Martinez	RFr.	6-1/205	Set NU frosh records for rushing yards and total offense at KSU	
FB-Tyler Legate*	Jr.	5-10/235	Primarily a lead blocker/Also had three catches and a TD grab in '09	
IB–Roy Helu Jr.***	Sr.	6-0/220	Poised to make a move into top 10 on NU career rushing list	
-or- Rex Burkhead*	So.	5-11/210	Averaging nearly seven yards per rush and 16 yards per catch	

DEFENSE

l				
	Pos.–Player	Yr.	Ht/Wt	Notable
	DE-Pierre Allen***	Sr.	6-5/265	30 career starts are most on defense/Team-high six QB hurries
	DT–Jared Crick**	Jr.	6-6/285	12 sacks and 20 TFL in career/Preseason Big 12 Defensive POY
	DT-Baker Steinkuhler*	So.	6-6/290	Has 3.5 sacks for 30 yards in first five career starts
	DE-Cameron Meredith*	So.	6-4/265	Big game at KSU with seven tackles, a sack and a QB hurry
	MIKE-Lavonte David	Jr.	6-1/210	Team leader with 60 tackles/Top two NU tackle efforts in past six years
	WILL-Eric Martin*	So.	6-2/240	Special teams leader moved into first unit in week two/17 tackles
	-or- Alonzo Whaley	So.	6-1/225	Five tackles in first career game vs. WKU/9 tackles on season
	NICKEL–Eric Hagg***	Sr.	6-2/210	25 career starts at nickel back/10 tackles and two INTs in 2010
	LCB–Prince Amukamara***	Sr.	6-1/205	Team-high six PBU in 2010/20 career PBU and 5 interceptions
	RCB-Alfonzo Dennard**	Jr.	5-10/195	First career INT for TD at Washington/Three picks in 2010
	S-DeJon Gomes*	Sr.	6-0/200	Hand in nine turnovers in past 15 games, including INT for TD vs. Idaho
	S-Rickey Thenarse***	Sr.	6-0/210	Back from 2009 knee surgery/Third on team with 28 tackles
	-or- P.J. Smith*	So.	6-2/210	Two starts in first five games/Three picks through five games
	SPECIAL TEAMS			
	Pos.–Player	Yr.	Ht/Wt	Notable
l	PK–Alex Henery***			
L	The full full full full full full full ful	Sr.	6-2/175	54-61 in career on FG/12 career multi-FG games, 6 in 2009
	P–Alex Henery***	Sr. Sr.	6-2/175 6-2/175	54-61 in career on FG/12 career multi-FG games, 6 in 2009 Seven of 18 punts inside 20/Big 12-best 30 downed inside 20 in 2009
	'			, , , , , , , , , , , , , , , , , , , ,
	P–Alex Henery***	Sr.	6-2/175	Seven of 18 punts inside 20/Big 12-best 30 downed inside 20 in 2009
	P–Alex Henery*** KO–Adi Kunalic***	Sr. Sr.	6-2/175 6-0/190	Seven of 18 punts inside 20/Big 12-best 30 downed inside 20 in 2009 Among national leaders in touchbacks past three years/15 in 2010
	P–Alex Henery*** KO–Adi Kunalic*** KOR–Niles Paul***	Sr. Sr. Sr.	6-2/175 6-0/190 6-1/220	Seven of 18 punts inside 20/Big 12-best 30 downed inside 20 in 2009 Among national leaders in touchbacks past three years/15 in 2010 Second on Nebraska career kickoff return yards list
	P–Alex Henery*** KO–Adi Kunalic*** KOR–Niles Paul*** Brandon Kinnie*	Sr. Sr. Sr. Jr.	6-2/175 6-0/190 6-1/220 6-3/220	Seven of 18 punts inside 20/Big 12-best 30 downed inside 20 in 2009 Among national leaders in touchbacks past three years/15 in 2010 Second on Nebraska career kickoff return yards list Two returns for 75 yards against Washington
	P–Alex Henery*** KO–Adi Kunalic*** KOR–Niles Paul*** Brandon Kinnie* Tim Marlowe*	Sr. Sr. Sr. Jr. So.	6-2/175 6-0/190 6-1/220 6-3/220 5-10/175	Seven of 18 punts inside 20/Big 12-best 30 downed inside 20 in 2009 Among national leaders in touchbacks past three years/15 in 2010 Second on Nebraska career kickoff return yards list Two returns for 75 yards against Washington Career-long 42-yard kickoff return against Western Kentucky
	P–Alex Henery*** KO–Adi Kunalic*** KOR–Niles Paul*** Brandon Kinnie* Tim Marlowe* PR–Niles Paul***	Sr. Sr. Sr. Jr. So. Sr.	6-2/175 6-0/190 6-1/220 6-3/220 5-10/175 6-1/220	Seven of 18 punts inside 20/Big 12-best 30 downed inside 20 in 2009 Among national leaders in touchbacks past three years/15 in 2010 Second on Nebraska career kickoff return yards list Two returns for 75 yards against Washington Career-long 42-yard kickoff return against Western Kentucky Averaging a Big 12-best 10.9 yards on 11 returns this season



NEBRASKA DEPTH CHART-TEXAS

OFFENSE

Pos.	No.	Name, Ht., Wt., Yr.
WR X	84	Brandon Kinnie, 6-3, 220, Jr.
	8	Will Henry, 6-5, 215, Sr.
LT	71	Jeremiah Sirles, 6-6, 310, RFrOR-
	50	Jermarcus Yoshi Hardrick, 6-7, 320, Jr.
LG	68	Keith Williams, 6-5, 310, Sr.
	63	Andrew Rodriguez, 6-6, 325, Fr.
С	58	Mike Caputo, 6-1, 275, Jr.
	62	Cole Pensick, 6-2, 270, RFr.
RG	74	Ricky Henry, 6-4, 305, Sr.
	76	Brent Qvale, 6-7, 320, RFr.
RT	73	D.J. Jones, 6-5, 310, Sr OR-
	78	Marcel Jones, 6-7, 315, Jr.
TE	81	Ben Cotton, 6-6, 255, So.
	25	Kyler Reed, 6-3, 230, So.
	41	Jake Long, 6-4, 235, RFr.
WR Z	24	Niles Paul, 6-1, 220, Sr.
	11	Curenski Gilleylen,
	1	Khiry Cooper, 6-2, 195, SoOR-
	6	Tim Marlowe, 5-10, 175, So.
ZEBRA	44	Mike McNeill, 6-4, 235, Sr.
	18	Quincy Enunwa, 6-2, 205, Fr.
QB	3	Taylor Martinez, 6-1, 205, RFr.
	17	Cody Green, 6-4, 225, So.
	5	Zac Lee, 6-2, 215, Sr.
IB	10	Roy Helu Jr., 6-0, 220, SrOR-
	22	Rex Burkhead, 5-11, 210, So.
	27	Dontrayevous Robinson, 6-1, 230, So.
FB	48	Tyler Legate, 5-10, 235, Jr.
	33	Ryan Hill, 6-3, 255, Jr.
	31	C.J. Zimmerer, 6-0, 230, RFr.

DEFENSE

Pos.	No.	Name, Ht., Wt., Yr.
DE	34	Cameron Meredith, 6-4, 265, So.
	9	Jason Ankrah, 6-4, 260, RFr.
DT	55	Baker Steinkuhler, 6-6, 290, So.
	90	Terrence Moore, 6-3, 285, Jr.
DT	94	Jared Crick, 6-6, 285, So.
	53	Thaddeus Randle, 6-1, 280, RFr.
DE	95	Pierre Allen, 6-5, 265, Sr.
	98	Josh Williams, 6-4, 255, So.
WILL	4	Lavonte David, 6-1, 210, Jr.
	36	Mathew May, 6-1, 215, JrOR-
	41	Thomas Grove, 6-2, 225, Sr.
MIKE	46	Eric Martin, 6-2, 240, SoOR-
	45	Alonzo Whaley, 6-1, 225, So.
NICKEL	28	Eric Hagg, 6-2, 210, Sr.
1.1	8	Austin Cassidy, 6-1, 210, Jr.
LCB	21	Prince Amukamara, 6-1, 205, Sr.
	17	Ciante Evans, 5-11, 185, Fr.
S	7	DeJon Gomes, 6-0, 200, Sr.
. · · ·	5	Anthony West, 6-0, 205, Sr.
S	3	Rickey Thenarse, 6-0, 210, SrOR-
	13	P.J. Smith, 6-2, 210, So.
RCB	15	Alfonzo Dennard, 5-10, 195, Jr.
	2	Antonio Bell, 6-2, 190, SoOR-
	10	Dijon Washington, 6-0, 185, RFr.

SPECIAL TEAMS

Pos.	No.	Name, Ht., Wt., Yr.
РК	90	Alex Henery, 6-2, 175, Sr.
	1	Adi Kunalic, 6-0, 190, Sr.
Р	90	Alex Henery, 6-2, 175, Sr.
	96	Brett Maher, 6-0, 170, So.
LS	92	P.J. Mangieri, 6-4, 245, So.
	67	Sam Meginnis, 6-2, 225, So.
ко	1	Adi Kunalic, 6-0, 190, Sr.
HOLD	96	Brett Maher, 6-0, 170, So.
	8	Austin Cassidy, 6-1, 210, Jr.
KOR	24/84	Niles Paul/Brandon Kinnie
PR	24	Niles Paul, 6-1, 220, Sr.

HUSKERS.COM



CAREER STARTS OFFENSE

٢.		
	Mike McNeill, Sr., WR 27	
	Mike Smith, Sr., OT	
	Keith Williams, Sr., OG 24	
	Niles Paul, Sr., WR23	
	Roy Helu Jr., Sr., IB	
	Ricky Henry, Sr., OG 19	
	Marcel Jones, Jr., OT	
	Dreu Young, Sr., TE12	
	Zac Lee, Sr., QB 12	
	D.J. Jones, Sr., OT	
	Tyler Legate, Jr., FB7	
	Brandon Kinnie, Jr., WR	
	Taylor Martinez, RFr., QB5	
	Jeremiah Sirles, RFr., OT5	
	Mike Caputo, Jr., C5	
	Ben Cotton, So., TE 5	
	Kyler Reed, So., TE 4	
	Khiry Cooper, So., WR 4	
	Curenski Gilleylen, Jr., WR 2	
	Cody Green, So., QB 2	
	Rex Burkhead, So., IB 1	

SPECIAL TEAMS

Alex Henery, Sr., PK
Adi Kunalic, Sr., KO 44
Alex Henery, Sr., P 19

DEFENSE

Pierre Allen, Sr., DE	30
Eric Hagg, Sr., DB	25
Prince Amukamara, Sr., CB	
Jared Crick, Jr., DT	
Anthony West, Sr., DB	
Alfonzo Dennard, Jr., CB	14
DeJon Gomes, Sr., S	
Rickey Thenarse, Sr., S	
Will Compton, So., LB	
Lance Thorell, Jr., CB	6
Sean Fisher, So., LB	6
Baker Steinkuhler, So., DT	5
Cameron Meredith, So., DE	5
Lavonte David, Jr., LB	5
Anthony Blue, So., CB	2
Eric Martin, So., LB	2
P.J. Smith, So., S	2
Alonzo Whaley, So., LB	1

PRONUNCIATION

Prince Amukamara	ah-moo-kuh-mare-uh
Khiry Cooper	KY-ree
Alfonzo Dennard	DENN-erd
Quincy Enunwa	uh-NUN-wuh
Ciante Evans	SEE-on-tay
Tyrone Fahie	FOY
Curenski Gilleylen	
Roy Helu Jr	HEL-lou
Faron Klingelhoefer	fair-in
Micah Kreikemeier	
Adi Kunalic	
Tyler Legate	luh-GATE
Brett Maher	
Brent Qvale	kwal-lee
Baker Steinkuhler	STINE-kooler
Rickey Thenarse	tuh-NARSE
-	

2010 NEBRASKA CORNHUSKERS ROSTER

<u>lo.</u>	***	Name Allon Diarro	Pos.	Ht.	Wt.	Yr.	Hometown (High School/College)
95		Allen, Pierre	DE	6-5	265	Sr.	Denver, Colo. (Thomas Jefferson)
1	***	Amukamara, Prince	CB	6-1	205	Sr.	Glendale, Ariz. (Apollo)
0		Anderson, Kenny	DE	6-2	255	So.	Omaha, Neb. (Millard West)
9		Ankrah, Jason	DE	6-4	260	RFr.	Gaithersburg, Md. (Quince Orchard)
0		Ash, Nick	OL	6-5	275	RFr.	Keller, Texas
7		Ashburn, Walker	DE	6-2	240	Fr.	Kenner, La.
2		Barry, Robert	TE	6-8	240	RFr.	Battle Creek, Neb.
0		Bart, Josh	DB	6-1	175	Fr.	Aurora, Neb.
2	*	Bell, Antonio	CB	6-2	190	So.	Daytona Beach, Fla. (Mainland)
0		Bell, Kenny	WR	6-1	175	Fr.	Boulder, Colo. (Fairview)
9	*	Blatchford, Justin	DB	6-1	200	So.	Ponca, Neb.
4	**	Blue, Anthony	CB	5-10		Jr.	Cedar Hill, Texas
9		Broekemeier, Joe	WR	6-4	210	Sr.	Aurora, Neb. (Aurora)
2	*	Burkhead, Rex	IB	5-11		So.	Plano, Texas
8	**	Caputo, Mike	OL	6-1	275	Jr.	Omaha, Neb. (Millard North)
.6	*	Carnes, Brion	QB	6-1	190	Fr.	Bradenton, Fla. (Manatee)
8		Cassidy, Austin	S	6-1	210	Jr.	Lincoln, Neb. (Southwest)
1		Chapek, Brandon	OL	6-5	305	RFr.	Wahoo, Neb. (Bishop Neumann)
7		Choi, Seung Hoon	OL	6-2	295	So.	Lincoln, Neb. (Christian)
2		Coffey, Jesse	OL	6-7	290	RFr.	Denton, Texas (Guyer)
1	*	Compton, Will	LB	6-2	225	So.	Bonne Terre, Mo. (North County)
6		Cooper, Corey	DB	6-1	205	Fr.	Maywood, III. (Proviso East)
1	*	Cooper, Khiry	WR	6-2	195	So.	Shreveport, La. (Calvary Baptist Academy)
1	*	Cotton, Ben	TE	6-6	255	So.	Ames, Iowa
6		Cotton, Jake	DT	6-6	275	Fr.	Lincoln, Neb. (Southeast)
4	**	Crick, Jared	DT	6-6	285	Jr.	Cozad, Neb.
7		Criss, Scott	OL	6-3	260	RFr.	Omaha, Neb. (Creighton Prep/Wyoming)
95		Daake, Tyler	P/PK	6-2	210	RFr.	Norfolk, Neb. (Norfolk Catholic)
27		Damkroger, Jon	P/PK	6-1	190	Jr.	Firth, Neb. (Norris/Nebraska-Omaha)
97		Dann, Jason	P/PK	6-0	175	Fr.	Richardson, Texas (Lake Highlands)
4		David, Lavonte	LB	6-1	210	Jr.	Miami, Fla. (Northwestern/Fort Scott CC)
	*				190		Bridgeport, Neb.
81 F	**	Dean, Jase	CB	6-0		So.	
15	**	Dennard, Alfonzo	CB	5-10		Jr.	Rochelle, Ga. (Wilcox County)
37		Dixon, Taylor	WR	5-11		So.	Wauneta, Neb. (Wauneta-Palisade)
32		Ebke, Jim	S	6-0	210	Jr.	Lincoln, Neb. (East/South Dakota State)
8		Enunwa, Quincy	WR	6-2	205	Fr.	Moreno Valley, Calif. (Rancho Verde)
.7		Evans, Ciante	DB	5-11	185	Fr.	Arlington, Texas (Juan Seguin)
38		Evans, Tyler	WR	6-1	180	Fr.	Waverly, Neb.
92		Fahie, Tyrone	DE	6-3	255	Sr.	Virginia Beach, Va. (Ocean Lakes)
25		Felici, Joey	DB	5-9	170	Fr.	Omaha, Neb. (Millard South)
42	*	Fisher, Sean	LB	6-6	235	So.	Omaha, Neb. (Millard North)
30		Foster, Derek	DB	5-11	170	Fr.	Elm Creek, Neb.
30		Gdowski, Andy	DE	6-3	235	Fr.	Grand Island, Neb.
11	**	Gilleylen, Curenski	WR	6-0	215	Jr.	Leander, Texas
7	*	Gomes, DeJon	DB	6-0	200	Sr.	Hayward, Calif. (Logan/City College of San Francisco
11		Green, Andrew	DB	6-0	190	RFr.	San Antonio, Texas (James Madison)
17	*			6-4	225	So.	
		Green, Cody	QB				Dayton, Texas
56	***	Greenfield, Beaux	LS	6-0	220	Fr.	Belleville, III. (West)
11	***	Grove, Thomas	LB	6-2	225	Sr.	Arlington, Neb.
99		Guy, Jay	DL	6-1	305	Fr.	Houston, Texas (Eisenhower)
28	***	Hagg, Eric	DB	6-2	210	Sr.	Peoria, Ariz. (Ironwood)
50		Hardrick, Jermarcus	OL	6-7	320	Jr.	Batesville, Miss. (South Panola/Fort Scott CC)
LO	***	Helu Jr., Roy	IB	6-0	220	Sr.	Danville, Calif. (San Ramon Valley)
90	***	Henery, Alex	PK/P	6-2	175	Sr.	Omaha, Neb. (Burke)
74	*	Henry, Ricky	OL	6-4	305	Sr.	Omaha, Neb. (Burke/N.D. State College of Science)
8	***	Henry, Will	WR	6-5	215	Sr.	El Paso, Texas (J.M. Hanks)
33	**	Hill, Ryan	FB	6-3	255	Jr.	Arvada, Colo. (West)
35		Holt, Andrew	DB	6-0	195	Fr.	Lee's Summit, Mo. (West)
34		Hron, Mitch	FB	6-2	230	RFr.	Schuyler, Neb.
15		Hughes, Keegan	WR	6-0	190	Fr.	Roswell, Ga.
		• • •					Lincoln, Neb. (Pius X)
35		Hyland, KC	WR	6-6	210	So.	
26		Jackson, Harvey	DB	6-2	200	Fr.	Fresno, Texas (Hightower)
58		Jackson, Justin	DT	6-3	270	So.	Roca, Neb. (Norris)
29		Jameson, Seth	DB	6-1	195	RFr.	Southlake, Texas (Southlake Carroll)
33		Jean-Baptiste, Stanley	WR	6-3	205	RFr.	Miami, Fla. (Miami Central/Fort Scott CC)
55		Jensen, Rob	OL	6-2	295	Fr.	Omaha, Neb. (Creighton Prep)
28	*	Jones, Austin	IB		210	Jr.	Aurora, Colo. (Smoky Hill)
3	**	Jones, D.J.	OL	6-5	310	Sr.	Omaha, Neb. (Central)
52		Jones, Dwight	OL	6-4	275	RFr.	Gretna, Neb.
78	**	Jones, Marcel	OL	6-7	315	Jr.	Phoenix, Ariz. (Trevor Browne)
12		Kellogg III, Ron	QB	6-1	210	RFr.	Omaha, Neb. (Westside)
39		Kerr, J.T.	TE	6-4	240	RFr.	San Diego, Calif. (Scripps Ranch)
4		Kildow, Ty	WR	5-7	175	RFr.	Omaha, Neb. (Millard South)
4 84	*						
	-	Kinnie, Brandon	WR	6-3	220	Jr.	Kansas City, Mo. (Grandview/Fort Scott CC)
35		Klingelhoefer, Faron	DT	6-2	265	Jr.	Amherst, Neb. (Amherst/Nebraska-Kearney)
14		Kreikemeier, Micah	LB	6-3	220	So.	West Point, Neb. (Central Catholic)
1	***	Kunalic, Adi	PK	6-0	190	Sr.	Fort Worth, Texas (North Crowley)
5	*	Lee, Zac	QB	6-2	215	Sr.	San Francisco, Calif. (St. Ignatius Prep/City College of San Franc
8	*	Legate, Tyler	FB	5-10	235	Jr.	Neligh, Neb. (Neligh-Oakdale/South Dakota)
		Lewis, Tyrone	LB	6-2	205	RFr.	Lincoln, Neb. (North Star)
37			LD	0 2			





N	UME	RICAL ROSTER	0
<u>No.</u>		Name	
1	***	Adi Kunalic	
1 2	*	Khiry Cooper Antonio Bell	
2		Lazarri Middleton	
3		Taylor Martinez	
3	***	Rickey Thenarse	
4 4		Ty Kildow Lavonte David	
4 5	*	Zac Lee	
5	***	Anthony West	
6		Corey Cooper	DB
6	*	Tim Marlowe	
7 7	*	DeJon Gomes	
8	*	Kody Spano Austin Cassidy	
8	***	Will Henry	
9		Jason Ankrah	
9	***	Joe Broekemeier	
10 10	***	Roy Helu Jr Dijon Washington	
10	**	Curenski Gilleylen	
11		Andrew Green	
12		Ron Kellogg III	QB
12	*	Courtney Osborne	
13	*	P.J. Smith Anthony Blue	
14 14	*	Lester Ward	
14	**	Alfonzo Dennard	
15	***	Latravis Washington	
16		Brion Carnes	QB
16		Adam Watson	
17	*	Cody Green	
17 18		Ciante Evans	
18		Quincy Enunwa Josh Mitchell	
19		Wil Richards	
21	***	Prince Amukamara	
21		Steven Osborne	WR
22	*	Rex Burkhead	
23	**	Lance Thorell	
24 24	***	Niles Paul Austin Williams	
24	*	Kyler Reed	
25		Joey Felici	
26		Tyler Wullenwaber	
26		Harvey Jackson	
27 27	*	Jon Damkroger	
27	***	Dontrayevous Robinson Eric Hagg	
28	*	Austin Jones	
29		Seth Jameson	
29		Collins Okafor	IB
30		Derek Foster	
31	*	Jase Dean	
31 32		C.J. Zimmerer Jim Ebke	
32	*	Marcus Mendoza	
33	**	Ryan Hill	
33		Tyson McGill	
34	*	Cameron Meredith	
35 35	*	Jay Martin Andrew Holt	
35 36	**	Mathew May	
37		Tyrone Lewis	
37		, Kevin Thomsen	DE
38	*	Graham Stoddard	
38	*	Yusef Wade	
39 39	Ŧ	Justin Blatchford Jacob Smith	
39 40		Josh Bart	
40		Zach Taylor	
41	***	Thomas Grove	LB
41		Jake Long	
42	*	Sean Fisher	
43 43		Brent Moravec Dillon Schrodt	
43 44		Micah Kreikemeier	
44	***	Mike McNeill	
45		Keegan Hughes	
45		Alonzo Whaley	LB

Alonzo Whaley.....

.....LB

45

41		Long, Jake	TE	6-4	235	RFr.	Elkhorn, Neb.
61		Long, Spencer	OL	6-4	285	RFr.	Elkhorn, Neb.
96	*	Maher, Brett	Р/РК	6-0	185	So.	Kearney, Neb.
92 40	*	Mangieri, P.J.	LS	6-4	245	So.	Peoria, III. (Dunlap)
49 6	*	Manninger, Matt Marlowe, Tim	LB WR	6-1 5-10	220 175	So. So.	Omaha, Neb. (Creighton Prep) Youngstown, Ohio (Cardinal Mooney)
46	*	Martin, Eric	LB	6-2	240	So.	Moreno Valley, Calif. (Rancho Verde)
35	*	Martin, Jay	FB	6-2	230	Jr.	Waverly, Neb.
3		Martinez, Taylor	QB	6-1	205	RFr.	Corona, Calif. (Centennial)
36	**	May, Mathew	LB	6-1	215	Jr.	Imperial, Neb. (Chase County)
86		McClure, Mychael	TE	6-5	245	So.	Wisner, Neb. (Wisner-Pilger)
65		McDermott, Colin	DE	6-2	250	So.	Omaha, Neb. (Creighton Prep)
89 33		McDermott, Conor McGill, Tyson	DE LB	6-2 6-0	255 225	So. Fr.	Omaha, Neb. (Creighton Prep) Norfolk, Neb.
33 44	***	McNeill, Mike	TE/WR	6-4	225 235	Sr.	Kirkwood, Mo.
67		Meginnis, Sam	LS/LB	6-2	225	So.	Lincoln, Neb. (East)
32	*	Mendoza, Marcus	CB		195	Jr.	Houston, Texas (Spring Woods)
34	*	Meredith, Cameron	DE	6-4	265	So.	Santa Ana, Calif. (Mater Dei)
2		Middleton, Lazarri	CB	6-1	190	RFr.	Long Beach, Calif. (Poly)
18		Mitchell, Josh	DB		165	Fr.	Corona, Calif. (Eleanor Roosevelt)
68		Molek, Josh	DT	6-3	245	So.	Omaha, Neb. (Skutt Catholic)
52 90	**	Moore, J.C. Moore, Terrence	DE DT	6-3 6-3	240 285	Fr. Jr.	Fremont, Neb. New Orleans, La. (McDonogh 35)
43		Moravec, Brent	DB	6-0	195	So.	Grand Island, Neb. (Central Catholic)
57		Moudy, Mike	OL	6-5	305	Fr.	Castle Rock, Colo. (Douglas County)
69		Nickens, Brodrick	OL	6-5	285	RFr.	Alliance, Neb.
29		Okafor, Collins	IB	6-1	225	So.	Omaha, Neb. (Westside)
48		Okuyemi, Tobi	DE	6-2	260	Fr.	Maple Grove, Minn. (Wayzata)
12	*	Osborne, Courtney	S	6-3	200	So.	Garland, Texas (South Garland)
21 24	***	Osborne, Steven Paul, Niles	WR WR	6-4	205 220	So. Sr.	Garland, Texas (South Garland) Omaha, Neb. (North)
24 56		Paulsen, Devin	LB	6-1 6-2	215	RFr.	Lincoln, Neb. (Lincoln Christian)
56		Pelini, Mark	OL	6-0	285	Fr.	Youngstown, Ohio (Cardinal Mooney)
62		Pensick, Cole	OL	6-2	270	RFr.	Lincoln, Neb. (Northeast)
76		Qvale, Brent	OL	6-7	320	RFr.	Williston, N.D.
53		Randle, Thaddeus	DL	6-1	280	RFr.	Galena Park, Texas (North Shore)
25	*	Reed, Kyler	TE	6-3	230	So.	Shawnee, Kan. (St. Thomas Aquinas)
19 54		Richards, Wil Roach, Trevor	DB LB	5-11 6-2	195 235	RFr. Fr.	Lee's Summit, Mo. (West) Elkhorn, Neb.
27	*	Robinson, Dontrayevous	IB	6-1	235 230	So.	Euless, Texas (Trinity)
63		Rodriguez, Andrew	OL	6-6	325	Fr.	Aurora, Neb.
97		Rome, Chase	DT	6-3	280	Fr.	Columbia, Mo. (Rock Bridge)
43		Schrodt, Dillon	WR	6-3	185	Fr.	Lincoln, Neb. (North Star)
71		Sirles, Jeremiah	OL	6-6	310	RFr.	Lakewood, Colo. (Bear Creek)
39	***	Smith, Jacob	WR	5-11		Fr.	Omaha, Neb. (Skutt Catholic)
65 13	*	Smith, Mike Smith, P.J.	OL S	6-6 6-2	285 210	Sr. So.	Las Vegas, Nev. (Palo Verde) River Ridge, La. (John Curtis)
7		Spano, Kody	QB	6-2	210	So.	Stephenville, Texas
, 59		Starkebaum, Colby	LB	6-1	215	RFr.	Sterling, Colo.
55	*	Steinkuhler, Baker	DT	6-6	290	So.	Lincoln, Neb. (Southwest)
38	*	Stoddard, Graham	LB	6-2	235	So.	Lincoln, Neb. (Southwest)
40	ىلەر بەر بەر	Taylor, Zach	RB	6-0	200	Fr.	Lincoln, Neb. (Southeast)
3 70	***	Thenarse, Rickey	S	6-0	210	Sr.	Los Angeles, Calif. (Jordan)
79 37		Thompson, Brandon Thomsen, Kevin	OL DE	6-6 6-2	290 240	So. Jr.	The Woodlands, Texas Elkhorn, Neb.
23	**	Thorell, Lance	DB	6-1	240 200	Jr.	Loomis, Neb.
59		Thorson, Brian	OL	6-3	285	So.	Omaha, Neb. (Millard North)
61		Uher, Jeff	DL	6-1	275	Fr.	Omaha, Neb. (Creighton Prep)
91		Vestal, Donovan	DE	6-5	250	Fr.	Arlington, Texas (Bowie)
38		Wade, Yusef	DB		175	Fr.	Lincoln, Neb. (North Star)
14 10	*	Ward, Lester	IB	6-3	225	So.	Brenham, Texas
10 15	***	Washington, Dijon Washington, Latravis	CB QB	6-0 6-3	185 230	RFr.	Lawndale, Calif. (Leuzinger) Bradenton, Fla. (Bayshore)
15 16		Washington, Latravis Watson, Adam	QB DB	6-3	230 185	Sr. Sr.	Lincoln, Neb. (Niwot [Colo.])
47		Wells, Brett	TE	6-4	215	RFr.	St. Paul, Neb.
5	***	West, Anthony	DB	6-0	205	Sr.	San Diego, Calif. (Point Loma)
45		Whaley, Alonzo	LB	6-1	225	So.	Madisonville, Texas
24		Williams, Austin	DB	6-0	185	Fr.	Omaha, Neb. (Burke)
98	ىد بە چە	Williams, Josh	DE	6-4	255	So.	Denton, Texas (Ryan)
68 26	***	Williams, Keith	OL	6-5	310 190	Sr.	Florissant, Mo. (McClure North)
26 49	***	Wullenwaber, Tyler Young, Dreu	WR TE	6-1 6-4	180 255	Fr. Sr.	Utica, Neb. (Centennial) Cozad, Neb.
49 31		Zimmerer, C.J.	FB	6-0	230	Sr. RFr.	Omaha, Neb. (Gross)
				00	200		



46	*	Eric Martin	LB
47		Walker Ashburn	
47	*	Brett Wells	
48 48		Tyler Legate Tobi Okuyemi	
49		Matt Manninger	
49	***	Dreu Young	
50		Jermarcus Hardrick	
51		Brandon Chapek	
51 52	Ŧ	Will Compton Dwight Jones	
52		J.C. Moore	
53		Thaddeus Randle	
54		Trevor Roach	
55		Rob Jensen	
55 56	*	Baker Steinkuhler Devin Paulsen	
50 56		Mark Pelini	
57		Mitch Hron	
57		Mike Moudy	OL
58	**	Mike Caputo	
58		Justin Jackson	
59 59		Colby Starkebaum Brian Thorson	
61		Spencer Long	
61		Jeff Uher	
62		Cole Pensick	OL
63		Andrew Rodriguez	
65 65	***	Colin McDermott Mike Smith	
66		Beaux Greenfield	
67		Scott Criss	
67		Sam Meginnis	LS/LB
68	***	Josh Molek	
68	***	Keith Williams	
69 70		Brodrick Nickens Kenny Anderson	
70		Nick Ash	
71		Jeremiah Sirles	OL
72		Jesse Coffey	
73	**	D.J. Jones	
74 75		Ricky Henry Luke Lingenfelter	
76		Brent Qvale	
77		Seung Hoon Choi	
78	**	Marcel Jones	
79 80		Brandon Thompson	
80 80		Kenny Bell Andy Gdowski	
81	*	Ben Cotton	
82		Robert Barry	
83		Stanley Jean-Baptiste	
84 or	*	Brandon Kinnie	
85 85		KC Hyland Faron Klingelhoefer	
86		Mychael McClure	
87		Taylor Dixon	
88		Tyler Evans	
89 89		J.T. Kerr Conor McDermott	
89 90	***	Alex Henery	
90	**	Terrence Moore	
91		Donovan Vestal	
92	*	Tyrone Fahie	
92 94	*	P.J. Mangieri Jared Crick	
94 95	***	Jared Crick Pierre Allen	
95		Tyler Daake	
96		Jake Cotton	
96	*	Brett Maher	
97		Jason Dann	
97 98		Chase Rome Josh Williams	
99		Jay Guy	



ADI KUNALIC

Place-Kicker Senior | 6-0 | 190 Fort Worth, Texas

SEASON HIGHS

Kickoff Attempts - 10 vs. WKU; Touchbacks - 5 at Washington.

CAREER STATISTICS

Year	G/GS	PAT	FG	KO	ТВ	
2007	12/0	1-1	1-1	81	29	
2008	13/0	0-0	0-0	66	28	
2009	14/0	0-0	0-0	78	29	
2010	5/0	0-0	0-0	37	15	
Totals	43/0	1-1	1-1	262	101	

2010 GAME BY GAME

Western Kentucky: Team's primary kickoff specialist for fourth straight year...opened season with eight kickoffs for 69.1-yard average against Western Kentucky...added two touchbacks while WKU did not get past its own 30-yard line. Idaho: Had three touchbacks on his eight kicks against Idaho, as the Vandals did not reach the 25-yard line on any kickoff return. Washington: Limited the Huskies on special teams, as five of his nine kickoffs went for touchbacks, while UW totaled just 65 return yards and started eight of its nine drives inside the 25-vard line. South Dakota State: Booted four of his kickoffs into the end zone, as SDSU did not a start a drive after a kickoff past the 25-yard line. Kansas State: Averaged a season-best 70.1 yards on his nine kickoffs, including three touchbacks in NU's 48-13 win.



RICKEY THENARSE

C

Senior | 6-1 | 210 Los Angeles, Calif.

SFASON HIGHS

Tackles - 10 vs. SDSU; Sacks - None; Tackles for Loss -1-1 vs. SDSU; QB Hurries - None; PBUs - 1 vs. SDSU; Interceptions - 1 vs. Idaho.

CAREER STATISTICS

CANELIN	JIANJICS	,		
Year	G/GS	TT	INT	PBU
2006	14/0	9	1	1
2007	12/0	28	0	0
2008	11/5	24	1	1
2009	4/0	11	0	0
2010	5/5	28	1	1
Totals	46/10	100	3	3

2010 GAME BY GAME

Western Kentucky: Returned to action for the first time since missing most of 2009 following knee surgery in September of 2009...totaled four tackles as NU's starter at safety, including two solo stops, in holding Western Kentucky to just 299 total vards. Idaho: Finished with six tackles against Idaho and played a major role in the Blackshirts forcing six turnovers in a 38-17 victory...intercepted a Nathan Enderle pass and returned it 47 yards for his first career score in the second guarter, as Nebraska returned a pair of picks for scores. Washington: Keved a defense that limited Washington to just 246 yards of offense, including 71 yards passing...led NU's defensive backfield with five tackles, all solo stops, and forced a fumble. South Dakota State: Thenarse helped limit the Jackrabbits to three points, as he totaled a career-best 10 stops, inlcluding a two-yard loss on 4th-and-goal at the NU 1-yard line. Kansas State: Totaled three tackles, as he helped limit KSU's Daniel Thomas to just 63 rushing yards on 22 carries and the Wildcats to 135 passing yards in a 48-13 win.



Year 2009

2010

Totals

Year

2009

2010

Totals

1

TAYLOR MARTINEZ

Quarterback R-Freshman | 6-1 | 195 Corona, Calif.

Attempts - 17 vs. Idaho; Completions - 12 vs. Idaho;

Passing Yards - 150 at Washington; Long Pass - 79 at

Kansas State; Passing TDs - 1 at Wash., vs. SDSU; at Kansas

State; Rushes - 19 at Washington; Rushing Yards - 241 at

39-64-3

39-64-3

Att.

68

68

Western Kentucky: Became the first-ever NU freshman to

start a season opener at QB..rushed for 127 yards and three

touchdowns on seven carries, including a 46-yard TD on his

first carry...his 127 yards were the most rushing yards by a

Husker freshman QB (previous best was 108 by Eric Crouch

in 1998) and first 100-yard rushing day by a Husker QB since

2003...his three TDs were the most by a NU freshman in

a season opener...had rushes of 46 and 43 yards vs. WKU...

completed 9-of-15 passes for 136 yards in totaling 263 yards

of total offense. Idaho: Guided NU to a 38-17 victory with

263 yards of total offense...rushed for career-high 157 yards - the highest total by any Husker freshman since 1996 - and

two TDs...scored on runs of 67 and 20 yards...completed 12-

of-17 passes for 106 yards, including a 31-yard strike to Rex

Burkhead. Washington: Earned Big 12 and national freshmanof-the-week honors after leading Nebraska to a 56-21 win at

Washington, NU's most points in a road non-conference game

since 1986...accounted for 287 yards of total offense, the most ever by a Husker rookie QB, completing 7-of-11 passes

for 150 yards and a 24-yard TD pass to Mike McNeill...eclipsed

the 100-yard rushing mark for the third straight game, going

for 137 yards and three scores on 19 carries, scoring on runs of 80, 1 and 1 yards...his 80-yard run on the first play of the

2nd half was the longest ever by a Husker freshman. South

Dakota State: Totaled 215 yards of offense, including 75 rushing yards, while completing 6-of-14 passes for 140 yards and a score. Kansas State: Guided a Nebraska offense which set a school record by averaging 11.288 yards per play (587 yards on 52 snaps) in a 48-13 win...named Big 12 Offensive Player of the Week and Rivals.com National Freshman of the Week for the second time this season for his performance against Kansas State...broke NU records for total offense by a freshman (369 yards, previous record 294 by Calvin Jones

at Kansas in 1991) and rushing yards by a quarterback (241

yards, previous record was 234 by Jammal Lord vs. Texas

in 2002)...his 241 rushing yards was the eighth-best total

in school history and the most by any Husker since Jones'

performance in 1991...collected his fourth 100-yard game

this season as he rushed for four scores, including runs of 80

(career long), 35, 41 and 14 yards...completed 5-of-7 passes

for 128 yards, including a 79-yard pass to Kyler Reed which

was the longest pass play by a Husker since 2002 and the

ninth-longest pass play in school history.

Comp.-Att.-Int.

Yards

737

737

Yards

660

660

TD

12

12

TD

3

3

Kansas State; Rushing TDs – 4 at Kansas State

CAREER PASSING STATISTICS G/GS

-- Redshirt --

CAREER RUSHING STATISTICS

-- Redshirt --

5/5

5/5

G/GS

5/5

5/5

2010 GAME BY GAME

3

LAVONTE DAVID Linebacker

Junior | 6-1 | 210

Miami, Fla.

SEASON HIGHS

Tackles - 19 vs. SDSU; Sacks - 1 vs. Idaho, at Kansas State; Tackles for Loss – 2 at Kansas State; QB Hurries – 2 at Washington; PBUs - 2 vs. Idaho, vs. SDSU; Interceptions -None.

CARFER STATISTICS

Year	G/GS	TT	Sacks	TFL
2010	5/5	60	2.0-20	4-24
Totals	5/5	60	2.0-20	4-24

2010 GAME BY GAME

Western Kentucky: David stepped into the starting lineup at MIKE linebacker and recorded a team-high 13 stops, including five solo tackles, in his Husker debut, Idaho: Was second on the team with seven tackles, including a 13-yard sack in the first quarter. Washington: Keyed a defense that limited Washington to just 246 yards of offense...picked up five tackles, including four solo stops, while adding a tackle for loss, a team-high two quarterback hurries and a pass breakup in NU's 56-21 win. SDSU: Reached double figures in tackes for the second time in 2010, finishing with 19 stops - the most by a Husker since 2004 and the 7th most in school history along with a team-high two pass breakups against SDSU... his effort limited the Jackrabbits to just three points and 236 total yards. Kansas State: David eclipsed double figures for the third time in 2010, finishing with a game-high 16 tackles, as Nebraska held the Wildcats to 13 points...earned Big 12 Defensive Player-of-the-Week honors for his performance at K-State which included 10 solo tackles and a season-best two tackles-for-loss, including a seven-yard sack.



ANTHONY WEST Cornerback

Senior | 6-0 | 205 San Diego, Calif.

SEASON HIGHS

Tackles – 3 at Kansas State; Sacks – None; Tackles for Loss – None; QB Hurries – None; PBUs – None; Interceptions – 1 vs. Idaho.

CAREER STATISTICS

Year	G/GS	TT	INT	PBU
2007	11/0	6	0	0
2008	12/11	29	2	9
2009	13/5	11	0	4
2010	5/0	6	1	0
TOTAL	41/16	52	3	13

2009 GAME BY GAME

Western Kentucky: Saw time in the opener, but did not record a tackle in Nebraska's season-opening win. *Idaho:* Totaled three tackles, including a pair of solo stops, and added an interception and a 23-yard return as part of a six-turnover peformance by the Blackshirts. *Washington:* Played, but did not record a tackle, as he helped a Husker pass defense that limited the Huskies to 71 passing yards on 20 attempts. *South Dakoka State:* Didn't have a tackle, but helped limit SDSU to 236 total yards, including 95 yards passing on 28 attempts. *Kansas State:* Had a season-high three tackles, all solo stops, as Nebraska held the Wildcats to 13 points and 135 yards through the air.



ZAC LEE Quarterback Senior | 6-2 | 215

San Francisco, Calif.

SEASON HIGHS

Attempts – 4 vs. WKU; Completions – 3 vs. WKU; Passing Yards – 45 vs. WKU; Long Pass – 24 vs. WKU; Passing TDs – 0; Rushes – 3 vs. WKU; Rushing Yards – 21 vs. WKU; Rushing Touchdowns - None.

CAREER STATISTICS

Year	G/GS	CompAttInt.	Yards	TD
2007	Redshirt -	-		
2008	2/0	1-2-0	5	0
2009	13/12	177-302-10	2,143	14
2010	1/0	3-4-0	45	0
TOTAL	16/12	181-308-10	2,193	14

2010 GAME BY GAME

Western Kentucky: Saw action on Nebraska's final two drives, completing 3-of-4 passes for 45 yards, while rushing three times for 21 yards. *Idaho-Washington-SDSU-KSU*: Did not play.



TIM MARLOWE Wide Receiver/Returns

Sophomore | 5-10 | 175 Youngstown, Ohio

2010 GAME BY GAME

Western Kentucky: All-purpose threat who saw time as a receiver as well as on kickoff returns...totaled 82 all-purpose yards, including his first career rush of 13 yards...returned two kicks for 62 yards, including a career-long 42-yard return in the third quarter. *Idaho*: Recorded one kickoff return for 27 yards. *Washington*: Played, but did not have any touches in NU's 56-21 victory. *South Dakota State*: Returned a punt for the first time in his career, losing a yard and fumbling on his only return against SDSU. *Kansas State*: Saw action in NU's 48-13 win, but did not have any statistics.



5

5

6

DEJON GOMES Defensive Back Senior | 6-0 | 190

Hayward, Calif.

SEASON HIGHS

Tackles – 12 at Kansas State; Sacks – None; Tackles for Loss – 1 at Kansas State; QB Hurries – 1 at Washington, 1 at Kansas State; PBUs – 1 vs. Idaho; Interceptions – 1 vs. Idaho.

CAREER STATISTICS

	-		
G/GS	TT	PBU	INT
13/6	46	9	4
5/5	42	1	1
17/10	88	10	5
	13/6 5/5	13/6 46 5/5 42	13/6 46 9 5/5 42 1

2010 GAME BY GAME

Western Kentucky: Keyed a defensive effort that allowed just 120 yards in the air on 22 attempts, finishing with six tackles, including four solo stops, and forced a fumble. Idaho: Enjoyed one of the best games of his career with a personal-best 10 tackles, including eight tackles in the first half when Nebraska built a 31-3 lead...picked off a pass and returned it 40 yards for a touchdown, one of two INTs for scores in the first half for the Huskers. Washington: Gomes anchored a defensive backfield which held Washington to 71 yards on 4-of-20 passing in a 56-21 victory...totaled five tackles, including four solo stops, and added a quarterback hurry. South Dakota State: Gomes keyed a Husker defense that allowed a season-low 236 yards, including 95 yards through the air, with nine tackles. Kansas State: Gomes anchored a stingy defense that limited Kansas State to just 135 passing yards and 13 points...set a career high with 12 tackles, including seven solo stops, while forcing a fumble, a TFL and adding a quarterback hurry.



SEASON HIGHS

 $\begin{array}{l} \mbox{Attempts}-19 \mbox{ vs. South Dakota State; Rushing Yards}-110 \mbox{ at Washington; Long Rush}-68 \mbox{ at Kansas State; Touchdowns}-2 \mbox{ at Washington; Receptions}-None; Receiving Yards-None \end{array}$

CAREER STATISTICS

CANELI	(SIAIISII			
Year	G/GS	Att.	Yards	TD
2007	7/0	45	209	0
2008	13/2	125	803	7
2009	14/14	220	1,147	10
2010	5/4	51	415	5
Totals	39/20	441	2,574	22

2010 GAME BY GAME

Western Kentucky: Enjoyed an efficient evening with five carries for 29 yards and a score as Nebraska rolled to a 49-10 victory. Idaho: Collected his first 100-yard day and eighth of his career, rushing for 107 yards and a touchdown on just nine carries against Idaho...broke open a 10-0 game with a 58-yard scoring run in the second quarter, his longest dash since a 63yard scamper against Oklahoma last November. Washington: Helu helped ignite Nebraska's 383-yard rushing day, carrying 10 times for 110 yards and a pair of scores in NU's 56-21 win...posted his second 100-yard day of the year, scoring an 8-yard touchdown in the second quarter before breaking off a career-long 65 yard scoring dash in the third quarter to make it 42-21. South Dakota State: Helu saw his streak of 100-yard days snapped, as he finished with 59 yards on 19 carries in NU's 17-3 win over South Dakota State. Kansas State: Helu earned his third 100-yard day in four weeks, totaling 110 yards on just 10 carries at Kansas State...broke open the game with a career-long 68 yard scoring run in the third quarter, the third time he has broken a run of 55-yards or more this season.



P.J. SMITH

Safety Sophomore | 6-2 | 210 River Ridge, La.

13

SEASON HIGHS

Tackles – 5 vs. Idaho; Sacks – None; Tackles for Loss – None; QB Hurries – None; PBUs – 1 vs. WKU, vs. Idaho; Interceptions – 1 vs. WKU, vs. Idaho.

CAREER STATISTICS

CANLLI	1 JIAN JI	C3		
Year	G/GS	TT	PBU	INT
2009	14/0	15	1	0
2010	5/2	19	2	3
Totals	19/2	34	3	3

2010 GAME BY GAME

Western Kentucky: Smith had four tackes and a 29-yard interception in the season opener against Western Kentucky. *Idaho*: Made his first career start as Nebraska's dime back and recorded five tackes and picked off his second pass in as many weeks, returning an interception 17 yards against the Vandals. *Washington*: Smith helped shut down Washington's passing attack, totaling three solo tackles, as the Huskers allowed just 71 yards on 4-for-20 passing. *South Dakota State*: Smith helped the Blackshirts force a pair of fourth-quarter turnovers to preserve a 17-3 win...finished with three tackeles and his third interception of the season, a diving grab that was tipped by Alfonzo Dennard with 2:26 remaining in the game. *Kansas State*: Smith earned his second career start, as NU opened with six defensive backs and finished with four tackles in helping limit Kansas State to 13 points and 135 passing yards.



ALFONZO DENNARD

Cornerback Junior | 5-10 | 195 Rochelle, Ga.



SEASON HIGHS

Tackles – 6 vs. WKU; Sacks – None; Tackles for Loss – None; QB Hurries – 1 vs. WKU; PBUs – 2 vs. SDSU ; Interceptions – 1 vs. Idaho; at Washington; vs. SDSU.

CAREER STATISTICS

CANELI	1 JIANJIN			
Year	G/GS	TT	PBU	INT
2008	12/0	5	0	0-0
2009	13/9	31	8	0-0
2010	5/5	13	3	3-31
Totals	30/14	49	11	3-31

2010 GAME BY GAME

Western Kentucky: Turned in a solid season opener with six tackles, including three solo stops, and added a quarterback hurry, as Nebraska allowed just 120 yards passing. Idaho: Played a major role in helping the Blackshirts record six turnovers in a 38-17 win...totaled three stops and intercepted a pass, one of five picks for Nebraska. Washington: Played a pivotal role in limiting Washington and Jake Locker to just 71 yards in the air on 4-of-20 passing...did not make any tackles, but picked off a pass and returned it 31 yards in the third quarter for his first career touchdown. South Dakota State: Dennard starred in the secondary, as the Blackshirts held SDSU to 236 total yards, including 95 yards passing...totaled three stops, two pass break-ups and had his team-high third interception...had a hand in both of NU's forced turnovers on the day, as he intercepted a pass at the NU 1-yard line to stop a drive and later deflected a pass which was picked off by P.J. Smith. Kansas State: Had one solo tackle, as he helped limit Kansas State to just 135 yards passing on 27 attempts in a 48-13 win.



CODY GREEN

Quarterback Sophomore | 6-4 | 225 Dayton, Texas

SEASON HIGHS

Attempts – 6 vs. WKU; Completions – 5 vs. WKU; Passing Yards – 66 vs. WKU; Long Pass – 33 vs. WKU; Passing TDs – 1 vs. WKU; Rushes – 4 at Kansas State; Rushing Yards – 28 at Kansas State; Rushing Touchdowns - None; Long Rush – 22 at Kansas State.

CAREER STATISTICS

Year	G/GS	CompA	ttInt.	Yards	TD
2009	9/2	33-62-2		317	2
<u>2010</u>	5/0	7-12-0		79	<u>1</u>
Totals	14/2	40-74-2		396	3
Year	G/GS	Att.	Rush Yd	s. TD	
2009	9/2	31	158	2	
<u>2010</u>	5/0	15	64	0	
Totals	14/2	46	222	2	

2010 GAME BY GAME

Western Kentucky: Was very effective in a relief role, completing 5-of-6 passes for 66 yards and a touchdown while rushing for 17 yards on three carries...led NU on a pair of TD drives, including one capped by a 33-yard touchdown to Niles Paul in the fourth quarter. *Idaho*: Saw limited duty against Idaho, completing his only pass for five yards while also adding a pair of rushes. *Washington*: Earned playing time in both halves, finishing with 13 yards rushing on four carries in Nebraska's 56-21 win. *South Dakota State*: Quarterbacked Nebraska's final two drives, rushing twice for five yards while going 0-for-2 through the air. *Kansas State*: Led Nebraska on a 12-play, 51-yard scoring drive in his only work at Kansas State, rushing four times for 28 yards, including a 22-yard run, and completing 1 of 3 passes for 8 yards.



PRINCE AMUKAMARA Cornerback

21

Senior | 6-1 | 205 Glendale, Ariz.

SEASON HIGHS

Tackles – 7 vs. Idaho; Sacks – None; Tackles for Loss – None; QB Hurries – None; PBUs – 2 vs. Idaho, at Kansas State; Interceptions – None.

CAREER STATISTICS

Year	G/GS	TT	INT	PBU
2007	8/0	4	0	0
2008	13/3	34	0	3
2009	14/14	64	5	11
2010	5/5	20	0	6
Totals	40/22	122	5	20

2010 GAME BY GAME

Western Kentucky: Keyed a defensive effort that allowed just 120 passing yards on 22 attempts, finishing with three tackles and a pass breakup. Idaho: Turned in a solid performance, recording seven tackles and adding two pass breakups, as NU forced six turnovers and held the Vandals to 219 yards passing on 39 passing attemps...one of his breakups led to P.J. Smith's second- quarter interception. Washington: Amukamara keyed a Husker defense that held Jake Locker to just four completions in 20 attempts, finishing with three tackles, including a pair of solo stops, and adding a pass breakup in a 56-21 victory. South Dakota State: Amukamara had one tackle, while NU held SDSU to just 236 total yards and 95 through the air in a 17-3 Husker victory. Kansas State: Amukamara shined in Nebraska's 48-13 win, totaling six tackles and breaking up a pair of passes as the Wildcats had just 135 yards passing on 27 attempts.

REX BURKHEAD

Sophomore | 5-11 | 210 Plano, Texas

SEASON HIGHS

 $\begin{array}{l} \mbox{Attempts}-13 \mbox{ vs. South Dakota State; Rushing Yards}-104 \mbox{ at Washington; Long Rush}-28 \mbox{ vs. Idaho; Touchdowns}-1 \mbox{ vs. WKU; at Wash.; vs. SDSU; Receptions}-3 \mbox{ vs. Idaho; Receiving Yards}-47 \mbox{ vs. WKU.} \end{array}$

CAREER RUSHING STATISTICS

Year	G/GS	Att.	Yards	TD
2009	9/0	81	346	3
2010	5/1	52	361	3
Totals	14/1	133	707	6

CAREER RECEIVING STATISTICS

Year	G/GS	No.	Yards	TD
2009	9/0	13	90	1
2010	4/1	6	97	0
Totals	13/1	19	187	1

2010 GAME BY GAME

Western Kentucky: Burkhead was a force as a running back and receiver in the opener, accounting for 104 yards of total offense on just seven touches...ran for 57 yards, including a 20-yard score, on five carries, while hauling in a pair of catches for 47 yards, including a career-best 28-yard reception. Idaho: He was outstanding, totaling 118 yards of total offense in just 12 touches...rushed for 77 yards on nine carries, including a season-long 28-yard run...Added three receptions for a team-best 41 yards, including a career-long 31 yard reception. Washington: Burkhead made the most of his first start, eclipsing the 100-yard mark for the second time in his career with 104 yards on 13 carries...broke off a 24-yard run on NU's first offensive play to set up a score and added a 19-yard scamper to cap the Huskers' 56-point outburst. South Dakota State: Burkhead rushed 17 times for 66 yards, including a 3-vard touchdown in the second quarter to give NU a 7-0 lead. Kansas State: Burkhead carried 11 times for 57 yards, as Nebraska rushed for 451 yards - its highest total since 2001 - in a 48-13 win.



22

Wide Receiver

Senior | 6-1 | 220 Omaha, Neb.



SEASON HIGHS

 $\label{eq:Receptions-5vs.WKU; Receiving Yards-92vs.WKU; Touchdowns-1vs.WKU; Long-33vs.WKU; PR Yards-58vs.WKU (3 ret.); 58 at Washington (6 returns); Rushing Yards-8vs.WKU; All-Purpose Yards-158vs.WKU.$

CAREER RECEIVING STATISTICS

Year	G/GS	No.	Yards	TD
2007	7/0	1	6	0
2008	13/4	23	214	0
2009	14/14	40	796	4
2010	5/5	11	161	1
Totals	39/23	75	1,177	5

2010 GAME BY GAME

Western Kentucky: Paul turned in a strong opener, racking up 158 all-purpose yards on nine touches, including five catches for 92 yards and a score...hauled in a 33-yard touchdown pass from Cody Green in the fourth quarter...returned three punts for 58 yards, including a long of 31...game captain against WKU. Idaho: Led Nebraska with four catches for 31 yards, while also seeing one snap as NU's guarterback in the wildcat formation. Washington: Turned in a solid day in all-purpose yards with 123 yards on nine touches...hauled in a pass for 21 yards while returning six punts for 58 yards and adding 37 yards on a pair of kickoff returns. South Dakota State: Was held without a catch for the first time in nine games dating back to last November. South Dakota State: Paul's all-around play helped Nebraska rack up 578 yards of total offense, including a school-record 11.288 yards per play...hauled in a 17-yard pass in the second quarter for a first down on, as the scoring drive helped NU extend its lead to 14-3...also returned three kickoffs for 48 yards.



DONTRAYEVOUS ROBINSON

Sophomore | 6-1 | 230 Euless, Texas

SEASON HIGHS

Attempts – 4 vs. WKU; at Washington; Rushing Yards – 5 at Washington, at Kansas State; Long Rush – 4 at Kansas State; Touchdowns – None; Receptions – None; Receiving Yards – None.

CAREE	R STATISTI	cs		
Year	G/GS	Att.	Yards	TD
2009	8/0	39	165	2
2010	5/0	11	12	0
Totals	13/0	50	177	2

2010 GAME BY GAME

Western Kentucky: Robinson was held in check in the opener, rushing four times for no yards. *Idaho*: Had two carries for two yards in limited duty. *Washington*: Saw action in the second half in the win over Washington, totaling five yards on four carries. *South Dakota State*: Did not have a carry in Nebraska's 17-3 victory over SDSU. *Kansas State*: Robinson had his longest carry of the year, a 5-yard run, on his only carry against Kansas State.

NILES PAUL



ERIC HAGG

Safety Senior | 6-2 | 210 Peoria, Ariz.

SEASON HIGHS

Tackles - 3 vs. WKU, at Kansas State; Sacks - None; Tackles for Loss - None; QB Hurries - 1 vs. WKU; PBUs - 2 at Washington; Interceptions - 1 at Washington; at Kansas State.

CAREER STATISTICS

CALLER				
Year	G/GS	TT	INT	PBU
2007	7/0	2	0	0
2008	13/10	39	0	7
2009	14/10	40	1	4
2010	5/5	10	2	3
Totals	39/25	91	3	14

2010 GAME BY GAME

Western Kentucky: Hagg was around the ball, holding Western Kentucky to just 120 yards in the air, as he recorded three tackles, a pass breakup, a quarterback hurry and recovered a fumble in NU's 49-10 victory. Idaho: Hagg had one tackle, as the Blackshirts recorded six turnovers in a 38-17 victory. Washington: Was named Big 12 Defensive Player of the Week, leading a ball-hawking defense...totaled one tackle, but snuffed out the Huskies' first drive with an interception and added two breakups, as Nebraska held Jake Locker to a career-worst 4-for-20 performance and just 71 yards. South Dakota State: Hagg helped the Blackshirts limit their second opponent under 100 yards passing, as he totaled a pair of tackles in Nebraska's 17-3 victory. Kansas State: Hagg helped the Blackshirts limit Kansas State to just 135 yards passing, as he totaled three stops and intercepted a Wildcat pass at the 7-yard line to end the first half.



28

MIKE MCNEILL

Wide Receiver Senior | 6-4 | 235 Kirkwood, Mo.



SFASON HIGHS

Receptions - 2 vs. Idaho, at Kansas State; Receiving Yards - 64 vs. SDSU; Touchdowns -1 at Washington.

CAREER STATISTICS

Year	G/GS	No.	Yards	TD
2007	8/0	1	25	0
2008	13/12	32	442	6
2009	14/14	28	259	4
2010	5/1	6	130	1
Totals	40/27	67	856	11

2010 GAME BY GAME

Western Kentucky: Did not record a catch, but blocked well in helping Nebraska record 536 yards of total offense, including 289 yards on the ground. Idaho: Game captain...caught his first two passes of the season for 17 yards, as Nebraska relied on a ground attack that rushed for 360 yards and averaged 8.8 yards per carry. Washington: McNeill made his first start of the year, as Nebraska opened in a 3-wide receiver set and hauled in a 24-yard touchdown pass on Nebraska's first drive for his only reception of the day...helped Nebraska roll up 533 yards of total offense and 56 points, the Huskers' most points in a non-conference road game since 1986. South Dakota State: McNeill made the most of his one reception, going a career-high 64 yards to the SDSU 3-yard line to set up Nebraska's first score in a 17-3 win. Kansas State: McNeill tied a season high with two catches, including a 24-yard reception that led to Nebraska's first touchdown in a 48-13 victory.



BAKER STEINKUHLER

Defensive Tackle Sophomore | 6-6 | 290 Lincoln, Neb.



SEASON HIGHS

Tackles - 5 vs. Idaho; vs. SDSU; at Kansas State; Sacks - 1.5 vs. Idaho; Tackles for Loss - 2 vs. Idaho; QB Hurries - 1 at Washington, at Kansas State; PBUs - None; Interceptions -None

CAREER STATISTICS

Year	G/GS	TT	Sacks	TFL
2008	Redshi	rt		
2009	13/0	17	0-0	1-2
2010	5/5	18	3.5-30	4-30
Totals	18/5	35	2.5-22	4-24

2010 GAME BY GAME

Western Kentucky: Steinkuhler made his first career start, recording an eight-yard sack of WKU quarterback Kawaun Jakes. Idaho: Steinkuhler enjoyed the best game of his young career, totaling five tackles, including a career-high 1.5 sacks for 14 yards from his defensive tackle spot...helped Nebraska record seven sacks and force six turnovers in a 38-17 victory. Washington: Steinkuhler was part of a defensive effort which limited Washington to just 246 yards and harassed Jake Locker into a 4-for-20 passing day...totaled two tackles, including an 8-yard sack, and added a quarterback hurry. South Dakota State: Steinkuhler helped the Blackshirts limit SDSU to just 236 total yards and three points, totaling five tackles in a 17-3 victory. Kansas State: Steinkulher tied a season high for the third time this season with five stops and a quarterback hurry, as the Blackshirts limited KSU to 13 points and held Daniel Thomas to 63 yards rushing on 22 carries.



CAMERON MEREDITH

Defensive End Sophomore | 6-4 | 265 34 Omaha, Neb.

SFASON HIGHS

Tackles - 7 at Kansas State; Sacks - 0.5 at Kansas State; Tackles for Loss - 2 at Kansas State; QB Hurries -1 vs. Idaho; at Washington, at Kansas State; PBUs - None; Interceptions - None.

CAREER STATISTICS

CAREER O MANOTICO						
Year	G/GS	TT	Sacks	TFL		
2008*	1/0	0	0-0	0-0		
2009	14/0	21	1.5-12	5-18		
2010	5/5	21	0.5-1	3-4		
Totals	20/5	42	2.0-13	8-22		
*received medical redshirt						

2010 GAME BY GAME

Western Kentucky: Totaled four tackles, including a pair of solo stops, and added a TFL as he played the first half in the season opener. Idaho: Had one tackle, as the Blackshirts totaled seven sacks and recorded six turnovers in a 38-17 victory. Washington: Helped limit Washington and Jake Locker to just 71 yards on 4-of-20 passing, as he totaled four tackles and a quarteback hurry in the win. South Dakota State: Led NU's defensive line with five tackles, including four solo stops, as the Blackshirts limited SDSU to 236 total vards and three points in a 17-3 victory. Kansas State: Meredith set a career high with seven tackles, including a pair of TFL's and a half a sack, in Nebraska's 48-13 win...led NU's defensive line with seven stops, as the Huskers held Daniel Thomas to 63 vards on 22 carries.



ALONZO WHALEY Linebacker Sophomore | 6-1 | 225

SEASON HIGHS

Tackles - 5 vs. WKU; Sacks - None; Tackles for Loss - 1 vs. SDSU; QB Hurries - None; PBUs - None; Interceptions - None.

CAREER STATISTICS

Year	G/GS	TT	Sacks	TFL
2008	Redshir	t		
2009	0/0	0	0-0	0-0
2010	5/1	9	0-0	1-1
Totals	5/1	9	0-0	1-1

2010 GAME BY GAME

Western Kentucky: Whaley moved into the starting lineup after Will Compton's injury and earned the first start of his career...had four solo stops among his five tackles, as Nebraska held the Hilltoppers to 299 yards and 10 points. Idaho: Whaley had one tackle, as Nebraska employed a dime defense for much of the game. Washington: Whaley saw time but did not record a tackle, as NU held Washington to just 246 yards in a 56-21 win. South Dakota State: Whaley had three tackles in NU's 17-3 win, including a tackle-for-loss when he teamed with Rickey Thenarse on a 2-yard loss on fourth and goal at the NU 1-yard line in the first quarter. Kansas State: Whaley had one tackle, as Nebraska limited Kansas State to just six points in the first three quarters of a 48-13 victory.



MIKE CAPUTO

Junior | 6-1 | 275 Omaha, Neb.



CAREER

Games Played: 18 (7 in 2008; 6 in 2009; 5 in 2010) Games Started: 5 (5 in 2010)

2010 GAME BY GAME

Western Kentucky: Made his first career start at center and helped Nebraska total 536 yards of total offense in the season opener...paced an offense that averaged 9.2 yards per play, including 289 yards rushing. Idaho: Helped Nebraska churn out 360 yards rushing, an average of 8.8 yards per attempt, as the Huskers placed two backs over 100 yards for the first time since 2006. Washington: Helped Nebraska put up 56 points - its best non-conference road effort since 1986 - as he paved the way for a trio of 100-yard rushers...keyed Nebraska offense to 383 yards on the ground as part of a 533-yard afternoon. South Dakota State: Helped Nebraska crack the 200-yard mark on the ground, as NU posted a 17-3 victory. Kansas State: Caputo helped Nebraska's offensive line rush for over 400 yards for the first time this season in a 48-13 victory...helped NU to its best rushing total in Big 12 play since 2001, as the Huskers averaged 10.7 yards per carry...helped Taylor Martinez (241) and Roy Helu (110) go over 100 yards rushing, as Martinez's total set a NU quarterback rushing effort and was the most rushing yards by a player since 1991.

45

Madisonville, Texas



KEITH WILLIAMS

Offensive Line Senior | 6-5 | 310 Florissant, Mo.



CARFFR Games Played: 41 (10 in 2007; 13 in 2008; 13 in 2009; 5 in 2010)

Games Started: 25 (9 in 2008; 11 in 2009; 5 in 2010)

2010 GAME BY GAME

Western Kentucky: Third-year starter helped Nebraska to a strong performance in the opener, as the Huskers totaled 536 yards of total offense and averaged 9.2 yards per play... NU put up 289 yards on the ground, its best effort since the 2008 campaign, and averaged an impressive 8.8 yards per carry. Idaho: Game captain...blocked for a rushing attack that put up 360 yards - its best total since the 2007 opener - and averaged 8.8 yards per carry...helped Taylor Martinez (157) and Roy Helu Jr. (107) top the 100-yard mark on the ground. Washington: Helped Nebraska put up 56 points - its best nonconference road effort since 1986 - as he paved the way for a trio of 100-yard rushers...keyed Nebraska offense to 383 yards on the ground as part of a 533-yard afternoon. South Dakota State: Helped Nebraska crack the 200-yard mark on the ground, as NU posted a 17-3 victory. Kansas State: Williams played a key role in Nebraska racking up 451 yards on the ground in a 48-13 victory...helped NU average 10.7 yards per carry with Taylor Martinez (241) and Roy Helu (110) both going over 100 yards.



RICKY HENRY Offensive Line Senior | 6-4 | 305 Omaha, Neb.

CARFER

Games Played: 19 (14 in 2009; 5 in 2010) Games Started: 19 (14 in 2009; 5 in 2010)

2010 GAME BY GAME

Western Kentucky: Keyed Nebraska to its best seasonopening performance in four years, as Nebraska rolled up 536 yards of offense and 49 points...helped NU average 9.2 yards per play on the day, including 289 yards rushing. Idaho: Keyed a Husker rushing attack that averaged 8.8 yards per carry and totaled 360 yards on the ground...helped lead way for two 100-yard rushers, the first time NU has accomplished that feat since 2006. Washington: Helped Nebraska put up 56 points - its best non-conference road effort since 1986 - as he paved the way for a trio of 100-yard rushers...keyed Nebraska offense to 383 yards on the ground as part of a 533-yard afternoon. South Dakota State: Helped Nebraska crack the 200-yard mark on the ground, as NU posted a 17-3 victory. Kansas State: Henry's blocking played a key role in Nebraska racking up 451 rushing yards in a 48-13 victory...helped NU average 10.7 yards per carry with Taylor Martinez (241) and Roy Helu (110) both going over 100 yards.



BEN COTTON

Tight Ends Ames, Iowa



81

SEASON HIGHS

Receptions - 1 vs. Idaho, at Kansas State; Receiving Yards - 7 at Kansas State; Touchdowns – None; Long – 7 vs. Kansas State

CAREER STATISTICS

Year	G/GS	No.	Yards	TD	
2008	Redshir	t			
2009	14/1	5	43	1	
2010	5/4	2	12	0	
Totals	19/5	7	55	1	

2010 GAME BY GAME

Western Kentucky: While he did not have a catch, Cotton's blocking helped Nebraska rack up 536 yards and 49 points while averaging 9.2 yards per attempt Idaho: Caught one pass for five yards from Cody Green while his perimeter blocking helped Nebraska rush for 360 yards on the ground and have a pair of 100-yard rushers. Washington: Did not have a catch, but helped Nebraska total 533 yards, including a season-best 383 on the ground, and 56 points. South Dakota State: Earned his third start, as NU went with a power set, but did not have any catches in a 17-3 victory. Kansas State: Started in NU's power set and helped Nebraska rack up 451 rushing yards - its best total in Big 12 action since 2001 - while catching one pass for seven yards in NU's 48-13 win.



SEASON HIGHS

74

Receptions - 6 vs. WKU; Receiving Yards - 105 at Washington; Touchdowns - None; Long - 55 at Washington; Kickoff Return Yards: 75 at Washington.

CAREER STATISTICS

	- /			
Year	G/GS	No.	Yards	TD
2009	13/2	15	141	0
2010	5/4	17	215	0
Totals	18/6	32	356	0

2010 GAME BY GAME

Western Kentucky: Kinnie enjoyed a strong opener, hauling in a career-best six passes for 59 yards, including three catches in the first quarter as Nebraska got off to a quick 14-0 lead. Idaho: Kinnie was second on the team with three catches, totaling 17 yards, in Nebraska's 38-17 victory over Idaho. Washington: Put together the best peformance of his career, totaling a career-best 180 all-purpose yards in Nebraska's 56-21 rout...hauled in five passes for a career-best 105 yards, including a 55-yard catch to set up Nebraska's second score... added 75 yards on returns, as he set up a touchdown with a career-best 39 yard kickoff return that got the ball to the UW 48 after the Huskies closed to within 21-14 late in the second quarter. South Dakota State: Kinnie caught a team-high three passes for 34 yards in Nebraska's 17-3 win over South Dakota State. Kansas State: The junior was held without a catch for the first time all season, as Nebraska quarterbacks threw just 10 times in a 48-13 win.

ALEX HENERY

Place-Kicker Senior | 6-2 | 175 Omaha, Neb.



SEASON HIGHS

Field Goals Made - 2 at Kansas State; Long Field Goal - 40 at Kansas State; PATs Made - 8 at Washington; Consecutive FG Made - 12 straight (final 8 in 2009 and 4 in 2010); Punts - 6 vs. SDSU; Punting Avg. - 49.5 at Kansas State; Long Punt - 62 at Washington.

CAREER STATISTICS

Year	G/GS	PAT	FG	Lo	ng
2007	12/12	45-45	8-8	39	
2008	13/13	56-57	18-21	57	
2009	14/14	38-38	24-28	52	
2010	5/5	28-28	4-4	40	
Totals	44/44	167-168	54-61	57	
Year	G/GS	Punts	Yards	Avg	120
12/0	12/0	1	32	32.0	1
2008	13/0	None			
2009	14/14	77	3,187	41.4	30
2010	5/5	18	799	44.4	7
Totals	44/19	96	4,018	41.9	38

2010 GAME BY GAME

Western Kentucky: Went 7-for-7 on PATs against Western Kentucky...averaged 42.7 yards per punt on three kicks vs. Western Kentucky, including a 52-yarder and one inside the 20-yard line...game captain vs. WKU. Idaho: Was Nebraska's nominee for Big 12 honors, as he went 5-for-5 on PATs and added a 24-yard field goal, while also placing both of his punts inside the opponent's 20-yard line...became the fifth player in school history to go over 300 career points with his performance against Idaho. Washington: Henry enjoyed a solid all-around effort, going 8-for-8 on extra points, while punting five times for a 47.2 average....placed two of his five punts inside the 20 and had boots of 58 and 62 yards. South Dakota State: Henry tuned in a strong performance, punting six times for a season-long 47.3-yard average, including a pair of punts inside the 20-yard line...also was 2-for-2 in PATs and added a 30-yard field goal in Nebraska's 17-3 victory. Kansas State: Henry collected his 12th career multi-field goal game. connecting on kicks of 39 and 40 yards, while also going 6-for-6 in PATs...set a season high for punting average for the third straight week, averaging 49.5 yards per kick on his two punts in Nebraska's 48-13 victory.



JARED CRICK

Defensive Tackle Junior | 6-6 | 285 Cozad, Neb.



SEASON HIGHS

 $\label{eq:constraint} \begin{array}{l} {\sf Tackles}-6 \mbox{ vs. WKU; vs. Idaho; Sacks}-2.5 \mbox{ vs. Idaho; Tackles} \\ {\sf for \ Loss}-4 \mbox{ vs. Idaho; QB \ Hurries}-1 \ vs. WKU, 1 \ vs. Idaho; at \\ {\sf Washington; PBUs}-None; \ Interceptions-None. \end{array}$

CAREER STATISTICS

Year	G/GS	TT	Sacks	TFL	
2008	9/0	2	0.0-0	0-0	
2009	14/14	73	9.5-57	15-63	
2010	5/5	23	2.5-30	5-33	
Totals	28/19	98	12-87	20-96	

2010 GAME BY GAME

Western Kentucky: Opened the 2010 season with six tackles, including three solo stops, and a quarterback hurry in a 49-10 victory over Western Kentucky. Idaho: Dominated on the defensive line en route to earning the team's nomination for weekly defensive honors...totaled six tackles, including five solos, along with 2.5 sacks for 30 yards...four of his six stops went for loss, as he racked up 32 yards in TFLs vs. Idaho. Washington: Crick turned in another solid performance, totaling four tackles and adding a quarterback hurry, as Jake Locker completed 4-of-20 passes for 71 yards in a 56-21 Husker win. South Dakota State: The junior helped limit South Dakota State to just 236 total yards, finishing with four tackles, including one tackle-for-loss. Kansas State: Crick recorded three tackles and a quarterback hurry, as NU held Kansas State to six points over the first three quarters while limiting Daniel Thomas to just 63 yards on 22 rushes.

PIERRE ALLEN

Defensive End Senior | 6-5 | 265 Denver, Colo.



SEASON HIGHS

Tackles – 5 vs. WKU; vs. Idaho; Sacks – 1 vs. Idaho; Tackles for Loss – 1 vs. Idaho, vs. SDSU; QB Hurries – 2 at Washington at Kansas State; PBUs – 1 vs. Idaho; Interceptions – None.

CAREER STATISTICS

C/ III E E					
Year	G/GS	TT	Sacks	TFL	
2007	11/0	16	0.0-0	3-5	
2008	13/11	52	5.0-27	10-37	
2009	14/14	51	5.0-43	12-55	
2010	5/5	21	1.5-11	3-12	
Totals	43/30	140	11.5-81	28-109	

2010 GAME BY GAME

Western Kentucky: Allen was named game captain in the season opener...totaled five tackles while helping limit the Hilltoppers to 299 yards of total offense in a 49-10 Husker victory. Idaho: Was disruptive on the defensive line in NU's 38-17 win, recording five tackles, a sack, a forced fumble and a pass breakup, as Nebraska recorded seven sacks and forced six turnovers Washington: Allen's play on the defensive line keyed Nebraska's defensive effort, as he totaled four tackles and a team-high two quarterback hurries...helped the Blackshirts force Jake Locker into a 4-for-20 effort in Nebraska's 56-21 victory. South Dakota State: Allen enjoyed a solid effort, finishing with three tackles - all solos - and a tackle for loss, as the Blackshirts allowed SDSU just 236 total yards in a 17-3 win. Kansas State: Allen was a force on the defensive line, totaling four tackles, inclduing a half a sack, and two quarterback hurries while limiting Daniel Thomas to just 63 yards on 22 carries.



2010 Nebraska Schedule and Results

DATE	OPPONENT	RESULT	SCORE	RECORD	CONFERENCE	TIME	ATTEND
Sept. 4, 2010	Western Kentucky	W	49-10	1-0	0-0	3:04	85,555
Sept. 11, 2010	Idaho	W	38-17	2-0	0-0	2:57	85,732
Sept. 18, 2010	at Washington	W	56-21	3-0	0-0	3:06	72,876
Sept. 25, 2010	South Dakota State	W	17-3	4-0	0-0	2:55	85,573
Oct. 7, 2010	at Kansas State*	W	48-13	5-0	1-0	3:11	51,015
* Big 12 conference game							

Team Statistics

TEAM STATISTICS	NU	OPP				
SCORING	208 41.6	64 12.8				
Points Per Game	41.6 98	12.8 81				
FIRST DOWNS	<u>98</u> 65	38				
Rushing		33				
Passing	30 3	33 10				
Penalty RUSHING YARDAGE	3 1,688	735				
Yards gained rushing	1,789	853				
Yards lost rushing	1,789	118				
Rushing Attempts	218	198				
Average Per Rush	7.7	3.7				
Average Per Game	337.6	147.0				
TDs Rushing	21	3				
PASSING YARDAGE	784	5 640				
Comp-Att-Int	49-80-3	68-136-11				
Average Per Pass	9.8	4.7				
Average Per Pass	9.8 16.0	9.4				
Average Per Game	156.8	128.0				
TDs Passing	4	4				
TOTAL OFFENSE	2,472	1,375				
Total Plays	298	334				
Average Per Play	8.3	4.1				
Average Per Game	494.4	275.0				
KICK RETURNS: #-Yards	12-285	21-502				
PUNT RETURNS: #-Yards	12-119	10-108				
INT RETURNS: #-Yards	11-198	3-29				
KICK RETURN AVERAGE	23.8	23.9				
PUNT RETURN AVERAGE	9.9	10.8				
INT RETURN AVERAGE	18.0	9.7				
FUMBLES-LOST	18-7	8-2				
PENALTIES-Yards	35-342	23-184				
Average Per Game	68.4	36.8				
PUNTS-Yards	18-799	34-1,419				
Average Per Punt	44.4	41.7				
Net punt average	37.3	36.5				
TIME OF POSSESSION/Game	29:01	30:59				
3RD-DOWN Conversions	24/53	25/77				
3rd-Down Pct	45%	32%				
4TH-DOWN Conversions	0/1	1/5				
4th-Down Pct	0%	20%				
SACKS BY-Yards	11-105	7-45				
MISC YARDS	0	0				
TOUCHDOWNS SCORED	28	7				
FIELD GOALS-ATTEMPTS	4-4	5-6				
ON-SIDE KICKS	0-0	0-1				
RED-ZONE SCORES	(14-19) 74%	(9-11) 82%				
RED-ZONE TOUCHDOWNS	(12-19) 63%	(6-11) 55%				
PAT-ATTEMPTS	(28-28) 100%	(7-7) 100%				
ATTENDANCE	256,860	123,891				
Games/Avg Per Game	3/85,620	2/61,946				
Neutral Site Games		0/0				
SCORE BY QUARTERS	1ST	2ND	3RD	4TH	TOTAL	
Nebraska	38	73	63	34	208	
Opponents	7	13	23	21	64	
- F.F	-			==	÷ ·	

2010 Nebraska Individual Statistics

RUSHING	G/GS	ATT	GAIN	LOSS	NET	AVG	TD	LONG	AVG/G
Martinez, Taylor	5/5	68	796	59	737	10.8	12	80	147.4
Helu Jr., Roy	5/4	51	434	19	415	8.1	5	68	83.0
Burkhead, Rex	5/1	52	367	6	361	6.9	3	28	72.2
Green, Cody	5/0	15	65	1	64	4.3	0	22	12.8
Jones, Austin	4/0	10	50	0	50	5.0	1	9	12.5
Lee, Zac	1/0	3	21	0	21	7.0	0	7	21.0
Marlowe, Tim	5/0	1	13	0	13	13.0	0	13	2.6
Paul, Niles	5/5	4	17	4	13	3.2	0	8	2.6
Robinson, Dontrayevous	s 5/0	11	22	10	12	1.1	0	5	2.4
Okafor, Collins	1/0	1	2	0	2	2.0	0	2	2.0
Ward, Lester	1/0	1	2	0	2	2.0	0	2	2.0
TEAM	5/0	1	0	2	-2	-2.0	0	0	-0.4
Total	5	218	1789	101	1688	7.7	21	80	337.6
Opponents	5	198	853	118	735	3.7	3	46	147.0

PASSING	G/GS	EFFIC	COMP-ATT-INT	PCT	YDS	TD	LNG	AVG/G
Martinez, Taylor	5/5	153.66	39-64-3	60.9	660	3	79	132.0
Green, Cody	5/0	141.13	7-12-0	58.3	79	1	33	15.8
Lee, Zac	1/0	169.50	3-4-0	75.0	45	0	24	45.0
Total	5	152.57	49-80-3	61.2	784	4	79	156.8
Opponents	5	83.06	68-136-11	50.0	640	4	45	128.0

RECEIVING	G/GS	NO.	YDS	AVG	TD	LONG	AVG/G
Kinnie, Brandon	5/4	17	215	12.6	0	55	43.0
Paul, Niles	5/5	11	161	14.6	1	33	32.2
McNeill, Mike	5/1	6	130	21.7	1	64	26.0
Burkhead, Rex	5/1	6	97	16.2	0	31	19.4
Reed, Kyler	5/3	3	116	38.7	2	79	23.2
Henry, Will	5/0	2	32	16.0	0	24	6.4
Cotton, Ben	5/4	2	12	6.0	0	7	2.4
Hill, Ryan	5/0	1	11	11.0	0	11	2.2
Enunwa, Quincy	3/0	1	10	10.0	0	10	3.3
Total	5	49	784	16.0	4	79	156.8
Opponents	5	68	640	9.4	4	45	128.0

PUNT RETURNS		NO.	YDS	AVG	TD	LONG				
Paul, Niles		11	120	10.9	0	31				
Marlowe, Tim		1	-1	-1.0	0	0				
Total		12	119	9.9	0	31				
Opponents		10	108	10.8	0	19				
INTERCEPTIONS		NO.	YDS	AVG	TD	LONG				
Smith, P.J.		3	46	15.3	0	29				
Dennard, Alfonzo		3	31	10.3	1	31				
Hagg, Eric		2	11	5.5	0	11				
Thenarse, Rickey		1	47	47.0	1	47				
Gomes, DeJon		1	40	40.0	1	40				
West, Anthony		1	23	23.0	0	23				
Total		11	198	18.0	3	47				
Opponents		3	29	9.7	0	14				
KICK RETURNS		NO.	YDS	AVG	TD	LONG				
Paul, Niles		5	85	17.0	0	20				
Kinnie, Brandon		4	104	26.0	0	39				
Marlowe, Tim		3	96	32.0	0	42				
Total		12	285	23.8	0	42				
Opponents		21	502	23.9	0	52				
FUMBLE RETURN	١S	NO.	YDS	AVG	TD	LONG				
Total		0	0	0.0	0	0				
Opponents		1	11	11.0	0	11				
FIELD GOALS	FGM-F	GA	PCT	01-19	20-29	30-39	40-49	50-99	LG	BLK
Henery, Alex	4-4		100.0	0-0	1-1	2-2	1-1	0-0	40	0
Team	4-4		100.0	0-0	1-1	2-2	1-1	0-0	40	0
Opponents	5-6		83.3	0-0	1-1	2-3	2-2	0-0	34	0
FG SEOUENCE		NEBRA			OPPOI					

FG SEQUENCE	NEBRASKA	OPPONENTS	
Western Kentucky	-	(25)	
Idaho	(24)	(34), 30	
Washington	-	-	
South Dakota State	(30)	(35)	
Kansas State	(39),(40)	(46),(48)	
Numbers in (parentheses) i	ndicato field and was made		

Numbers in (parentheses) indicate field goal was made.

PUNTING	NO.	YDS	AVG	LONG	ТВ	FC	120	BLKD
Henery, Alex	18	799	44.4	62	1	3	7	0
Total	18	799	44.4	62	1	3	7	0
Opponents	34	1419	41.7	59	3	7	9	0
KICKOFFS	NO.	YDS	AVG	ТВ	OB	RETN	NET	YDLN
Kunalic, Adi	37	2566	69.4	15	1	502	47.7	22
Total	37	2566	69.4	15	1	502	47.7	22

				PATS					
SCORING	TD	FGS	KICK	RUSH	RCV	PASS	DXP	SAF	PTS
Martinez, Taylor	12	0-0	0-0	0-0	0	0-0	0	0	72
Henery, Alex	0	4-4	28-28	0-0	0	0-0	0	0	40
Helu Jr., Roy	5	0-0	0-0	0-0	0	0-0	0	0	30
Burkhead, Rex	3	0-0	0-0	0-0	0	0-0	0	0	18
Reed, Kyler	2	0-0	0-0	0-0	0	0-0	0	0	12
Gomes, DeJon	1	0-0	0-0	0-0	0	0-0	0	0	6
Thenarse, Rickey	1	0-0	0-0	0-0	0	0-0	0	0	6
Jones, Austin	1	0-0	0-0	0-0	0	0-0	0	0	6
McNeill, Mike	1	0-0	0-0	0-0	0	0-0	0	0	6
Dennard, Alfonzo	1	0-0	0-0	0-0	0	0-0	0	0	6
Paul, Niles	1	0-0	0-0	0-0	0	0-0	0	0	6
Total	28	4-4	28-28	0-0	0	0-0	0	0	208
Opponents	7	5-6	7-7	0-0	0	0-0	0	0	64

TOTAL OFFENSE	G	PLAYS	RUSH	PASS	TOTAL	AVG/G
Martinez, Taylor	5	132	737	660	1397	279.4
Helu Jr., Roy	5	51	415	0	415	83.0
Burkhead, Rex	5	52	361	0	361	72.2
Green, Cody	5	27	64	79	143	28.6
Lee, Zac	1	7	21	45	66	66.0
Jones, Austin	4	10	50	0	50	12.5
Marlowe, Tim	5	1	13	0	13	2.6
Paul, Niles	5	4	13	0	13	2.6
Robinson, Dontrayevous	5	11	12	0	12	2.4
Okafor, Collins	1	1	2	0	2	2.0
Ward, Lester	1	1	2	0	2	2.
TEAM	5	1	-2	0	-2	-0.4
Total	5	298	1688	784	2472	494.4
Opponents	5	334	735	640	1375	275.0

ALL PURPOSE	G	RUSH	REC	PR	KOR	IR	TOT	AVG/G
Martinez, Taylor	5	737	0	0	0	0	737	147.4
Burkhead, Rex	5	361	97	0	0	0	458	91.6
Helu Jr., Roy	5	415	0	0	0	0	415	83.0
Paul, Niles	5	13	161	120	85	0	379	75.8
Kinnie, Brandon	5	0	215	0	104	0	319	63.8
McNeill, Mike	5	0	130	0	0	0	130	26.0
Reed, Kyler	5	0	116	0	0	0	116	23.2
Marlowe, Tim	5	13	0	-1	96	0	108	21.6
Green, Cody	5	64	0	0	0	0	64	12.8
Jones, Austin	4	50	0	0	0	0	50	12.5
Thenarse, Rickey	5	0	0	0	0	47	47	9.4
Smith, P.J.	5	0	0	0	0	46	46	9.2
Gomes, DeJon	5	0	0	0	0	40	40	8.0
Henry, Will	5	0	32	0	0	0	32	6.4
Dennard, Alfonzo	5	0	0	0	0	31	31	6.2
West, Anthony	5	0	0	0	0	23	23	4.6
Lee, Zac	2	21	0	0	0	0	21	21.0
Cotton, Ben	5	0	12	0	0	0	12	2.4
Robinson, Dontrayevos	5	12	0	0	0	0	12	2.4
Hagg, Eric	5	0	0	0	0	11	11	2.2
Hill, Ryan	5	0	11	0	0	0	11	2.2
Enunwa, Quincy	3	0	10	0	0	0	10	3.3
Ward, Lester	1	2	0	0	0	0	2	2.0
Okafor, Collins	1	2	0	0	0	0	2	2.0
TEAM	5	-2	0	0	0	0	-2	-0.4
Total	5	1688	784	119	285	198	3074	614.8
Opponents	5	735	640	108	502	29	2014	402.8





Defensive Statistics

		T	ACKLES			-SACKS-	PASS	DEF		-FUMBLE	ES-	BLKD	
LEADERS	GP/GS	SOLO	AST	TOTAL	TFL/YDS	NO-YARDS	INT-YDS	BRUP	QBH	RCV-YDS	FF	KICK	SAF
4 David, Lavonte	5-5	28	32	60	4-24	2.0-20		5	3				
7 Gomes, DeJon	5-5	23	19	42	1-0		1-40	1	1		2		
3A Thenarse, Rickey	5-4	10	18	28	1-0		1-47	1			1		
94 Crick, Jared	5-5	13	10	23	5-33	2.5-30			3				
95 Allen, Pierre	5-5	8	13	21	3-12	1.5-11		1	2		1		
34 Meredith, Cameron	5-5	11	10	21	3-4	0.5-1			2				
21 Amukamara, Prince	5-5	8	12	20				6					
13 Smith, P.J.	5-2	9	10	19			3-46						
55 Steinkuler, Baker	5-5	8	10	18	4-30	3.5-30			1				
46 Martin, Eric	5-2	7	10	17									
15 Dennard, Alfonzo	5-5	5	8	13			3-31	3	1				
28 Hagg, Eric	5-5	4	6	10			2-11	3	1	1-0			
45 Whaley, Alonzo	5-1	6	3	9	1-1								
36 May, Mathew	5-0	5	2	7									
A Moore, Terrence	4-0	3	3	6	1-13	1.0-13				1-0			
5A West, Anthony	5-0	5	1	6			1-23						
3A Cassidy, Austin	5-0	1	5	6									
98 Williams, Josh	5-0	1	5	6					1		1		
12 Osborne, Courtney	5-0	2	3	5	1-2								
53 Randle, Thaddeus	4-0	2	3	5					1				
38 Stoddard, Graham	5-0	1	4	5									
41 Grove, Thomas	5-0	2	1	3									
1F Evans, Ciante	4-0	2	1	3									
39 Blatchford, Justin	3-0	2	1	3									
23 Thorell, Lance	5-0	2	1	3									
35 Martin, Jay	5-0	1	2	3									
31 Dean, Jase	4-0	3		3									
3C Ebke, Jim	5-0	1	1	2									
33 Hill, Ryan	5-0	1	1	2			•						
14 McNeill, Mike	5-1		2	2									
32 Mendoza, Marcus	2-0		1	1									
25 Reed, Kyler	5-3	1		1									
74 Henry, Ricky	5-5	1		1									
1C Green, Andrew	1-0	1		1									
90 Henery, Alex	5-0		1	1									
24 Paul, Niles	5-5		1	1									
Total	5-0	177	200	377	24-119			16	2-0	5			•
Opponents	5-0	176	158	334	24-93	7-45 3-29	6	2	7-11	11	-	•	

*total team TFL (team stops behind line of scrimmage; not total number of individual TFL)*total team TFL (team stops behind line of scrimmage; not total number of individual TFL)

SPECIAL TEAMS TACKLES	S-A/TOT	WKU	IDAHO	WASH	SDSU	KSU	UT	OSU	MU	ISU	KU	TAMU	CU	B12	BOWL
Stoddard, Graham	1-4/5	0-3/3		1-0/1		0-1/1									
Martin, Eric	2-2/4	1-1/2		1-1/2											
Dean, Jase	3-0/3	1-0/1		1-0/1	1-0/1										
Martin, Jay	1-2/3	1-0/1			0-2/2										
David, Lavonte	1-2/3	1-0/1			0-2/2										
Cassidy, Austin	1-2/3		1-0/1		0-2/2										
Osborne, Courtney	0-3/3	0-1/1		0-1/1		0-1/1									
May, Mathew	2-0/2		1-0/1		1-0/1	0-1/1									
Ebke, Jim	1-1/2		1-0/1		0-1/1										
Hill, Ryan	1-1/2				1-1/2										
Thorell, Lance	0-1/1	0-1/1													
West, Anthony	2-0/2		1-0/1			1-0/1									
Smith, P.J.	1-0/1			1-0/1											
Blatchford, Justin	2-1/3					2-1/3									
Mendoza, Marcus	0-1/1					0-1/1									
Gtove, Thomas	1-1/2					1-1/2									



RUSHING	NO-YDS/TD	WKU	IDAHO	WASH	SDSU	KSU	UT	OSU	MU	ISU	KU	TAMU	CU	B12	BOWL
Martinez, Taylor	68-737/12	7-127/3	14-157/2	19-137/3	13-75/0	15-241/4									
Helu Jr., Roy	51-415/5	5-29/1	9-107/1	10-110/2	19-59/0	8-110/1									
Burkhead, Rex	52-361/3	5-57/1	9-77/0	13-104/1	14-66/1	11-57/0									
Green, Cody	15-64/0	3-17/0	2-1/0	4-13/0	2-5/0	4-28/0									
Jones, Austin	10-50/1	2-13/1	3-18/0	2-9/0	DNP	3-10/0									
Lee, Zac	3-21/0	3-21/0	DNP	DNP	DNP	-									
Paul, Niles	4-13/0	1-8/0	22/0	1-7/0	-	-									
Marlowe, Tim	1-13/0	1-13/0	-	-	-	-									
Robinson, Dontrayevous	11-12/0	4-0/0	2-2/0	4-5/0	-	1-5/0									
Ward, Lester	1-2/0	1-2/0	DNP	DNP	DNP	DNP									
Okafor, Collins	1-2/0	1-2/0	DNP	DNP	DNP	DNP									
TEAM	12/0	-	-	12/0	-	-									
RECEIVING	NO-YDS/TD	WKU	IDAHO	WASH	SDSU	KSU	UT	OSU	MU	ISU	KU	TAMU	CU	B12	BOWL
Kinnie, Brandon	17-215/0	6-59/0	3-17/0	5-105/0	3-34/0	-									
D. I. MIL	4.4.4.6.4.14	= 00/4	4 24 10	4 9 4 10		4 4 = /0									

17-215/0	6-59/0	3-17/0	5-105/0	3-34/0	-
11-161/1	5-92/1	4-31/0	1-21/0	-	1-17/0
6-130/1	-	2-17/0	1-24/1	1-64/0	2-25/0
3-116/2	1-4/0	-	-	1-33/1	1-79/1
6-97/0	2-47/0	3-41/0	-	1-9/0	-
2-32/0	1-24/0	-	-	-	1-8/0
2-12/0	-	1-5/0	-	-	1-7/0
1-11/0	1-11/0	-	-	-	-
1-10/0	1-10/0	-	DNP	DNP	-
	11-161/1 6-130/1 3-116/2 6-97/0 2-32/0 2-12/0 1-11/0	11-161/1 5-92/1 6-130/1 - 3-116/2 1-4/0 6-97/0 2-47/0 2-32/0 1-24/0 2-12/0 - 1-11/0 1-11/0	11-161/1 5-92/1 4-31/0 6-130/1 - 2-17/0 3-116/2 1-4/0 - 6-97/0 2-47/0 3-41/0 2-32/0 1-24/0 - 2-12/0 - 1-5/0 1-11/0 1-11/0 -	$\begin{array}{c ccccccccccccccccccccccccccccccccccc$	$\begin{array}{c ccccccccccccccccccccccccccccccccccc$

PASSING																
#5 Martinez, Taylor		Att	Comp	Int	Pct	Ya	ırds	TD	Long	Sack	Yds	Eff	ic			
Western Kentucky		15	9	0	60.0	13	6	0	28	1	2	136	5.2			
Idaho		17	12	1	70.6	10)6	0	31	2	15	111	1.2			
Washington		11	7	0	63.6	15	i0	1	55	3	19	208	8.2			
South Dakota State		14	6	2	42.9	14	+0	1	64	0	0	122	1.9			
Kansas State		7	5	0	71.4	12		1	79	1	9	272	2.2			
TOTALS		64	39	3	60.9	66	i0	3	79	7	45	153	3.7			
#17 Green, Cody		Att	Comp	Int	Pct	Ya	irds	TD	Long	Sack	Yds	Effi	ic			
Western Kentucky		6	5	0	83.3	66	i	1	33	0	0	230	0.7			
Idaho		1	1	0	100.0	5		0	5	0	0	142	2.0			
South Dakota State		2	0	0	0.0	0		0	0	0	0	0.0)			
Kansas State	:	3	1	0	33.3	8		0	8	0	0	55.	.7			
TOTALS		12	7	0	58.3	79)	1	33	0	0	14:	1.1			
#5 Zac Lee		Att	Comp	Int	Pct		irds	TD	Long	Sack	Yds	Eff				
Western Kentucky		4	3	0	75.0	45		0	24	0	0	169				
TOTALS		4	3	0	75.0	45	i	0	24	0	0	169	9.5			
PUNT RETURNS	NO-YDS/TD	WKU	IDAHO	WASH	SDSU	KSU	UT	OSU	MU	ISU	KU	TAMU	CU	B12	BOWL	
Paul, Niles	11-120	3-58	-	6-58	2-4	1,30	01	030	WIO	130	NU	AND		DIZ	DOWL	
Marlowe, Tim	1-120		-		11	-										
manowe, nill	± ±				± ±											
KICK RETURNS	NO-YDS/TD	WKU	IDAHO	WASH	SDSU	KSU	UT	OSU	MU	ISU	KU	TAMU	CU	B12	BOWL	
Kinnie, Brandon	4-104	1-14	-	2-75	1-15	-										
Marlowe, Tim	3-96	2-69	1-27	-	-	-										
Paul, Niles	5-85			2-37		3-48										

Defense Game By Game

TOTAL TACKLES	UA-A	тот	WKU	IDAHO	WASH	SDSU	KSU	UT	OSU	MU	ISU	КU	TAMU	CU	B12	BOWL
David, Lavonte	28-32	60	5-8	3-4	4-1	6-13	10-6	01	030	ino	130	NO	AMO		012	DOWL
Gomes, DeJon	23-32	42	4-2	6-4	4-1	2-7	7-5									
Thenarse, Rickey	10-18	28	2-2	0-4	5-0	2-7	1-2									
Crick, Jared	13-10	23	3-3	5-1	3-1	1-3	1-2									
Meredith, Cameron	11-10	23	2-2	0-1	2-2	4-1	3-4									
Allen, Pierre	8-13	21	0-5	2-3	3-1	3-0	0-4									
Amukamara, Prince	8-12	20	1-2	2-5	2-1	1-0	2-4									
Smith, P.J.	9-10	19	2-2	1-4	3-0	1-0	2-4									
Steinkuhler, Baker	8-10	18	1-0	2-3	1-1	1-4	3-2									
Martin, Eric	7-10	17	2-1	1-2	3-3	1-4	-									
Dennard, Alfonzo	5-8	13	3-3	0-3	-	1-4	1-0									
Hagg, Eric	4-6	10	0-3	1-0	1-0	1-1	1-2									
Whaley, Alonzo	6-3	9	4-1	1-0	-	1-1	0-1									
May, Mathew	5-2	7	1-1	1-0	-	1-1	2-1									
Cassidy, Austin	1-5	6	-	1-0	-	0-2	0-1									
West, Anthony	5-1	6	-	2-1	-	-	3-0									
Moore, Terrence	3-3	6	DNP	1-0	2-2	0-1	-									
Williams, Josh	1-5	6	0-2	1-0	-	0-1	-									
Osborne, Courtney	2-3	5	0-2	-	1-1	-	1-1									
Randle, Thaddeus	2-3	5	-	1-2	1-1	DNP	0-1									
Stoddard, Graham	1-4	5	0-3	-	1-0	-	0-1									
Thorell, Lance	2-1	3	0-3	1-0	-	-	1-0									
Grove, Thomas	2-1	3	1-0	-	-	-	1-0									
Evans, Ciante	2-1	3	1-0	0-1	-	DNP	1-1									
Dean, Jase	3-0	3	1-0	DNP	1-0	1-0	-									
Martin, Jay	1-2	3	1-0	DINF	-	0-2	-									
Blatchford, Justin	2-1	3	DNP	DNP	-	-	2-1									
McNeill, Mike	0-2	2	-	0-1	-	-	0-1									
Hill, Ryan	1-1	2	-	-	-	1-1	-									
Ebke, Jim	1-1	2	-	- 1-0	-	0-1	-									
Reed, Kyler	1-1	1	-	-	-	1-0	-									
Mendoza, Marcus	0-1	1	- DNP	DNP	-	DNP	- 0-1									
/	1-0	1	DNP	1-0	- DNP	DNP	DNP									
Green, Andrew	0-1	1		0-1			-									
Paul, Niles Henery, Alex	0-1	1	-	-	-	-	- 0-1									
	-	1	-			-	0-1									
Henry, Ricky	1-0	T	-	-	1-0	-	-									



ACKLES FOR LOSS	Cum	A-A	TOT	WKU	IDAHO		SDSU	KSU	UT	OSU	DALL.		111				B12	POW/I
Crick, Jared		-1	TOT 5	-	4-32	WASH	1-1	-	01	030	MU	ISU	KU	TAN	VIU	CU	DIZ	BOWL
	4		4	-	1-13	- 1-2	-	- 2-9										
avid, Lavonte																		
teinkuhler, Baker		-1	4	1-8	2-14	1-8	-	-										
leredith, Cameron	1		3	1-2	-	-	-	2-2										
llen, Pierre	2		3	-	1-10	-	1-1	1-1										
sborne, Courtney	1		1	-	-	1-2	-	-										
loore, Terrence	1		1	DNP	1-13	-	-	-										
Vhaley, Alonzo		-1	1	-	-	-	1-1	-										
Gomes, DeJon	0		1	-	-	-	-	1-0										
henarse, Rickey	0	-1	1	-	-	-	1-0	-										
ACKS		A-A	тот	WKU	IDAHO	WASH	SDSU	KSU	UT	OSU	MU	ISU	KU	TAN	ИU	CU	B12	BOWL
teinkuhler, Baker		-1	3.5	1.0-8	1.5-14	1.0-8	-	-										
Crick, Jared	2		2.5	-	2.5-30	-	-	-										
David, Lavonte		-0	2.0	-	1.0-13	-	-	1.0-7										
llen, Pierre	1	-1	1.5	-	1.0-10	-	-	0.5-1										
Noore, Terrence	1	-0	1.0	DNP	1.0-13	-	-	-										
Aeredith, Cameron		-1	0.5	-	-	-	-	0.5-1										
NT RETURNS	NO-YDS	WKU		IDAHO	WASH	SDSU	KSU	UT	OSU	ML	J IS	U I	(U	TAMU	CL	J	B12	BOWL
	NO-YDS 3-31	WKU -		IDAHO 1-0	WASH 1-31	SDSU 1-0	KSU -	UT	OSU	MU	J IS	U I	(U	TAMU	CL	J	B12	BOWL
Dennard, Alfonzo	3-31	-		1-0		1-0		UT	OSU	MU	J IS	U I	(U	TAMU	CL	J	B12	BOWL
Dennard, Alfonzo Smith, P.J.	3-31 3-46	- 1-29		1-0 1-17	1-31 -	1-0 1-0	-	UT	OSU	MU	J IS	U I	(U	TAMU	CL	J	B12	BOWL
NT RETURNS Dennard, Alfonzo jimith, P.J. Hagg, Fric West Anthony	3-31 3-46 2-11	- 1-29 -		1-0 1-17 -	1-31 - 1-11	1-0 1-0 -	- - 1-0	UT	OSU	MU	J IS	U	(U	TAMU	CL	J	B12	BOWL
Dennard, Alfonzo Smith, P.J. Hagg, Eric West, Anthony	3-31 3-46 2-11 1-23	- 1-29 - -		1-0 1-17 - 1-23	1-31 - 1-11 -	1-0 1-0 - -	- - 1-0 -	UT	OSU	М	J IS	U	KU	TAMU	CL	J	B12	BOWL
Vennard, Alfonzo mith, P.J. lagg, Eric Vest, Anthony henarse, Rickey	3-31 3-46 2-11 1-23 1-47	- 1-29 - - -		1-0 1-17 - 1-23 1-47	1-31 - 1-11 - -	1-0 1-0 - - -	- - 1-0 - -	UT	OSU	MU	J IS	U I	KU	TAMU	CL	J	B12	BOWL
ennard, Alfonzo mith, P.J. lagg, Eric Vest, Anthony henarse, Rickey	3-31 3-46 2-11 1-23	- 1-29 - -		1-0 1-17 - 1-23	1-31 - 1-11 -	1-0 1-0 - -	- - 1-0 -	UT	OSU	ML	J IS	U I	(U	TAMU	CL	J	B12	BOWL
ennard, Alfonzo mith, P.J. agg, Eric Vest, Anthony henarse, Rickey iomes, DeJon	3-31 3-46 2-11 1-23 1-47 1-40	- 1-29 - - - -		1-0 1-17 - 1-23 1-47 1-40	1-31 - 1-11 - - -	1-0 1-0 - - - -	- - 1-0 - - -											
Dennard, Alfonzo mith, P.J. lagg, Eric Vest, Anthony henarse, Rickey Somes, DeJon UMBLES RECOVERED	3-31 3-46 2-11 1-23 1-47 1-40 NO-YDS	- 1-29 - - - - WKU		1-0 1-17 - 1-23 1-47 1-40 IDAHO	1-31 - 1-11 - -	1-0 1-0 - - -	- - 1-0 - -	UT	OSU	ML			(U (U	TAMU	CL		B12 B12	BOWL
ennard, Alfonzo mith, P.J. lagg, Eric Vest, Anthony henarse, Rickey iomes, DeJon UMBLES RECOVERED Aoore, Terrence	3-31 3-46 2-11 1-23 1-47 1-40 NO-YDS 1	- 1-29 - - - - - - WKU DNP	1	1-0 1-17 - 1-23 1-47 1-40 IDAHO 1	1-31 - 1-11 - - - - WASH -	1-0 1-0 - - - - - SDSU -	- 1-0 - - - - - KSU -											
ennard, Alfonzo mith, P.J. lagg, Eric Vest, Anthony henarse, Rickey iomes, DeJon UMBLES RECOVERED	3-31 3-46 2-11 1-23 1-47 1-40 NO-YDS	- 1-29 - - - - WKU	1	1-0 1-17 - 1-23 1-47 1-40 IDAHO	1-31 - 1-11 - - - WASH	1-0 1-0 - - - - SDSU	- 1-0 - - - -											
ennard, Alfonzo mith, P.J. agg, Eric Vest, Anthony henarse, Rickey iomes, DeJon UMBLES RECOVERED loore, Terrence lagg, Eric ORCED FUMBLES	3-31 3-46 2-11 1-23 1-47 1-40 NO-YDS 1 1 1	- 1-29 - - - - DNP 1 - WKU	1	1-0 1-17 - 1-23 1-47 1-40 IDAHO 1 - IDAHO	1-31 - 1-11 - - - - - - - - - - - - - -	1-0 1-0 - - - - - - - - - SDSU	- - 1-0 - - - - - - - - - - -				J IS	U I				J		
ennard, Alfonzo mith, P.J. agg, Eric /est, Anthony enarse, Rickey omes, DeJon UMBLES RECOVERED loore, Terrence agg, Eric ORCED FUMBLES omes, DeJon	3-31 3-46 2-11 1-23 1-47 1-40 NO-YDS 1 1 1 NO 2	- 1-29 - - - - DNP 1 - - WKU DNP 1		1-0 1-17 - 1-23 1-47 1-40 IDAHO 1 - IDAHO -	1-31 - 1-11 - - - - - - - - - - - - - -	1-0 1-0 - - - - - - - - - - - - - - - -	- - 1-0 - - - - - - - - - - - - -	UT	OSU	Ml	J IS	U I	(U	TAMU	CL	J	B12	BOWL
ennard, Alfonzo mith, P.J. agg, Eric Vest, Anthony henarse, Rickey iomes, DeJon UMBLES RECOVERED toore, Terrence agg, Eric ORCED FUMBLES iomes, DeJon Villiams, Josh	3-31 3-46 2-11 1-23 1-47 1-40 NO-YDS 1 1 1 1 NO 2 1	- 1-29 - - - - - DNP 1 - - - - - - - - - - - - - - - - - -		1-0 1-17 - 1-23 1-47 1-40 IDAHO 1 - IDAHO - 1 1	1-31 - 1-11 - - - - - - - - - - - - -	1-0 1-0 - - - - - - - - - - - - - - - -	- - 1-0 - - - - - - - - - - - - - - - -	UT	OSU	Ml	J IS	U I	(U	TAMU	CL	J	B12	BOWL
ennard, Alfonzo mith, P.J. agg, Eric Jest, Anthony henarse, Rickey iomes, DeJon UMBLES RECOVERED doore, Terrence agg, Eric ORCED FUMBLES iomes, DeJon Villiams, Josh llen, Pierre	3-31 3-46 2-11 1-23 1-47 1-40 NO-YDS 1 1 1 NO 2 1 1 1	- 1-29 - - - - - - - - - - - - 1 - - - - - -		1-0 1-17 - 1-23 1-47 1-40 IDAHO 1 - IDAHO -	1-31 - 1-11 - - - - - - - - - - - - -	1-0 1-0 - - - - - - - - - - - - -	- - 1-0 - - - - - - - - - - - - -	UT	OSU	Ml	J IS	U I	(U	TAMU	CL	J	B12	BOWL
ennard, Alfonzo mith, P.J. agg, Eric fest, Anthony nenarse, Rickey omes, DeJon JMBLES RECOVERED loore, Terrence agg, Eric ORCED FUMBLES omes, DeJon /illiams, Josh	3-31 3-46 2-11 1-23 1-47 1-40 NO-YDS 1 1 1 1 NO 2 1	- 1-29 - - - - - DNP 1 - - - - - - - - - - - - - - - - - -		1-0 1-17 - 1-23 1-47 1-40 IDAHO 1 - IDAHO - 1 1	1-31 - 1-11 - - - - - - - - - - - - -	1-0 1-0 - - - - - - - - - - - - - - - -	- - 1-0 - - - - - - - - - - - - - - - -	UT	OSU	Ml	J IS	U I	(U	TAMU	CL	J	B12	BOWL
ennard, Alfonzo nith, PJ. agg, Eric fest, Anthony enarse, Rickey ormes, DeJon JMBLES RECOVERED loore, Terrence agg, Eric DRCED FUMBLES ormes, DeJon rilliams, Josh llen, Pierre	3-31 3-46 2-11 1-23 1-47 1-40 NO-YDS 1 1 1 NO 2 1 1 1	- 1-29 - - - - - - - - - - - - 1 - - - - - -		1-0 1-17 - 1-23 1-47 1-40 IDAHO 1 - IDAHO - 1 1	1-31 - 1-11 - - - - - - - - - - - - -	1-0 1-0 - - - - - - - - - - - - -	- - 1-0 - - - - - - - - - - - - - - - -	UT	OSU	Ml	J IS	U I	(U	TAMU	CL	J	B12	BOWL

Nebraska Team Game By Game

		RI	USHING-			R	ECEIVIN	G		PASSING-				KI	CK RET			PI	UNT RET	Г		ALL
DATE	OPPONENT	NO.	YDS	TD	LG	NO.	YDS	TD	LG	ATT-CMP-INT	YDS	TD	LG	ŇO	YDS	TD	LG	ŇO	YDS	TD	LG	PURP
Sept. 4, 2010	Western Kentucky	33	289	6	46	17	247	1	33	17-25-0	247	1	33	3	83	0	42	3	58	0	31	536
Sept. 11, 2010	Idaho	41	360	3	67	13	111	0	31	13-18-1	111	0	31	1	27	0	27	0	0	0	0	471
Sept. 18, 2010	at Washington	54	383	6	80	7	150	1	55	7-11-0	150	1	55	4	112	0	39	6	58	0	15	533
Sept. 25, 2010	South Dakota State	48	205	1	33	6	140	1	64	6-16-2	140	1	64	1	15	0	15	3	3	0	3	345
Oct. 7, 2010	at Kansas State	42	451	5	80	6	136	1	79	6-10-0	136	1	79	3	48	0	20	0	0	0	0	587
	Totals	218	1688	21	80	49	784	4	79	49-80-3	784	4	79	12	285	0	42	12	119	0	31	2472
	Opponent	198	735	3	46	68	640	4	45	68-136-11	640	4	45	21	502	0	52	10	108	0	19	1375

		1		(LES	1	-SACKS-	1.51	JMBLE-I			PASS	BLKD	-KICKS	VDTC-I				
DATE	OPPONENT	SOLO		TOTAL	TFL-YDS	NO-YDS	FF	FR-YDS	INT-YDS	QBH	BRK	KICK	ATT-MAD	RUN	RCV	SAF	PTS	
Sept. 4, 2010	Western Kentucky	34	42	76	2-10	1.0-8	1	1-0	1-29	3	2	0	7-7	0	0	0	49	
Sept. 11, 2010	Idaho	34	46	80	9-82	7.0-80	2	1-0	5-127	3	7	0	5-5	0	0	0	38	
Sept. 18, 2010	at Washington	38	14	52	3-12	1.0-8	1	0-0	2-42	8	4	0	8-8	0	0	0	56	
Sept. 25, 2010	South Dakota State	29	54	83	4-3	0.0-0	0	0-0	2-0	2	5	0	2-2	0	0	0	17	
Oct. 7, 2010	at Kansas State	42	44	86	6-12	2.0-9	1	0-0	1-0	0	2	0	6-6	0	0	0	48	
	Totals	177	200	377	24-119	11.0-105	5	2-0	11-198	16	20	0	28-28	0	0	0	208	
	Opponent	176	158	334	24-93	7.0-45	11	7-11	3-29	2	6	0	7-7	0	0	0	64	

*total team TFL

				PUN	TING						FIELD G	DALS		K	ICKOFFS	;		
DATE	OPPONENT	ŇO	YDS	AVG	LONG	BLKD	TB	FC	50+	120	ATT-MADE	LG	BLKD	NO	YDS	AVG	TB	OB
Sept. 4, 2010	Western Kentucky	3	128	42.7	52	0	0	1	1	1	0-0	0	0	8	553	69.1	2	0
Sept. 11, 2010	Idaho	2	52	26.0	30	0	0	0	0	2	1-1	24	0	7	488	69.7	3	0
Sept. 18, 2010	at Washington	5	236	47.2	62	0	1	1	2	2	0-0	0	0	9	618	68.7	5	1
Sept. 25, 2010	South Dakota State	6	284	47.3	55	0	0	0	2	2	1-1	30	0	4	276	69.0	2	0
Oct. 7, 2010	at Kansas State	2	99	49.5	51	0	0	1	1	0	2-2	40	0	9	631	70.1	3	0
	Totals	18	799	44.4	62	0	1	3	6	7	4-4	40	0	37	2566	69.4	15	1
	Opponent	34	1419	41.7	59	0	3	7	8	9	6-5	48	0	15	942	62.8	2	0

Opponent Team Game By Game

		RI	JSHING-			R	ECEIVIN	G		PASSING				KI	CK RET-	-		P	UNT RE	Г		ALL
DATE	OPPONENT	NO.	YDS	TD	LG	NO.	YDS	TD	LG	ATT-CMP-INT	YDS	TD	LG	ŇO	YDS	TD	LG	ŇO	YDS	TD	LG	PURP
Sept. 4, 2010	Western Kentucky	40	179	1	46	12	120	0	24	12-22-1	120	0	24	6	132	0	29	2	10	0	8	299
Sept. 11, 2010	Idaho	38	60	0	20	21	219	2	29	21-39-5	219	2	29	4	75	0	23	0	0	0	0	279
Sept. 18, 2010	at Washington	39	175	2	33	4	71	1	45	4-20-2	71	1	45	3	65	0	24	2	25	0	13	246
Sept. 25, 2010	South Dakota State	37	141	0	26	12	95	0	33	12-28-2	95	0	33	2	44	0	23	5	60	0	19	236
Oct. 7, 2010	at Kansas State	44	180	0	36	19	135	1	17	19-27-1	135	1	17	6	186	0	52	1	13	0	13	315
	Opponent totals	198	735	3	46	68	640	4	45	68-136-11	640	4	45	21	502	0	52	10	108	0	19	1375
	Nebraska	218	1688	21	80	49	784	4	79	49-80-3	784	4	79	12	285	0	42	12	119	0	31	2472

			TAC	(LES		-SACKS-	-FU	JMBLE-			PASS	BLKD	-KICKS	-XPTS-			
DATE	OPPONENT	SOLO		TOTAL	TFL-YDS	NO-YDS	FF	FR-YDS	INT-YDS	QBH	BRK	KICK	ATT-MAD	RUN	RCV	SAF	PTS
Sept. 4, 2010	Western Kentucky	39	18	57	3-9	1.0-2	2	2-0	0-0	0	1	0	1-1	0	0	0	10
Sept 11, 2010	Idaho	34	32	66	6-22	2.0-15	3	3-0	1-8	1	1	0	2-2	0	0	0	17
Sept. 18, 2010	at Washington	47	26	73	6-22	3.0-19	2	1-11	0-0	0	1	0	3-3	0	0	0	21
Sept. 25, 2010	South Dakota State	29	48	77	6-22	0.0-0	2	1-0	2-21	1	1	0	0-0	0	0	0	3
Oct. 7, 2010	at Kansas State	27	34	61	3-18	1.0-9	2	0-0	0-0	0	2	0	1-1	0	0	0	13
	Opponent totals	176	158	334	24-93	7.0-45	11	7-11	3-29	2	6	0	7-7	0	0	0	64
	Nebraska	177	200	377	24-119	11.0-105	5	2-0	11-198	16	20	0	28-28	0	0	0	208
*total toam TEI																	

*total team TFL

				PUN	TING						FIELD GO	ALS			KICKOFFS	j		
DATE	OPPONENT	ŇO	YDS	AVG	LONG	BLKD	ТB	FC	50+	120	ATT-MADE	LG	BLKD	NO	YDS	AVG	TB	OB
Sept. 4, 2010	Western Kentucky	8	297	37.1	50	0	1	0	2	1	1-1	25	0	3	195	65.0	0	0
Sept. 11, 2010	Idaho	4	185	46.2	51	0	0	1	2	1	2-1	34	0	2	140	70.0	1	0
Sept. 18, 2010	at Washington	9	438	48.7	59	0	0	3	3	2	0-0	0	0	4	253	63.2	0	0
Sept. 25, 2010	South Dakota State	8	317	39.6	51	0	2	0	1	2	1-1	35	0	2	85	42.5	0	0
Oct. 7, 2010	at Kansas State	5	182	36.4	47	0	0	3	0	3	2-2	48	0	4	269	67.2	1	0
	Opponent totals	34	1419	41.7	59	0	3	7	8	9	6-5	48	0	15	942	62.8	2	0
	Nebraska	18	799	44.4	62	0	1	3	6	7	4-4	40	0	37	2566	69.4	15	1



OPPONENT	SCORE	1ST DNS (RUN/PASS/PEN.)	RUSHING	PASSING	PASS YDS	TOTAL OFFENSE	RET YDS	T/O
Western Kentucky	49-10	23/14 (12/5, 11/6, 0/3)	33-289/40-179	17-25-0/12-22-1	247/120	58-536/62-299	170/142	2/2
Idaho	38-17	18/24 (13/9, 5/11, 0/4)	41-360/38-60	13-18-1/21-39-5	111/219	59-471/77-279	154/83	4/6
Washington	56-21	21/13 (15/10, 6/2, 0/1)	54-383/39-175	7-11-0/4-20-2	150/71	65-533/59-246	212/101	1/2
South Dakota State	17-3	15/10 (9/6, 4/4, 2/0)	48-205/37-141	6-16-2/12-28-2	140/95	64-345/65-236	18/125	3/2
Kansas State	48-13	21/20 (16/8, 4/10, 1/2)	42-451/44-180	6-10-0/19-27-1	136/135	52-587/71-315	48/199	0/1
Totals	208-64	98/81 (65/38, 30/33, 3/10)	218-1688/198-735	49-80-3/68-136-11	784/640	298-2472/334-1375	602/650	10/13
-								

OPPONENT	3RD DOWN	4TH DOWN	TIME POSS	MARGIN	YDS/RUSH	YDS/PASS	YDS/PLAY	PUNTING	PENALTIES
Western Kentucky	5-9/4-15	0-0/0-0	26:40/33:20	-6:40	8.8/4.5	9.9/5.5	9.2/4.8	3-42.7/8-37.1	6-75/7-51
Idaho	4-10/4-13	0-1/0-0	27:56/32:04	-4:08	8.8/1.6	6.2/5.6	8.0/3.6	2-26.0/4-46.2	10-123/3-15
Washington	7-12/4-14	0-0/0-0	34:48/25:12	9:36	7.1/4.5	13.6/3.5	8.2/4.2	5-47.2/9-48.7	7-49/2-15
South Dakota State	4-13/5-17	0-0/0-3	30:11/29:49	0:22	4.3/3.8	8.8/3.4	5.4/3.6	6-47.3/8-39.6	6-47/7-73
Kansas State	4-9/8-18	0-0/1-2	25:29/34:31	-9:02	10.7/4.1	13.6/5.0	11.3/4.4	2-49.5/5-36.4	6-48/4-30
Totals	24-53/25-77	0-1/1-5	145:04/154:56	-9:52	7.7/3.7	9.8/4.7	8.3/4.1	18-44.4/34-41.7	342/184
Note: Game totals are display	yed in the format TEAM/OPI	PONENT for each category							

Nebraska Red Zone Chart

Net	oraska Ro	ed Zo	ne C	hart											
NEBRASI	A INSIDE OPPONEM	NTS RED-ZON	E												
			TIMES	TIMES		TOTAL	RUSH	PASS	FGS		FAILED TO S	SCOR	E INSIDE	RZ	
DATE	OPPONENT	SCORE	IN RZ	SCORED	PTS	TDS	TDS	TDS	MADE	FGA	DOWNS	INT	FUMB	HALF	GAME
Sept. 4	Western Kentucky	W, 49-10	6	5	35	5	5	0	0	0	0	0	0	1	0
Sept. 11	Idaho	W, 38-17	5	2	10	1	1	0	1	0	1	0	2	0	0
Sept. 18	at Washington	W, 56-21	4	4	28	4	4	0	0	0	0	0	0	0	0
Sept. 25	South Dakota State	W 17-3	3	2	10	1	1	0	1	0	0	0	0	1	0
Oct. 7	at Kansas State	W 48-13	1	1	7	1	1	0	0	0	0	0	0	0	0
	Totals		19	14	90	12	12	0	2	0	1	0	2	2	0
14 of	19 (73.7%)														

			TIMES	TIMES		TOTAL	RUSH	PASS	FGS		FAILED TO	sco	RE INSID	E RZ	
ATE	OPPONENT	SCORE	IN RZ	SCORED	PTS	TDS	TDS	TDS	MADE	FGA	DOWNS	IN'	T FUMB	HALF	GAME
Sept. 4	Western Kentucky	W, 49-10	2	2	10	1	1	0	1	0	0	0	0	0	0
Sept. 11	Idaho	W, 38-17	4	3	17	2	0	2	1	1	0	0	0	0	0
Sept. 18	at Washington	W 56-21	2	2	14	2	2	0	0	0	0	0	0	0	0
Sept.25	South Dakota State	W 17-3	2	1	3	0	0	0	1	0	1	0	0	0	0
Oct. 7	at Kansas State	W 48-13	1	1	7	1	0	1	0	0	0	0	0	0	0
	Totals		11	9	51	6	3	3	3	1	1	0	0	0	0
9 of 1	.1 (81.8%)														

Miscellaneous Numbers

LONG SEASON P	LAYS (20	OR MO	ORE YA	RDS)						
	HUSKER	R LONG F	PLAYS		OPPON	OPPONENT LONG PLAYS				
	RUSH	PASS	RET.	TOTAL	RUSH	PASS	RET.	TOTAL		
Western Kentucky	4	4	5	13	1	1	5	7		
Idaho	7	1	4	12	1	1	2	2		
Washington	3	3	4	10	2	1	2	5		
South Dakota State	1	2	0	3	1	1	2	4		
Kansas State	6	2	2	10	2	0	5	7		
DRIVE SUPERLAT	TIVES									
		Nebrask	a			Орроі	nent			

	Nebraska	Opponent
Most Yards (Result)	96 vs. South Dakota State (TD)	80 WKU (TD); at Wash (TD)
Most Plays (Result)	14 vs. Idaho (FG)	12 South Dakota State (FG)
Most Time (Result)	5:58 at Washington (TD)	5:16 South Dakota St. (Downs)

NEBRASKA LONG PLAYS (48; 21 RUNS; 12 PASSES; 15 RETURNS)

YARDS	OPPONENT	PLAY	RESULT
80	Washington	Run (Martinez)	Touchdown
80	Kansas State	Run (Martinez)	Touchdown
79	Kansas State	Pass (Martinez to Reed)	Touchdown
68	Kansas State	Run (Helu)	Touchdown
67	Idaho	Run (Martinez)	Touchdown
65	Washington	Run (Helu)	Touchdown
64	South Dakota State	Pass (Martinez to McNeill)	Touchdown
58	Idaho	Run (Helu)	Touchdown
55	Washington	Pass (Martinez to Kinnie)	1st-Goal
54	Kansas Štate	Run (Martinez)	1st-10
47	Idaho	IR (Thenarse)	Touchdown
46	Western Kentucky	Run (Martinez)	Touchdown
43	Western Kentucký	Run (Martinez)	1st-10
42	Western Kentucký	KOR (Marlowe)	1st-10
41	Kansas State	Run (Martinez)	Touchdown
40	Idaho	IR (Gomes)	Touchdown
39	Washington	KOR (Kinnie)	1st-10
37	Western Kentucky	KOR (Marlowe)	1st-10
36	Washington	KOR (Kinnie)	1st-10
35	Kansas State	Run (Martinez)	Touchdown
33	South Dakota State	Run (Martinez)	1st-10
33	South Dakota State	Pass (Martinez to Reed)	Touchdown
33	Western Kentucky	Pass (Green to Paul)	Touchdown
32	Idaho	Run (Martinez)	1st-Goal
31	Washington	IR (Dennard)	Touchdown
31	Western Kentucky	PR (Paul)	1st-10
31	Idaho Wastarn Kantualu	Pass (Martinez to Burkhead)	1st-10
29	Western Kentucky	IR (Smith) Pass (Martinez to Burkhead)	Fumble
28 28	Western Kentucký Idaho	Run (Burkhead)	1st-10 1st-10
27	Western Kentucky	Pass (Martinez to Paul)	1st-10
27	Idaho	KOR (Marlowe)	1st-10
25	Idaho	Run (Martinez)	1st-10
24	Kansas State	Pass (Martinez to McNeill)	1st-10
24	Western Kentucky	Run (Burkhead)	1st-10
24	Western Kentucky	Pass (Lee-Henry)	1st-10
24	Washington	Run (Burkhead)	1st-10
24	Washington	Pass (Martinez to McNeill)	Touchdown
23	Idaho	IR (West)	1st-10
22	Kansas State	Run (Green)	1st-10
21	Idaho	Run (Burkhead)	1st-10
21	Western Kentucky	PR (Paul)	1st-10
21	Washington	Pass (Martinez to Paul)	1st-10
20	Kansas State	KOR (Paul)	1st-10
20	Western Kentucky	Run (Burkhead)	Touchdown
20	Idaho	Run (Martinez)	Touchdown
20	Washington	KOR (Paul)	1st-10

OPPONI	ENT LONG PLAYS (2	5; 7 RUNS; 4 PASSES; 14 RETURNS)	
YARDS	OPPONENT	PLAY	RESULT
52	Kansas State	KOR (Powell)	1st-10
46	Western Kentucky	Run (Rainey)	Fumble*
45	Washington	Pass (Locker to Kearse)	Touchdown
36	Kansas State	Run (Coffman)	1st-10
36	Kansas State	KOR (Powell)	1st-10
35	Kansas State	KOR (Powell)	1st-10
33	Washington	Rush (Locker)	1st-10
33	South Dakota State	Pass (O'Brien to Kool)	1st-10
30	Kansas State	KOR (Powell)	1st-10
29	Western Kentucky	KOR (McNeal)	1st-10
29	Idaho	Pass (Enderle to Hardy)	1st-10
27	Western Kentucky	KOR (McNeal)	1st-10
25	South Dakota State	Run (Minett)	1st-10
24	Western Kentucky	Pass (Jakes to Rainey)	1st-10
24	Washington	KOR (Parker)	1st-10
23	South Dakota State	KOR (Cole)	1st-10
23	Idaho	KOR (Bailey)	1st-10
23	Washington	Rush (Callier)	1st-10
23	Washington	KOR (Smith)	1st-10
23	Kansas State	KOR (Powell)	1st-10
22	Kansas State	Run (Klein)	1st-10
22	Western Kentucky	KOR (McNeal)	1st-10
22	Western Kentucky	KOR (McNeal)	1st-10
21	South Dakota State	KOR (Clare)	1st-10
21	Western Kentucky	KOR (McNeal)	1st-10
21	Idaho	KOR (Posey)	1st-10
20	Idaho	Run (Jackson)	1st-10

GAME-OPENING DRIVES

	[Nebraska	-]	[(Opponent]
Opponent	Pts.	1st Dwn	Yds	Pts.	1st Dwn	Yds
Western Kentucky	7	1	55	0	0	3
Idaho	3	4	60	0	0	8
Washington	7	2	48	0	1	11
South Dakota State	0	0	4	0	2	29
Kansas State	7	5	76	0	3	56

SECOND HALF-OPENING DRIVES

	[Nebraska	-]	[(Opponent]
Opponent	Pts.	1st Dwn	Yds	Pts.	1st Dwn	Yds
Western Kentucky	7	2	68	3	4	67
Idaho	0	0	-4	0	0	3
Washington	7	1	80	7	2	78
South Dakota State	0	0	6	0	0	7
Kansas State	7	1	80	0	1	16

SCORING DRIVES

NEBRASKA SCORING DRIVES

Kansas State

	Scoring	[Time	e]	[Play	/s]		
Game	Drives	Total	Avg.	Total	Avg.	5 or less	1 or 0
Western Kentucky	7	14:18	2:02	32	4.6	4	0
Idaho	6	12:04	2:00	29	4.8	4	3
Washington	8	16:12	2:01	37	4.6	6	3
South Dakota State	3	10:23	3:27	21	7.0	1	0
Kansas State	8	19:47	2:28	58	7.3	3	1
Texas							
Oklahoma State							
Missouri							
Iowa State							
Kansas							
Colorado							
Big 12							
Bowl							
Totals	32	52:57	2:24	177	5.53	18	7
Opponents	12	38:51	4:23	92	7.67	3	0

OPPONENT SCORING DRIVES

	[Drive]										
Opponent	Plays	Yds	Time	Score	Qtr./Time	Play					
Western Kentucky	11	67	4:39	3-28	3rd/8:20	Tinius 25-yd. FG					
Western Kentucky	9	80	4:20	10-35	4th/12:46	Rainey 5-yd. run					
Idaho	12	60	3:55	3-31	2nd/0:00	Farquhar 34-yd. FG					
Idaho	3	12	1:08	10-31	3rd/5:23	LaGrone 2-yd. pass from Enderle					
Idaho	10	98	2:31	17-38	4th/2:31	Johnson 19-yd. pass from Reader					
Washington	11	80	5:34	7-14	1st/5:11	Locker 7-yd. run					
Washington	2	6	0:42	14-21	2nd/5:06	Polk 2-yd. run					
Washington	2	78	0:33	21-35	3rd/13:59	Kearse 45-yard from Locker					
South Dakota State	12	73	4:43	3-14	3rd/5:11	Harris 35-yd FG					
Kansas State	7	23	3:38	3-7	2nd/8:47	Cherry 46-yd FG					
Kansas State	7	27	3:45	6-31	3rd/1:48	Cherry 48-yd FG					
Kansas State	6	48	2:23	13-45	4th/9:57	Harper 2-yd. pass from Coffman					

[Drive]						
Opponent	Plays	Yds	Time	Score	Qtr./Time	Play
Western Kentucky	3	55	1:17	7-0	1st/11:23	Martinez 46-
Western Kentucky	3	52	1:12	14-0	1st/6:11	Burkhead 20
Western Kentucky	7	34	3:47	21-0	2nd/5:49	Helu 3-yd. ru
Western Kentucky	4	68	1:59	28-0	3rd/12:54	Martinez 19-
Western Kentucky	6	80	2:18	35-3	3rd/2:01	Martinez 15-
Western Kentucky	7	86	2:56	42-10	4th/9:45	Paul 33-yd. p
Western Kentucky	2	13	0:49	49-10	4th/5:42	Jones 5-yd. r
Idaho	14	60	5:30	3-0	1st/7:40	Henery 24-ye
Idaho	5	87	2:39	10-0	2nd/12:15	Martinez 67-
Idaho	1	58	0:09	17-0	2nd/8:22	Helu Jr. 58-y
Idaho	0	0	0:00	24-0	2nd/6:07	Gomes 40-yo
Idaho	0	0	0:00	31-0	2nd/4:00	Thenarse 47
Idaho	9	73	3:55	38-10	3rd/1:22	Martinez 20-
Washington	2	48	0:36	7-0	1st/12:49	McNeill 33-y
Washington	3	63	1:00	14-0	1st/10:45	Martinez 1-y
Washington	8	56	3:40	21-7	2nd/8:43	Helu 8-yd. ru
Washington	8	48	3:38	28-14	2nd/1:19	Martinez 1-y
Washington	1	80	0:14	35-14	3rd/14:39	Martinez 80
Washington	4	76	1:43	42-21	3rd/12:06	Helu 65-yard
Washington	0	0	0:00	49-21	3rd/8:21	Dennard 30-
Washington	11	80	5:57	56-21	4th/7:12	Burkhead 19
South Dakota State	6	96	3:01	7-0	2nd/14:31	Burkhead 3-
South Dakota State	4	54	2:13	14-0	2nd/10:46	Reed 33-yd.
South Dakota State	11	52	5:09	17-3	4th/14:57	Henery 30-y
Kansas State	8	76	3:28	7-0	1st/6:22	Martinez 14
Kansas State	8	87	4:53	14-3	2nd/3:54	Martinez 35-
Kansas State	5	62	1:41	17-3	2nd/0:26	Henery 39-y
Kansas State	3	80	0:58	24-3	3rd/14:02	Martinez 80
Kansas State	1	68	0:10	31-3	3rd/11:22	Helu Jr. 68-y
Kansas State	2	80	0:48	38-6	3rd/1:00	Reed 79-yd.
Kansas State	7	76	2:22	45-6	4th/12:20	Martinez 41

12 51 5:27 48-13

Martinez 46-yd. run Burkhead 20-yd. run Helu 3-yd. run Martinez 19-yd. run Martinez 15-yd. run
Helu 3-yd. run Martinez 19-yd. run Martinez 15-yd. run
Martinez 19-yd. run Martinez 15-yd. run
Martinez 15-yd. run
Devil 22 with several factors Constant
Paul 33-yd. pass from Green
Jones 5-yd. run
Henery 24-yd. FG
Martinez 67-yd. run
Helu Jr. 58-yd. run
Gomes 40-yd. interception return
Thenarse 47-yd. interception return
Martinez 20-yd. run
McNeill 33-yd. pass from Martinez
Martinez 1-yd. run
Helu 8-yd. run
Martinez 1-yd. run
Martinez 80-yd. run
Helu 65-yard run
Dennard 30-yd. interception return
Burkhead 19-yd. run
Burkhead 3-yd. run
Reed 33-yd. pass from Martinez
Henery 30-yd. FG
Martinez 14-yd. run
Martinez 35-yd. run
Henery 39-yd. FG
Martinez 80-yd. run
Helu Jr. 68-yd. run
Reed 79-yd. pass from Martinez
Martinez 41-yd. run
Henery 40-yd. FG

Game	TOs Gained	TDs	FG-FGA	Pts.	(NU Fumbles/Lost, INT)
Western Kentucky	2 (1/1 F/L, 1 Int)	1	0-0	7	2 (2/2 F/L, 0 Int)
Idaho	6 (3/1 F/L, 5 Int)	3	0-0	21	4 (8/3 F/L, 1 Int)
Washington	2 (1/0 F/L, 2 Int)	2	0-0	14	1 (2/1 F/L. 0 Int)
South Dakota State	2 (0/0 F/L, 2 Int)	0	0-0	0	3 (4/1 F/L, 2 Int)
Kansas State	1 (3/0 F/L, 1 Int)	0	0-0	0	0 (2/0 F/L, 0 Int)
Totals Opponents	13 (8/2 F/L, 11 Int) 10 (18/7 F/L, 3 Int)	6 3	0-0 0-1	42 21	10 (18/7 F/L, 3 Int) 13 (8/2 F/L, 11 Int)
STARTING FIELD	POSITION*				
	NU Avg. Start (yards/drives/in 20/past 50)		p. Avg. Sta Is/drives/in 2		NU lead
Western Kentucky	35.6 (436/13/2/2)		1 (287/13		+13.5
Idaho	41.3 (495/12/1/4)		5 (371/14		+14.8
Washington	30.4 (423/14/2/2)		3 (408/15		+ 3.1
South Dakota State	27.6 (386/14/4/1)	33.	5 (436/13	/2/3)	-5.9
Kansas State	18.6 (186/10/5/0)	30.	9 (340/11	/1/1)	-12.3
Texas					
Oklahoma State					
Missouri					
lowa State					
Kansas					
Texas A&M					
<u> </u>					

Big 12			
Bowl			
Totals	30.57 (1926/63/14/9)	27.91 (1842/66/15/7)	2.66

*does not include drives with time of 0:00 (ie, defensive and special teams touchdowns, end of half turnovers, overtime, etc.)

PENALTY NUMBERS

Colorado

NUL Dava Vala		
NU PenYds.	Opp. PenYds	
6-75	7-51	
10-123	3-15	
7-49	2-15	
6-47	7-73	
6-48	4-30	
35-342 (9.8)	23-184 (8.0)	
7.0-68.4	4.6-36.8	
	6-75 10-123 7-49 6-47 6-48 35-342 (9.8)	6-75 7-51 10-123 3-15 7-49 2-15 6-47 7-73 6-48 4-30

Individual Career/Season Superlatives

2010

2010

150 vs. Washington

47 vs. Western Kentucky

10 vs. Western Kentucky

24 vs. Western Kentucky

64 vs. South Dakota State

92 vs. Western Kentucky

79 at Kansas State

104 vs. Washington

21 vs. Western Kentuckv

13 vs. Western Kentucky

2 vs. Western Kentucky

8 vs. Western Kentucky

2 vs. Western Kentucky

Career

5 vs. Washington; at Kansas State

241 at Kansas State

110 at Washington; at Kansas State

28 at Kansas State

18 vs. Idaho

2010

105 vs. Washington

7 at Kansas State

66 vs. Western Kentucky

45 vs. Western Kentucky

SEASON AND CAREER, MOST PASSING YARDS

Player Taylor Martinez Cody Green Zac Lee * - indicates touchdown pass

SEASON AND CAREER, MOST RECEIVING YARDS

Player Rex Burkhead Khiry Cooper Ben Cotton Quincy Enunwa Curenski Gilleylen Roy Helu Jr. . Will Henry Ryan Hill Brandon Kinnie Tyler Legate Mike McNeill Marcus Mendoza Niles Paul Kyler Reed Dontrayevous Robinson Dreu Young

*Indicates touchdown scored

SEASON AND CAREER, MOST RUSHING YARDS

Player Rex Burkhead Cody Green Roy Helu Jr. Austin Jones Zac Lee Tim Marlowe Taylor Martinez Marcus Mendoza Collins Okafor Niles Paul Dontravevous Robinson Lester Ward Latravis Washington

*Indicates touchdown scored

SEASON AND CAREER DEFENSE HIGHS Tackles (2010)

7 vs. Idaho

3 vs. Idaho

None

None

None

None

1 vs. Idaho

2 at Kansas State

6 at Washington

3 at Kansas State

7 at Kansas State

4 at Washington

3 vs. Idaho

5 vs. Idaho

3 vs. Idaho

12 at Kansas State

3 at Kansas State

Player Pierre Allen Prince Amukamara Justin Blatchford Austin Cassidy Will Compton Jared Crick Lavonte David Jase Dean Alfonzo Dennard Jim Ebke Ciante Evans Sean Fisher Andrew Green Thomas Grove Delon Gomes Eric Hagg Justin Jackson Faron Klingelhoefer Eric Martin Jay Martin . Mathew May Cameron Meredith Terrence Moore Courtney Osborne Thaddeus Randle P.J. Smith Baker Steinkuhler Graham Stoddard **Rickey Thenarse** Lance Thorell Anthony West Alonzo Whaley Josh Williams

10 vs. San Jose St., 2008 5 vs. WKU: vs. Idaho 9 at Missouri, 2009 same same 7 at Virginia Tech, 2009 6 vs. WKU; vs. Idaho 13 at Baylor, 2009 19 vs. South Dakota State same 1 vs. WKU: at Wash., vs. SDSU 3 vs. Florida Atlantic, 2009 6 vs. Western Kentucky 6 vs. OU, 2009; W. Kentucky, 2 1 vs. Idaho; vs. SDSU same 1 vs. WKU: vs. Idaho: at KSU same 9 vs. Iowa State, 2009 same same same 3 vs. WKU; vs. SDSU; at KSU 10 vs. New Mexico St., 2008 1 vs. Florida Atlantic, 2009 1 vs. ASU, vs. ULL, 2009 same 2 vs. South Dakota State same 4 at Missouri, 2009 same same 2 at Washington; at Kansas St. same same same 5 vs. Idaho; vs. SDSU; at KSU 4x. last at Kansas State. 2010 3 vs. Western Kentucky 3 vs. Fla. Atlantic, 2009; vs. W 10 vs. South Dakota State same 1 vs. WKU: vs. Idaho: at KSU 8 vs. New Mexico St., 2008 3 vs. Idaho; at Kansas State 6 vs. Kansas, 2008 5 vs. Western Kentucky same same

	TFL (2010
	1 vs. Idaho;
	None
	None
	None
	None
	4 vs. Idaho
	2 at Kansas
	None
010	None
	1 at Kansas
	None
	2 at Kansas
	1 vs. Idaho
	1 at Washir
	None
	None
	2 vs. Idaho
KU, 2010	None
	None

Career

Same

Career

same

same

same

same

same

same

Career

same

same

same

same

same

128 at Baylor, 2009

33 at Colorado, 2009

61 vs. Kansas, 2008

340 vs. Arkansas State, 2009

26 vs. Louisiana-Lafavette. 2009

92 vs. Florida Atlantic, 2009

13 vs. Kansas State, 2009 70 vs. Colorado, 2008

32 vs. Texas Tech, 2009 154 at Kansas, 2009

55 vs. W. Michigan, 2008

50 vs. Florida Atlantic, 2009

169 at Virginia Tech, 2009

58 at Kansas State, 2009

77 vs. Iowa State 2009

16 at Baylor, 2009

30 vs. Arkansas State, 2009

10 vs. Louisiana-Lafayette, 2009

65 vs. Arizona. 2009

22 at Baylor, 2009

/ 1
FL (2010)
vs. Idaho; at Kansas State
one
one
one
one
vs. Idaho
at Kansas State
one
at Kansas State
one
at Kansas State
vs. Idaho
at Washington
one
one

SEASON AND CAREER, LONGEST PASS Career

2010 79* at Kansas State (Reed) 2

33* vs. Western Kentucky (Paul)	
24 vs. Western Kentucky (Henry)	

SEASON AND CAREER,	LONGEST CATCH
JEAGON AND CANEEN,	LONGEST CATCH

CAICH
Career
same
17 vs. Louisiana-Lafayette, 2009 (Green)
24* at Colorado, 2009 (Lee)
same
51* vs. Florida Atlantic, 2009 (Lee)
27 four times (three by Ganz, one by Lee)
same
7 vs. Arkansas State, 2009 (Lee)
same
13 vs. Kansas State, 2009 (Lee)
same
9 vs. Texas Tech, 2009
74* vs. Arizona, 2009 (Lee)
same
19 at Baylor, 2009 (Green)

Same

45 at Baylor, 2009 (Paul)

74* vs. Arizona, 2009 (Paul)

SEASON AND CAREER, LONGEST RUN

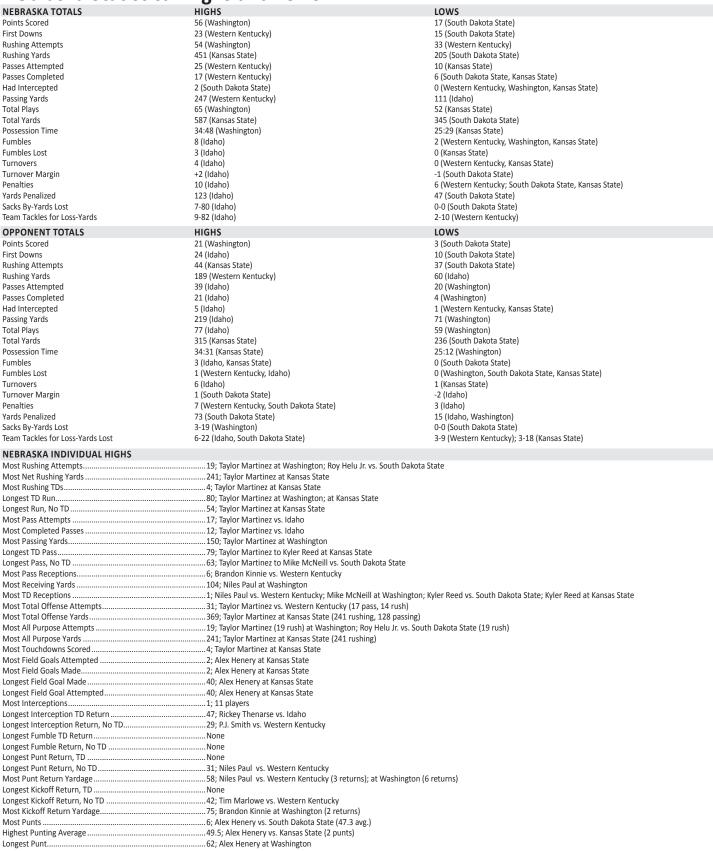
2010
28 vs. Idaho
22 at Kansas State
68* at Kansas State
9 vs. Washington
7 vs. Western Kentucky
13 vs. Western Kentucky
80** vs. W Kentucky; at Kansas St.
2 vs. Western Kentucky
8 vs. Western Kentucky
5 at Kansas State
2 vs. Western Kentucky

Career 34 vs. Arizona, 2009 49 vs. Florida Atlantic, 2009 same 9 vs. UL-Lafayette, 2009; at Wash., 2010 32 at Kansas. 2009 same same 35 vs. New Mexico State, 2008 same 30* vs. Arkansas State, 2009 23 at Baylor, 2009 8 vs. Arkansas State, 2009 7 vs. Florida Atlantic, 2009

55 vs. W. Michigan, 2008 (Ganz)

Career	Sacks (2010)	Career
3 two times	1.0 vs. Idaho	2.0 vs. Texas Tech, vs. Arizona, 2009
1 five times, last 2009	None	1.0 three times, last 2009
same	None	same
same	None	same
1 vs. Texas Tech, 2009	None	0.5 vs. Texas Tech, 2009
7 at Baylor, 2009 (T-School Record)	2.5 vs. Idaho	5.0 at Baylor, 2009 (School Record)
same	1.0 vs. Idaho; at Kansas State	same
same	None	same
1 four times, 2009	None	same
same	None	same
same	None	same
1 at VT, 2009 at BU, 2009	None	1.0 at Baylor, 2009
same	None	same
same	None	same
2 vs. Texas	None	same
1 six times	None	1.0 vs. ASU, 2009 vs. KSU, 2009
same	None	same
2 vs.UL-Lafayette, 2009; at KSU, 2010	0.5 at Kansas State	1.0 vs. Louisiana-Lafayette
2 vs. W. Michigan, 2008	1.0 vs. Idaho	2.0 vs. W. Michigan, 2008
same	None	same
same	None	same
same	None	same
same	1.5 vs. Idaho	same
same	None	same
2 vs. Colorado, 2008	None	1.0 two times, 2008
same	None	same
2 vs. Texas A&M, 2007	None	1.0 two times
same	None	same
same	None	same

Nebraska Statistical Highs and Lows



Nebraska Statistical Highs and Lows

NEBRASKA INDIVIDUAL HIGHS(CONTINUED)	
Most Total Tackles	19; Lavonte David vs. South Dakota State (6 solo, 13 asst.)
Most Solo Tackles	10; Lavonte David at Kansas State
Most Tackles for Loss	4; Jared Crick vs. Idaho (32 yards)
Most Yards Lost	32; Jared Crick vs. Idaho (4 TFL)
Most Quarterback Sacks	
Most Yards Lost	
Most Pass Breakups	2; Lavonte David, Prince Amukamara vs. Idaho; Eric Hagg at Washington; Lavonte David vs. South Dakota State; Prince Amukamara at Kansas State
Most Blocked Field Goals	None
Most Blocked Punts	None
Most Blocked PAT	None
OPPONENT INDIVIDUAL HIGHS	
Most Yards Rushing	155; Bobby Rainey (Western Kentucky)
Most Rushing Attempts	
Most Yards Passing	141; Nathan Enderle (Idaho)
Most Passing Attempts	31; Nathan Enderle (Idaho)
Most Pass Completions	16; Nathan Enderle (Idaho)
Most Pass Receptions	
Most Yards Receiving	75; Daniel Hardy (Idaho)
OPPONENT INDIVIDUAL LONGEST PLAYS	
Rush	46; Bobby Rainey (Western Kentucky)
Pass	45; Jake Locker to Jermaine Kearse (Washington)
Field Goal	48; Josh Cherry (Kansas State)
Punt Return	19; Cole Brodie (South Dakota State)
Kickoff Return	52; William Powell (Kansas State)
Fumble Return	None
Interception Return	14; Derek Domino (South Dakota State)
Punt	59; Hendrix Brakefield (Western Kentucky); Kiel Rasp (Washington)

Nebraska Starting Lineups

HOSKEN OTTEN	USKER OT ENSIVE STARTERS GAME DT GAME												
Opponent	WRX	WRZ	TE	LT	LG	С	RG	RT	QB	IB	FB	PK	
Western Kentucky	Kinnie	Paul	Cotton	Sirles	Williams	Caputo	R. Henry	D. Jones	Martinez	Helu Jr.	^Reed	Henery	
Idaho	Kinnie	Paul	Cotton	Sirles	Williams	Caputo	R. Henry	D. Jones	Martinez	Helu Jr.	^Reed	Henery	
Washington	Kinnie	Paul	McNeill#	Sirles	Williams	Caputo	R. Henry	D. Jones	Martinez	Burkhead	Legate	Henery	
South Dakota State	Kinnie	Paul	Cotton	Sirles	Williams	Caputo	R. Henry	D. Jones	Martinez	Helu Jr.	Legate	Henery	
Kansas State	Reed^	Paul	Cotton	Sirles	Williams	Caputo	R. Henry	D. Jones	Martinez	Helu Jr.	Legate	Henery	
^ - NU opened in two tight	- NU opened in two tight end formation # - NU opened in three wide receiver formation												

HUSKER DEFENSIVE STARTERS GAME-BY-GAME

Opponent	DE	DT	DT	DE	PESO	MIKE	WILL	LCB	FS	SS	RCB	Р
Western Kentucky	Allen	Crick	Steinkuhler	Meredith	Hagg*	David	Whaley	Amukamara	Gomes	Thenarse	Dennard	Henery
Idaho	Allen	Crick	Steinkuhler	Meredith	Hagg#	David	Smith#	Amukamara	Gomes	Thenarse	Dennard	Henery
Washington	Allen	Crick	Steinkuhler	Meredith	Hagg*	David	Martin	Amukamara	Gomes	Thenarse	Dennard	Henery
South Dakota State	Allen	Crick	Steinkuhler	Meredith	Hagg*	David	Martin	Amukamara	Gomes	Thenarse	Dennard	Henery
Kansas State	Allen	Crick	Steinkuhler	Meredith	Hagg*	David	Smith#	Amukamara	Gomes	Thenarse	Dennard	Henery

Overall Participation

PLAYER (GAMES):


Allen, Pierre (5/5); Amukamara, Prince (5/5); Ankrah, Jason (4/-); Bell, Antonio (4/-); Blatchford, Justin (3/-); Burkhead, Rex (5/1); Caputo, Mike (5/5); Cassidy, Austin (5/-); Choi, Seung Hoon (1/-); Cooper, Khiry (4/-); Cotton, Ben (5/4); Crick, Jared (5/5); David, Lavonte (5/5); Dean, Jase (4/-); Dennard, Alfonzo (5/5); Ebke, Jim (5/-); Funuwa, Quincy (3/-); Evans, Ciante (4/-); Curenski Gilleylen (2/0); Gomes, DeJon (5/5); Green, Andrew (1/-); Green, Cody (5/-); Grove, Thomas (5/-); Hagg, Eric (5/5); Hardrick, Jermarcus (5/-); Helu Jr., Roy (5/4); Henery, Alex (5/-); Henry, Ricky (5/5); Henry, Will (5/-); Hill, Ryan (5/-); Hyland, KC (2/-); Jackson, Justin (1/-); Jones, Austin (4/-); Jones, D.J. (5/5); Kinnie, Brandon (5/4); Kunalic, Adi (5/-); Lee, Zac (1/-); Legate, Tyler (5/3); Long, Jake (2/-); Maher, Brett (4/-); Mangieri, P.J. (5/-); Martowe, Tim (5/-); Martin, Eric (5/2); Martin, Jay (5/-); Martinez, Taylor (5/5); May, Mathew (5/-); Koleill, Mike (5/1); Mendoza, Marcus (2/-); Meredith, Cameron (5/5); Moore, Terrence (4/-); Moravec, Brent (2/-); Osborne, Courtney (5/-); Paul, Niles (5/5); Pensick, Cole (3/-); Vaule, Brent (5/-); Randle, Thaddeus (4/0); Reed, Kyler (5/3); Robinson, Dontrayevous (5/-); Rodriguez, Andrew (3/-); Sirles, Jeremiah (5/5); Smith, P.J. (5/2); Stoinkuher, Baker (5/5); Stoddard, Graham (5/-); Thenarse, Rickey (5/5); Thompson, Brandon (3/-); Thorell, Lance (5/-); Ward, Lester (1/-); Washington, Dijon (1/-); West, Anthony (5/-); Whaley, Alonzo (5/1); Williams, Josh (5/-); Williams, Keith (5/5); Zimmerer, C.J. (2/-).

Game 1 | Nebraska 49, Western Kentucky 10 Game 2 | Nebraska 38, Idaho 17

		,			
SCORE BY QUARTERS	1	2	3	4	FINAL
Western Kentucky	0	0	3	7	10
No. 8 Nebraska	14	7	14	14	49

Lincoln (Sept. 4) --- Redshirt freshman quarterback Taylor Martinez made an impressive college debut, rushing for 127 yards and three touchdowns to help No. 8 Nebraska to a 49-10 victory over Western Kentucky.

Martinez, who became the first Husker freshman guarterback to ever start a season opener, made his presence known quickly, racing 46 yards on his first career carry to give NU a 7-0 lead just 3:37 into the game. Martinez also completed all four of his first-quarter pass attempts for 59 yards to help NU to a quick 14-0 lead. After Cody Green led the Huskers on a successful second-quarter scoring drive to put Nebraska up 21-0 at the half, Martinez found the end zone again on the first drive of the second half, scampering the final 19 vards on a four-play, 68-vard drive to extend NU's lead to 28-0. Martinez, who averaged better than 18 yards per carry, produced the most rushing yards by an NU guarterback in a season opener since Tommie Frazier rushed for 130 yards against West Virginia in 1994, and became the first Husker guarterback to rush



for over 100 vards since 2003. In addition to his impressive rushing numbers. Martinez completed 9-of-15 passes for 136 yards and did not commit a turnover. While Martinez took center stage as the starter, Green was also impressive, completing 5-of-6 passes for 66 yards while leading the Huskers on a pair of scoring drives, including a 33-yard touchdown strike to Niles Paul.

Paul finished with five catches for 92 yards and a score, while adding one carry for eight yards. He also returned three punts for 58 yards to close the night with 158 all-purpose yards. Brandon Kinnie also enjoyed a big night for NU, hauling in a career-high six catches for 59 yards, while sophomore I-back Rex Burkhead added a pair of catches for 47 yards while rushing five times for 57 yards.

Nebraska's big-play offense amassed 536 total yards on just 58 plays, an average of 9.2 yards per play. The Huskers rolled for 289 rushing yards and six touchdowns, while 11 different Huskers had at least one tote on the night. In addition to the three rushing touchdowns from Martinez and one each from Helu and Burkhead, Austin Jones closed the scoring with his first career touchdown on a five-yard burst in the fourth guarter.

Western Kentucky managed 299 total yards on 62 plays against the Blackshirt defense.

SCORIN	IG SUMMAR	Y	
1st	11:23	NU	Martinez 46 yd run (Henery kick)
1st	06:11	NU	Burkhead 20 yd run (Henery kick)
2nd	05:49	NU	Helu Jr., 3 yd run (Henery kick)
3rd	12:54	NU	Martinez 19 yd run (Henery kick)
3rd	08:20	WKU	Tinius 25 yd field goal
3rd	02:01	NU	Martinez 15 yd run (Henery kick)
4th	12:46	WKU	Rainey 5 yd run (Tinius kick)
4th	09:45	NU	Paul 33 yd pass from Green, C. (Henery kick)
4th	05:42	NU	Jones, Austin 5 yd run (Henery kick)

TEAM STATISTICS	wкu	NU
FIRST DOWNS	14	23
RUSHES-YARDS (NET)	40-179	33-289
PASSING YDS (NET)	120	247
Passes Att-Comp-Int	12-22-1	17-25-0
TOTAL OFFENSE PLAYS-YARDS	62-299	58-536
Fumble Returns-Yards	0-0	0-0
Punt Returns-Yards	2-10	3-58
Kickoff Returns-Yards	6-132	3-83
Interception Returns-Yards	0-0	1-29
Punts (Number-Avg)	8-37.1	3-42.7
Fumbles-Lost	1-1	2-2
Penalties-Yards	7-51	6-75
Possession Time	33:20	26:40
Third-Down Conversions	4 of 15	5 of 9
Fourth-Down Conversions	0 of 0	0 of 0
Red-Zone Scores-Chances	2-2	5-6
Sacks By: Number-Yards	1-2	1-8

RUSHING: Western Kentucky-Rainey, Bobby 30-155; McNeal, Willie 4-19; Johnson, Rod 1-7; Jakes, Kawaun 4-0; TEAM 1-minus 2. Nebraska-Martinez, Taylor 7-127; Burkhead, Rex 5-57; Helu Jr., Roy 5-29; Lee, Zac 3-21; Green, Cody 3-17; Jones, Austin 2-13; Marlowe, Tim 1-13; Paul, Niles 1-8; Okafor, Collins 1-2; Ward, Lester 1-2; Robinson, Dontrayevous 4-0.

PASSING: Western Kentucky-Jakes, Kawaun 12-22-1-120. Nebraska-Martinez, Taylor 9-15-0-136; Green, Cody 5-6-0-66: Lee. Zac 3-4-0-45.

RECEIVING: Western Kentucky-Rainey, Bobby 3-36; Doyle, Jack 2-24; Vasquez, Marcus 2-23; Jones, Tristan 1-17; Johnson, Rod 1-12; McNeal, Willie 1-8; Cooper, Quinterrance 1-2; Jeffries, Wes 1-Minus-2. Nebraska Kinnie, Brandon 6-59; Paul, Niles 5-92; Burkhead, Rex 2-47; Henry, Will 1-24; Hill, Ryan 1-11; Enunwa, Quincy 1-10; Reed, Kyler 1-4

INTERCEPTIONS: Western Kentucky-none. Nebraska-Smith, P.J. 1-29.

FUMBLES: Western Kentucky-Rainey, Bobby, 1-1. Nebraska-Paul, Niles 1-1; Smith, P.J. 1-1

SACKS (Sacks-Yds): Western Kentucky- Smith, Quanterus 1-2. Nebraska-Steinkuhler, Baker, 1-8.

TACKLE LEADER (UA-A): Western Kentucky-Forrest, Jamal 6-1; Majors, Thomas 5-2. Nebraska-David, Levonte 5-8.

SCORE BY QUARTERS	1	2	3	4	FINAL	
Idaho	0	3	7	7	17	
No. 6 Nebraska	3	28	7	0	38	

Lincoln (Sept. 11) --- No. 6 Nebraska showed its explosiveness on both sides of the ball, scoring 28 unanswered points in a span of 8:15 midway through the second guarter to help bolt to a 31-0 lead and cruise to a 38-17 victory over Idaho.

Quarterback Taylor Martinez (67) and I-back Roy Helu Jr. (58) scored on back-to-back runs of more than 55 yards to give NU a 14-0 lead. The Blackshirt defensive backs then got into the action with back-to-back interception returns for scores from both DeJon Gomes (40) and Rickey Thenarse (47). Nebraska's four consecutive scoring plays of 40 or more yards marked the first time since 1996 that the Big Red scored on four plays of 40 or more yards in the same game.

The 31-point cushion was more than enough for a Blackshirt defense that intercepted five passes, recorded seven sacks and recovered a fumble on the afternoon. The Blackshirts held a high-powered Idaho offense to just 279 total yards, while the NU offense rolled up 471 total yards, including 360 rushing yards on 41 carries. It was NU's highest rushing total since a season-opening win over Nevada in 2007.



Martinez led the punishing Husker ground game with 157 yards and two touchdowns on just 14 carries. It was the second straight 100-yard rushing effort by the redshirt freshman quarterback. His second quarter 67-yard touchdown run was the longest run ever by a Husker freshman quarterback, surpassing a 59-vard run by former NU Heisman Trophy winner Eric Crouch against UAB in 1998

Martinez was joined across the century mark by Helu, who rushed for 107 yards on just nine carries, including his 58-yard touchdown run in the second quarter. Sophomore I-back Rex Burkhead nearly gave the Huskers a third back in the 100-yard club, rushing for 77 yards on just nine carries.

Defensively, Gomes led the Huskers with a career-best 10 tackles and a pass breakup along with his interception return for a score, while Jared Crick had 2.5 sacks for 30 yards as part of a four tacklesfor-loss afternoon. Fellow defensive tackle Baker Steinkuhler added 1.5 sacks for 14 yards lost, while Terrence Moore, Lavonte David and Pierre Allen each recorded sacks for the Huskers.

SCORIN	IG SUMMAR	Y		
1st	07:40	NU	Henery 24	yd field goal
2nd	12:15	NU	Martinez 6	7 yd run (Henery kick)
2nd	08:22	NU	Helu Jr. 58	yd run (Henery kick)
2nd	06:07	NU	Gomes 40	yd interception return (Henery kick)
2nd	04:00	NU	Thenarse 4	7 yd interception return (Henery kick)
2nd	00:00	IDAHO	Farquhar 3	4 yd field goal
3rd	05:23	IDAHO	LaGrone 2	yd pass from Enderle (Farquhar kick)
3rd	01:22	NU	Martinez 2	0 yd run (Henery kick)
4th	02:31	IDAHO	Johnson 19	9 yd pass from Reader (Farquhar kick)
TEAM S	TATISTICS		IDAHO	NU
FIRST DO	WNS		24	18
RUSHES-	YARDS (NET)		38-60	41-360
PASSING	YDS (NET)		219	111
Passes At	t-Comp-Int		39-21-5	18-13-1
TOTAL OF	FENSE PLAYS-Y	ARDS	77-279	59-471
Fumble R	Returns-Yards		0-0	0-0
Punt Retu	urns-Yards		0-0	0-0
Kickoff Re	eturns-Yards		4-75	1-27
Intercept	ion Returns-Yar	ds	1-8	5-127
Punts (Nu	umber-Avg)		4-46.2	2-26.0
Fumbles-	Lost		3-1	8-3
Penalties	-Yards		3-15	10-123
Possessic	on Time		32:04	27:56
Third-Do	wn Conversions		4 of 13	4 of 10
Fourth-D	own Conversior	IS	0 of 0	0 of 1
Red-Zone	e Scores-Chance	S	3-4	2-5
Sacks By:	Number-Yards		2-15	7-80

RUSHING: Idaho-Jackson, Deonte` 11-67; McCarty, Princeton 12-40; Bailey, Kama 5-20; Vital, Troy 1-3; Reader, Brian 3-minus-18; Enderle, Nathan 6-minus-52; Nebraska-Martinez, Taylor 14-157; Helu Jr., Roy 9-107; Burkhead, Rex 9-77; Jones, Austin 3-18; Robinson, Dontrayevous 2-2; Green, Cody 2-1; Paul, Niles 2-minus-2

PASSING: Idaho-Enderle, Nathan 16-31-5-141: Reader, Brian 5-8-0-78, Nebraska-Martinez, Taylor 12-17-1-106; Green, Cody 1-1-0-5.

RECEIVING: Idaho-Hardy, Daniel 5-75; Johnson, Armauni 3-37; Greenwood, Eric 3-34; Jackson, Deonte 2-31; Bailey, Kama 2-6; McCarty, Princeton 2-5; Shaw, Maurice 1-13; Veltung, Justin 1-11; Elmo, Taylor 1-5; LaGrone, Michael 1-2. Nebraska Paul, Niles 4-31; Burkhead, Rex 3-41; Kinnie, Brandon 3-17; McNeill, Mike 2-17; Cotton, Ben 1-5

INTERCEPTIONS: Idaho-Keo, Shiloh 1-8. Nebraska-West, Anthony 1-13; Thenarse, Rickey 1-47; Gomes, DeJon 1-50 Smith, P.J. 1-17.

FUMBLES: Idaho-Reader, Brian 1-1; Enderle, Nathan 1-0; Bailey, Kama 1-0. Nebraska-Martinez, Taylor 4-1, Paul, Niles 2-1; Green, Cody 1-0, Robinson, Dontrayevous 1-1.

SACKS (Sacks-Yds): Idaho-Siavii, Robert 1-14; Mayowa, Benson 1-1. Nebraska-David, Lavonte 1-13; Crick, Jared 2.5-30; Steinkuhler, Baker, 1.5-14; Allen, Pierre 1-10; Moore, Terrance 1-13.

TACKLE LEADER (UA-A): Idaho-Grymes, Aaron 8-2. Nebraska-Gomes, DeJon 6-4.

Game 3 | Nebraska 56, Washington 21

				0		
SCORE BY QUARTERS	1	2	3	4	FINAL	
No. 8 Nebraska	14	14	21	7	56	
Washington	7	7	7	0	21	

Seattle, Wash. (Sept. 18)---No. 8 Nebraska jumped to a 14-0 lead after just five offensive plays, then scored two more touchdowns on the Huskers' first five offensive plays of the second half on the way to a 56-21 victory.

Nebraska, which improved to 3-0 for the second time in three seasons under Bo Pelini, rolled up 533 yards of total offense, including 383 on the ground. The Husker trio of Taylor Martinez (137 yards, 3 TD, 19 carries), Roy Helu Jr. (110 yards, 2 TD, 10 carries) and Rex Burkhead (104 yards, TD, 13 carries) combined for Nebraska's fifth triple-100-yard game in school history and first since 2001.

The 56 points scored by Nebraska equaled the most points scored by a Washington opponent in Seattle.

Martinez became just the second quarterback in NU history to record three straight 100-yard rushing performances, joining Heisman Trophy winner Eric Crouch. Martinez's eight rushing touchdowns already rank fourth all-time among all Husker freshmen.

The Huskers needed just two offensive plays to get on the scoreboard after Eric Hagg's interception, as Martinez found Mike McNeill for a 24-yard touchdown. Martinez completed 7-of-11 passes for 150 yards and a score. On NU's second drive, it took the Huskers just three plays to cover 73 yards, after a 55-yard pass play from Martinez to Brandon Kinnie put NU at the 1-yard line before Martinez scored on the next play. It was the first of five receptions for 105 yards on the day for Kinnie, who registered the first 100-yard receiving day of his career.

After Washington closed to within 21-14, Kinnie set up NU's next scoring drive with a return to the UW 48-yard line, setting up a short field for Helu, who went the last eight yards to put Nebraska up 28-14. Kinnie finished with 180 all-purpose yards.

Nebraska used a pair of big plays to break open the game, as Martinez raced 80 yards for a touchdown on NU's first offensive play of the second half before Helu went a career-long 65 yards for a score on NU's fifth play of the second half to give the Huskers a commanding 21-point lead.

Alfonzo Dennard got the Blackshirts on the board midway through the third quarter, intercepting a Jake Locker pass and racing 31 yards to make it 49-21. The interception capped a strong defensive performance by the Blackshirts, who surrendered just 246 total yards to the Huskies, including just 71 passing and 175 on the ground. The Huskers held Locker to just 4-of-20 passing on the afternoon, the worst performance of his career.

SCORING SUMMARY

SCON	NG SOMMAR	1	
1st	12:49	NU	McNeill, 24 yd pass from Martinez (Henery kick)
1st	10:45	NU	Martinez 1 yd run (Henery kick)
1st	05:11	WASH	Locker 7 yd run (Folk kick)
2nd	08:43	NU	Helu Jr. 8 yd run (Henery kick)
2nd	05:06	WASH	Polk 2 yd run (Folk kick)
2nd	01:19	NU	Martinez 1 yd run (Henery kick)
3rd	14:39	NU	Martinez 80 yd run (Henery kick)
3rd	13:59	WASH	Kearse 45 yd pass from Locker (Folk kick)
3rd	12:06	NU	Helu Jr. 65 yd run (Henery kick)
3rd	08:21	NU	Dennard 31 yd interception return (Henery kick)
4th	07:12	NU	Burkhead 19 yd run (Henery kick)

AM STATISTICS	NU	WASH
RST DOWNS	21	13
JSHES-YARDS (NET)	54-383	39-175
SSING YDS (NET)	150	71
sses Att-Comp-Int	11-7-0	20-4-2
TAL OFFENSE PLAYS-YARDS	65-533	59-246
mble Returns-Yards	0-0	1-11
int Returns-Yards	6-58	2-25
ckoff Returns-Yards	4-112	3-65
terception Returns-Yards	2-42	0-0
ints (Number-Avg)	5-47.2	9-48.7
mbles-Lost	2-1	1-0
nalties-Yards	7-49	2-15
ssession Time	34:48	25:12
ird-Down Conversions	7 of 12	4 of 14
urth-Down Conversions	0 of 0	0 of 0
d-Zone Scores-Chances	4-4	2-2
cks By: Number-Yards	1-8	3-19

RUSHING: Nebraska-Martinez, Taylor 19-137; Helu Jr., Roy 10-110; Burkhead, Rex 13-104; Green, Cody 4-13; Jones, Austin 2-9; Paul, Niles 1-7; Robinson, Dontrayevous 4-5; TEAM 1-minus-2. Washington Locker, Jake 11-59; Callier, Jesse 10-57; Polk, Chris 17-55; Bruns, Cody 1-4.

PASSING: Nebraska-Martinez, Taylor 7-11-0-150. Washington-Locker, Jake 4-20-2-71

RECEIVING: Nebraska-Kinnie, Brandon 5-105; McNeill, Mike 1-24; Paul, Niles 1-21 Washington-Kearse,

Jermaine 2-51; Barnett, Marlion 1-10; Aguilar, Devin 1-10 INTERCEPTIONS: Nebraska-Hagg, Eric 1-11; Dennard, Alfonzo 1-31. Washington-None

INTERCEPTIONS: Nebraska-magg, Eric 1-11; Definiard, Alion20 1-31.

FUMBLES: Nebraska-Green, Cody 2-1. Washington-Callier, Jesse 1-0. SACKS (Sacks-Yds): Nebraska-Steinkuhler, Baker 1-8. Washington-Williams, Nate 1-4; Crichton, Talia, 1-9; Potao'e, Sione 0.5-3; Ta'amu, Alameda 0.5-3

TACKLE LEADER (UA-A): Nebraska-Martin, Eric 3-3. Washington-Foster, Mason 7-6

Game 4 Nebraska 17, South Dakota St. 3

SCORE BY QUARTERS	1	2	3	4	FINAL	
South Dakota State	0	0	3	0	3	
No. 6 Nebraska	0	14	0	3	17	

Lincoln, Neb. (Sept. 25)--- In a game dominated by the defenses, No. 6 Nebraska survived a spirited effort by visiting South Dakota State for a 17-3 homecoming night victory.

Just days after Blackshirts were handed out to Nebraska's top-unit defenders, Lavonte David notched one of the best tackle efforts in school history. The 6-1, 210-pound junior linebacker from Miami, Fla., registered 19 tackles to tie for seventh on NU's all-time list, while adding a pair of pass breakups.

In addition to David's career tackle performance, Alfonzo Dennard and P.J. Smith both notched their third interceptions of the season to help hold the Jackrabbits to just 236 yards of total offense. Rickey Thenarse pitched in 10 tackles for NU, while DeJon Gomes added nine stops, as Nebraska has limited all four foes to under 300 yards of total offense.

The Huskers (4-0) would get all the offense they needed in a two-series stretch in the second quarter, scoring 14 points in a span of 4:15 to take control of the contest. After a scoreless first quarter, Nebraska went 96 yards on six plays to get on the scoreboard, as Taylor



Martinez found Mike McNeill for a career-long 64-yard reception down to the SDSU 3. Rex Burkhead put the Huskers on the board with a three-yard run on the next play to give NU a 7-0 lead with 14:31 left in the half. The Blackshirts forced a three-and-out on SDSU's ensuing drive, and Martinez and the Husker offense went to work again. This time, Martinez hit Kyler Reed for a career-long 33-yard reception for Reed's first career touchdown.

Martinez led NU with 75 rushing yards on 13 carries, while completing 6-of-14 passes for 140 yards and one touchdown. Sophomore I-back Rex Burkhead added 14 carries for 66 yards and NU's first touchdown, while Roy Helu Jr. contributed 59 yards on 19 carries. Brandon Kinnie led the NU receivers with three catches for 34 yards, while Mike McNeill added a career-long 64-yard reception to set up Burkhead's touchdown.

SDSU quarterback Thomas O'Brien completed just 12-of-28 passes for 95 yards while throwing a pair of fourth-quarter interceptions, as the Blackshirts preserved the victory by forcing a pair of turnovers and stopping the Jackrabbits on downs at the NU 37.

SCORING SUMMARY

SCORING	JOWIWAN	1					
2nd	14:31	NU	Burkhead 3	3 yd run (Henery kick)			
	11:11	NU	Reed 33 yd pass from Martinez (Henery kick)				
3rd	05:11	SDSU	Harris 35 yd field goal				
4th	14:57	NU	Henery 30 yard field goal				
TEAM STATISTICS			SDSU	NU			
FIRST DOW	/NS		10	15			
RUSHES-YA	RDS (NET)		37-141	48-205			
PASSING Y	DS (NET)		95	140			
Passes Att-	Comp-Int		28-12-2	16-6-2			
TOTAL OFF	ENSE PLAYS-YA	ARDS	65-236	64-345			
Fumble Re	turns-Yards		0-0	0-0			
Punt Retur	ns-Yards		5-60	3-3			
Kickoff Ret	urns-Yards		2-44	1-15			
Interceptic	on Returns-Yar	ds	2-21	2-0			
Punts (Nur	nber-Avg)		8-39.6	6-47.3			
Fumbles-L	ost		0-0	4-1			
Penalties-Y	'ards		7-73	6-47			
Possession	Time		29:49	30:11			
Third-Down Conversions			5 of 17	4 of 13			
Fourth-Down Conversions			0 of 3	0 of 0			
Red-Zone S	Scores-Chance	S	1-2	2-3			
Sacks By: N	lumber-Yards		0-0	0-0			

RUSHING: South Dakota State-Minett, Kyle 28-112; Duffy, Tyler 2-24; Kool, Tyrel 1-5. Nebraska-Martinez, Taylor 13-75; Burkhead, Rex 14-66; Helu Jr., Roy 19-59; Green, Cody 2-5.

PASSING: South Dakota State-O'Brien, Thomas 12-18-2-95. Nebraska-Martinez, Taylor 6-14-2-140; Green, Cody 0-2-0-0.

RECEIVING: South Dakota State-Minett 5-14; Kool, Tyrel 2-34; Cochart, Colin 2-24; Hubert, Brandon 1-15; Rollin, Aaron 1-8. Nebraska-Kinnie, Brandon 3-34; McNeill, Mike 1-64; Reed, Kyler 1-33; Burkhead, Rex 1-9.

INTERCEPTIONS: South Dakota State-Domino, Derek, 1-14, Kool, Dirk 1-7. Nebraska-Dennard, Alfonzo 1-0; Smith, PJ 1-0

FUMBLES: South Dakota State-None. Nebraska-Martinez, Taylor 1-1; Paul, Niles 1-0; Marlowe, Tim 1-0; Team. 1-0.

SACKS (Sacks-Yds): South Dakota State-None. Nebraska-None.

TACKLE LEADER (UA-A): South Dakota State-Domino, Derek 4-12. Nebraska-David, Lavonte 6-13.



Game 5 | Nebraska 48, Kansas State 13

		/				
SCORE BY QUARTERS	1	2	3	4	FINAL	
No. 7 Nebraska	7	10	21	10	48	
Kansas State	0	3	3	7	13	

Manhattan, Kan. (Oct. 7) – Taylor Martinez produced the best rushing performance by a quarterback in Nebraska football history as the No. 7 Cornhuskers sprinted past previously unbeaten Kansas State, 48-13.

Playing in front of 51,015 fans and an ESPN primetime national audience, Martinez became just the second Big Red signal-caller to rush for more than 200 yards in a game, joining Jammal Lord who accomplished the feat twice in 2002. Martinez passed the 200-yard mark on NU's opening drive of the second half with an 80-yard touchdown run, staking the Huskers to a 24-3 lead.

Martinez finished the night with the eighth-best rushing total in school history, racking up 241 yards on just 15 carries, surpassing Lord's quarterback rushing mark of 234 yards against Texas in 2002. Martinez had touchdown runs of 13, 35, 80 and 41 yards, while also completing 5-of-7 passes for 128 yards and a score.

Martinez set up his fellow Huskers for big plays as the game progressed. On NU's next play from scrimmage after Martinez's 80-yard burst, he handed off to Roy Helu Jr. and the senior I-back exploded for a career-long 68-yard touchdown run. Helu notched his 10th career 100-yard effort, finishing with 110 yards on just eight carries. After KSU cut the lead to 31-6 with a 48-yard field goal, Martinez then froze the Wildcat secondary on a play-action fake and connected with Kyler Reed on a career-long 79-yard touchdown strike before scoring on a 41-yard run with 12:21 remaining to make it 45-6.

While the Huskers' explosive offense left the purple pride black and blue, Nebraska's Blackshirts continued to deliver solid defensive football for four quarters. NU stretched its streak to eight straight quarters without allowing a touchdown before KSU got a fourth-quarter score to break the streak. Junior linebacker Lavonte David led the Blackshirts with 16 tackles, including 10 solos and two tackles for loss with one seven-yard sack. David helped keep KSU star running back Daniel Thomas in check. Thomas notched 63 yards on 22 carries, while adding 36 receiving yards on eight catches. Overall, he totaled 99 yards on 30 touches. Delon Gomes added 12 tackles, including a TFL and a forced fumble, while Eric Hagg contributed an interception for the Blackshirts to produce the game's lone turnover. The Huskers finished with six tackles for loss and two sacks.

SCORING SUMMARY

3001111	10 JOININAN	•						
1st 06:22 NU			Martinez 1	Martinez 14 yd run (Henery kick)				
2nd	08:47	KSU	Cherry 46 yd field goal					
2nd	03:54	NU	Martinez 35 yd run (Henery kick)					
2nd	00:26	NU	Henery 39	d field goal				
3rd	14:02	NU	Martinez 80 yd run (Henery kick)					
3rd	11:22	NU	Helu Jr. 68	elu Jr. 68 yd run (Henery kick)				
3rd	01:48	KSU	Cherry 48 yd field goal					
3rd	01:00	NU	Reed 79 yd pass from Martinez (Henery kick)					
4th	12:20	NU	Martinez 41 yd run (Henery kick)					
4th	09:57	KSU	Harper 2 y	Harper 2 yd pass from Coffman (Cherry kick)				
4th	04:30	NU	Henery 40	Henery 40 yd field goal				
TEAM	STATISTICS		NU	KSU				
FIRST DC	OWNS		21	20				
RUSHES-YARDS (NET)			42-451	44-180				
PASSING	YDS (NET)		136	135				
Passes A	tt-Comp-Int		10-6-0	27-19-1				
TOTAL O	FFENSE PLAYS-Y	ARDS	52-587	71-315				
Fumble I	Returns-Yards		0-0	0-0				
Punt Ret	urns-Yards		0-0	1-13				
Kickoff R	eturns-Yards		3-48	6-186				
Intercept	tion Returns-Yar	ds	1-0	0-0				
Punts (N	umber-Avg)		2-49.5	5-36.4				
Fumbles	-Lost		2-0	3-0				
Penalties	s-Yards		6-48	4-30				
Possessi	on Time		25:29	34:31				
Third-Do	wn Conversions		4 of 9	8 of 18				
	own Conversion		0 of 0	1 of 2				
Red-Zon	e Scores-Chance	S	1-1	1-1				
Sacks By	: Number-Yards		2-9	1-9				
	C. Nobrocka Ma	rtinoz Taulo	r 15 2/11 Holu	In Poy 8 110: Burkhood Poy 11 E7: Groot				

RUSHING: Nebraska-Martinez, Taylor 15-241; Helu Jr., Roy 8-110; Burkhead, Rex 11-57; Green, Cody 4-28; Jones, Austin 3-10; Robinson, Dontrayevous 1-5. Kansas State-Thomas, Daniel 22-63; Coffman, Carson, 7-45; Klein, Collin, 6-33; Lamur, Sammuel 3-20; Powell, William 3-10; Thompson, Tramaine 1-8; Wilson, Braden 1-3; TEAM 1-minus-2.

PASSING: Nebraska-Martinez, Taylor 5-7-0-128-1; Green, Cody 1-3-0-8-0. Kansas State-Coffman, Carson 14-22-1-91-1; Lamur, Sammuel 3-3-0-28-0; Klein, Collin 2-2-0-16-0.

RECEIVING: Nebraska-McNeill, Mike 2-25; Reed, Kyler 1-79; Paul, Niles 1-17; Henry, Will 1-8; Cotton, Ben 1-7. Kansas State-Thomas, Daniel 8-36; Quarles, Aubrey 5-57; Wilson, Braden 2-18; Harper, Chris 2-13; Hilburn, Adrian 2-11.

INTERCEPTIONS: Nebraska-Hagg, Eric 1-0. Kansas State-None.

FUMBLES: Nebraska-Burkhead, Rex 1-0; Martinez, Taylor 1-0. Kansas State-Quarles, Aubrey 1-0; TEAM 1-0; Klein, Collin 1-0.

SACKS (Sacks-Yds): Nebraska-David, Lavonte 1-7; Allen, Pierre 0.5-1; Meredith, Cameron 0.5-1. Kansas State-Slaughter, Blake 1-9.

TACKLE LEADER (UA-A): Nebraska-David, Lavonte 10-6. Kansas State-Garrett, David 9-1

