Nebraska NCAA Record Holders

NCAA Team Records Held by the Huskers

Highest average gain per rush, season (min. 500 att.)

7.0, (627 for 4,398 yards), 1995

Most yards gained without loss, game

677, vs. New Mexico State, 1982

Fewest punts, game

0, several times, last vs. Kansas, 2000 (tied with several other teams)

Most field goals made, game

7, vs. Missouri, 1985; Western Michigan vs. Marshall, 1984

Most first downs, game

44, vs. Utah State, 1991 (33 rush, 10 pass, 1 penalty)

Most first downs by rush, game

36. vs. New Mexico State, 1982

Most 100-vard rushers, game

4, at Baylor, 2001– Thunder Collins, 165; Dahrran Diedrick, 137; Eric Crouch, 132; Judd Davies, 119 – (tied with four other teams)

Most total offense touchdowns, season

84, 1983

Most points scored, season

624, 1983

Most touchdowns, season

89, 1983

Most touchdowns rushing per game, season

5.5, 1997 (66 TD, 12 games)

Most extra points by kick, season

77, 1983

Lowest average yards per play allowed, season

2.51, 1967

Lowest average vards per rush allowed, season

2.06, 1971

Fewest punt returns allowed, season

5, 1995 (12 yards)

Most current consecutive non-losing seasons

41, 1962-present

Most consecutive seasons winning nine or more games

33, 1969-2002

Most consecutive sellouts

255, 1962-present

NCAA Individual Records Held by Huskers

Most field goals made, game

7, Dale Klein, vs. Missouri, 1985; Mike Prindle, Western Michigan, vs. Marshall, 1984

Best perfect record of field goals made, game

7, Dale Klein, vs. Missouri, 1985

Touchdown by rush, pass and reception, game

Eric Crouch, vs. California, 1999 (tied with many)

Johnny Rodgers, vs. Notre Dame, 1973 Orange Bowl (tied with many)

Most field goals made, half

5, Dale Klein, vs. Missouri, 1985; Dat Ly, New Mexico State, vs. Kansas,

Highest average gain per rush, season (214-281 rushes)

7.81, Mike Rozier, 1983

Most rushing touchdowns by a quarterback, season

20, Eric Crouch, 2000; Chris McCoy, Navy, 1997

1,000 yards rushing by a quarterback, season

Jammal Lord, 2002; Eric Crouch, 2001; Scott Frost, 1997 (tied with 15 others)



In 2002, DeJuan Groce tied a pair of NCAA records for punt return touchdowns. Groce unleashed touchdown returns of 83 and 72 yards in Nebraska's win over Troy State on Aug. 31, 2002, to tie the NCAA single-game record. He added an 89-yard return against Missouri and a 60-yard return against Mississippi in the Independence Bowl to tie the NCAA single-season mark with four scores.

3,000 yards rushing and **4,000** yards passing by a quarterback, career Eric Crouch, 1998-2001 (tied with two others)

Kickoff, punt and interception returns for touchdowns, season Joe Walker, 1998 (tied with five others)

Most consecutive passes caught for touchdowns, season

6, Gerald Armstrong, Sept. 5-Nov. 7, 1992; Carlos Carson, Louisiana State, 1977

Highest average gain per rush, career (414-780 rushes)

7.16, Mike Rozier, 1981-83

Most PATs Made, career

217. Kris Brown, 1995-98

Most PATs Attempted, career

222, Kris Brown, 1995-98; Derek Mahoney, Fresno State, 1990-93

Most punt return touchdowns, game

2, DeJuan Groce, vs. Troy State, Aug. 31, 2002 (tied with many)

Most punt return touchdowns, season

4, DeJuan Groce, 2002 (tied with seven others)

Most punt return touchdowns, career

7, Johnny Rodgers, 1970-72; Jack Mitchell, Oklahoma, 1946-48; David Allen, Kansas State, 1997-99

Most touchdowns scored on kick/punt returns, career

8, Johnny Rodgers, 1970-72; Cliff Branch, Colorado, 1970-71

Most rushing touchdowns by a quarterback, career

59, Eric Crouch, 1998-2001

Nebraska Individual Offensive Records

(Regular-season games from 1946 to 2001. The NCAA began including bowl games in statistics in 2002. Top bowl game performances are noted.)

▶ Nebraska Individual Offensive Records

Rushing Game

Individual Game Record Breakdown

Attempts: 36; Rick Berns, IB, vs. Missouri, Nov. 18, 1978 (255 yards); Lawrence Phillips, IB, at Iowa State, Nov. 12, 1994 (183 yards) Yards: 294; Calvin Jones, IB, at Kansas, Nov. 9, 1991 (27 att.) Yards, Quarter: 135, Mike Rozier, IB, vs. Kansas, Nov. 12, 1983 (1st, 14 att.) Yards, Half: 230, Mike Rozier, IB, vs. Kansas, Nov. 12, 1983 (1st, 26 att.) Yards Per Attempt: (min. 10 att.)—19.20; Craig Johnson, IB, at Kansas, Nov. 4, 1978 (192 yards, 10 att.); (min. 20 att.)—11.70; Roger Craig, IB, vs. Florida State, Sept. 19, 1981 (234 yards, 20 att.); *12.00; Dan Alexander, IB, vs. Northwestern, Alamo Bowl, Dec. 30, 2000 (240 yards, 20 att.) (min. 30 att.)—9.19; Mike Rozier, IB, vs. Kansas, Nov. 12, 1983 (285 yards, 31 att.)

Touchdowns: 6; Calvin Jones, IB, at Kansas, Nov. 9, 1991 Most Players Gaining 100 Yards: 4; at Baylor, Oct. 13, 2001 (Thunder Collins, IB, 165; Dahrran Diedrick, IB, 137; Eric Crouch, QB, 132; Judd Davies, FB, 119)


Most Yards Gained by Two Players: 396; Ken Clark, IB, (256) and Steve Taylor, QB, (140), vs. Oklahoma State, Oct. 15, 1988 Longest Nebraska Run: 95 (TD); Eric Crouch, QB, at Missouri, Sept.

Longest Nebraska Run, No TD: 73; I.M. Hipp, IB, vs. Indiana, Oct. 1, 1977

Best Single-Game Rushing Totals by Class

29, 2001

Freshman: 294; Calvin Jones, IB, at Kansas, Nov. 9, 1991 (27 att.) **Sophomore:** 254; I.M. Hipp, IB, vs. Indiana, Oct. 1, 1977 (28 att.) **Junior:** 256; Ken Clark, IB, vs. Oklahoma State, Oct. 15, 1988 (27 att.) **Senior:** 285; Mike Rozier, IB, vs. Kansas, Nov. 12, 1983 (31 att.)



Heisman Trophy winner Mike Rozier is Nebraska's all-time leading rusher with 4,780 yards. Rozier also owns the school record with 26 100-yard rushing performances, including seven 200-yard rushing games.

▶ Nebraska Individual Offensive Records

100-Yard Rushing Games

(since 1946 Nebraska has had 374 100-yard games by 78 players) *Denotes Bowl Game Performance

100-Yard Breakdown

Total 100-Yard Performances: 374 (includes bowl games; 60 performances under Coach Solich; 45 games under Solich, 35-10 record)

Total 100-Yard Performances in Bowls: 13 (3)

Total 100-Yard Performances vs. Big 12 Opponents: 222 (37)

Total 200-Yard Performances: 32 (4) **Note:** Totals under Coach Frank Solich in ().

Individual 200-Yard Rushing Games (32 by 14 players)

- . 294 Calvin Jones, IB, at Kansas, Nov. 9, 1991 (27 att., 6 TD)
- 2. 285 Mike Rozier, IB, vs. Kansas, Nov. 12, 1983 (31 att., 4 TD)
- 3. 256 Ken Clark, IB, vs. Oklahoma St., Oct. 15, 1988 (27 att., 3 TD)
- 4. 255 Rick Berns, IB, vs. Missouri, Nov. 18, 1978 (36 att., 2 TD)
- 5. 254 I.M. Hipp, IB, vs. Indiana, Oct. 1, 1977 (28 att., 0 TD)
- 6. 251 Mike Rozier, IB, vs. Oklahoma St., Nov. 6, 1982 (33 att., 4 TD)
- . 248 Keith Jones, IB, at Colorado, Nov. 28, 1987 (26 att., 2 TD)
- 240 Keith Jones, IB, vs. Iowa State, Nov. 7, 1987 (15 att., 2 TD)
 240 *Dan Alexander, IB, vs. Northwestern, Dec. 30, 2000,
 Alamo Bowl (20 att., 2 TD)
- 10. 234 Roger Craig, IB, vs. Florida State, Sept. 19, 1981 (20 att., 1 TD)
 - 234 Jammal Lord, QB, vs. Texas, Nov. 2, 2002 (23 att., 0 TD)
- 227 Mike Rozier, IB, at Kansas State, Oct. 29, 1983 (23 att., 3 TD)
 225 Ken Clark, IB, at Kansas State, Oct. 22, 1988 (20 att., 1 TD)
- 15. 225 Kell Clark, 1D, at Kalisas State, Oct. 22, 1966 (20 att., 1 1D)
- 14. 221 Lawrence Phillips, IB, vs. Okla. St., Oct. 8, 1994 (33 att., 3 TD)
- **15. 218 Jammal Lord, QB, vs. McNeese St., Oct. 5, 2002 (17 att., 3 TD)** 16. 214 Ahman Green, IB, at Iowa State, Nov. 16, 1996 (29 att., 1 TD)
- 17. 212 Mike Rozier, IB, at Colorado, Oct. 9, 1982 (32 att., 1 TD)
- 212 Mike Rozier, IB, vs. Iowa State, Nov. 5, 1983 (26 att., 4 TD)
- 19. 211 Rick Berns, IB, at Hawaii, Dec. 4, 1976 (25 att., 4 TD)
- 20. 209 Ahman Green, IB, vs. Iowa State, Nov. 15, 1997 (15 att., 3 TD)
- 21. 208 Leodis Flowers, IB, at Iowa State, Oct. 27, 1990 (25 att., 3 TD)
 - 208 Calvin Jones, IB, vs. Iowa State, Nov. 13, 1993 (26 att., 1 TD)
 - 208 Dan Alexander, IB, vs. San Jose State, Sept. 2, 2000 (17 att., 2 TD)
- 24. 207 I.M. Hipp, IB, at Kansas State, Oct. 8, 1977 (23 att., 2 TD)
- 25. 206 Jarvis Redwine, IB, vs. Colorado, Oct. 27, 1979 (18 att., 3 TD)
 - 206 Lawrence Phillips, IB, at Michigan St., Sept. 9, 1995 (22 att., 4 TD)
 - 206 *Ahman Green, IB, vs. Tennessee, Jan. 2, 1998, Orange Bowl (29 att., 2 TD)
- 28. 205 Mike Rozier, IB, at Oklahoma, Nov. 26, 1983 (32 att., 1 TD)
- 29. 204 Frank Solich, FB, at Air Force, Sept. 25, 1965 (17 att., 3 TD)
 - 204 Mike Rozier, IB, vs. Kansas State, Oct. 16, 1982 (21 att., 2 TD)
- 31. 202 Ahman Green, IB, at Colorado, Nov. 28, 1997 (29 att., 2 TD)
- 32. 200 I.M. Hipp, IB, vs. Kansas, Nov. 12, 1977 (23 att., 0 TD)

Bowl Game Record

240 Dan Alexander, IB, vs. Northwestern, Dec. 30, 2000, Alamo Bowl (20 att., 2 TD)

Individual 190-199-Yard Rushing Games (9)

- 33. 199 Doug DuBose, IB, at Missouri, Oct. 19, 1985
 - 199 *Tommie Frazier, OB, vs. Florida, Jan. 2, 1996, Fiesta Bowl
- 35. 196 Mike Rozier, IB, at Minnesota, Sept. 17, 1983
- 36. 195 Calvin Jones, IB, at Kansas, Nov. 6, 1993
- 37. 193 Ahman Green, IB, vs. Kansas State, Oct. 4, 1997
- 38. 192 Craig Johnson, IB, at Kansas, Nov. 4, 1978
- 39. 191 Mike Rozier, IB, vs. Wyoming, Sept. 10, 1983
 - 191 Doug DuBose, IB, vs. Illinois, Sept. 21, 1985
 - 191 Eric Crouch, QB, at Missouri, Sept. 29, 2001

100-Yard Rushing Games

Individual 180-189-Yard Rushing Games (11)

- 189 Jarvis Redwine, IB, at Penn State, Sept. 27, 1980
 - Paul Miles, IB, vs. New Mexico, Oct. 5, 1985 189
 - 189 Ahman Green, IB, at Missouri, Nov. 8, 1997
- 45. 187 Bobby Reynolds, HB, vs. Indiana, Sept. 30, 1950
- Bobby Reynolds, HB, vs. Penn State, Oct. 21, 1950 46. 186
 - 186 Calvin Jones, IB, vs. Kansas State, Oct. 16, 1992
- 48. 183 I.M. Hipp, IB, vs. Kansas State, Oct. 14, 1978
 - Roger Craig, IB, vs. Kansas State, Nov. 8, 1980 183
 - Jeff Smith, IB, vs. Minnesota, Sept. 15, 1984
 - Lawrence Phillips, IB, at Iowa State, Nov. 12, 1994
- Dan Alexander, IB, at Colorado, Nov. 26, 1999 52. 180

Individual 170-179-Yard Rushing Games (19)


- Mike Rozier, IB, vs. Kansas, Oct. 31, 1981 179
 - Ahman Green, IB, vs. Texas A&M, Dec. 6, 1997 179
- 55. 178 Lawrence Phillips, IB, vs. UCLA, Sept. 17, 1994
- 178 Ahman Green, IB, vs. Texas Tech, Oct. 18, 1997
- 57. 177 Ken Clark, IB, vs. Kansas, Nov. 11, 1989
 - 177 Dahrran Diedrick, IB, vs. Troy State, Sept. 1, 2001
- 176 Roger Craig, IB, at Colorado, Oct. 25, 1980 59.
 - 176 Gerry Gdowski, QB, vs. Iowa State, Oct. 28, 1989
 - Calvin Jones, IB, vs. Oklahoma State, Oct. 10, 1992 176
 - Ahman Green, IB, vs. Washington State, Sept. 30, 1995 176
 - 176 Ahman Green, IB, vs. Iowa State, Nov. 4, 1995
- 175 Bobby Reynolds, HB, vs. Missouri, Nov. 4, 1950
 - Derek Brown, IB, vs. Utah State, Sept. 7, 1991 175
 - 175 Lawrence Phillips, IB, at Texas Tech, Sept. 8, 1994
- 173 Damon Benning, IB, vs. Pacific, Sept. 23, 1995 67.
- 172 I.M. Hipp, IB, vs. Colorado, Oct. 22, 1977 68.
- 69. 171 Jeff Kinney, HB, at Oklahoma, Nov. 25, 1971
- Jeff Smith, IB, vs. Wyoming, Sept. 8, 1984 70. 170
 - 170 Scott Baldwin, IB, at Kansas, Nov. 10, 1990

Individual 160-169-Yard Rushing Games (18)

- Keith Jones, IB, at Illinois, Sept. 20, 1986 168
 - Ken Clark, IB, vs. Northern Illinois, Sept. 9, 1989 168
 - Lawrence Phillips, IB, vs. Wyoming, Oct. 1, 1994 168
 - DeAngelo Evans, IB, vs. Kansas State, Oct. 21, 1996 168
- I.M. Hipp, IB, vs. Utah State, Sept. 15, 1979 76. 167
 - 167 Ken Clark, IB, at Oklahoma, Nov. 19, 1988
- 78. 166 Ken Clark, IB, vs. Kansas State, Oct. 7, 1989
- 79. 165 I.M. Hipp, IB, vs. Iowa State, Oct. 15, 1977
 - Jeff Smith, IB, at Colorado, Oct. 20, 1984 165
 - 165 Ken Clark, IB, vs. Colorado, Nov. 12, 1988
 - *Lawrence Phillips, IB, vs. Florida, Jan. 2, 1996, Fiesta Bowl 165
 - 165 Thunder Collins, IB, at Baylor, Oct. 13, 2001
- 163 Ahman Green, IB, vs. Colorado State, Sept. 28, 1996
- Doug DuBose, IB, vs. Missouri, Oct. 13, 1984 162
- Eric Crouch, QB, at Colorado, Nov. 23, 2001 162
- 161 Bobby Reynolds, HB, at Minnesota, Oct. 7, 1950 87.
 - 161 Ahman Green, IB, vs. Missouri, Nov. 9, 1996
- Harry Wilson, HB, vs. Oklahoma, Nov. 25, 1965 89. 160

Individual 150-159-Yard Rushing Games (29)

- Mike Rozier, IB, vs. UCLA, Sept. 24, 1983 90. 159
 - 159 Mike Rozier, IB, at Missouri, Oct. 15, 1983
 - 159 Tom Rathman, FB, vs. Kansas, Nov. 16, 1985
- 159 Jammal Lord, QB, at Texas A&M, Oct. 26, 2002 158 Jarvis Redwine, IB, at Oklahoma, Nov. 17, 1979
 - 158 Tommie Frazier, OB, vs. Kansas State, Oct. 16, 1993
 - 158 Ahman Green, IB, at Baylor, Oct. 11, 1997
 - Eric Crouch, QB, vs. Kansas State, Nov. 13, 1999 158



Ahman Green produced 20 100-yard rushing efforts, including four 200-yard games in his career. In 1997, Green reeled off 11 consecutive 100-yard rushing games in the regular season and added a 12th with 206 yards to lead the Huskers to the national title in the 1998 Orange Bowl.

- Monte Anthony, IB, at Colorado, Nov. 2, 1974
 - 157 Jarvis Redwine, IB, vs. Kansas, Oct. 13, 1979
 - 157 Doug DuBose, IB, vs. Oklahoma State, Oct. 6, 1984
 - 157 Steve Taylor, OB, vs. Utah State, Sept. 5, 1987
 - Dahrran Diedrick, IB, vs. Texas Tech, Oct. 20, 2001 157
- 103. 156 Bobby Reynolds, HB, at Kansas, Oct. 28, 1950
 - Paul Miles, IB, vs. Oregon, Sept. 28, 1985 156
 - 156 Derek Brown, IB, vs. Kansas, Nov. 7, 1992
- 106. 155 Mike Rozier, IB, vs. Colorado, Oct. 22, 1983
- 107. 154 I.M. Hipp, IB, vs. California, Sept. 9, 1978
 - Steve Taylor, OB, at Iowa State, Nov. 5, 1988 154
 - 154 Derek Brown, IB, vs. Middle Tennessee St., Sept. 12, 1992
- 110. 153 Rex Fischer, QB, at Iowa State, Nov. 5, 1955
 - Rick Berns, IB, vs. Washington State, Sept. 10, 1977 153
 - 153 Jarvis Redwine, IB, vs. Iowa, Sept. 20, 1980
 - 153 Mike Rozier, IB, at Kansas State, Oct. 17, 1981
 - 153 Lawrence Phillips, IB, vs. Kansas, Nov. 5, 1994
 - 153 Lawrence Phillips, IB, at Oklahoma State, Aug. 31, 1995
- 116. 152 Jarvis Redwine, IB, vs. Oklahoma, Nov. 22, 1980
- 117. 151 Bobby Reynolds, HB, at Miami, Nov. 30, 1951
 - 151 Leodis Flowers, IB, vs. Oregon State, Sept. 29, 1990

Individual 140-149-Yard Rushing Games (23)

- Mike Rozier, IB, vs. New Mexico State, Sept. 18, 1982 119. 149
- 120. 148 Derek Brown, IB, at Missouri, Oct. 24, 1992
- 121. 147 Ron Kirkland, HB, vs. Kansas, Nov. 6, 1965
 - Tony Davis, IB, vs. UCLA, Sept. 8, 1973 147
 - *Mike Rozier, IB, vs. Miami, Jan. 2, 1984, Orange Bowl 147
- Mike Rozier, IB, at Oklahoma State, Oct. 8, 1983 124. 146
 - 146 Ken Clark, IB, at Iowa State, Nov. 5, 1988
 - 146 DeAngelo Evans, IB, vs. Washington, Sept. 26, 1998
- 127. 145 Bobby Reynolds, HB, at Colorado, Oct. 14, 1950 Joe Orduna, HB, at Oklahoma State, Oct. 26, 1968 145

 - Jarvis Redwine, IB, vs. Florida State, Oct. 4, 1980 145
 - 145 Keith Jones, IB, at Arizona State, Sept. 26, 1987 145 Derek Brown, IB, vs. Kansas State, Oct. 19, 1991
 - 145 Eric Crouch, QB, at Iowa State, Oct. 7, 2000
- 133. 143 John Bordogna, QB, vs. Kansas State, Oct. 11, 1952
 - 143 Derek Brown, IB, at Oklahoma State, Oct. 12, 1991
 - 143 Clinton Childs, IB, vs. Arizona State, Sept. 16, 1995
 - Correll Buckhalter, IB, vs. Louisiana Tech, Aug. 29, 1998 143

137. 138.	141	Mike Rozier, IB, vs. Syracuse, Oct. 1, 1983 Bobby Reynolds, HB, vs. Kansas State, Nov. 11, 1950	202.	125	Lawrence Phillips, IB, vs. West Virginia, Aug. 28, 1994 Doug DuBose, IB, vs. Colorado, Oct. 26, 1985
	141 141	Bob Smith, HB, vs. Kansas, Oct. 31, 1953 Scott Frost, QB, at Missouri, Nov. 8, 1997		125 125	Ken Clark, IB, at Missouri, Oct. 14, 1989 Gerry Gdowski, QB, at Oklahoma State, Oct. 21, 1989
141.	140	Steve Taylor, QB, vs. Oklahoma State, Oct. 15, 1988		125 125	Tommie Frazier, QB, vs. Iowa State, Nov. 13, 1993 Correll Buckhalter, IB, vs. Missouri, Oct. 24, 1998
		al 130-139-Yard Rushing Games (33)		125	Eric Crouch, QB, vs. Colorado, Nov. 24, 2000
142.	139 139	Willie Greenlaw, HB, vs. Kansas, Oct. 29, 1955 Mike Rozier, IB, vs. Missouri, Oct. 23, 1982	209.	125	David Horne, IB, at Oklahoma State, Oct. 19, 2002
	139	Doug DuBose, IB, at Oklahoma State, Oct. 19, 1985	209.	124	Bill Mueller, HB, at Kansas State, Oct. 8, 1949 Jeff Kinney, HB, vs. Oregon, Sept. 11, 1971
	139	Steve Taylor, QB, vs. Florida State, Sept. 6, 1986		124	Jarvis Redwine, IB, vs. Penn State, Sept. 29, 1979
146.	138	Bob Smith, HB, vs. Miami, Oct. 17, 1953		124	Leodis Flowers, IB, vs. Northern Illinois, Sept. 8, 1990
	138	Craig Johnson, IB, vs. Kansas, Oct. 13, 1979		124	Keithen McCant, QB, vs. Missouri, Oct. 13, 1990
	138	Leodis Flowers, IB, vs. Oklahoma State, Oct. 20, 1990	215	124	Calvin Jones, IB, vs. North Texas, Sept. 4, 1993
	138 138	Calvin Jones, IB, vs. Kansas State, Oct. 16, 1993 Lawrence Phillips, IB, vs. Pacific, Sept. 24, 1994	215.	123	Dennis Korinek, HB, at Illinois, Sept. 26, 1953 Ron Kirkland, HB, at Oklahoma State, Nov. 13, 1965
151.		Calvin Jones, IB, at Oklahoma, Nov. 27, 1992		123	I.M. Hipp, IB, at Indiana, Sept. 30, 1978
	137	Lawrence Phillips, IB, at UCLA, Sept. 18, 1993		123	Mike Rozier, IB, at Kansas, Oct. 30, 1982
	137	Eric Crouch, QB, vs. Texas A&M, Nov. 6, 1999		123	Jeff Smith, IB, at UCLA, Sept. 22, 1984
1.55	137	Dahrran Diedrick, IB, at Baylor, Oct. 13, 2001		123	George Achola, IB, vs. Minnesota, Sept. 22, 1990
155.	136	Calvin Jones, IB, at Oklahoma State, Oct. 7, 1993 Dan Alexander, IB, at Texas, Oct. 23, 1999		123 123	Mickey Joseph, QB, at Iowa State, Oct. 27, 1990 DeAngelo Evans, IB, vs. Colorado, Nov. 29, 1996
	136	Correll Buckhalter, IB, vs. Texas, Dec. 4, 1999		123	Scott Frost, QB, vs. Akron, Aug. 30, 1997
	136	Dahrran Diedrick, IB, at Kansas, Nov. 3, 2001		123	Ahman Green, IB, at Kansas, Oct. 25, 1997
159.	135	Joe Orduna, HB, at USC, Sept. 19, 1970		123	Eric Crouch, QB, at Colorado, Nov. 26, 1999
	135	Derek Brown, IB, at Arizona State, Sept. 28, 1991	226.	122	Bob Smith, HB, vs. Colorado, Nov. 14, 1953
	135	Damon Benning, IB, vs. Baylor, Oct. 12, 1996		122	I.M. Hipp, IB, vs. Baylor, Sept. 24, 1977
	135 135	Dan Alexander, IB, vs. Iowa State, Oct. 9, 1999 Dan Alexander, IB, vs. Toyog A & M. Nov. 6, 1999		122 122	Andra Franklin, FB, vs. Oklahoma, Nov. 22, 1980
164.		Dan Alexander, IB, vs. Texas A&M, Nov. 6, 1999 Doug DuBose, IB, at Iowa State, Nov. 3, 1984		122	Andra Franklin, FB, vs. Missouri, Nov. 1, 1980 Steve Taylor, QB, at Arizona State, Sept. 26, 1987
165.		Bill Thornton, HB, vs. Syracuse, Oct. 14, 1961		122	Ken Clark, IB, vs. Arizona State, Sept. 24, 1988
	133	Correll Buckhalter, IB, vs. Kansas, Oct. 17, 1998		122	Gerry Gdowski, QB, at Missouri, Oct. 14, 1989
	133	Dahrran Diedrick, IB, vs. Notre Dame, Sept. 8, 2001		122	David Horne, IB, vs. Kansas, Nov. 9, 2002
168.		Rick Berns, IB, at Colorado, Oct. 21, 1978	234.		Dennis Korinek, HB, vs. Iowa State, Oct. 2, 1954
	132 132	Correll Buckhalter, IB, at Missouri, Sept. 25, 1999		121	Jerry Brown, FB, vs. Iowa State, Oct. 6, 1956 Bill Thornton, HB, at Oklahoma State, Oct. 21, 1961
171.		Eric Crouch, QB, at Baylor, Oct. 13, 2001 Ken Clark, IB, vs. Utah, Sept. 16, 1989		121 121	Roger Craig, IB, vs. Penn State, Sept. 26, 1981
1,1.	130	Tommie Frazier, QB, vs. West Virginia, Aug. 28, 1994		121	Roger Craig, IB, at Oklahoma State, Nov. 7, 1981
	130	DeAngelo Evans, IB, vs. Texas, Dec. 7, 1996		121	Derek Brown, IB, vs. Colorado State, Sept. 14, 1991
	130	Dan Alexander, IB, at Kansas State, Nov. 11, 2000		121	Calvin Jones, IB, vs. Iowa State, Nov. 16, 1991
Indiv	vidua	al 120-129-Yard-Rushing Games (71)	242	121 120	Scott Frost, QB, at Kansas, Oct. 25, 1997 Ben Gregory, HB, vs. Oklahoma State, Nov. 11, 1967
	129		272.	120	Jarvis Redwine, IB, vs. New Mexico State, Oct. 6, 1979
	129	Carroll Zaruba, HB, vs. Colorado, Nov. 14, 1959		120	Tyreese Knox, IB, at Kansas, Oct. 8, 1988
	129	Jeff Moran, IB, vs. Kansas State, Nov. 18, 1972		120	Derek Brown, IB, vs. Minnesota, Sept. 22, 1990
	129	Jarvis Redwine, IB, vs. Missouri, Nov. 1, 1980			
			⊢ Indi	vidu	al 110-119-Vard Rushing Games (49)
	129	Doug DuBose, IB, vs. Florida State, Sept. 7, 1985 Keith Jones IB, vs. South Carolina, Oct. 3, 1987	1		al 110-119-Yard Rushing Games (49) Calvin Jones IR vs. Middle Tennessee St. Sept. 12, 1992
	129	Keith Jones, IB, vs. South Carolina, Oct. 3, 1987	1	119	Calvin Jones, IB, vs. Middle Tennessee St., Sept. 12, 1992
		Keith Jones, IB, vs. South Carolina, Oct. 3, 1987 Calvin Jones, IB, vs. Missouri, Oct. 23, 1993	1		• • • • • • • • • • • • • • • • • • • •
	129 129	Keith Jones, IB, vs. South Carolina, Oct. 3, 1987	1	119 119 119	Calvin Jones, IB, vs. Middle Tennessee St., Sept. 12, 1992 Dan Alexander, IB, vs. Kansas, Nov. 4, 2000
184.	129 129 129 129 128	Keith Jones, IB, vs. South Carolina, Oct. 3, 1987 Calvin Jones, IB, vs. Missouri, Oct. 23, 1993 Ahman Green, IB, at Washington, Sept. 20, 1997 Joel Makovicka, FB, at Washington, Sept. 20, 1997 Rick Berns, IB, vs. Alabama, Sept. 17, 1977	246.	119 119 119 118	Calvin Jones, IB, vs. Middle Tennessee St., Sept. 12, 1992 Dan Alexander, IB, vs. Kansas, Nov. 4, 2000 Judd Davies, FB, at Baylor, Oct. 13, 2001 *Rick Berns, IB, vs. Texas Tech, Dec. 31, 1976, Astro-Bluebonnet Bowl
	129 129 129 129 128 128	Keith Jones, IB, vs. South Carolina, Oct. 3, 1987 Calvin Jones, IB, vs. Missouri, Oct. 23, 1993 Ahman Green, IB, at Washington, Sept. 20, 1997 Joel Makovicka, FB, at Washington, Sept. 20, 1997 Rick Berns, IB, vs. Alabama, Sept. 17, 1977 David Horne, IB, at Texas A&M, Oct. 26, 2002	246.	119 119 119 118	Calvin Jones, IB, vs. Middle Tennessee St., Sept. 12, 1992 Dan Alexander, IB, vs. Kansas, Nov. 4, 2000 Judd Davies, FB, at Baylor, Oct. 13, 2001 *Rick Berns, IB, vs. Texas Tech, Dec. 31, 1976, Astro-Bluebonnet Bowl *Mike Rozier, IB, vs. Louisiana St., Jan. 1, 1983, Orange Bowl
184. 186.	129 129 129 129 128 128 127	Keith Jones, IB, vs. South Carolina, Oct. 3, 1987 Calvin Jones, IB, vs. Missouri, Oct. 23, 1993 Ahman Green, IB, at Washington, Sept. 20, 1997 Joel Makovicka, FB, at Washington, Sept. 20, 1997 Rick Berns, IB, vs. Alabama, Sept. 17, 1977 David Horne, IB, at Texas A&M, Oct. 26, 2002 Dick Davis, FB, vs. Oklahoma, Nov. 25, 1967	246.	119 119 119 118 118	Calvin Jones, IB, vs. Middle Tennessee St., Sept. 12, 1992 Dan Alexander, IB, vs. Kansas, Nov. 4, 2000 Judd Davies, FB, at Baylor, Oct. 13, 2001 *Rick Berns, IB, vs. Texas Tech, Dec. 31, 1976, Astro-Bluebonnet Bowl *Mike Rozier, IB, vs. Louisiana St., Jan. 1, 1983, Orange Bowl Keith Jones, IB, vs. Utah State, Sept. 5, 1987
	129 129 129 129 128 128 127 127	Keith Jones, IB, vs. South Carolina, Oct. 3, 1987 Calvin Jones, IB, vs. Missouri, Oct. 23, 1993 Ahman Green, IB, at Washington, Sept. 20, 1997 Joel Makovicka, FB, at Washington, Sept. 20, 1997 Rick Berns, IB, vs. Alabama, Sept. 17, 1977 David Horne, IB, at Texas A&M, Oct. 26, 2002 Dick Davis, FB, vs. Oklahoma, Nov. 25, 1967 Jeff Kinney, HB, at Oklahoma, Nov. 22, 1969	246.	119 119 119 118 118 118	Calvin Jones, IB, vs. Middle Tennessee St., Sept. 12, 1992 Dan Alexander, IB, vs. Kansas, Nov. 4, 2000 Judd Davies, FB, at Baylor, Oct. 13, 2001 *Rick Berns, IB, vs. Texas Tech, Dec. 31, 1976, Astro-Bluebonnet Bowl *Mike Rozier, IB, vs. Louisiana St., Jan. 1, 1983, Orange Bowl Keith Jones, IB, vs. Utah State, Sept. 5, 1987 Tyreese Knox, IB, vs. Iowa State, Nov. 7, 1987
	129 129 129 129 128 128 127 127	Keith Jones, IB, vs. South Carolina, Oct. 3, 1987 Calvin Jones, IB, vs. Missouri, Oct. 23, 1993 Ahman Green, IB, at Washington, Sept. 20, 1997 Joel Makovicka, FB, at Washington, Sept. 20, 1997 Rick Berns, IB, vs. Alabama, Sept. 17, 1977 David Horne, IB, at Texas A&M, Oct. 26, 2002 Dick Davis, FB, vs. Oklahoma, Nov. 25, 1967 Jeff Kinney, HB, at Oklahoma, Nov. 22, 1969 Rick Berns, IB, at Colorado, Oct. 9, 1976	246.	119 119 119 118 118	Calvin Jones, IB, vs. Middle Tennessee St., Sept. 12, 1992 Dan Alexander, IB, vs. Kansas, Nov. 4, 2000 Judd Davies, FB, at Baylor, Oct. 13, 2001 *Rick Berns, IB, vs. Texas Tech, Dec. 31, 1976, Astro-Bluebonnet Bowl *Mike Rozier, IB, vs. Louisiana St., Jan. 1, 1983, Orange Bowl Keith Jones, IB, vs. Utah State, Sept. 5, 1987 Tyreese Knox, IB, vs. Iowa State, Nov. 7, 1987 Leodis Flowers, IB, vs. Iowa State, Oct. 28, 1989
	129 129 129 129 128 128 127 127	Keith Jones, IB, vs. South Carolina, Oct. 3, 1987 Calvin Jones, IB, vs. Missouri, Oct. 23, 1993 Ahman Green, IB, at Washington, Sept. 20, 1997 Joel Makovicka, FB, at Washington, Sept. 20, 1997 Rick Berns, IB, vs. Alabama, Sept. 17, 1977 David Horne, IB, at Texas A&M, Oct. 26, 2002 Dick Davis, FB, vs. Oklahoma, Nov. 25, 1967 Jeff Kinney, HB, at Oklahoma, Nov. 22, 1969	246.	119 119 119 118 118 118 118	Calvin Jones, IB, vs. Middle Tennessee St., Sept. 12, 1992 Dan Alexander, IB, vs. Kansas, Nov. 4, 2000 Judd Davies, FB, at Baylor, Oct. 13, 2001 *Rick Berns, IB, vs. Texas Tech, Dec. 31, 1976, Astro-Bluebonnet Bowl *Mike Rozier, IB, vs. Louisiana St., Jan. 1, 1983, Orange Bowl Keith Jones, IB, vs. Utah State, Sept. 5, 1987 Tyreese Knox, IB, vs. Iowa State, Nov. 7, 1987
	129 129 129 128 128 127 127 127 127 127 127	Keith Jones, IB, vs. South Carolina, Oct. 3, 1987 Calvin Jones, IB, vs. Missouri, Oct. 23, 1993 Ahman Green, IB, at Washington, Sept. 20, 1997 Joel Makovicka, FB, at Washington, Sept. 20, 1997 Rick Berns, IB, vs. Alabama, Sept. 17, 1977 David Horne, IB, at Texas A&M, Oct. 26, 2002 Dick Davis, FB, vs. Oklahoma, Nov. 25, 1967 Jeff Kinney, HB, at Oklahoma, Nov. 22, 1969 Rick Berns, IB, at Colorado, Oct. 9, 1976 Mike Rozier, IB, vs. Iowa, Sept. 11, 1982 Roger Craig, IB, at Hawaii, Dec. 4, 1982 Tyreese Knox, IB, vs. Missouri, Oct. 18, 1986	246.	119 119 119 118 118 118 118 118 118 118	Calvin Jones, IB, vs. Middle Tennessee St., Sept. 12, 1992 Dan Alexander, IB, vs. Kansas, Nov. 4, 2000 Judd Davies, FB, at Baylor, Oct. 13, 2001 *Rick Berns, IB, vs. Texas Tech, Dec. 31, 1976, Astro-Bluebonnet Bowl *Mike Rozier, IB, vs. Louisiana St., Jan. 1, 1983, Orange Bowl Keith Jones, IB, vs. Utah State, Sept. 5, 1987 Tyreese Knox, IB, vs. Iowa State, Nov. 7, 1987 Leodis Flowers, IB, vs. Iowa State, Oct. 28, 1989 Derek Brown, IB, vs. Missouri, Oct. 26, 1991 Calvin Jones, IB, vs. Oklahoma, Nov. 29, 1991 Monte Anthony, IB, at Oklahoma State, Oct. 18, 1975
	129 129 129 128 128 127 127 127 127 127 127	Keith Jones, IB, vs. South Carolina, Oct. 3, 1987 Calvin Jones, IB, vs. Missouri, Oct. 23, 1993 Ahman Green, IB, at Washington, Sept. 20, 1997 Joel Makovicka, FB, at Washington, Sept. 20, 1997 Rick Berns, IB, vs. Alabama, Sept. 17, 1977 David Horne, IB, at Texas A&M, Oct. 26, 2002 Dick Davis, FB, vs. Oklahoma, Nov. 25, 1967 Jeff Kinney, HB, at Oklahoma, Nov. 22, 1969 Rick Berns, IB, at Colorado, Oct. 9, 1976 Mike Rozier, IB, vs. Iowa, Sept. 11, 1982 Roger Craig, IB, at Hawaii, Dec. 4, 1982 Tyreese Knox, IB, vs. Missouri, Oct. 18, 1986 Damon Benning, IB, vs. Texas Tech, Sept. 11, 1993	246.249.	119 119 119 118 118 118 118 118 118 117 117	Calvin Jones, IB, vs. Middle Tennessee St., Sept. 12, 1992 Dan Alexander, IB, vs. Kansas, Nov. 4, 2000 Judd Davies, FB, at Baylor, Oct. 13, 2001 *Rick Berns, IB, vs. Texas Tech, Dec. 31, 1976, Astro-Bluebonnet Bowl *Mike Rozier, IB, vs. Louisiana St., Jan. 1, 1983, Orange Bowl Keith Jones, IB, vs. Utah State, Sept. 5, 1987 Tyreese Knox, IB, vs. Iowa State, Nov. 7, 1987 Leodis Flowers, IB, vs. Iowa State, Oct. 28, 1989 Derek Brown, IB, vs. Missouri, Oct. 26, 1991 Calvin Jones, IB, vs. Oklahoma, Nov. 29, 1991 Monte Anthony, IB, at Oklahoma State, Oct. 18, 1975 Doug DuBose, IB, at Kansas, Nov. 16, 1984
	129 129 129 128 128 127 127 127 127 127 127 127	Keith Jones, IB, vs. South Carolina, Oct. 3, 1987 Calvin Jones, IB, vs. Missouri, Oct. 23, 1993 Ahman Green, IB, at Washington, Sept. 20, 1997 Joel Makovicka, FB, at Washington, Sept. 20, 1997 Rick Berns, IB, vs. Alabama, Sept. 17, 1977 David Horne, IB, at Texas A&M, Oct. 26, 2002 Dick Davis, FB, vs. Oklahoma, Nov. 25, 1967 Jeff Kinney, HB, at Oklahoma, Nov. 22, 1969 Rick Berns, IB, at Colorado, Oct. 9, 1976 Mike Rozier, IB, vs. Iowa, Sept. 11, 1982 Roger Craig, IB, at Hawaii, Dec. 4, 1982 Tyreese Knox, IB, vs. Missouri, Oct. 18, 1986 Damon Benning, IB, vs. Texas Tech, Sept. 11, 1993 Correll Buckhalter, IB, vs. Iowa State, Oct. 9, 1999	246.249.	119 119 118 118 118 118 118 118 117 117	Calvin Jones, IB, vs. Middle Tennessee St., Sept. 12, 1992 Dan Alexander, IB, vs. Kansas, Nov. 4, 2000 Judd Davies, FB, at Baylor, Oct. 13, 2001 *Rick Berns, IB, vs. Texas Tech, Dec. 31, 1976, Astro-Bluebonnet Bowl *Mike Rozier, IB, vs. Louisiana St., Jan. 1, 1983, Orange Bowl Keith Jones, IB, vs. Utah State, Sept. 5, 1987 Tyreese Knox, IB, vs. Iowa State, Nov. 7, 1987 Leodis Flowers, IB, vs. Iowa State, Oct. 28, 1989 Derek Brown, IB, vs. Missouri, Oct. 26, 1991 Calvin Jones, IB, vs. Oklahoma, Nov. 29, 1991 Monte Anthony, IB, at Oklahoma State, Oct. 18, 1975 Doug DuBose, IB, at Kansas, Nov. 16, 1984 Keith Jones, IB, at Kansas, Nov. 15, 1986
186.	129 129 129 128 128 127 127 127 127 127 127 127 127	Keith Jones, IB, vs. South Carolina, Oct. 3, 1987 Calvin Jones, IB, vs. Missouri, Oct. 23, 1993 Ahman Green, IB, at Washington, Sept. 20, 1997 Joel Makovicka, FB, at Washington, Sept. 20, 1997 Rick Berns, IB, vs. Alabama, Sept. 17, 1977 David Horne, IB, at Texas A&M, Oct. 26, 2002 Dick Davis, FB, vs. Oklahoma, Nov. 25, 1967 Jeff Kinney, HB, at Oklahoma, Nov. 22, 1969 Rick Berns, IB, at Colorado, Oct. 9, 1976 Mike Rozier, IB, vs. Iowa, Sept. 11, 1982 Roger Craig, IB, at Hawaii, Dec. 4, 1982 Tyreese Knox, IB, vs. Missouri, Oct. 18, 1986 Damon Benning, IB, vs. Texas Tech, Sept. 11, 1993 Correll Buckhalter, IB, vs. Iowa State, Oct. 9, 1999 Eric Crouch, QB, vs. Kansas, Nov. 4, 2000	246.249.	119 119 118 118 118 118 118 118 117 117 117	Calvin Jones, IB, vs. Middle Tennessee St., Sept. 12, 1992 Dan Alexander, IB, vs. Kansas, Nov. 4, 2000 Judd Davies, FB, at Baylor, Oct. 13, 2001 *Rick Berns, IB, vs. Texas Tech, Dec. 31, 1976, Astro-Bluebonnet Bowl *Mike Rozier, IB, vs. Louisiana St., Jan. 1, 1983, Orange Bowl Keith Jones, IB, vs. Utah State, Sept. 5, 1987 Tyreese Knox, IB, vs. Iowa State, Nov. 7, 1987 Leodis Flowers, IB, vs. Iowa State, Oct. 28, 1989 Derek Brown, IB, vs. Missouri, Oct. 26, 1991 Calvin Jones, IB, vs. Oklahoma, Nov. 29, 1991 Monte Anthony, IB, at Oklahoma State, Oct. 18, 1975 Doug DuBose, IB, at Kansas, Nov. 16, 1984 Keith Jones, IB, at Kansas, Nov. 15, 1986 Lawrence Phillips, IB, at Kansas State, Oct. 15, 1994
	129 129 129 128 128 127 127 127 127 127 127 127 127 127	Keith Jones, IB, vs. South Carolina, Oct. 3, 1987 Calvin Jones, IB, vs. Missouri, Oct. 23, 1993 Ahman Green, IB, at Washington, Sept. 20, 1997 Joel Makovicka, FB, at Washington, Sept. 20, 1997 Rick Berns, IB, vs. Alabama, Sept. 17, 1977 David Horne, IB, at Texas A&M, Oct. 26, 2002 Dick Davis, FB, vs. Oklahoma, Nov. 25, 1967 Jeff Kinney, HB, at Oklahoma, Nov. 22, 1969 Rick Berns, IB, at Colorado, Oct. 9, 1976 Mike Rozier, IB, vs. Iowa, Sept. 11, 1982 Roger Craig, IB, at Hawaii, Dec. 4, 1982 Tyreese Knox, IB, vs. Missouri, Oct. 18, 1986 Damon Benning, IB, vs. Texas Tech, Sept. 11, 1993 Correll Buckhalter, IB, vs. Iowa State, Oct. 9, 1999 Eric Crouch, QB, vs. Kansas, Nov. 4, 2000 Carroll Zaruba, HB, vs. Kansas State, Oct. 8, 1959	246.249.256.	119 119 118 118 118 118 118 118 117 117 117 117	Calvin Jones, IB, vs. Middle Tennessee St., Sept. 12, 1992 Dan Alexander, IB, vs. Kansas, Nov. 4, 2000 Judd Davies, FB, at Baylor, Oct. 13, 2001 *Rick Berns, IB, vs. Texas Tech, Dec. 31, 1976, Astro-Bluebonnet Bowl *Mike Rozier, IB, vs. Louisiana St., Jan. 1, 1983, Orange Bowl Keith Jones, IB, vs. Utah State, Sept. 5, 1987 Tyreese Knox, IB, vs. Iowa State, Nov. 7, 1987 Leodis Flowers, IB, vs. Iowa State, Oct. 28, 1989 Derek Brown, IB, vs. Missouri, Oct. 26, 1991 Calvin Jones, IB, vs. Oklahoma, Nov. 29, 1991 Monte Anthony, IB, at Oklahoma State, Oct. 18, 1975 Doug DuBose, IB, at Kansas, Nov. 16, 1984 Keith Jones, IB, at Kansas, Nov. 15, 1986 Lawrence Phillips, IB, at Kansas State, Oct. 15, 1994 Correll Buckhalter, IB, vs. San Jose State, Sept. 2, 2000
186.	129 129 129 128 128 127 127 127 127 127 127 127 127	Keith Jones, IB, vs. South Carolina, Oct. 3, 1987 Calvin Jones, IB, vs. Missouri, Oct. 23, 1993 Ahman Green, IB, at Washington, Sept. 20, 1997 Joel Makovicka, FB, at Washington, Sept. 20, 1997 Rick Berns, IB, vs. Alabama, Sept. 17, 1977 David Horne, IB, at Texas A&M, Oct. 26, 2002 Dick Davis, FB, vs. Oklahoma, Nov. 25, 1967 Jeff Kinney, HB, at Oklahoma, Nov. 22, 1969 Rick Berns, IB, at Colorado, Oct. 9, 1976 Mike Rozier, IB, vs. Iowa, Sept. 11, 1982 Roger Craig, IB, at Hawaii, Dec. 4, 1982 Tyreese Knox, IB, vs. Missouri, Oct. 18, 1986 Damon Benning, IB, vs. Texas Tech, Sept. 11, 1993 Correll Buckhalter, IB, vs. Iowa State, Oct. 9, 1999 Eric Crouch, QB, vs. Kansas, Nov. 4, 2000	246.249.	119 119 118 118 118 118 118 118 117 117 117 117	Calvin Jones, IB, vs. Middle Tennessee St., Sept. 12, 1992 Dan Alexander, IB, vs. Kansas, Nov. 4, 2000 Judd Davies, FB, at Baylor, Oct. 13, 2001 *Rick Berns, IB, vs. Texas Tech, Dec. 31, 1976, Astro-Bluebonnet Bowl *Mike Rozier, IB, vs. Louisiana St., Jan. 1, 1983, Orange Bowl Keith Jones, IB, vs. Utah State, Sept. 5, 1987 Tyreese Knox, IB, vs. Iowa State, Nov. 7, 1987 Leodis Flowers, IB, vs. Iowa State, Oct. 28, 1989 Derek Brown, IB, vs. Missouri, Oct. 26, 1991 Calvin Jones, IB, vs. Oklahoma, Nov. 29, 1991 Monte Anthony, IB, at Oklahoma State, Oct. 18, 1975 Doug DuBose, IB, at Kansas, Nov. 16, 1984 Keith Jones, IB, at Kansas, Nov. 15, 1986 Lawrence Phillips, IB, at Kansas State, Oct. 15, 1994
186.	129 129 129 128 128 127 127 127 127 127 127 127 127 126 126	Keith Jones, IB, vs. South Carolina, Oct. 3, 1987 Calvin Jones, IB, vs. Missouri, Oct. 23, 1993 Ahman Green, IB, at Washington, Sept. 20, 1997 Joel Makovicka, FB, at Washington, Sept. 20, 1997 Rick Berns, IB, vs. Alabama, Sept. 17, 1977 David Horne, IB, at Texas A&M, Oct. 26, 2002 Dick Davis, FB, vs. Oklahoma, Nov. 25, 1967 Jeff Kinney, HB, at Oklahoma, Nov. 22, 1969 Rick Berns, IB, at Colorado, Oct. 9, 1976 Mike Rozier, IB, vs. Iowa, Sept. 11, 1982 Roger Craig, IB, at Hawaii, Dec. 4, 1982 Tyreese Knox, IB, vs. Missouri, Oct. 18, 1986 Damon Benning, IB, vs. Texas Tech, Sept. 11, 1993 Correll Buckhalter, IB, vs. Iowa State, Oct. 9, 1999 Eric Crouch, QB, vs. Kansas, Nov. 4, 2000 Carroll Zaruba, HB, vs. Kansas State, Oct. 8, 1959 Rudy Johnson, HB, at Missouri, Nov. 2, 1963	246.249.256.	119 119 118 118 118 118 118 118 117 117 117 117	Calvin Jones, IB, vs. Middle Tennessee St., Sept. 12, 1992 Dan Alexander, IB, vs. Kansas, Nov. 4, 2000 Judd Davies, FB, at Baylor, Oct. 13, 2001 *Rick Berns, IB, vs. Texas Tech, Dec. 31, 1976, Astro-Bluebonnet Bowl *Mike Rozier, IB, vs. Louisiana St., Jan. 1, 1983, Orange Bowl Keith Jones, IB, vs. Utah State, Sept. 5, 1987 Tyreese Knox, IB, vs. Iowa State, Nov. 7, 1987 Leodis Flowers, IB, vs. Iowa State, Oct. 28, 1989 Derek Brown, IB, vs. Missouri, Oct. 26, 1991 Calvin Jones, IB, vs. Oklahoma, Nov. 29, 1991 Monte Anthony, IB, at Oklahoma State, Oct. 18, 1975 Doug DuBose, IB, at Kansas, Nov. 16, 1984 Keith Jones, IB, at Kansas, Nov. 15, 1986 Lawrence Phillips, IB, at Kansas State, Oct. 15, 1994 Correll Buckhalter, IB, vs. San Jose State, Sept. 2, 2000 Jeff Kinney, HB, at Iowa State, Nov. 7, 1970 Steve Taylor, QB, vs. Arizona State, Sept. 24, 1988 Correll Buckhalter, IB, at Kansas, Oct. 30, 1999
186.	129 129 129 129 128 128 127 127 127 127 127 127 127 127 127 126 126 126	Keith Jones, IB, vs. South Carolina, Oct. 3, 1987 Calvin Jones, IB, vs. Missouri, Oct. 23, 1993 Ahman Green, IB, at Washington, Sept. 20, 1997 Joel Makovicka, FB, at Washington, Sept. 20, 1997 Rick Berns, IB, vs. Alabama, Sept. 17, 1977 David Horne, IB, at Texas A&M, Oct. 26, 2002 Dick Davis, FB, vs. Oklahoma, Nov. 25, 1967 Jeff Kinney, HB, at Oklahoma, Nov. 22, 1969 Rick Berns, IB, at Colorado, Oct. 9, 1976 Mike Rozier, IB, vs. Iowa, Sept. 11, 1982 Roger Craig, IB, at Hawaii, Dec. 4, 1982 Tyreese Knox, IB, vs. Missouri, Oct. 18, 1986 Damon Benning, IB, vs. Texas Tech, Sept. 11, 1993 Correll Buckhalter, IB, vs. Iowa State, Oct. 9, 1999 Eric Crouch, QB, vs. Kansas, Nov. 4, 2000 Carroll Zaruba, HB, vs. Kansas State, Oct. 8, 1959 Rudy Johnson, HB, at Missouri, Nov. 2, 1963 *Tony Davis, FB, vs. Florida, Dec. 31, 1974, Sugar Bowl	246.249.256.	119 119 118 118 118 118 118 117 117 117 117 116 116 116	Calvin Jones, IB, vs. Middle Tennessee St., Sept. 12, 1992 Dan Alexander, IB, vs. Kansas, Nov. 4, 2000 Judd Davies, FB, at Baylor, Oct. 13, 2001 *Rick Berns, IB, vs. Texas Tech, Dec. 31, 1976, Astro-Bluebonnet Bowl *Mike Rozier, IB, vs. Louisiana St., Jan. 1, 1983, Orange Bowl Keith Jones, IB, vs. Utah State, Sept. 5, 1987 Tyreese Knox, IB, vs. Iowa State, Nov. 7, 1987 Leodis Flowers, IB, vs. Iowa State, Oct. 28, 1989 Derek Brown, IB, vs. Missouri, Oct. 26, 1991 Calvin Jones, IB, vs. Oklahoma, Nov. 29, 1991 Monte Anthony, IB, at Oklahoma State, Oct. 18, 1975 Doug DuBose, IB, at Kansas, Nov. 16, 1984 Keith Jones, IB, at Kansas, Nov. 15, 1986 Lawrence Phillips, IB, at Kansas State, Oct. 15, 1994 Correll Buckhalter, IB, vs. San Jose State, Sept. 2, 2000 Jeff Kinney, HB, at Iowa State, Nov. 7, 1970 Steve Taylor, QB, vs. Arizona State, Sept. 24, 1988

100-Yard Rushing Games

- Doug DuBose, IB, vs. Iowa State, Nov. 9, 1985 266. 114 114 *Eric Crouch, OB, vs. Miami, Jan. 3, 2002 (Rose Bowl) 113 Bob Smith, HB, at Iowa State, Nov. 7, 1953 268.
 - 113 Rick Berns, IB, vs. Oklahoma, Nov. 11, 1978 113 Tom Rathman, FB, vs. Florida State, Sept. 7, 1985

 - 113 Terry Rodgers, IB, vs. Arizona State, Sept. 24, 1988
 - 113 Ahman Green, IB, vs. Central Florida, Sept. 13, 1997
 - Dan Alexander, IB, vs. Iowa, Sept. 23, 2000 113
- Dan Alexander, IB, at Texas Tech, Oct. 14, 2000 113 275. 112 Nick Adduci, FB, vs. Colorado, Nov. 19, 1949
 - 112 Joe Orduna, HB, at Colorado, Nov. 16, 1968

 - 112 Jeff Quinn, OB, vs. Utah State, Sept. 15, 1979
 - 112 Leodis Flowers, IB, at Kansas State, Oct. 6, 1990
 - Ahman Green, IB, vs. Pacific, Sept. 23, 1995 112
 - Dan Alexander, IB, at Notre Dame, Sept. 9, 2000 112
- Willie Ross, HB, at Kansas, Nov. 10, 1962 281. 111
 - Tony Davis, IB, at Oklahoma State, Oct. 27, 1973 111
 - 111 Tony Davis, IB, at Kansas State, Nov. 17, 1973
 - 111 Monte Anthony, IB, vs. Northwestern, Sept. 28, 1974
 - 111 Kenny Brown, WB, at Oklahoma State, Oct. 20, 1979
 - 111 Mike Rozier, IB, at Hawaii, Dec. 4, 1982
 - Leodis Flowers, IB, vs. Missouri, Oct. 13, 1990 111
 - 111 Calvin Jones, IB, vs. Arizona State, Sept. 26, 1992
 - 111 Ahman Green, IB, vs. Arizona State, Sept. 16, 1995
- 111 Jammal Lord, QB, at Penn State, Sept. 14, 2002
- 291. 110 Ron Clark, HB, at Minnesota, Sept. 25, 1954
 - 110 Lawrence Phillips, IB, at Missouri, Oct. 22, 1994
 - 110 Dan Alexander, IB, at Iowa State, Nov. 7, 1998
 - Eric Crouch, QB, vs. Missouri, Sept. 30, 2000

Individual 100-109-Yard Rushing Games (80)

- Bobby Reynolds, HB, vs. Iowa State, Nov. 18, 1950 295. 109
 - 109 John Bordogna, OB, vs. Penn State, Oct. 13, 1951
 - 109 Doug Thomas, HB, at Missouri, Oct. 26, 1957

 - 109 Ben Gregory, HB, at Oklahoma, Nov. 24, 1966
 - Dick Davis, FB, vs. Minnesota, Sept. 30, 1967 109
 - 109 Tony Davis, IB, at Missouri, Oct. 13, 1973
 - 109 Monte Anthony, IB, vs. Miami, Oct. 2, 1976 109 Craig Johnson, IB, at Kansas, Oct. 11, 1980

 - 109 Doug DuBose, IB, vs. Kansas, Nov. 16, 1985
 - 109 Keith Jones, IB, vs. Kansas State, Nov. 1, 1986 109 Ahman Green, IB, vs. Kansas State, Oct. 21, 1995
- 108 Nick Adduci, FB, vs. Kansas State, Nov. 11, 1950 306.
 - *Dennis Claridge, QB, vs. Auburn, Jan. 1, 1964, Orange Bowl 108
 - Jeff Kinney, HB, vs. Missouri, Oct. 10, 1970
 - 108 Tom Rathman, FB, vs. Wyoming, Sept. 8, 1984
 - 108 Tyreese Knox, IB, at Kansas State, Oct. 22, 1988
 - 108 Eric Crouch, QB, vs. Texas, Oct. 31, 1998
 - 108 Eric Crouch, QB, at Kansas State, Nov. 14, 1998
 - 108 *Dan Alexander, IB, vs. Tennessee, Jan. 2, 2000, Fiesta Bowl
 - 108 Dahrran Diedrick, IB, vs. Kansas State, Nov. 10, 2001
- 315. 107 Monte Anthony, IB, vs. Kansas State, Oct. 16, 1975
 - 107 Rick Berns, IB, vs. Kansas, Nov. 12, 1977
 - 107 Doug DuBose, IB, at Syracuse, Sept. 29, 1984
 - 107 Calvin Jones, IB, vs. Kansas, Nov. 7, 1992
 - 107 Dahrran Diedrick, IB, vs. Iowa State, Oct. 6, 2001
 - 107 Dahrran Diedrick, IB, vs. Kansas, Nov. 9, 2002
- Dick Davis, FB, at Texas Christian, Oct. 28, 1967 321. 106
 - 106 Tony Davis, IB, vs. North Carolina St., Sept. 22, 1973
 - 106 *Tony Davis, IB, vs. Texas, Jan. 1, 1974, Cotton Bowl 106 John O'Leary, IB, vs. Miami, Oct. 4, 1975
 - 106 Dave Gillespie, IB, vs. Colorado, Oct. 25, 1975
 - 106 Eric Crouch, QB, vs. Kansas State, Nov. 10, 2001
- 327. 105 Bill Mueller, HB, vs. South Dakota, Sept. 24, 1949

- 105 Joe Orduna, HB, vs. Kansas State, Nov. 14, 1970
- 105 Craig Johnson, IB, vs. Oklahoma State, Oct. 18, 1980
- Mike Rozier, IB, at Oklahoma, Nov. 21, 1981 105
- Derek Brown, IB, vs. Utah, Sept. 5, 1992 105
- 105 DeAngelo Evans, IB, vs. Baylor, Oct. 12, 1996
- Ahman Green, IB, vs. Oklahoma, Nov. 1, 1997 105
- 105 Correll Buckhalter, IB, at Texas Tech, Oct. 14, 2000
- 105 Eric Crouch, OB, vs. Texas Tech, Oct. 20, 2001
- 336. 104 Rudy Johnson, HB, vs. Air Force, Oct. 12, 1963
 - 104 Harry Wilson, HB, Oklahoma State, Nov. 12, 1966
 - 104 Jeff Kinney, HB, vs. Kansas, Oct. 16, 1971
 - 104 Gary Dixon, HB, vs. Kansas, Oct. 16, 1971
 - 104 Andra Franklin, FB, at Iowa State, Nov. 15, 1980
 - 104 Doug DuBose, IB, at UCLA, Sept. 22, 1984
 - Dan Alexander, IB, vs. Baylor, Oct. 21, 2000
 - 104 Eric Crouch, QB, vs. Iowa State, Oct. 6, 2001
- 344. 103 George Cifra, FB, vs. Iowa State, Oct. 4, 1952
 - 103 Willie Ross, HB, at Kansas State, Oct. 7, 1961

 - 103 Mike Rozier, IB, at Iowa State, Nov. 13, 1982
 - 103 Keith Jones, IB, at South Carolina, Oct. 4, 1986
 - Lawrence Phillips, IB, vs. Colorado, Oct. 29, 1994
 - 103 Eric Crouch, QB, at Oklahoma, Oct. 28, 2000

103 Jammal Lord, QB, vs. Arizona State, Aug. 24, 2002

- 351. 102 Willie Greenlaw, HB, vs. Colorado, Nov. 12, 1955
 - 102 Harry Wilson, HB, at Iowa State, Oct. 1, 1966
 - 102 Tim Wurth, IB, at Iowa State, Oct. 7, 1978
 - Craig Johnson, IB, at Kansas State, Nov. 10, 1979
 - 102 Mike Rozier, IB, at Oklahoma State, Nov. 7, 1981
 - 102 Roger Craig, IB, vs. Oklahoma, Nov. 26, 1982
 - 102 *Doug DuBose, IB, vs. Louisiana St., Jan. 1, 1985, Sugar Bowl
 - 102 Bryan Carpenter, FB, vs. Utah, Sept. 16, 1989
- 359. 101 Tom Carodine, HB, vs. Texas Christian, Sept. 29, 1951
 - 101 Craig Johnson, IB, at Kansas State, Oct. 6, 1951
 - 101 Calvin Jones, IB, vs. Colorado, Oct. 31, 1992
 - Joel Makovicka, FB, vs. Oklahoma, Nov. 1, 1997 101
- 363. 100 Ron Clark, HB, at Kansas, Nov. 6, 1954
 - 100 Jerry Brown, FB, vs. Baylor, Nov. 17, 1956
 - 100 Bill Thornton, HB, at Kansas State, Oct. 7, 1961
 - 100 Bill Olds, FB, vs. Texas A&M, Sept. 25, 1971
 - John O'Leary, IB, at Kansas State, Nov. 17, 1973
 - Turner Gill, QB, at Minnesota, Sept. 17, 1983 100
 - Tyreese Knox, IB, vs. Kansas State, Oct. 24, 1987 100
 - 100 Ken Clark, IB, at Minnesota, Sept. 23, 1989
 - 100 Derek Brown, IB, vs. Washington, Sept. 21, 1991
 - 100 Keithen McCant, QB, vs. Kansas State, Oct. 19, 1991
 - 100 Correll Buckhalter, IB, vs. Iowa, Sept. 23, 2000
- 374. 100 Correll Buckhalter, IB, vs. Kansas, Nov. 4, 2000

The Progression of Nebraska's Rushing Record

Yards Player, Pos., Opp., Date (Games Held, Includes Bowls)

- 294 Calvin Jones, IB, at Kansas, Nov. 9, 1991 (132)
- 285 Mike Rozier, IB, vs. Kansas, Nov. 12, 1983 (97)
- 255 Rick Berns, IB, vs. Missouri, Nov. 18, 1978 (61)
- 254 I.M. Hipp, IB, vs. Indiana, Oct. 1, 1977 (19)
- 211 Rick Berns, IB, vs. Hawaii, Dec. 4, 1976 (5)
- 204 Frank Solich, FB, at Air Force, Sept. 25, 1965 (136)
- 187 Bobby Reynolds, HB, vs. Indiana, Sept. 30, 1950 (154)
- 124 Bill Mueller, HB, at Kansas State, Oct. 8, 1949 (7)
- Bill Mueller, HB, vs. South Dakota, Sept. 24, 1949 (2)

100-Yard Rushing Games by Player

Pla	<u>yer</u>	Total	<u>200+</u>	Bowl
1.	Mike Rozier, IB, 1981-83	26	7	2
2.	Ahman Green, IB, 1995-97	20	4	1
3.	Eric Crouch, QB, 1998-2001	17	0	1
4.	Calvin Jones, IB, 1991-93	16	2	0
5.	Lawrence Phillips, IB, 1993-95	15	2	1
6.	Doug DuBose, IB, 1984-85	14	0	1

	Dan Alexander, IB, 1997-2000	14	2	2
8.	Derek Brown, IB, 1990-92	12	0	0
	Ken Clark, IB, 1987-89	12	2	0
10.	Correll Buckhalter, IB, 1998-2000	11	0	0
11.	I.M. Hipp, IB, 1976-78	10	2	0
	Keith Jones, IB, 1984-87	10	2	0
	Jarvis Redwine, IB, 1979-80	10	1	0
14.	Rick Berns, IB, 1976-78	9	2	1
	Bobby Reynolds, HB, 1950-52	9	0	0
16.	Dahrran Diedrick, IB, 1999-2002	8	0	0
17.	Roger Craig, IB, 1980-82	7	0	0
	Tony Davis, IB/FB, 1973-75	7	0	2
	Leodis Flowers, IB, 1988-90	7	0	0
20.	Jeff Kinney, HB, 1969-71	6	0	0
	Craig Johnson, IB, 1978-80	6	0	0
	Tyreese Knox, IB, 1986-88	6	0	0
	Steve Taylor, QB, 1985-88	6	0	0

Consecutive 100-Yard Games, Season

No. Player, Year

- 11* Mike Rozier, IB, 1983 (includes four straight 200-yard games)
- 11 Lawrence Phillips, IB, 1994
- 11* Ahman Green, IB, 1997 (includes three straight 200-yard games)
- 8 Bobby Reynolds, HB, 1950
- 7 Derek Brown, IB, 1991
- 6 Mike Rozier, IB, 1982 (includes two straight 200-yard games)
- 5 Leodis Flowers, IB, 1990
- 5 I.M. Hipp, IB, 1977 (includes two straight 200-yard games)
- 4 Eric Crouch, QB, 2001
- 4 Doug DuBose, IB, 1984
- 3 Bob Smith, HB, 1953
- 3 Bill Thornton, FB, 1961
- 3 Rick Berns, IB, 1976-77
- 3 Jarvis Redwine, IB, 1979, 1980 (two total times)
- 3 Jeff Smith, IB, 1984
- 3 Doug DuBose, IB, 1985
- 3 Gerry Gdowski, QB, 1989
- 3 Ken Clark, IB, 1989
- 3 Calvin Jones, IB, 1991, 1993 (three total times)
- 3 Ahman Green, IB, 1995
- 3 Dan Alexander, IB, 2000
- 3 Eric Crouch, QB, 2001
- 3 Dahrran Diedrick, IB, 2001

▶ Nebraska Individual Offensive Records

Quadruple 100-Yard Games

 Thunder Collins, IB, (165), Dahrran Diedrick, IB, (137), Eric Crouch, QB, (132), Judd Davies, FB, (119) at Baylor, Oct. 13, 2001

▶ NebraskaIndividualOffensiveRecords

Triple 100-Yard Games

- Ken Clark, IB, (122), Steve Taylor, QB, (116), Terry Rodgers, IB, (113) vs. Arizona State, Sept. 24, 1988
- Eric Crouch, QB, (127), Dan Alexander, IB, (119), Correll Buckhalter, IB, (100) vs. Kansas, Nov. 4, 2000
- 3. Thunder Collins, IB, (165), Dahrran Diedrick, IB, (137), Eric Crouch, QB, (132), Judd Davies, FB, (119) at Baylor, Oct. 13, 2001

▶ NebraskaIndividualOffensiveRecords

Double 100-Yard Games

Double 100-Yard Game Breakdown

Total Games: 58 (55 by two players, 2 by three players and 1 by four players; 13 under Coach Solich, including 1 by four players and 1 by three players; Huskers are 13-0 under Solich when two or more players rush for 100 yards)

Last Time: vs. Kansas, Nov. 9, 2002; David Horne, IB, (122), Dahrran Diedrick, IB, (107)

First Time: vs. Missouri, Nov. 4, 1950, Bobby Reynolds, HB, (175) Ron Clark, HB, (129)

Total Double 100-Yard Games vs. Big 12: 40 (1 triple, 1 quadruple)
Total Double 100-Yard Games vs. non-conference: 18 (1 triple)
Total Double 100-Yard Games in Bowl Games: 1

Double 100-Yard Game Record: 58-0 (38 Home, 18 Away, 2 Neutral) **Most Double 100-Yard Games Against Opponent:** 9 vs. Iowa State **Most Common Double 100-Yard Game Combo:** Dan Alexander, IB, and Correll Buckhalter, IB (5 times, 2 in 1999, 3 in 2000) **Homecoming Games:** 13 (1 triple)

Double 100-Yard Game Performances, By Date

- Bobby Reynolds, HB, (175), Ron Clark, HB, (129) vs. Missouri, Nov. 4, 1950
- Willie Ross, HB, (103), Bill Thornton, HB, (100) at Kansas State, Oct. 7, 1961
- 3. Jeff Kinney, HB, (104), Gary Dixon, HB, (104) vs. Kansas, Oct. 16, 1971
- 4. I.M. Hipp, IB, (200), Rick Berns, IB, (107) vs. Kansas, Nov. 12, 1977
- Jarvis Redwine, IB, (157), Craig Johnson, IB, (138) vs. Kansas, Oct. 13, 1979
- Jarvis Redwine, IB, (152), Andra Franklin, FB, (122) vs. Oklahoma, Nov. 22, 1980
- Jarvis Redwine, IB, (129), Andra Franklin, FB, (122) vs. Missouri, Nov. 1, 1980
- 8. Roger Craig, IB, (121), Mike Rozier, IB, (105) at Oklahoma State, Nov. 7, 1981
- 9. Mike Rozier, IB, (149), Jeff Smith, IB, (126) vs. New Mexico State, Sept. 18, 1982
- 10. Roger Craig, IB, (127), Mike Rozier, IB, (111) at Hawaii, Dec. 4, 1982
- Mike Rozier, IB, (196), Turner Gill, QB, (100) at Minnesota, Sept. 17, 1983
- 12. Jeff Smith, IB, (170), Tom Rathman, FB, (108) vs. Wyoming, Sept. 8, 1984
- 13. Jeff Smith, IB, (123), Doug DuBose, IB, (104) at UCLA, Sept. 22, 1984
- 14. Doug DuBose, IB, (129), Tom Rathman, FB, (113) vs. Florida State, Sept. 7, 1985
- Doug DuBose, IB, (125), Tom Rathman, FB, (115) vs. Colorado, Oct. 26, 1985
- Tom Rathman, FB, (159), Doug DuBose, IB, (109) vs. Kansas, Nov. 16, 1985
- Ken Kaelin, FB, (126), Tyreese Knox, IB, (126) at Iowa State, Nov. 8, 1986
- Steve Taylor, QB, (157), Keith Jones, IB, (118) vs. Utah State, Sept. 5, 1987
- Keith Jones, IB, (145), Steve Taylor, QB, (122) at Arizona State, Sept. 26, 1987
- 20. Keith Jones, IB, (240), Tyreese Knox, IB, (118) vs. Iowa State, Nov. 7, 1987
- Ken Clark, IB, (122), Steve Taylor, QB, (116), Terry Rodgers, IB, (113) vs. Arizona State, Sept. 24, 1988
- Ken Clark, IB, (256), Steve Taylor, QB, (140) vs. Oklahoma State, Oct. 15, 1988
- Ken Clark, IB, (225), Tyreese Knox, IB, (108) at Kansas State, Oct. 22, 1988
- 24. Steve Taylor, QB, (154), Ken Clark, IB, (146) at Iowa State, Nov. 5, 1988
- 25. Ken Clark, IB, (130), Bryan Carpenter, FB, (102) vs. Utah, Sept. 16, 1989
- Ken Clark, IB, (125), Gerry Gdowski, QB, (122) at Missouri, Oct. 14, 1989

^{*}Rozier and Green had 12 straight 100-yard games, including bowls.

- Gerry Gdowski, QB, (176), Leodis Flowers, IB, (118) vs. Iowa State, Oct. 28, 1989
- George Achola, IB, (123), Derek Brown, IB, (120) vs. Minnesota, Sept. 22, 1990
- Leodis Flowers, IB, (208), Mickey Joseph, QB, (123) at Iowa State, Oct. 27, 1990
- 30. Derek Brown, IB, (145), Keithen McCant, QB, (100) vs. Kansas State, Oct. 19, 1991
- Keithen McCant, QB, (124), Derek Brown, IB, (118) vs. Missouri, Oct. 26, 1991
- Calvin Jones, IB, (121), Derek Brown, IB, (107) vs. Iowa State, Nov. 16, 1991
- 33. Derek Brown, IB, (154), Calvin Jones, IB, (119) vs. Middle Tennessee State, Sept. 12, 1992
- 34. Derek Brown, IB, (156), Calvin Jones, IB, (107) vs. Kansas, Nov. 7, 1992
- Tommie Frazier, QB, (158), Calvin Jones, IB, (138) vs. Kansas State, Oct. 16, 1993
- Calvin Jones, IB, (208), Tommie Frazier, QB, (125) vs. Iowa State, Nov. 13, 1993
- Tommie Frazier, QB, (138), Lawrence Phillips, IB, (127) vs. West Virginia, Aug. 28, 1994
- 38. Clinton Childs, IB, (143), Ahman Green, IB, (111) vs. Arizona State, Sept. 16, 1995
- Damon Benning, IB, (173), Ahman Green, IB, (112) vs. Pacific, Sept. 23, 1995
- Tommie Frazier, QB, (199), Lawrence Phillips, IB, (165) vs. Florida, Jan. 2, 1996, Fiesta Bowl
- Damon Benning, IB, (135), DeAngelo Evans, IB, (105) vs. Baylor, Oct. 12, 1996
- 42. Ahman Green, IB, (129), Joel Makovicka, FB, (129) at Washington, Sept. 20, 1997
- 43. Ahman Green, IB, (123), Scott Frost, QB, (121) at Kansas, Oct. 25, 1997
- 44. Ahman Green, IB, (105), Joel Makovicka, FB, (101) vs. Oklahoma, Nov. 1, 1997
- 45. Ahman Green, IB, (189), Scott Frost, QB, (141) at Missouri, Nov. 8, 1997
- 46. Dan Alexander, IB, (135), Correll Buckhalter, IB, (127) vs. Iowa State, Oct. 9, 1999
- Eric Crouch, QB, (137), Dan Alexander, IB, (135) vs. Texas A&M, Nov. 6, 1999
- Dan Alexander, IB, (180), Eric Crouch, QB, (123) at Colorado, Nov. 26, 1999
- 49. Dan Alexander, IB, (208), Correll Buckhalter, IB, (117) vs. San Jose State, Sept. 2, 2000
- Dan Alexander, IB, (113), Correll Buckhalter, IB, (100) vs. Iowa, Sept. 23, 2000
- 51. Dan Alexander, IB, (113), Correll Buckhalter, IB, (105) at Texas Tech, Oct. 14, 2000
- Eric Crouch, QB, (127), Dan Alexander, IB, (119), Correll Buckhalter, IB, (100) vs. Kansas, Nov. 4, 2000
- 53. Dahrran Diedrick, IB, (107), Eric Crouch, QB, (104) vs. Iowa State, Oct. 6, 2001
- Thunder Collins, IB, (165), Dahrran Diedrick, IB, (137), Eric
 Crouch, QB, (132), Judd Davies, FB, (119) at Baylor, Oct. 13, 2001
- 55. Dahrran Diedrick, IB, (157), Eric Crouch, QB, (105) vs. Texas Tech, Oct. 20, 2001
- Dahrran Diedrick, IB, (108), Eric Crouch, QB, (106) vs. Kansas State, Nov. 10, 2001
- Jammal Lord, QB, (159), David Horne, IB, (128) at Texas A&M, Oct. 26, 2002
- 58. David Horne, IB, (122), Dahrran Diedrick, IB, (107) vs. Kansas, Nov. 9, 2002

▶ Nebraska Individual Offensive Records

Rushing Season

Individual Season Record Breakdown

Attempts: 286; Lawrence Phillips, IB, 1994 (1,722 yards, 12 games) **Yards:** 2,148; Mike Rozier, IB, 1983 (275 att., 12 games)

Yards Per Attempt:

(min. 100 att.)—8.33; Calvin Jones, IB, 1991 (900 yards, 108 att.)
(min. 200 att.)—7.81; Mike Rozier, IB, 1983 (2,148 yards, 275 att.)
Yards Per Game: 179.0, Mike Rozier, IB, 1983 (2,148 yards, 12 games)
Touchdowns: 29; Mike Rozier, IB, 1983 (12 games)
Games Rushing for 100 Yards: 11; Mike Rozier, IB, 1983; Lawrence Phillips, IB, 1994; Ahman Green, IB, 1997 (ties NCAA record)
Games Rushing for 200 Yards: 4; Mike Rozier, IB, 1983
Consecutive 100-Yard Games: 11; Mike Rozier, IB, 1983 (games 2-12);
Lawrence Phillips, IB, 1994 (games 1-11); Ahman Green, IB, 1997 (games 2-12)

1,000-Yard Rushing Seasons

- 1. 2,148 Mike Rozier, IB, 1983 (275 att., 29 TD, 12 games)
- 2. 1,877 Ahman Green, IB, 1997 (278 att., 22 TD, 12 games)
- 3. 1,722 Lawrence Phillips, IB, 1994 (286 att., 16 TD, 12 games)

Consecutive 200-Yard Games: 4; Mike Rozier, IB, 1983 (games 9-12)

- 4. 1,689 Mike Rozier, IB, 1982 (242 att., 15 TD, 12 games)
- 5. 1,497 Ken Clark, IB, 1988 (232 att., 12 TD, 12 games)
- 6. 1,412 Jammal Lord, QB, 2002 (251 att., 8 TD, 14 games)
- 7. 1,342 Bobby Reynolds, HB, 1950 (193 att., 19 TD, 9 games)
- 8. 1,313 Derek Brown, IB, 1991 (230 att., 14 TD, 11 games)
- 9. 1,301 I.M. Hipp, IB, 1977 (197 att., 10 TD, 11 games) 10. 1,299 Dahrran Diedrick, IB, 2001 (233 att., 15 TD, 11 games)
- 10. 1,299 Dahrran Diedrick, IB, 2001 (233 att., 15 TD, 11 games) 11. 1,232 Keith Jones, IB, 1987 (170 att., 13 TD, 10 games)
- 12. 1,210 Calvin Jones, IB, 1992 (168 att., 14 TD, 11 games)
- 13. 1.196 Ken Clark, IB, 1989 (198 att., 12 TD, 10 games)
- 14. 1,154 Dan Alexander, IB, 2000 (182 att., 8 TD, 11 games)
- 15. 1,161 Doug DuBose, IB, 1985 (203 att., 8 TD, 10 games)
- 16. 1,119 Jarvis Redwine, IB, 1980 (156 att., 9 TD, 10 games)
- 17. 1,115 Eric Crouch, QB, 2001 (203 att., 18 TD, 12 games)
- 18. 1,095 Scott Frost, QB, 1997 (176 att., 19 TD, 12 games)
- 19. 1,086 Ahman Green, IB, 1995 (141 att., 13 TD, 11 games)
- 20. 1,060 Roger Craig, IB, 1981 (173 att., 6 TD, 11 games)
- 21. 1,043 Calvin Jones, IB, 1993 (185 att., 12 TD, 9 games)
- 22. 1,042 Jarvis Redwine, IB, 1979 (148 att., 8 TD, 11 games)
- 23. 1,040 Doug DuBose, IB, 1984 (156 att., 8 TD, 11 games)
- 24. 1,037 Jeff Kinney, HB, 1971 (222 att., 16 TD, 12 games)
- 25. 1,011 Derek Brown, IB, 1992 (169 att., 4 TD, 10 games)
- 26. 1,008 Tony Davis, IB, 1973 (254 att., 12 TD, 11 games)

Top Rushing Seasons by Position I-Back

<u>Player (year)</u>	Games	Att.	Yards	Avg.	<u>TD</u>
1. Mike Rozier (1983)	12	275	2,148	7.81	29
2. Ahman Green (1997)	12	278	1,877	6.75	22
3. Lawrence Phillips (1994)	12	286	1,722	6.00	16
4. Mike Rozier (1982)	12	242	1,689	6.98	15
5. Ken Clark (1988)	12	232	1,497	6.45	12
6. Bobby Reynolds (1950)	9	193	1,342	6.95	19
7. Derek Brown (1991)	11	230	1,313	5.71	14
8. I.M. Hipp (1977)	11	197	1,301	6.60	10
9. Dahrran Diedrick (2001)	11	233	1,299	5.58	15
10. Keith Jones (1987)	10	170	1,232	7.25	13

Quarterback

Pla	ayer (year)	Games	Att.	Yards	Avg.	<u>TD</u>
1.	Jammal Lord (2002)	14	251	1,412	5.63	8
2.	Eric Crouch (2001)	12	203	1,115	5.49	18
3.	Scott Frost (1997)	12	176	1,095	6.22	19
4.	Eric Crouch (2000)	11	169	971	5.75	20
5.	Gerry Gdowski (1989)	11	117	925	7.91	13
6.	Eric Crouch (1999)	12	180	889	4.94	16
7.	Steve Taylor (1988)	12	157	826	5.26	13
8.	Tommie Frazier (1993)	11	126	704	5.59	9
9.	Steve Taylor (1987)	10	130	659	5.07	8
10	Keithen McCant (1991)	11	117	654	5.64	7

Fullback

Pla	ayer (year)	Games	Att.	Yards	Avg.	TD
1.	Tom Rathman (1985)	11	118	881	7.47	8
2.	Dick Davis (1967)	10	162	717	4.42	1
3.	*Rick Berns (1977)	10	121	700	5.79	9
4.	Jerry Brown (1956)	10	129	690	5.35	5
5.	Joel Makovicka (1997)	12	105	685	6.52	9
6.	Andra Franklin (1980)	11	120	678	5.65	3
7.	Tony Davis (1975)	11	141	619	4.39	2
8.	Dick Davis (1968)	10	158	606	3.84	2
9.	Andra Franklin (1979)	11	110	583	5.30	4
10.	Frank Solich (1965)	10	107	580	5.42	4
*B	erns split time at fullback an	d I-back i	n 1977	7		

Top Rushing Seasons by Class

Freshman

Pla	ayer (year)	Games	Att.	Yards	Avg.	<u>TD</u>
1.	Ahman Green, IB (1995)*	11	141	1,086	7.70	13
2.	Calvin Jones, IB (1991)	10	108	900	8.33	14
3.	DeAngelo Evans, IB (1996)*	11	148	776	5.24	14
4.	David Horne, IB (2002)*	9	127	651	5.13	7
5.	Monte Anthony, IB (1974)*	11	109	587	5.39	7
6.	Lawrence Phillips, IB (1993)	* 10	92	508	5.52	5
7.	Eric Crouch, QB (1998)	8	96	459	4.78	5
8.	Tommie Frazier, QB (1992)*	9	86	399	4.64	7
9.	Derek Brown, IB (1990)	8	59	375	6.36	5
10.	Damon Benning, IB (1993)	10	55	323	5.90	4
*de	enotes true freshman					

Sophomore

Player (year)	Games Att.	Yards	Avg.	<u>TD</u>
1. Lawrence Phillips, IB (1994)	12 286	1,722	6.00	16
2. Bobby Reynolds, HB (1950) 9 193	1,342	6.95	19
3. Derek Brown, IB (1991)	11 230	1,313	5.71	14
4. I.M. Hipp, IB (1977)	11 197	1,301	6.60	10
5. Calvin Jones, IB (1992)	11 168	1,210	7.20	14
6. Doug DuBose, IB (1984)	11 156	1,040	6.67	8
7. Tony Davis, IB (1973)	11 254	1,008	3.94	13
8. Rick Berns, IB (1976)	12 182	972	5.34	11
9. Mike Rozier, IB (1981)	11 151	943	6.25	5
10. Ahman Green, IB (1996)	10 155	917	5.92	7

Junior

Player (year)	Games Att.	<u>Yards</u>	Avg.	<u>TD</u>
1. Ahman Green, IB (1997)	12 278	1,877	6.75	22
2. Mike Rozier, IB (1982)	12 242	1,689	6.98	15
3. Ken Clark, IB (1988)	12 232	1,497	6.45	12
4. Jammal Lord, QB (2002)	14 251	1,412	5.63	8
5. Dahrran Diedrick, IB (2001)	11 233	1,299	5.58	15
6. Doug DuBose, IB (1985)	10 203	1,161	5.72	8
7. Roger Craig, IB (1981)	11 173	1,060	6.13	6
8. Calvin Jones, IB (1993)	9 185	1,043	5.64	12
9. Jarvis Redwine, IB (1979)	11 148	1,042	7.04	9
10. Derek Brown, IB (1992)	10 169	1,011	6.00	4

Senior

Jernor				
Player (year)	Games Att.	Yards	Avg.	<u>TD</u>
1. Mike Rozier, IB (1983)	12 275	2,148	7.81	29
2. Keith Jones, IB (1987)	10 170	1,232	7.25	13
3. Ken Clark, IB (1989)	10 198	1,196	6.04	12
4. Dan Alexander, IB (2000)	11 182	1,154	6.34	8
5. Jarvis Redwine, IB (1980)	10 156	1,119	7.17	9
6. Eric Crouch, QB (2001)	12 203	1,115	5.49	18
7. Scott Frost, QB (1997)	12 176	1,095	6.22	19
8. Jeff Kinney, HB (1971)	12 222	1,037	4.67	16
9. Jeff Smith, IB (1984)	10 177	935	5.28	7
10. Rick Berns, IB (1978)	11 164	933	5.69	11

▶ NebraskaIndividualOffensiveRecords

Rushing Career

Individual Career Record Breakdown

Attempts: 668; Mike Rozier, IB, 1981-82-83 (4,780 yards)

Yards: 4,780; Mike Rozier, IB, 1981-82-83 (668 att.)

Yards Per Attempt (min. 200 att.): 7.16; Mike Rozier, IB, 1981-82-83 (NCAA record, 4,780 yards, 668 att.)

Yards Per Game: 136.6; Mike Rozier, IB, 1981-82-83 (35 games)
Touchdowns: 59; Eric Crouch, QB, 1998-99-00-01 (NCAA record)
Games Rushing for 100 Yards: 26; Mike Rozier, IB, 1981-82-83
Games Rushing for 200 Yards: 7; Mike Rozier, IB, 1981-82-83
Yards Gained Against One Opponent: 599; Ahman Green, IB, vs. Iowa
State, 1995-96-97 (three games, 176 in 1995; 214 in 1996; 209 in 1997)

2,000-Yard Career Rushers (21)

		Acl	nieved 2,	000 in:
Player (years)	Att.	<u>Net</u>	Gms.	Att.
1. Mike Rozier, IB (1981-82-83)	668	4,780	19	307
2. Ahman Green, IB (1995-96-97)	574	3,880	21	295
3. Eric Crouch, QB (1998-99-00-01)	648	3,434	28	385
4. Calvin Jones, IB (1991-92-93)	461	3,153	21	262
5. Ken Clark, IB (1987-88-89)	494	3,037	22	309
6. I.M. Hipp, IB (1977-78-79)	495	2,814	18	322
7. Lawrence Phillips, IB (1993-94-95)	449	2,777	21	322
8. Dahrran Diedrick, IB (1999-00-01-02)	502	2,745	37	362
9. Derek Brown, IB (1990-91-92)	458	2,699	22	326
10. Correll Buckhalter, IB (1997-98-99-00)) 413	2,522	38	336
11. Keith Jones, IB (1984-85-86-87)	398	2,488	34	347
12. Dan Alexander, IB (1997-98-99-00)402	2,456	34	331
13. Rick Berns, IB (1976-77-78)	440	2,449	33	362
14. Roger Craig, IB (1979-80-81-82)	407	2,446	29	317
15. Jeff Kinney, HB (1969-70-71)	545	2,244	31	495
16. Doug DuBose, IB (1982-84-85)	362	2,205	20	320
17. Bobby Reynolds, HB (1950-51-52)	378	2,196	22	*326
18. Jarvis Redwine, IB (1979-80)	304	2,161	19	280
19. Tony Davis, IB/FB (1973-74-75)	501	2,153	31	469
20. Steve Taylor, QB (1985-86-87-88)	431	2,125	35	398
21. Monte Anthony, IB (1974-75-76-77)	463	2,077	35	446
*Recause of incomplete statistics, the ev	act car	rry on w	hich Revi	olde hit

*Because of incomplete statistics, the exact carry on which Reynolds hit 2,000 can't be determined, therefore, the number listed is his total number of carries at the end of the game in which he achieved 2,000 yards.

▶ NebraskaIndividualOffensiveRecords

Rushing by Position

I-Backs/Halfbacks

Attempts, Game: 36; Rick Berns, vs. Missouri, 1978 (255 yards);

Lawrence Phillips at Iowa State, 1994 (183 yards)

 Attempts, Season:
 286; Lawrence Phillips, 1994 (1,722 yards)

 Attempts, Career:
 668; Mike Rozier, 1981-82-83 (4,780 yards)

 Net Yards, Game:
 294; Calvin Jones, at Kansas, 1991 (27 att.)

 Net Yards, Season:
 2,148; Mike Rozier, 1983 (275 att.)

 Net Yards, Career:
 4,780; Mike Rozier, 1981-82-83 (668 att.)

Touchdowns, Game: 6; Calvin Jones, at Kansas, 1991

Touchdowns, Season: 29; Mike Rozier, 1983 **Touchdowns, Career:** 49; Mike Rozier, 1981-82-83

Quarterbacks

Attempts, Game: 30; Jammal Lord, at Texas A&M, 2002 (159 yards)

Attempts, Season: 251; Jammal Lord, 2002 (1,412 yards)

Attempts, Career: 648; Eric Crouch, 1998-99-00-01 (3,434 yards) **Net Yards, Game:** 234; Jammal Lord, vs. Texas, 2002 (23 att.)

Note: Tommie Frazier rushed for an NCAA bowl record 199 yards on 16 estempts vs. Florida in the 1006 Figets Bowl

on 16 attempts vs. Florida in the 1996 Fiesta Bowl.

Rushing by Position

Net Yards, Season: 1,412, Jammal Lord, 2002 (251 att.)
Net Yards, Career: 3,434; Eric Crouch, 1998-99-00-01 (648 att.)
Touchdowns, Game: 4; Eric Crouch, vs. Iowa State, 2001; Eric Crouch, QB, vs. Kansas, 2000; Scott Frost, vs. Missouri, 1997; Mickey Joseph, vs. Missouri, 1990; Gerry Gdowski, vs. Iowa State, 1989

Touchdowns, Season: 20; Eric Crouch, 2000 (NCAA record)
Touchdowns, Career: 59; Eric Crouch, 1998-99-00-01 (NCAA record)

Fullbacks

Attempts, Game: 25; Jerry Brown, vs. Baylor, 1956 (100 yards); Ken Kaelin, at Iowa State, 1986 (126 yards)

Attempts, Season: 162; Dick Davis, 1967 (717 yards)

Attempts, Career: 349; Dick Davis, 1966-67-68 (1,477 yards)
Net Yards, Game: 204; Frank Solich, at Air Force, 1965 (17 att.)

Net Yards, Season: 881; Tom Rathman, 1985 (118 att.)

Net Yards, Career: 1,738; Andra Franklin, 1977-78-79-80 (324 att.) **Note:** Tony Davis gained 2,153 yards in 1973-74-75 on 501 att.,

but 1,145 yards were while playing I-back.

Touchdowns, Game: 3; Joel Makovicka, vs. Oklahoma, Nov. 1, 1997 Touchdowns, Season: 9; Mark Schellen, 1983; Joel Makovicka, 1997

Touchdowns, Career: 13; Joel Makovicka, 1995-96-97-98

▶ NebraskaIndividual Offensive Records

Passing Game

Individual Game Record Breakdown

Attempts: 42; Dave Humm, QB, at Iowa State, Nov. 11, 1972 (23 comp.) Completions: 25; Dave Humm, QB, vs. Wisconsin, Sept. 29, 1973 (36 att.) Highest Completion Percent: (min. 10 att.)—91.67; Turner Gill, QB, vs. Kansas State, Oct. 16, 1982 (12 att., 11 comp.); (min. 20 att.)—85.19; Dave Humm, QB, at Kansas, Oct. 19, 1974 (27 att., 23 comp.)

Yards: 297; Dave Humm, QB, vs. Wisconsin, Sept. 29, 1973 Yards Per Attempt (min. 15 att.): 15.88; Scott Frost, QB, vs. Kansas

Oct. 26, 1996 (254 yards, 16 att.)

Yards Per Completion (min. 8 comp.): 23.11; Fred Duda, QB, vs. Colorado, Oct. 23, 1965 (208 yards, 9 comp.)

Attempts, No Interceptions: 36; Jerry Tagge, QB, vs. Kansas, Oct. 18, 1969Touchdowns: 5; Eric Crouch, QB, vs. Iowa (13 att.), Sept. 23, 2000;Steve Taylor, QB, vs. UCLA (15 att.), Sept. 12, 1987

Highest Touchdown Percent (min. 15 att.): 33.33; Steve Taylor, QB, vs. UCLA, Sept. 12, 1987 (15 att., 5 TD)

Highest NCAA Rating (min. 15 att.): 298.2; Steve Taylor, QB, vs. UCLA, Sept. 12, 1987 (15 att., 10 comp., 0 int., 217 yards, 5 TD)

Longest Nebraska Pass: 95 (TD); Fred Duda, QB, to Freeman White, SE, vs. Colorado, Oct. 23, 1965

Longest Nebraska Pass, No TD: 78; Eric Crouch, QB, to Wilson Thomas, SE, at Colorado, Nov. 23, 2001

Top 10 Games, Passing Yardage

- 1. 297 Dave Humm, OB, vs. Wisconsin, Sept. 29, 1973 (25 of 36)
- 2. 292 Dave Humm, QB, at Missouri, Oct. 13, 1973 (20 of 29)
- 3. 290 Frank Patrick, QB, vs. Oklahoma, Nov. 23, 1967 (22 of 40)
- 4. 285 Jerry Tagge, QB, at Kansas State, Nov. 13, 1971 (20 of 28)
- 5. 281 Dave Humm, QB, at Kansas, Oct. 21, 1972 (16 of 31)
- 6. 271 Dave Humm, OB, vs. Oklahoma State, Oct. 28, 1972 (15 of 32)
- 7. 267 Dave Humm, QB, vs. Missouri, Oct. 14, 1972 (15 of 22)
 - 267 Brook Berringer, QB, vs. Kansas, Nov. 5, 1994 (13 of 18)264 Vince Ferragamo, QB, vs. Miami, Oct. 2, 1976 (17 of 22)
- 10. 260 Jerry Tagge, QB, vs. Kansas, Oct. 18, 1969 (23 of 36)

Bowl Game Record

232 Bob Churchich, QB, vs. Alabama, Jan. 1, 1966, Orange Bowl (12 of 17, 3 TD)

Best Passing Game by Class

Freshman: 193; Eric Crouch, QB, vs. Arizona, Dec. 30, 1998, Holiday Bowl (12 of 28)

Sophomore: 290; Frank Patrick, QB, vs. Oklahoma, Nov. 23, 1967 (22 of 40) **Junior:** 297; Dave Humm, QB, vs. Wisconsin, Sept. 29, 1973 (25 of 36) **Senior:** 285; Jerry Tagge, QB, at Kansas State, Nov. 13, 1971 (20 of 28)

Top 10 Games, NCAA Pass Rating

(min. 15 att.)

- 1. 298.2 Steve Taylor, QB, vs. UCLA, Sept. 12, 1987 (15-10-0/217/5)
- 2. 294.0 Gerry Gdowski, QB, vs. Oklahoma, Nov. 18, 1989 (15-12-0/225/4)
- 3. 270.2 Scott Frost, QB, vs. Kansas, Oct. 26, 1996 (16-12-0/254/3)
- 4. 233.5 Brook Berringer, QB, vs. Kansas, Nov. 5, 1994 (18-13-0/267/2)
- 5. 233.2 Keithen McCant, QB, at Okla. St., Oct. 12, 1991(19-17-1/231/3)
- 6. 222.7 Tommie Frazier, QB, vs. Kansas St., Oct. 21, 1995 (16-10-0/148/4)
- 7. 213.1 Van Brownson, QB, at Kansas, Oct. 17, 1970 (15-10-0/183/2)
- 8. 212.0 Tom Sorley, QB, vs. Kansas St., Oct. 14, 1978 (16-11-1/218/2)
- 9. 206.0 Dave Humm, QB, vs. Missouri, Oct. 14, 1972 (22-15-1/267/3)
- 10. 205.8 Jerry Tagge, QB, vs. Minnesota, Sept. 18, 1971 (21-15-0/218/3)

▶ NebraskaIndividualOffensiveRecords

Passing Season

Individual Season Record Breakdown

Attempts: 266; Dave Humm, QB, 1972 (140 comp.) **Completions:** 145; Vince Ferragamo, QB, 1976 (254 att.)

Highest Completion Percent (min. 100 att.): 63.03; Jerry Tagge,

QB, 1970 (165 att., 104 comp.) **Yards:** 2,074; Dave Humm, QB, 1972

Yards Per Game: 188.5; Dave Humm, QB, 1972 (2,074 yards, 11 games) Yards Per Attempt (min. 100 att.): 9.75; Gerry Gdowski, QB, 1989 (136 att., 1,326 yards)

Yards Per Completion (min. 50 comp.): 18.68; Gerry Gdowski, QB, 1989 (71 comp., 1,326 yards)

Lowest Interception Percent (min. 100 att.): 1.00; Tommie Frazier, QB, 1992 (100 att., 1 int.)

Lowest Interception Percent (min. 200 att.): 1.50; Scott Frost, QB, 1996 (200 att., 3 int.)

Touchdowns: 20; Vince Ferragamo, QB, 1976

Highest Touchdown Percent (min. 100 att.): 13.97; Gerry Gdowski, QB, 1989 (136 att., 19 TD)

Highest NCAA Rating (min. 100 att.): 177.3; Gerry Gdowski, QB, 1989 (136 att., 71 comp., 2 int., 1,326 yards, 19 TD)

Top 10 Seasons, Passing Yardage

- 1. 2,074 Dave Humm, QB, 1972 (266 att., 140 comp., 11 games)
- 2. 2,071 Vince Ferragamo, QB, 1976 (254 att., 145 comp., 12 games)
- 3. 2,019 Jerry Tagge, QB, 1971 (239 att., 143 comp., 12 games)
- 4. 1,571 Tom Sorley, QB, 1978 (172 att., 102 comp., 11 games)
- 5. 1,526 Dave Humm, OB, 1973 (196 att., 109 comp., 10 games)
- 6. 1,516 Turner Gill, QB, 1983 (170 att., 94 comp., 12 games)
- 7. 1,510 Eric Crouch, QB, 2001 (189 att., 105 comp., 12 games)
- 8. 1,454 Keithen McCant, QB, 1991 (168 att., 97 comp., 11 games)
- 9. 1,449 Frank Patrick, QB, 1967 (233 att., 116 comp., 10 games)
- 10. 1,440 Scott Frost, QB, 1996 (200 att., 104 comp., 12 games)


Best Passing Seasons by Class

Freshman: 727; Tommie Frazier, QB, 1992 (100 att., 44 comp., 9 games) **Sophomore:** 2,074; Dave Humm, QB, 1972 (266 att., 140 comp., 11 games) **Junior:** 1,526; Dave Humm, QB, 1973 (196 att., 109 comp., 10 games) **Senior:** 2,071; Vince Ferragamo, QB, 1976 (254 att., 145 comp., 12 games)


1,000-Yard Career Rushers

(Totals do not include bowl games from 1946 to 2001. The NCAA began including bowl games in statistics in 2002. 100G indicates career 100-yard rushing games including bowl performances.)

Pla	yer, Position, Years	Att.	Gain	Loss	Net	Avg.	TD	<u>100G</u>
1.	Mike Rozier, IB, 1981-82-83	668	4,837	57	4,780	7.16	49	26
2.	Ahman Green, IB, 1995-96-97	574	3,989	109	3,880	6.76	42	20
3.	Eric Crouch, QB, 1998-99-00-01	648	3,950	516	3,434	5.30	59	17
4.	Calvin Jones, IB, 1991-92-93	461	3,215	62	3,153	6.84	40	16
5.	Ken Clark, IB, 1987-88-89	494	3,112	75	3,037	6.15	29	12
6.	I.M. Hipp, IB, 1977-78-79	495	2,913	99	2,814	5.68	21	10
7.	Lawrence Phillips, IB, 1993-94-95	449	2,886	109	2,777	6.18	30	15
8.	Dahrran Diedrick, IB, 1999-00-01-02	502	2,837	92	2,745	5.47	26	8
9.	Derek Brown, IB, 1990-91-92	458	2,784	85	2,699	5.89	23	12
10.	Correll Buckhalter, IB, 1997-98-99-00	413	2,587	65	2,522	6.11	27	11
11.	Keith Jones, IB, 1984-85-86-87	398	2,577	89	2,488	6.25	32	10
12.	Dan Alexander, IB, 1997-98-99-00	402	2,532	76	2,456	6.11	20	14
13.	Rick Berns, IB, 1976-77-78	440	2,478	29	2,449	5.57	28	9
14.	Roger Craig, IB, 1979-80-81-82	407	2,493	47	2,446	6.01	26	7
15.	Jeff Kinney, HB, 1969-70-71	545	2,295	51	2,244	4.12	29	6
16.	Doug DuBose, IB, 1982-84-85	362	2,250	45	2,205	6.09	16	14
17.	Bobby Reynolds, HB, 1950-51-52	378	2,386	190	2,196	5.81	24	9
18.	Jarvis Redwine, IB, 1979-80	304	2,213	52	2,161	7.11	17	10
19.	Tony Davis, IB/FB, 1973-74-75	501	2,195	42	2,153	4.30	17	7
20.	Steve Taylor, QB, 1985-86-87-88	431	2,560	435	2,125	4.93	32	6
21.	Monte Anthony, IB, 1974-75-76-77	463	2,126	49	2,077	4.49	18	5
22.	Jeff Smith, IB, 1980-82-83-84	315	2,014	22	1,992	6.32	19	5
23.	Joe Orduna, HB, 1967-68-70	489	2,070	102	1,968	4.02	26	4
24.	Tommie Frazier, QB, 1992-93-94-95	367	2,231	276	1,955	5.33	36	3
25.	Andra Franklin, FB, 1977-78-79-80	324	1,753	15	1,738	5.36	10	3
26.	Leodis Flowers, IB, 1988-89-90	247	1,668	33	1,635	6.62	18	7
27.	Jammal Lord, QB, 2000-01-02	301	1,958	333	1,625	5.40	14	5
28.	Harry Wilson, HB, 1964-65-66	318	1,683	73	1,610	5.06	10	3
29.	Damon Benning, IB, 1993-94-95-96	270	1,623	61	1,562	5.79	20	3
30.	Scott Frost, QB, 1996-97	302	1,778	245	1,533	5.08	28	3
31.	Bob Smith, HB, 1952-53-54	316	1,595	70	1,525	4.83	9	4
32.	Dick Davis, FB, 1966-67-68	349	1,564	87	1,477	4.23	4	3
33.	Joel Makovicka, FB, 1995-96-97-98	247	1,458	11	1,447	5.86	13	2
34.	Tom Rathman, FB, 1981-83-84-85	220	1,429	4	1,425	6.48	12	4
35.	John O'Leary, IB, 1973-74-75	293	1,461	37	1,424	4.86	14	2
36.	Tyreese Knox, IB, 1985-86-87-88	209	1,391	33	1,358	6.50	12	6
37.	Bill Thornton, FB/HB, 1960-61-62	295	1,388	60	1,328	4.50	12	3
38.	Turner Gill, QB, 1980-81-82-83	290	1,593	276	1,317	4.54	18	1
39.	Craig Johnson, IB, 1978-79-80	203	1,293	20	1,273	6.27	18	6
<u>40.</u>	Bill Mueller, HB, 1947-48-49-50	321	1,406	190	1,216	3.79	5	2
41.	Gerry Gdowski, QB, 1987-88-89	152	1,281	70	1,211	7.97	17	3
42.	Willie Greenlaw, HB, 1954-55-56	212	1,251	89	1,162	5.48	10	2
43.	DeAngelo Evans, IB, 1996-98-99	224	1,182	40	1,142	5.10	18	5
44.	Willie Ross, HB, 1961-62-63	226	1,188	63	1,125	4.98	8	2
45.	Mickey Joseph, QB, 1988-89-90-91	180	1,198	107	1,091	6.06	16	1
46.	Jerry Brown, FB, 1955-56-57	226	1,094	6	1,088	4.81	6	2
47.	Paul Miles, IB, 1983-84-85	156	1,097	23	1,074	6.88	9	2
48.	Bryan Carpenter, FB, 1987-88-89	170	1,069	5	1,064	6.26	7	1
49.	Ben Gregory, HB, 1965-66-67	260	1,069	45	1,024	3.94	9	2
50.	Frank Solich, FB, 1963-64-65	196	1,054	44	1,010	5.15	6	1
51.	Lance Lewis, FB, 1988-90-91-92	163	1,012	4	1,008	6.18	6	0
52.	Gary Dixon, HB, 1971-72	269	1,042	35	1,007	3.74	14	1




Mike Rozier, I-Back (4,780 yards)



Andra Franklin, Fullback (1,738 yards)



Eric Crouch, Quarterback (3,434 yards)



Tommie Frazier (1992-93-94-95, 3,521 yards)

Top 25 Career Passers

(Based on Total Passing Yardage. Totals do not include bowl games from 1946 to 2001. The NCAA began including bowl games in statistics in 2002.)

Play	<u>ver,Years</u>	Att.	Comp.	Pct.	Int.	<u>TD</u>	Rating	Yards
1.	Dave Humm, QB, 1972-73-74	637	353	55.4	36	41	131.7	5,035
2.	Jerry Tagge, QB, 1969-70-71	581	348	59.9	19	32	139.5	4,704
3.	Eric Crouch, QB, 1998-99-00-01	606	312	51.5	25	29	121.1	4,481
4.	Tommie Frazier, QB, 1992-93-94-95	469	232	49.5	11	43	138.1	3,521
5.	Turner Gill, QB, 1980-81-82-83	428	231	54.0	11	34	140.1	3,317
6.	Vince Ferragamo, QB, 1975-76	389	224	57.6	13	32	147.7	3,224
7.	Steve Taylor, QB, 1985-86-87-88	404	184	45.5	24	30	116.7	2,815
8.	Scott Frost, QB, 1996-97	359	192	53.5	7	18	128.8	2,677
9.	Bob Churchich, QB, 1964-65-66	342	179	52.3	18	15	116.1	2,434
10.	Tom Sorley, QB, 1976-77-78	256	148	57.8	13	15	140.2	2,230
11.	Jeff Quinn, QB, 1978-79-80	254	147	57.9	11	18	138.9	2,005
12.	Brook Berringer, QB, 1992-93-94-95	231	137	59.3	6	12	135.6	1,769
13.	Frank Patrick, QB, 1967-68-69	300	143	47.7	18	8	93.7	1,760
14.	Dennis Claridge, QB, 1961-62-63	298	125	41.9	14	8	90.3	1,733
15.	John Bordogna, QB, 1951-52-53	271	113	41.7	20	6	84.4	1,618
16.	Jammal Lord, QB, 2000-01-02	301	109	47.8	14	12	109.7	1,543
17.	Keithen McCant, QB, 1989-90-91	172	99	57.6	9	13	146.3	1,486
18.	Van Brownson, QB, 1969-70-71	237	128	54.0	9	12	114.7	1,455
19.	Gerry Gdowski, QB, 1987-88-89	146	77	52.7	2	19	173.4	1,398
20.	Fran Nagle, QB, 1949-50	190	79	41.6	14	13	106.4	1,289
21.	Fred Duda, QB, 1963-64-65	202	84	41.6	16	8	87.1	1,161
22.	Mike Grant, QB, 1989-90-92	178	86	48.3	9	11	109.8	1,086
23.	Bobby Newcombe, QB/WB, 1997-98-99-00	99	62	62.6	2	3	150.3	973
24.	Travis Turner, QB, 1984-85	130	58	44.6	6	7	115.1	959
25.	Ernie Sigler, QB, 1967-68	147	74	50.3	6	5	106.1	923

▶ Nebraska Individual Offensive Records

Passing Season

Top 10 Seasons, NCAA Pass Rating (min. 100 att.)

- 1. 177.3 Gerry Gdowski, QB, 1989 (136-71-2/1,326/19)
- 2. 156.1 Tommie Frazier, OB, 1995 (163-92-4/1,362/17)
- 3. 154.8 Vince Ferragamo, QB, 1975 (134-79-4/1,153/12)
- 4. 154.5 Jeff Quinn, OB, 1980 (157-96-6/1,337/14)
- 5. 152.7 Turner Gill, QB, 1983 (170-94-4/1,516/14)
- 6. 150.9 Jerry Tagge, QB, 1971 (239-143-4/2,019/17)
- 7. 149.5 Brook Berringer, QB, 1994 (151-94-5/1,295/10)
- 8. 149.2 Tom Sorley, QB, 1978 (172-102-7/1,571/12)
- 9. 149.0 Jerry Tagge, QB, 1970 (165-104-7/1,383/12)
- 10. 146.5 Keithen McCant, QB, 1991 (168-97-8/1,454/13)

▶ Nebraska Individual Offensive Records

Passing Career

Individual Career Record Breakdown

Attempts: 637; Dave Humm, QB, 1972-73-74 (353 comp.)
Completions: 353; Dave Humm, QB, 1972-73-74 (637 att.)
Highest Completion Percent (min. 200 att.): 59.90; Jerry Tagge, QB, 1969-70-71 (581 att., 348 comp.)

Yards: 5,035; Dave Humm, QB, 1972-73-74

Yards Per Game: 152.6; Dave Humm, QB, 1972-73-74

Yards Per Attempt (min. 200 att.): 8.31; Vince Ferragamo, QB, 1975-76 (389 att., 3,224 yards)

Yards Per Completion (min. 100 comp.): 15.30; Steve Taylor, QB, 1985-86-87-88 (184 comp., 2,815 yards)

Lowest Interception Percent (min. 200 att.): 1.95; Scott Frost, QB, 1996-97 (359 att., 7 int.)

Touchdowns: 43; Tommie Frazier, OB, 1992-93-94-95

Highest Touchdown Percent (min. 200 att.): 9.17; Tommie Frazier, OB, 1992-93-94-95 (469 att., 43 TD)

Highest NCAA Rating (min. 200 att.): 147.7; Vince Ferragamo, QB, 1975-76 (389 att., 224 comp., 13 int., 3,224 yards, 32 TD)

Consecutivity

Consecutive Completed Passes: 15; Dave Humm, QB, at Kansas, Oct. 19, 1974

Consecutive Attempts, No Interceptions: 155; Scott Frost, QB, Nov. 2, 1996-Oct. 4, 1997 (9 games)

Consecutive Games Throwing a Touchdown Pass: 10; Dave Humm, QB, Sept. 9, 1972-Nov. 23, 1972 (games 1-10); Gerry Gdowski, QB, Sept. 23, 1989-Jan. 1, 1990 (games 3-12); Tommie Frazier, QB, Oct. 16, 1993-Sept. 17, 1994 (games 6-12 in 1993, 1-3 in 1994)



Scott Frost set a Nebraska record by attempting 155 passes without an interception from Nov. 2, 1996, to Oct. 4, 1997, a stretch of nine games.

Total Offense Game

Individual Game Record Breakdown

Attempts: 55; Roy Long, QB, vs. Missouri, Nov. 7, 1942 (27 rush, 28 pass, 243 total yards)

Yards: 369; Jammal Lord, QB, vs. McNeese St., Oct. 5, 2002 (218 rush, 151 pass)

Touchdowns: 6; Gerry Gdowski, QB, vs. Iowa State, Oct. 28, 1989 (4 rush, 2 pass); Calvin Jones, IB, at Kansas, Nov. 9, 1991 (6 rush)

300-Yard Total Offense Games

- 1. 369 JammalLord, QB, vs. McNeese St., Oct. 5, 2002 (218 rush, 151 pass)
- 2. 360 Eric Crouch, QB, at Colorado, Nov. 23, 2001 (162 rush, 198 pass)
- 3. 332 Jammal Lord, QB, vs. Texas, Nov. 2, 2002 (234 rush, 98 pass)
- 4. 319 Jerry Tagge, QB, at Missouri, Oct. 9, 1971 (85 rush, 234 pass)
- 5. 316 Scott Frost, QB, at Missouri, Nov. 8, 1997 (141 rush, 175 pass)
- 6. 312 Tommie Frazier, QB, vs. Kansas St., Oct. 16, 1993 (158 rush, 154 pass)
- 7. 311 Eric Crouch, QB, at Missouri, Sept. 29, 2001 (191 rush, 120 pass)
- 8. 309 Jerry Tagge, QB, at Kansas St., Nov. 13, 1971 (24 rush, 285 pass)
- 9. 305 Dave Humm, QB, vs. Wisconsin, Sept. 29, 1973 (8 rush, 297 pass)
- 10. 302 Eric Crouch, QB, at Iowa State, Oct. 7, 2000 (138 rush, 164 pass)
- 11. 301 Eric Crouch, QB, vs. Texas Tech, Oct. 20, 2001 (105 rush, 196 pass)
- 301 Jerry Tagge, QB, at Minnesota, Oct. 4, 1969 (82 rush, 219 pass) **Bowl Game Record**

304 Tommie Frazie

304 Tommie Frazier, QB, vs. Florida, Jan. 2, 1996, Fiesta Bowl (199 rush, 105 pass)

Best Total Offense Games by Class

Freshman: 294; Calvin Jones, IB, at Kansas, Nov. 9, 1991 (294 rush, 0 pass) Sophomore: 312; Tommie Frazier, QB, vs. Kansas State, Oct. 16, 1993 (158 rush, 154 pass)

Junior: 369; Jammal Lord, QB, vs. McNeese St., Oct. 5, 2002 (218 rush, 151 pass)

Senior: 360; Eric Crouch, QB, at Colorado, Nov. 23, 2001 (162 rush, 198 pass)

▶ NebraskaIndividual Offensive Records

Total Offense Season

Individual Season Record Breakdown

Attempts: 455; Jammal Lord, QB, 2002 (251 rush, 204 pass) Yards: 2,774; Jammal Lord, QB, 2002 (1,412 rush, 1,362 pass) Yards Per Game: 218.8; Eric Crouch, QB, 2001 (12 games, 2,625 yards) Touchdowns: 32; Gerry Gdowski, QB, 1989 (13 rush, 19 pass)

2,000-Yard Total Offense Seasons

- 1. 2,774 Jammal Lord, OB, 2002 (1,412 rush, 1,362 pass, 14 games)
- 2. 2,625 Eric Crouch, QB, 2001 (1,115 rush, 1,510 pass, 12 games)
- 3. 2,333 Jerry Tagge, QB, 1971 (314 rush, 2,019 pass, 12 games)
- 4. 2,332 Scott Frost, QB, 1997 (1,095 rush, 1,237 pass, 12 games)
- 5. 2,251 Gerry Gdowski, QB, 1989 (925 rush, 1,326 pass, 11 games)
- 6. 2,158 Eric Crouch, QB, 1999 (889 rush, 1,269 pass, 12 games)
- 7. 2,148 Mike Rozier, IB, 1983 (2,148 rush, 0 pass, 12 games)
- 8. 2,108 Keithen McCant, QB, 1991 (654 rush, 1,454 pass, 11 games)
- 9. 2,086 Vince Ferragamo, QB, 1976 (15 rush, 2,071 pass, 12 games)
- 10. 2,072 Eric Crouch, QB, 2000 (971 rush, 1,101 pass, 11 games)
- 11. 2,047 Turner Gill, QB, 1983 (531 rush, 1,516 pass, 12 games)

Best Total Offense Seasons by Class

Freshman: 1,126; Tommie Frazier, QB, 1992 (399 rush, 727 pass) **Sophomore:** 2,158; Eric Crouch, QB, 1999 (889 rush, 1,269 pass) **Junior:** 2,774; **Jammal Lord, QB, 2002 (1,412 rush, 1,362 pass) Senior:** 2,625; Eric Crouch, QB, 2001 (1,115 rush, 1,510 pass)

▶ NebraskaIndividualOffensiveRecords

Total Offense Career

Individual Career Record Breakdown

Attempts: 1,254; Eric Crouch, QB, 1998-99-00-01 (648 rush, 606 pass) **Yards:** 7,915; Eric Crouch, QB, 1998-99-00-01 (3,434 rush, 4,481 pass) **Yards Per Game:** 184.1; Eric Crouch, QB, 1998-99-00-01 (43 games, 7,915 yards) **Touchdowns:** 88; Eric Crouch, QB, 1998-99-00-01 (59 rush, 29 pass)

Top 10 Careers, Total Offense Yards

- 1. 7,915 Eric Crouch, QB, 1998-99-00-01 (3,434 rush, 4,481 pass)
- 2. 5,476 Tommie Frazier, QB, 1992-93-94-95 (1,955 rush, 3,521 pass)
- 3. 5,283 Jerry Tagge, QB, 1969-70-71 (579 rush, 4,704 pass)
- 4. 5,027 Dave Humm, QB, 1972-73-74 (-8 rush, 5,035 pass)
- 5. 4,940 Steve Taylor, QB, 1985-86-87-88 (2,125 rush, 2,815 pass)
- 6. 4,780 Mike Rozier, IB, 1981-82-83 (4,780 rush, 0 pass)
- 7. 4,634 Turner Gill, QB, 1980-81-82-83 (1,317 rush, 3,317 pass)
- 8. 4,210 Scott Frost, QB, 1996-97 (1,533 rush, 2,677 pass)
- 9. 3,880 Ahman Green, IB, 1995-96-97 (3,880 rush, 0 pass)
- 10. 3,270 Vince Ferragamo, QB, 1975-76 (46 rush, 3,224 pass)

▶ Nebraska Individual Offensive Records

Receiving Game

Individual Game Record Breakdown

Receptions: 14; Dennis Richnafsky, SE, at Kansas State, Oct. 7, 1967 (145 yards)

Yards: 167; Matt Davison, SE, at Texas A&M, Oct. 10, 1998 (10 rec.) Yards Per Reception (min. 4 rec.): 41.50; Chuck Malito, SE, at Hawaii, Dec. 4, 1976 (4 rec., 166 yards)

Touchdowns: 3; Clarence Swanson, E, vs. Colorado State, Nov. 24, 1921; Johnny Rodgers, WB, vs. Minnesota, Sept. 18, 1971; Frosty Anderson, SE, at Minnesota, Oct. 6, 1973; Don Westbrook, WB, at Kansas, Oct. 19, 1974; Tom Banderas, TE, at Missouri, Oct. 31, 1987; Tracey Wistrom, TE, vs. Iowa, Sept. 23, 2000

Longest Nebraska Reception: 95 (TD); Freeman White, SE, from Fred Duda, QB, vs. Colorado, Oct. 23, 1965

Longest Nebraska Reception, No TD: 78; Wilson Thomas, SE, from Eric Crouch, OB, at Colorado, Nov. 23, 2001

Top 10 Games, Pass Receptions

- 1. 14 Dennis Richnafsky, SE, at Kansas State, Oct. 7, 1967 (145 yards)
- 2. 10 Matt Davison, SE, at Texas A&M, Oct. 10, 1998 (167 yards)
 - 10 Johnny Rodgers, WB, at Kansas State, Nov. 14, 1971 (125 yards)
- 4. 9 Jeff Kinney, HB, vs. Kansas, Oct. 18, 1969 (94 yards)
 - 9 Johnny Rodgers, WB, at Iowa State, Nov. 11, 1972 (113 yards)
 - 9 Frosty Anderson, SE, vs. Wisconsin, Sept. 29, 1973 (141 yards)
- 7. 8 Freeman White, SE, vs. TCU, Sept. 18, 1965 (122 yards)
 - 8 Dennis Richnafsky, SE, at Iowa State, Oct. 1, 1966 (78 yards)
 - 8 Dennis Morrison, TE, at Colorado, Oct. 22, 1966 (108 yards)
 - 8 Ben Gregory, HB, vs. Oklahoma, Nov. 23, 1967 (120 yards)
 - 8 Jeff Kinney, HB, at Missouri, Oct. 11, 1969 (124 yards)

Bowl Game Record

- 6 Tom Penney, SE, vs. Alabama, Jan. 2, 1967, Sugar Bowl
- 6 Bobby Thomas, SE, vs. Arizona State, Dec. 26, 1975, Fiesta Bowl
- Dennis Richnafsky, SE, vs. Alabama, Jan. 2, 1967, Sugar Bowl

Best Pass Reception Games by Class

Freshman: 6; DeAngelo Evans, IB, vs. Texas, Dec. 7, 1996 (42 yards) Sophomore: 10; Matt Davison, SE, at Texas A&M, Oct. 10, 1998 (167 yards) Junior: 10; Johnny Rodgers, WB, at Kansas State, Nov. 14, 1971 (125 yards) Senior: 14; Dennis Richnafsky, SE, at Kansas State, Oct. 7, 1967 (145 yards)


Top 50 Career Receivers

(Based on Total Receptions. Totals do not include bowl games from 1946 to 2001. The NCAA began including bowl games in statistics in 2002.)


The state of the s	3. 7	3 7 1		(IDID)
Player, Years	<u>No.</u>	Yards	<u>Avg.</u>	<u>TD</u>
1. Johnny Rodgers, WB, 1970-71-72	143	2,479	17.3	25
2. Matt Davison, SE, 1997-98-99-00	93	1,456	15.7	6
3. Jeff Kinney, HB, 1969-70-71	82	864	10.5	3
4. Guy Ingles, SE, 1968-69-70	74	1,157	15.6	11
5. Tim Smith, SE, 1977-78-79	72	1,089	15.1	3
6. Wilson Thomas, SE, 1999-00-01-02	68	969	14.3	6
7. Irving Fryar, WB, 1981-82-83	67	1,196	17.9	11
8. Tom Penney, SE, 1966-67-68	66	926	14.0	2
9. Todd Brown, SE, 1980-81-82	65	1,092	16.8	12
10. Abdul Muhammad, WB, 1991-92-93-94	61	938	15.4	6
Jerry List, TE, 1970-71-72	61	901	14.8	5
Dennis Richnafsky, SE, 1965-66-67	61	676	11.1	5
13. Tracey Wistrom, TE, 1998-99-00-01	58	1,150	19.8	10
14. Bobby Thomas, SE, 1974-75-76	56	1,083	19.3	14
Chuck Malito, SE, 1974-75-76	56	1,057	18.9	8
16. Jon Bostick, SE, 1989-90-91	55	1,083	19.7	15
Junior Miller, TE, 1977-78-79	55	1,045	19.0	12
18. Jim McFarland, TE, 1968-69	53	625	11.8	4
Tony Davis, IB/FB, 1973-74-75	53	499	9.4	4
20. Ritch Bahe, WB, 1972-73-74	52	707	13.6	4
21. Dave Shamblin, SE, 1973-74-75	50	871	17.4	4
22. Freeman White, SE, 1963-64-65	47	820	17.4	8
Brendan Holbein, SE, 1993-94-95-96	47	592	12.6	7
24. Ken Spaeth, TE, 1975-76-77	46	616	13.4	6
25. Frosty Anderson, SE, 1971-72-73	45	898	20.0	13
Bobby Newcombe, WB, 1997-98-99-00	45	660	14.7	4
Morgan Gregory, SE, 1987-88-89	45	579	12.9	5
28. Jamie Williams, TE, 1980-81-82	44	516	11.7	7
29. Johnny Mitchell, TE, 1990-91	42	816	19.4	12
30. Reggie Baul, SE, 1993-94-95	41	720	17.6	5
Kenny Brown, WB, 1977-78-79	41	690	16.8	4
Rod Smith, SE, 1985-86-87	41	640	15.6	4
33. Dennis Morrison, TE, 1966-67	41	553	13.5	2
Bob Revelle, SE, 1972-73	41	509	12.4	4
35. Todd Millikan, TE, 1985-86-87-88	40	825	20.6	14
Frank Simon, SE, 1949-50-51	40	760	19.0	4
Sheldon Jackson, TE, 1995-96-97-98	40	632	15.8	10
38. Larry Frost, HB, 1968-69	39	560	14.4	2
Dana Brinson, WB, 1985-86-87-88	39	550	14.1	3
Nate Turner, WB, 1988-89-90-91	39	535	13.7	0
41. Tony Jeter, SE, 1963-64-65	38	528	13.9	1
Kenny Cheatham, SE, 1995-96-97-98	38	482	12.7	2
43. Dan Schneiss, FB, 1968-69-70	35	331	9.5	3
Jon Vedral, WB, 1993-94-95-96	35	579	16.5	6
Ahman Green, IB, 1995-96-97	35	300	8.6	3
46. Clester Johnson, WB, 1992-93-94-95	34	556	16.4	5
Mark Gilman, TE, 1992-93-94-95	34	462	13.6	2
Harry Wilson, HB, 1964-65-66	34	443	13.0	3
49. Richard Bell, WB, 1987-88-89	33	676	20.5	6
Don Westbrook, WB, 1972-73-74	33	508	15.4	7
Anthony Steels, WB, 1979-80-81	33	486	14.7	3
Corey Dixon, SE, 1991-92-93	33	624	18.9	5



Johnny Rodgers, Wingback, 143 receptions



Matt Davison, Split End, 93 receptions



Jerry List, Tight End, 61 receptions

Receiving Games

Top 10 Games, Receiving Yards

- . 167 Matt Davison, SE, at Texas A&M, Oct. 10, 1998 (10 rec.)
- 2. 166 Chuck Malito, SE, at Hawaii, Dec. 4, 1976 (4 rec.)
- 3. 163 Guy Ingles, SE, vs. Oklahoma State, Oct. 25, 1969 (5 rec.)
- 4. 145 Dennis Richnafsky, SE, at Kansas State, Oct. 7, 1967 (14 rec.)
- 5. 141 Frosty Anderson, SE, vs. Wisconsin, Sept. 29, 1973 (9 rec.)
- 6. 139 Freeman White, SE, vs. Colorado, Oct. 23, 1965 (4 rec.)
- 7. 138 Irving Fryar, WB, at Minnesota, Sept. 17, 1983 (2 rec.)
- 8. 137 Frosty Anderson, SE, at Minnesota, Oct. 13, 1973 (5 rec.)
- 137 Johnny Mitchell, TE, vs. Oklahoma, Nov. 29, 1991 (7 rec.)

10. 133 Guy Ingles, SE, at Kansas, Oct. 20, 1970 (3 rec.) **Bowl Game Record**

138 Johnny Mitchell, TE, vs. Georgia Tech, Citrus Bowl, Jan. 1, 1991 (5 rec.)

Best Receiving Yardage Games by Class

Freshman: 108; Johnny Mitchell, TE, at Kansas, Nov. 10, 1990 (3 rec.)
Note: Johnny Mitchell caught five passes for 138 yards vs. Georgia Tech in the 1991 Citrus Bowl.

Sophomore: 167; Matt Davison, SE, at Texas A&M, Oct. 10, 1998 (10 rec.) Junior: 163; Guy Ingles, SE, vs. Oklahoma State, Oct. 25, 1969 (5 rec.) Senior: 166; Chuck Malito, SE, at Hawaii, Dec. 4, 1976 (4 rec.)

▶ Nebraska Individual Offensive Records

Receiving Season

Individual Season Record Breakdown

Receptions: 55; Johnny Rodgers, WB, 1972 (942 yards, 11 games) **Yards:** 942; Johnny Rodgers, WB, 1972 (55 rec., 11 games)

Yards Per Game: 85.64; Johnny Rodgers, WB, 1972 (942 yards, 11 games) Yards Per Reception:

(min. 5 rec.)—43.00; Matt Herian, TE, 2002 (7 rec., 301 yards) (min. 10 rec.)—26.81; Tracey Wistrom, TE, 1999 (16 rec., 429 yards) (min. 20 rec.)—20.88; Bobby Thomas, SE, 1975 (24 rec., 501 yards)

Touchdowns: 11; Johnny Rodgers, WB, 1971

Most 100-Yard Receiving Games: 4; Johnny Rodgers, WB, 1971, 1972

Top 10 Seasons, Pass Receptions

	•	-		•		
1.	55	Johnny Rodgers,	WB,	1972	(942 yards, 11	games)

- 2. 53 Johnny Rodgers, WB, 1971 (872 yards, 11 games)
- 3. 41 Jeff Kinney, HB, 1969 (433 yards, 10 games)
- 4. 40 Irving Fryar, WB, 1983 (780 yards, 12 games)
- 5. 38 Bob Revelle, SE, 1972 (486 yards, 11 games)
- 6. 37 Wilson Thomas, SE, 2001 (616 yards, 12 games)
- 7. 36 Dennis Richnafsky, SE, 1967 (422 yards, 10 games)
- 8. 35 Johnny Rodgers, WB, 1970 (665 yards, 11 games)
- 9. 34 Guy Ingles, SE, 1970 (603 yards, 11 games)
- 10. 33 Don Westbrook, WB, 1974 (508 yards, 11 games)

Best Pass Reception Seasons by Class

Freshman: 14; Ross Pilkington, SE, 2002 (301 yards, 14 games) Sophomore: 41; Jeff Kinney, HB, 1969 (433 yards, 10 games)

Junior: 53; Johnny Rodgers, WB, 1971 (872 yards, 11 games)

Senior: 55; Johnny Rodgers, WB, 1972 (942 yards, 11 games)

Top 10 Seasons, Receiving Yards

- 1. 942 Johnny Rodgers, WB, 1972 (55 rec., 11 games)
- 2. 872 Johnny Rodgers, WB, 1971 (53 rec., 11 games)
- 3. 780 Irving Fryar, WB, 1983 (40 rec., 12 games)
- 4. 665 Johnny Rodgers, WB, 1970 (35 rec., 11 games)
- 5. 616 Wilson Thomas, SE, 2001 (37 rec., 12 games)
- 6. 615 Chuck Malito, SE, 1976 (30 rec., 12 games)7. 603 Guy Ingles, SE, 1970 (34 rec., 11 games)

- 8. 561 Bobby Thomas, WB, 1976 (30 rec., 12 games)
- 9. 560 Junior Miller, TE, 1978 (30 rec., 11 games)
- 10. 534 Johnny Mitchell, TE, 1991 (31 rec., 11 games)

Best Receiving Yardage Seasons by Class

Freshman: 301; Matt Herian, TE, 2002 (7 rec., 12 games); Ross Pilkington, SE, 2002 (14 rec., 14 games)

Sophomore: 665; Johnny Rodgers, WB, 1970 (35 rec., 11 games)

Junior: 872; Johnny Rodgers, WB, 1971 (53 rec., 11 games)

Senior: 942; Johnny Rodgers, WB, 1972 (55 rec., 11 games)

▶ NebraskaIndividualOffensiveRecords

Receiving Career

Individual Career Record Breakdown

Receptions: 143; Johnny Rodgers, WB, 1970-71-72 (2,479 yards) Consecutive Games Catching Passes: 34; Johnny Rodgers, WB, 1970-71-72 Yards: 2,479; Johnny Rodgers, WB, 1970-71-72 (143 rec.)

Yards Per Game: 75.12; Johnny Rodgers, WB, 1970-71-72 (2,479 yards, 33 games)

Yards Per Reception: (min. 20 rec.)–21.60; Robb Schnitzler, SE, 1984-85-86 (30 rec., 648 yards); (min. 40 rec.)–20.63; Todd Millikan, TE, 1986-87-88 (40 rec., 825 yards)

Touchdowns: 25; Johnny Rodgers, WB, 1970-71-72

Consecutive Passes Caught for Touchdowns: 6; Gerald Armstrong, TE, Sept. 5, 1992-Nov. 7, 1992 (NCAA record)

Consecutive Games Catching Touchdown Passes: 5; Johnny Rodgers, WB, Sept. 18-Oct. 23, 1971

Most 100-yard Receiving Games: 10; Johnny Rodgers, WB, 1970-71-72

Top 10 Receivers by Yards

Pla	ayer, Pos., Years	Rec.	Yards	Avg.	TD
1.	Johnny Rodgers, WB, 1970-71-72	143	2,479	17.3	25
2.	Matt Davison, SE, 1997-98-99-00	93	1,456	15.7	6
3.	Irving Fryar, WB, 1981-82-83	67	1,196	17.9	11
4.	Guy Ingles, SE, 1968-69-70	74	1,157	15.6	11
5.	Tracey Wistrom, TE, 1998-99-00-0	1 58	1,150	19.8	10
6.	Todd Brown, SE, 1980-81-82	65	1,092	16.8	12
7.	Tim Smith, SE, 1977-78-79	72	1,089	15.1	3
8.	Bobby Thomas, SE, 1974-75-76	56	1,083	19.3	14
9.	Jon Bostick, SE, 1989-90-91	55	1,083	19.7	15
10.	Chuck Malito, SE, 1974-75-76	56	1,057	18.9	8

Top 10 Receivers by Yards Per Catch

	1				
Pla	ayer, Pos., Years	Rec.	Yards	Avg.	<u>TD</u>
1.	Robb Schnitzler, SE, 1984-85-86	30	648	21.6	3
2.	Todd Millikan, TE, 1985-86-87-88	40	825	20.6	14
3.	Richard Bell, WB, 1987-88-89	33	676	20.5	6
4.	Frosty Anderson, SE, 1971-72-73	45	898	20.0	13
5.	Tracey Wistrom, TE, 1998-99-00-0	1 58	1,150	19.8	10
6.	Jon Bostick, SE, 1989-90-91	55	1,083	19.7	15
7.	Johnny Mitchell, TE, 1990-91	42	816	19.4	12
8.	Bobby Thomas, SE, 1974-75-76	56	1,083	19.3	14
9.	Junior Miller, TE, 1977-78-79	55	1,045	19.0	12
	Frank Simon, SE, 1949-50-51	40	760	19.0	4

▶ NebraskaIndividual Offensive Records

Receiving by Position

Tight Ends

Receptions, Game: 7; Jim McFarland, vs. Texas A&M, 1969 (117

yards); Johnny Mitchell, vs. Oklahoma, 1991 (137 yards) **Receptions, Season:** 31; Johnny Mitchell, 1991 (534 yards)

Receptions, Career: 61; Jerry List, 1970-71-72 (901 yards)

Yards Gained, Game: 137; Johnny Mitchell, vs. Oklahoma, 1991 (7 rec.)
Note: Johnny Mitchell caught five passes for 138 yards vs. Georgia Tech

in the 1991 Citrus Bowl **Yards Gained, Season:** 560; Junior Miller, 1978 (30 rec.)

Receiving by Position

Yards Gained, Career: 1,150; Tracey Wistrom, 1998-99-00-01 (58 rec.)

Touchdowns, Game: 3; Tracey Wistrom, Iowa, 2000; Tom

Banderas, at Missouri, 1987

Touchdowns, Season: 7; Junior Miller, 1979; Todd Millikan, 1988;

Johnny Mitchell, 1990; Gerald Armstrong, 1992

Touchdowns, Career: 14; Todd Millikan, 1985-86-87-88

Split Ends

Receptions, Game: 14; Dennis Richnafsky, at Kansas St., 1967 (145 yards)

Receptions, Season: 37; Wilson Thomas, 2001 (616 yards)

Receptions, Career: 93; Matt Davison, 1997-98-99-00 (1,456 yards)

Yards Gained, Game: 167; Matt Davison, at Texas A&M, 1998 (10 rec.) Yards Gained, Season: 616; Wilson Thomas, 2001 (37 rec.)

Yards Gained, Career: 1,456; Matt Davison, 1997-98-99-00 (93 rec.)

Touchdowns, Game: 3; Frosty Anderson, at Minnesota, 1973

Touchdowns, Season: 8; Guy Ingles, 1970; Frosty Anderson, 1973

Touchdowns, Career: 15; Jon Bostick, 1989-90-91

Wingbacks

Receptions, Game: 10; Johnny Rodgers, at Kansas State, 1971 (125 yards)

Receptions, Season: 55; Johnny Rodgers, 1972 (942 yards)
Receptions, Career: 143; Johnny Rodgers, 1970-71-72 (2.479 yards)

Yards Gained, Game: 138; Irving Fryar, at Minnesota, 1983 (2 rec.)

Yards Gained, Game: 138; Irving Fryar, at Minnesota, 1983 (2 rec.)

Yards Gained, Season: 942; Johnny Rodgers, 1972 (55 rec.) Yards Gained, Career: 2,479; Johnny Rodgers, 1970-71-72 (143 rec.)

Touchdowns, Game: 3; Johnny Rodgers, vs. Minnesota, 1971

Touchdowns, Season: 11; Johnny Rodgers, 1971

Touchdowns, Career: 25; Johnny Rodgers, 1970-71-72

Running Backs

Receptions, Game: 9; Jeff Kinney, vs. Kansas, 1969 (94 yards)

Receptions, Season: 41; Jeff Kinney, 1969 (433 yards)

Receptions, Career: 82; Jeff Kinney, 1969-70-71 (864 yards)

Yards Gained, Game: 124; Jeff Kinney, vs. Missouri, 1969 (8 rec.)

Yards Gained, Season: 433; Jeff Kinney, 1969 (41 rec.)

Yards Gained, Career: 864; Jeff Kinney, 1969-70-71 (82 rec.)

Touchdowns, Game: 2; Ahman Green, vs. Kansas State, 1995 Touchdowns, Season: 4; Dick Hutton, 1948; Kent McCloughan, 1964

Touchdowns, Career: 6; Dick Hutton, 1946-47-48

▶ NebraskaIndividual Offensive Records

Scoring Game

Individual Game Record Breakdown

Points: 36; Calvin Jones, IB, at Kansas, Nov. 9, 1991 (6 TD)

Touchdowns: 7; Harvey Rathbone, FB, vs. Haskell, Nov. 24, 1910

(Touchdowns were worth 5 points)

Points By Kicking: 22; Dale Klein, PK, at Missouri, Oct. 19, 1985

(7 FG, 1 PAT)

Conversions: 17; Owen Frank, B, vs. Haskell, Nov. 24, 1910

Field Goals: 7; Dale Klein, PK, at Missouri, Oct. 19, 1985

(7 att., NCAA record)

Field Goal Attempts: 7; Dale Klein, PK, at Missouri, Oct. 19, 1985

(7 made, NCAA record)

Most Field Goals Missed: 4; Byron Bennett, PK, at Arizona St.,

Sept. 28, 1991

Longest Nebraska Field Goal Made: 55; Paul Rogers, PK, vs. Kansas, Oct. 18, 1969; Billy Todd, PK, vs. Kansas, Nov. 12, 1977; Chris Drennan, PK, vs. Northern Illinois, Sept. 9, 1989

Top 10 Longest Rushing Touchdowns

- 1. 95 Eric Crouch, QB, at Missouri, Sept. 29, 2001
- 2. 94 Craig Johnson, IB, vs. Kansas, Oct. 13, 1979
 - 94 Roger Craig, IB, vs. Florida State, Sept. 19, 1981

- 4. 93 Mike Rozier, IB, at Kansas State, Oct. 17, 1981
- 5. 92 Tyreese Knox, IB, vs. Missouri, Oct. 18, 1986
- 6. 90 Calvin Jones, IB, vs. Oklahoma State, Oct. 10, 1992
- 7. 89 Jarvis Redwine, IB, vs. Oklahoma, Nov. 22, 1980
- 8. 84 Tom Rathman, FB, vs. Colorado, Oct. 26, 1985
- 9. 82 Rick Berns, IB, vs. Missouri, Nov. 18, 1978
 - 82 I.M. Hipp, IB, at Kansas State, Oct. 8, 1977

Bowl Game Record

75 Tommie Frazier, QB, vs. Florida, Jan. 3, 1996, Fiesta Bowl

Top 10 Longest Receiving Touchdowns

- 1. 95 Freeman White, SE, (Fred Duda), vs. Colorado, Oct. 23, 1965
- 2. 92 Freeman White, SE, (Bob Churchich), at Kansas, Nov. 7, 1964
- 3. 90 Ross Pilkington, SE, (Jammal Lord), at Iowa St., Sept. 28, 2002
- 82 Todd Millikan, TE, (Steve Taylor), vs. Missouri, Oct. 29, 1988
 82 Von Sheppard, WB, (Travis Turner), vs. Kansas, Nov. 16, 1985
- 62 Von Sneppard, W.B., (Travis Turner), vs. Kansas, Nov. 10, 1963
- $6.\ \ 80\ \ Matt\,Herian, TE, (Jammal\,Lord), vs.\,Colorado, Nov.\,29, 2002$
 - 80 Jerry List, TE, (Jerry Tagge), at Hawaii, Dec. 4, 1971
 - 80 Guy Ingles, SE, (Van Brownson), at Kansas, Oct. 17, 1970
- 9. 78 Richard Bell, WB, (Steve Taylor), vs. South Carolina, Oct. 3, 1987
 - 78 Craig Johnson, IB, (Tim Hager), at Kansas, Nov. 4, 1978

Bowl Game Record

69 Matt Davison, SE, (Bobby Newcombe, WB), vs. Northwestern, Dec. 30, 2000, Alamo Bowl

Most Field Goals Made in a Game

- 1. 7 Dale Klein, PK, at Missouri, Oct. 19, 1985
- 2. 4 Kris Brown, PK, vs. Texas A&M, Dec. 6, 1997
 - 4 Kris Brown, PK, at Kansas State, Oct. 5, 1996
- 24 times, most recently Josh Brown, PK, vs. Mississippi,
 Dec. 27, 2002; first time, Vic Halligan, T/PK, vs. Iowa, Nov. 21,
 1914; six times by Kris Brown, PK, 1995-96-97-98

Bowl Game Record

4 Paul Rogers, PK, vs. Georgia, Dec. 20, 1969, Sun Bowl

Top 10 Longest Field Goals

- 1. 55 Chris Drennan, PK, vs. Northern Illinois, Sept. 9, 1989
 - 55 Paul Rogers, PK, vs. Kansas, Oct. 18, 1969
 - 55 Billy Todd, PK, vs. Kansas, Nov. 12, 1977
- 4. 54 Rich Sanger, PK, vs. Texas A&M, Sept. 16, 1972
- 5. 52 Kevin Seibel, PK, at Colorado, Oct. 25, 1980
- 6. 51 Paul Rogers, PK, vs. Wyoming, Sept. 14, 1968
 - 51 Kris Brown, PK, vs. Texas, Dec. 7, 1996
- 8. 50 Chris Drennan, PK, at Colorado, Nov. 28, 1987
 - 50 Dale Klein, PK, at Kansas State, Nov. 2, 1985
 - 50 Kevin Seibel, PK, vs. Kansas State, Nov. 8, 1980
 - 50 Kris Brown, PK, at Kansas State, Oct. 5, 1996

Bowl Game Record

51 Josh Brown, PK, vs. Northwestern, Dec. 30, 2000, Alamo Bowl

Other Bowl Game Field Goals of 50 yards

- 50 Gregg Barrios, PK, vs. Miami, Jan. 1, 1989, Orange Bowl
- 50 Paul Rogers, PK, vs. Georgia, Dec. 20, 1969, Sun Bowl
- ▶ NebraskaIndividualOffensiveRecords

Scoring Season

Individual Season Record Breakdown

Points: 174; Mike Rozier, IB, 1983

Points Per Game: 17.4; Bobby Reynolds, HB, 1950 (9 games, 157 points)

Touchdowns: 29; Mike Rozier, IB, 1983

Points By Kicking: 116; Kris Brown, PK, 1997 **Conversions:** 62; Kris Brown, PK, 1997 (62 att.)

Conversion Attempts: 62; Kris Brown, PK, 1997 (62 made) PAT Kicks. No Misses: 62: Kris Brown, PK, 1997 (62 att.)

Field Goals: 18; Kris Brown, PK, 1997 (21 att.)

Field Goal Attempts: 21; Kris Brown, PK, 1997 (18 made), 1998 (14 made)

Highest Field-Goal Percent (min. 5 att.): 88.89; Eddie Neil, PK, 1981 (8-9)

Perfect PAT Seasons: 1985: Dale Klein, PK, (38-38); 1987: Chris Drennan, PK, (53-53); 1988: Gregg Barrios, PK, (24-24); 1989: Gregg Barrios, PK, (57-57); 1997: Kris Brown, PK, (62-62); 2000: Josh Brown, PK, (60-60); 2002: Josh Brown, PK, (46-46)

Top 10 Points Scored in a Season

- 1. 174 Mike Rozier, IB, 1983 (29 TD)
- 2. 157 Bobby Reynolds, HB, 1950 (22 TD, 25 PAT)
- 3. 132 Ahman Green, IB, 1997 (22 TD)
- 4. 120 Eric Crouch, OB, 2000 (20 TD)
- 5. 116 Kris Brown, PK, 1997 (62 PAT, 18 FG)
 - 116 Eric Crouch, QB, 2001 (19 TD, 1 PAT)
- 7. 114 Scott Frost, QB, 1997 (19 TD)
- 3. 102 Johnny Rodgers, WB, 1971 (17 TD)
 - 102 Johnny Rodgers, WB, 1972 (17 TD)
 - 102 Mike Rozier, IB, 1982 (17 TD)
 - 102 Eric Crouch, QB, 1999 (17 TD)

Most Points Scored in a Season by Class

Freshman: 97; Kris Brown, PK, 1995 (58 PAT, 13 FG) **Sophomore:** 157; Bobby Reynolds, HB, 1950 (22 TD, 25 PAT)

Junior: 132; Ahman Green, IB, 1997 (22 TD) **Senior:** 174; Mike Rozier, IB, 1983 (29 TD)

Top 10 Touchdowns Scored in a Season

- 1. 29 Mike Rozier, IB, 1983
- 2. 22 Bobby Reynolds, HB, 1950
 - 22 Ahman Green, IB, 1997
- 4. 20 Eric Crouch, QB, 2000
- 5. 19 Scott Frost, OB, 1997
- 19 Eric Crouch, QB, 2001
- 7. 17 Eric Crouch, QB, 1999
 - 17 Johnny Rodgers, WB, 1971
 - 17 Johnny Rodgers, WB, 1972
 - 17 Mike Rozier, IB, 1982
 - ▶ Nebraska Individual Offensive Records

Scoring Career

Individual Career Record Breakdown

Points: 388; Kris Brown, PK, 1995-96-97-98

Points Per Game: 9.2; Bobby Reynolds, HB, 1950-51-52 (23 games, 211 points)

Touchdowns: 61; Eric Crouch, QB, 1998-99-00-01

Points By Kicking: 388; Kris Brown, PK, 1995-96-97-98 (217 PAT, 57 FG)

Conversions: 217; Kris Brown, PK, (NCAA Record),

1995-96-97-98 (222 att.)

Conversion Attempts: 222; Kris Brown, PK, (ties NCAA Record), 1995-96-97-98 (217 made)

Highest Conversion Percent (min. 80 att.): 98.4; Gregg Barrios, PK, 1986-88-89-90 (127-129)

Consecutive Conversions Made: 114; Kris Brown, PK, Nov. 16, 1996-Nov. 14, 1998 (125 including 11-11 in two bowl games)

Field Goals: 57; Kris Brown, PK, 1995-96-97-98 (77 att.)

Field Goal Attempts: 77; Kris Brown, PK, 1995-96-97-98 (57 made) Highest Field-Goal Percent (min. 10 att.): 75.0; Dean Sukup, PK, 1978-79 (12-16)

Consecutive Field Goals Made: 17; Kris Brown, PK, Sept. 20, 1997-Sept. 12, 1998

▶ Nebraska Individual Offensive Records

All-Purpose Yards Game

Individual Game Record Breakdown

Attempts: 40; Lawrence Phillips, IB, at Iowa State, Nov. 12, 1994 (223 yards)
Yards: 298; Calvin Jones, IB, at Kansas, Nov. 9, 1991 (28 att.)
Yards Per Attempt (min. 15 att.): 16.63; Johnny Rodgers, WB, at Colorado, Nov. 4, 1972 (16 att., 266 yards)

Top 10 Games, All-Purpose Yards

- 1. 298 Calvin Jones, IB, at Kansas, Nov. 9, 1991 (28 att.)
- 2. 289 Rick Berns, IB, vs. Missouri, Nov. 18, 1978 (39 att.)
- 3. 285 Mike Rozier, IB, vs. Kansas, Nov. 12, 1983 (32 att.)
- 4. 284 I.M. Hipp, IB, vs. Indiana, Oct. 1, 1977 (29 att.)
- 5. 266 Johnny Rodgers, WB, at Colorado, Nov. 4, 1972 (16 att.)
- 6. 256 Ken Clark, IB, vs. Oklahoma State, Oct. 15, 1988 (27 att.)
- 7. 251 Mike Rozier, IB, vs. Oklahoma State, Nov. 6, 1982 (33 att.)
 - 251 Keith Jones, IB, at Colorado, Nov. 28, 1987 (16 att.)
 - 251 Tyrone Hughes, WB, at Kansas State, Oct. 6, 1990 (11 att.)
- 10. 242 Ahman Green, IB, vs. Washington State, Sept. 30, 1995 (16 att.)

Best All-Purpose Yard Games by Class

Freshman: 298; Calvin Jones, IB, at Kansas, Nov. 9, 1991 (28 att.) **Sophomore:** 284; I.M. Hipp, IB, vs. Indiana, Oct. 1, 1977 (29 att.) **Junior:** 256; Ken Clark, IB, vs. Oklahoma State, Oct. 15, 1988 (27 att.) **Senior:** 289; Rick Berns, IB, vs. Missouri, Nov. 18, 1978 (39 att.)




Calvin Jones set the Nebraska single-game record as a freshman with 298 all-purpose yards on 28 attempts in the Huskers' 59-23 win over Kansas on Nov. 9, 1991.


Top 50 Career Scorers

(Totals do not include bowl games from 1946 to 2001. The NCAA began including bowl games in statistics in 2002.)


Pla	nyer, Years	<u>TD</u>	PAT	2PAT	<u>FG</u>	<u>TP</u>
1.	Kris Brown, PK, 1995-96-97-98	0	217-222	0	57-77	388
2.	Eric Crouch, QB, 1998-99-00-01	61	0	1	0	368
3.	Josh Brown, PK, 1999-00-01-02	0	186-190	0	43-62	315
4.	Mike Rozier, IB, 1981-82-83	52	0	0	0	312
5.	Ahman Green, IB, 1995-96-97	45	0	0	0	270
6.	Johnny Rodgers, WB, 1970-71-72	44	0	0	0	264
7.	Calvin Jones, IB, 1991-92-93	42	0	0	0	252
8.	Byron Bennett, PK, 1990-91-92-93	0	150-156	0	24-39	222
	Tommie Frazier, QB, 1992-93-94-95	36	0	3	0	222
10.	Bobby Reynolds, HB/PK, 1950-51-52	28	40-49	0	1-2	211
11.	Gregg Barrios, PK, 1986-88-89-90	0	127-129	0	26-35	205
12.	Rich Sanger, PK, 1971-72-73	0	149-161	0	18-35	203
13.	Keith Jones, IB, 1984-85-86-87	33	0	1	0	200
14.	Kevin Seibel, PK, 1980-81-82	0	151-156	0	16-30	199
15.	Dale Klein, PK, 1984-85-86	0	115-118	0	27-41	196
16.	Jeff Kinney, HB, 1969-70-71	32	0	1	0	194
	Steve Taylor, QB, 1985-86-87-88	32	0	1	0	194
18.	Rick Berns, IB/FB, 1976-77-78	30	0	0	0	180
	Lawrence Phillips, IB, 1993-94-95	30	0	0	0	180
<u>20.</u>	Ken Clark, IB, 1987-88-89	29	0	1	0	176
	Scott Frost, QB, 1996-97	28	0	0	0	168
22.	Joe Orduna, HB, 1967-68-69	27	0	1	0	164
23.	Correll Buckhalter, IB, 1997-98-99-00	27	0	0	0	162
24.	Roger Craig, IB, 1980-81-82	26	0	0	0	156
	Dahrran Diedrick, IB, 1999-00-01-02	26	0	0	0	156
26.	Paul Rogers, PK, 1968-69-70	0	89-96	0	20-47	149
	Derek Brown, IB, 1990-91-92	24	0	0	0	144
	Jeff Smith, IB, 1982-83-84	23	0	1	0	140
	Billy Todd, PK, 1977-78	0	70-71	0	22-34	136
	Chris Drennan, PK, 1985-87-88-89	0	88-90	0	14-20	130
31.	Tony Davis, IB/FB, 1973-74-75	21	0	1	0	128
	I.M. Hipp, IB, 1977-78-79	21	0	1	0	128
	Mike Coyle, PK, 1973-74-75	0	78-84	0	15-28	123
34.	Dan Alexander, IB, 1997-98-99-00	20	0	0	0	120
	Damon Benning, IB, 1993-94-95-96	20	0	0	0	120
	Irving Fryar, WB, 1981-82-83	19	0	2	0	118
	Bobby Newcombe, WB/QB, 1997-98-99-00	19	0	0	0	114
	Kent McCloughan, HB, 1962-63-64	18	0	2	0	112
39.	Monte Anthony, IB, 1973-74-75-76	18	0	0	0	108
	Jarvis Redwine, IB, 1979-80	18	0	0	0	108
	Turner Gill, QB, 1980-81-82-83	18	0	0	0	108
	Leodis Flowers, IB, 1988-89-90	18	0	0	0	108
	DeAngelo Evans, IB, 1996-98-99	18	0	0	0	108
	Dennis Claridge, QB, 1961-62-63	17	0	2	0	106
45.	John O'Leary, IB, 1973-74-75	17	0	0	0	102
	Craig Johnson, IB, 1978-79-80	17	0	0	0	102
40	Gerry Gdowski, QB, 1986-87-88-89	17	0	0	0	102
	John Bordogna, QB, 1951-52-53	16	4-6	0	0	100
	Mickey Joseph, QB, 1988-89-90-91	16	0	1	0	98
50.	Doug DuBose, IB, 1982-84-85	16	0	0	0	96



Kris Brown, Place-kicker, 388 points



Eric Crouch, Quarterback, 368 points



Josh Brown, Place-kicker, 315 points

All-Purpose Yards Season

Individual Season Record Breakdown

Attempts: 308; Lawrence Phillips, IB, 1994 (1,894 yards)

Yards: 2,486; Mike Rozier, IB, 1983 (296 att.)

Yards Per Attempt (min. 100 att.): 15.02; Johnny Rodgers, WB,

1971 (132 att., 1,983 yards)

Top 10 Seasons, All-Purpose Yards

- 1. 2,486 Mike Rozier, IB, 1983 (296 att.)
- 2. 2,011 Johnny Rodgers, WB, 1972 (160 att.)
- 3. 1.983 Johnny Rodgers, WB, 1971 (132 att.)
- 4. 1,982 Ahman Green, IB, 1997 (278 att.)
- 5. 1,894 Lawrence Phillips, IB, 1994 (308 att.)
- 6. 1,790 Mike Rozier, IB, 1982 (252 att.)
- 7. 1,631 Bobby Reynolds, HB, 1950 (212 att.)
- 8. 1,592 Johnny Rodgers, WB, 1970 (114 att.)
- 9. 1,542 Ken Clark, IB, 1988 (238 att.)
- 10. 1,488 Doug DuBose, IB, 1985 (217 att.)

Best All-Purpose Yard Seasons by Class

Freshman: 1,259; Ahman Green, IB, 1995 (157 att.) Sophomore: 1,894; Lawrence Phillips, IB, 1994 (308 att.) Junior: 1,983; Johnny Rodgers, WB, 1971 (132 att.) Senior: 2,486; Mike Rozier, IB, 1983 (296 att.)

▶ Nebraska Individual Offensive Records

All-Purpose Yards Career

Individual Career Record Breakdown

Attempts: 708; Mike Rozier, IB, 1981-82-83 (5,445 yards) **Yards:** 5,586; Johnny Rodgers, WB, 1970-71-72 (406 att.) **Yards Per Attempt (min. 200 att.):** 13.76; Johnny Rodgers, WB, 1970-71-72 (406 att., 5,586 yards)

Top 10 Careers, All-Purpose Yards

- 1. 5,586 Johnny Rodgers, WB, 1970-71-72 (406 att.)
- 2. 5,445 Mike Rozier, IB, 1981-82-83 (708 att.)
- 3. 4,280 Ahman Green, IB, 1995-96-97 (574 att.)
- 4. 3,543 Eric Crouch, QB, 1998-99-00-01 (651 att.)
- 5. 3,457 Calvin Jones, IB, 1991-92-93 (485 att.)
- 6. 3,385 Jeff Kinney, HB, 1969-70-71 (622 att.)
- 7. 3,242 Ken Clark, IB, 1987-88-89 (508 att.)
- 8. 3,219 Jeff Smith, IB, 1980-82-83-84 (419 att.)
- 9. 3,158 Derek Brown, IB, 1990-91-92 (494 att.)
- 10. 3,034 Rick Berns, IB/FB, 1976-77-78 (485 att.)

▶ Nebraska Individual Offensive Records

Pancakes

(Pancakes are not an official NCAA statistic, but have been kept at Nebraska since 1995. Totals do not include bowl games.)

Knockdown Blocks

Game: 32; Toniu Fonoti, OG, vs. Texas Tech, Oct. 20, 2001

Season: 201; Toniu Fonoti, OG, 2001 (12 games)

Season Average: 16.75; Toniu Fonoti, OG, 2001 (201 in 12 games)

Career: 379; Toniu Fonoti, OG, 1999-00-01 (35 games)

Career Average (minimum 25 games): 10.82; Toniu Fonoti, OG,

(379 in 35 games)



Toniu Fonoti owns every Husker pancake record, setting a season record with 201 pancakes in 2001, which includes a school-record 32-pancake effort against Texas Tech on Oct. 20, 2001. Fonoti ended his three-year career as the school record holder with 379 career pancakes.

Top 10 Pancake Games

- 1. 32 Toniu Fonoti, OG, vs. Texas Tech, 2001
- 2. 28 Richie Incognito, OT, at Texas A&M, 2002
- 3. 25 Toniu Fonoti, OG, vs. Kansas State, 2001
- 4. 24 Dan Vili Waldrop, OT, at Texas A&M, 2002
- 5. 23 Russ Hochstein, OG, at Notre Dame, 2000
 - 23 Josh Heskew, C, at California, 1998
- 7. 22 Richie Incognito, OT, vs. Texas, 2002
- 8. 20 Dave Volk, OT, vs. Kansas State, 1999
 - 20 Toniu Fonoti, OG, at Baylor, 2001
 - 20 John Garrison, C, vs. Kansas State, 2001

Bowl Game Record

21 Toniu Fonoti, OG, vs. Northwestern, Dec. 30, 2000, Alamo Bowl

Top 10 Pancake Seasons

- 1. 201 Toniu Fonoti, OG, 2001 (12 games)
- 2. 171 Richie Incognito, OG, 2002 (13 games)
- 3. 155 Toniu Fonoti, OG, 2000 (11 games)
- 4. 145 Dominic Raiola, C, 2000 (11 games)
- 5. 143 Russ Hochstein, OG, 2000 (11 games)
 - . 140 Dominic Raiola, C, 1999 (12 games)
 - 140 John Garrison, C, 2002 (13 games)
- 8. 136 Aaron Taylor, OG, 1997 (12 games)
 - 128 Aaron Taylor, C, 1995 (11 games)
- 10. 126 Russ Hochstein, OG, 1999 (12 games)

Top 10 Pancake Careers

- 1. 379 Toniu Fonoti, OG, 1999-00-01 (35 games)
- 2. 377 Aaron Taylor, C/OG, 1995-96-97 (35 games)
- 3. 361 Dominic Raiola, C, 1998-99-00, (35 games)
- 4. 346 Russ Hochstein, OG, 1997-98-99-00 (40 games)
- 5. 343 Dave Volk, OT, 1998-99-00-01 (47 games)
- 6. 282 Josh Heskew, C, 1996-97-98 (46 games)
- 7. 271 John Garrison, C, 1999-00-01-02 (48 games)
- 8. 270 Eric Anderson, OT, 1995-96-97 (34 games)
- 9. 265 Chris Dishman, OG, 1995-96-97 (35 games)
- 10. 212 James Sherman, OG, 1996-97-98-99 (43 games)

Nebraska Individual Special Teams Records

(Totals do not include bowl games from 1946 to 2001. The NCAA began including bowl games in statistics in 2002.)

▶ Nebraska Individual Special Teams Records

Punting Game

Individual Game Record Breakdown

Punts: 18: Paul Dobson, vs. Notre Dame, Nov. 28, 1918 Highest Average (min. 3 punts): 57.6; Dan Hadenfeldt, vs.

Colorado, Nov. 26, 1999 (7 punts, 403 yards)

Longest Nebraska Punt: 87; Mike Stigge, vs. Okla. State, Oct. 10, 1992

Top 10 Longest Punts

- 1. 87 Mike Stigge, vs. Oklahoma State, Oct. 10, 1992
- 2. 74 Jesse Kosch, vs. Arizona State, Sept. 16, 1995
- 73 3. Darin Erstad, at Oklahoma, Nov. 25, 1994
- 73 Dan Hadenfeldt, vs. California, Nov. 26, 1999
- 5. 71 Kyle Larson, vs. Utah State, Sept. 7, 2002 70
- Dan Wingard, at Missouri, Oct. 19, 1985 7. 69 Grant Campbell, at Iowa State, Nov. 13, 1982
- 8. 68
 - Kyle Larson, vs. Oklahoma, Oct. 27, 2001
 - 68 Darin Erstad, vs. Kansas, Nov. 5, 1994
 - 68 Grant Campbell, vs. Iowa State, Nov. 14, 1981
 - 68 Randy Lessman, at Oklahoma State, Oct. 18, 1974
 - 68 Mike Stigge, vs. Washington, Sept. 21, 1991

Bowl Game Record

- 62 Grant Campbell, vs. Clemson, Jan. 1, 1982, Orange Bowl
- ▶ Nebraska Individual Special Teams Records

Punting Season

Individual Season Record Breakdown

Punts: 73; Kyle Larson, 2002 (43.23 avg.)

Highest Average (min. 30 punts): 44.98; Dan Hadenfeldt, 1999 (2,924 yards, 65 punts)

Top 10 Seasons, Punting Average

- 44.98 Dan Hadenfeldt, 1999 (2,924 yards, 65 punts)
- 44.94 Bill Lafleur, 1998 (2,337 yards, 52 punts)
- 44.70 Jesse Kosch, 1996 (1,967 yards, 44 punts)
- 43.79 Dan Hadenfeldt, 2000 (1,708 yards, 39 punts)
- 43.36 Grant Campbell, 1981 (1,821 yards, 42 punts)
- 43.23 Kyle Larson, 2002 (3,156 yards, 73 punts)
- 43.21 Mike Stigge, 1992 (2,290 yards, 53 punts)
- 42.60 Darin Erstad, 1994 (2,130 yards, 50 punts)
- 42.52 Kyle Larson, 2001 (2,381 yards, 56 punts)
- 10. 42.04 Dan Wingard, 1985 (1,934 yards, 46 punts)
 - Nebraska Individual Special Teams Records

Punting Career

Individual Career Record Breakdown

Punts: 167; Mike Stigge, 1989-90-91-92 (41.75 avg.)

Highest Average (min. 100 punts): 44.54; Dan Hadenfeldt, 1997-98-99-00 (4,632 yards, 104 punts)

Top 10 Careers, Punting Average

- 44.54 Dan Hadenfeldt, 1997-98-99-00 (4,632 yards, 104 punts)
- 42.92 Kyle Larson, 2001-02 (5,537 yards, 129 punts) 2.
- 3. 41.92 Jesse Kosch, 1994-95-96-97 (4,234 yards, 101 punts)
- 41.75 Mike Stigge, 1989-90-91-92 (6,973 yards, 167 punts)
- 41.04 Scott Livingston, 1982-83-84 (3,406 yards, 83 punts)
- 41.00 Grant Campbell, 1980-81-82 (3,157 yards, 77 punts)
- 40.44 Jack Pesek, 1946-47 (2,831 yards, 70 punts)
- 40.18 Rich Sanger, P/PK, 1971-72-73 (4,259 yards, 106 punts) 40.03 Tim Smith, P/SE, 1977-78-79 (6,005 yards, 150 punts)
- 39.98 John Kroeker, 1986-87-88 (5,038 yards, 126 punts)
- 39.67 Randy Lessman, 1975-76 (6,545 yards, 165 punts)

▶ Nebraska Individual Special Teams Records

Punt Returns Game

Individual Game Record Breakdown

Returns: 9; Dana Stephenson, CB/P, at TCU, Oct. 25, 1967 (68 yards) Yards: 170; Johnny Rodgers, WB, at Oklahoma St., Oct. 23, 1971 (7 ret.) Yards Per Return (min. 3 ret.): 37.00; Larry Wachholtz, S, vs.

Colorado, Oct. 23, 1965 (3 ret., 111 yards)

Touchdowns: 2; DeJuan Groce, RCB, vs. Troy State, Aug. 31, 2002 (83 and 72 yards) - ties NCAA record

Longest Nebraska Punt Return: 94 (TD); Bobby Newcombe, WB, vs. Missouri, Sept. 30, 2000

Longest Nebraska Punt Return, No TD: 68; Corey Dixon, SE, at Colorado, Oct. 30, 1993

Top 10 Longest Punt Returns

- 1 94 Bobby Newcombe, WB, vs. Missouri, Sept. 30, 2000 (TD)
- 2. 92 Johnny Rodgers, WB, at Oklahoma State, Oct. 23, 1971 (TD)
- 3. 89 DeJuan Groce, RCB, vs. Missouri, Oct. 12, 2002 (TD)
- 4. 87 Dave Butterfield, CB, vs. Texas Christian, Sept. 25, 1976 (TD)
- 5. 84 Pat Fischer, HB, vs. Oklahoma State, Nov. 12, 1960 (TD)
- DeJuan Groce, RCB, vs. Troy State, Aug. 31, 2002 (TD) 6. 83
 - 82 Don Bloom, HB, vs. Kansas State, Nov. 6, 1948 (TD)
 - 82 Ron Clark, HB, at Penn State, Oct. 15, 1949 (TD)
 - 82 Irving Fryar, WB, at Hawaii, Dec. 4, 1982 (TD)
- 10. 80 Kenny Brown, WB, vs. New Mexico State, Oct. 6, 1979 (TD)
 - 80 Rod Smith, SE, vs. Utah State, Sept. 5, 1987 (TD)

Bowl Game Record

Johnny Rodgers, WB, vs. Alabama, Jan. 1, 1972 Orange Bowl (TD)

Other Bowl Game Punt Return Touchdowns

- DeJuan Groce, RCB, vs. Miami, Jan. 3, 2002 Rose Bowl (TD)
- 60 DeJuan Groce, RCB, vs. Mississippi, Dec. 27, 2002 Independence Bowl (TD)
- Dana Brinson, WB, vs. Florida State, Jan. 1, 1988, Fiesta Bowl (TD)
- ▶ Nebraska Individual Special Teams Records

Punt Returns Season

Individual Season Record Breakdown

Returns: 43; DeJuan Groce, RCB, 2002 (732 yards)

Yards: 732; DeJuan Groce, RCB, 2002 (43 ret.)


Yards Per Return (min. 10 ret.): 20.33; Bobby Newcombe, WB, 1997 (12 returns, 244 yards)

Touchdowns: 4; DeJuan Groce, RCB, 2002

Top 10 Season Punt Return Yards

- 732 DeJuan Groce, RCB, 2002 (43 ret.) 1.
- 2. 618 Johnny Rodgers, WB, 1972 (39 ret.)
- 3. 548 Johnny Rodgers, WB, 1971 (33 ret.)
- 469 4. DeJuan Groce, RCB, 2001 (33 ret.)
- 5. 452 Larry Wachholtz, S, 1965 (31 ret.)
- 349 Johnny Rodgers, WB, 1970 (26 ret.) 6.
- 7. 330 Dana Brinson, WB, 1986 (27 ret.)
- 8. 318 Irving Fryar, WB, 1981 (24 ret.)
- 9. 299 Larry Wachholtz, S, 1966 (29 ret.)
- 10. 294 Bobby Newcombe, WB, 1999 (16 ret.)

Note: Johnny Rodgers (1971) and Joe Walker (1998) are the only Huskers to return a punt and kickoff for a touchdown in the same season. In 1971, Rodgers had a 98-yard kickoff return against Texas A&M and three punt returns for touchdowns (92 at Oklahoma State, 62 vs. Iowa State, 72 vs. Oklahoma). In 1998, Walker tied an NCAA record by returning a punt, a kickoff and an interception for touchdown in the same season. Walker opened the year with a 99-yard kickoff return touchdown against Louisiana Tech, before adding a 73-yard punt return for a touchdown against Oklahoma State and a 65-yard interception return at Iowa State.



Heisman Trophy winner Johnny Rodgers owns Nebraska records for career punt return vards and punt return touchdowns. The "Jet" and his mesmerizing running style helped Nebraska win national titles in 1970 and 1971.

▶ Nebraska Individual Special Teams Records

Punt Returns Career

Individual Career Record Breakdown

Returns: 98; Johnny Rodgers, WB, 1970-71-72 (1,515 yards) **Yards:** 1,515; Johnny Rodgers, WB, 1970-71-72 (98 ret.)

Yards Per Return: 18.33; Pat Fischer, HB, 1958-59-60 (30 ret., 550 yards)

Touchdowns: 7; Johnny Rodgers, WB, 1970-71-72 (ties NCAA record)

Top 10 Career Punt Return Yards

- 1. 1,515 Johnny Rodgers, WB, 1970-71-72 (98 ret.)
- 2. 1,218 DeJuan Groce, RCB, 1999-00-01-02 (78 ret.)
- 3. 829 Bobby Newcombe, WB, 1997-98-99-00 (48 ret.)
- 4. 817 Tyrone Hughes, WB, 1989-90-91-92 (65 ret.)
- 5. 788 Larry Wachholtz, S, 1964-65-66 (62 ret.)
- 767 6. Dana Brinson, WB, 1985-86-87-88 (77 ret.)
- 7. 708 Irving Fryar, WB, 1981-82-83 (60 ret.)
- 665 Jeff Smith, IB, 1981-82-83-84 (44 ret.) 8.
- Joe Walker, ROV, 1997-98-99-00 (78 ret.) 9. 653
- 10.550 Pat Fischer, HB, 1958-59-60 (30 ret.)

Nebraska Individual Special Teams Records

Kickoff Return Game

Individual Game Record Breakdown

Returns: 7: Josh Davis, IB, at Kansas St., Nov. 16, 2002 (186 yards) Joe Walker, ROV, at Missouri, Nov. 8, 1997 (185 yards)

Yards: 186; Josh Davis, IB, at Kansas St., Nov. 16, 2002 (7 returns) Yards Per Return (min. 3 ret.): 51.0; Tyrone Hughes, WB, at Kansas State, Oct. 6, 1990 (3 ret., 153 yards)

Touchdowns: 1; by several players, most recently Joe Walker, ROV, vs. Louisiana Tech, Aug. 29, 1998 (99 yards)

Longest Nebraska Kickoff Return: 105 (TD); Owen Frank, B, vs. Kansas State, Oct. 14, 1911; Modern record: 100 (TD); Ron Clark, HB, at Kansas State, Oct. 8, 1949

Top 10 Longest Kickoff Returns

- 105 Owen Frank, B, vs. Kansas State, Oct. 14, 1911 2.
 - Ron Clark, HB, at Kansas State, Oct. 8, 1949
- 3. Tyrone Hughes, WB, at Kansas State, Oct. 6, 1990
 - 99 Joe Walker, ROV, vs. Louisiana Tech, Aug. 29, 1998
- 5. 98 Keith Jones, IB, vs. Kansas, Nov. 16, 1985
 - 98 Johnny Rodgers, WB, vs. Texas A&M, Sept. 25, 1971
- 7. 93 Mike Rozier, IB, at Kansas State, Nov. 7, 1981
- 92 Pat Fischer, HB, vs. Penn State, Sept. 20, 1958 8.
 - 92 Bob Smith, HB, at Missouri, Oct. 27, 1951
- 89 Frank Solich, FB, vs. Oklahoma State, Nov. 14, 1964

Bowl Game Record

- Willie Ross, HB, vs. Miami, Dec. 15, 1962, Gotham Bowl
- ▶ Nebraska Individual Special Teams Records

Kickoff Returns Season

Individual Season Record Breakdown

Returns: 42: Josh Davis, IB, 2002 (994 vards) Yards: 994; Josh Davis, IB, 2002 (42 ret.)

Yards Per Return (min. 5 ret.): 33.71; Pat Fischer, HB, 1958 (7 ret., 236 yards)

Touchdowns: 1; by several players, most recently Joe Walker, ROV, vs. Louisiana Tech, Aug. 29, 1998 (99 yards)

Top 10 Season Kickoff Return Yards

- 994 Josh Davis, IB, 2002 (42 ret.) 1.
- 2. Josh Davis, IB, 2001 (25 ret.)
- 3. 523 Tyrone Hughes, WB, 1990 (18 ret.)
- 4. Dana Brinson, WB, 1988 (23 ret.)
- 5. 424 Tyrone Hughes, WB, 1992 (19 ret.)
- 6. 389 Joe Walker, ROV, 1997 (15 ret.)
- 7. 372 Frank Solich, FB, 1965 (17 ret.)
- 8. 366 Joe Walker, ROV, 1998 (17 ret.)
- 9. 359 Johnny Rodgers, WB, 1970 (17 ret.)
- 10. 338 Tyrone Hughes, WB, 1991 (16 ret.)
 - ▶ Nebraska Individual Special Teams Records

Kickoff Returns Career

Individual Career Record Breakdown

Returns: 69: Josh Davis, IB, 2000-01-02 (1.669 vards)

Yards: 1,669; Josh Davis, IB, 2000-01-02 (69 ret.) Yards Per Return (min. 10 ret.): 28.29; Tyrone Hughes, WB,

1989-90-91-92 (51 ret., 1,443 yards)

Touchdowns: 1; by several players, most recently Joe Walker, ROV, 1997-98-99-00


Top 10 Career Kickoff Return Yards

- 1,669 Josh Davis, IB, 2000-01-02 (69 ret.) 1.
 - 1,443 Tyrone Hughes, WB, 1989-90-91-92 (51 ret.)
- 3. Joe Walker, ROV, 1997-98-99-00 (53 ret.) 1.159
- 1,154 Dana Brinson, WB, 1985-86-87-88 (51 ret.) 4.
- 5. Johnny Rodgers, WB, 1970-71-72 (35 ret.) 847
- 6. 818 Frank Solich, FB, 1963-64-65 (35 ret.)
- 7. 797 Ron Clark, HB, 1949-50-54
- Pat Fischer, HB, 1958-59-60 (31 ret.) 8. 786
- 9. 783 Bob Smith, HB, 1951-52-53-54 (31 ret.)
- 10. 770 Damon Benning, IB, 1993-94-95-96 (32 ret.)

Top 50 Career Tackle Leaders

(Totals do not include bowl games from 1965 to 2001. The NCAA began including bowl games in statistics in 2002.)

Statistics iii 2002.)	(ITE)	ъ т	G 1		
Player, Years	<u>UT</u>	<u>AT</u>	<u>TT</u>	For Loss	<u>Sacks</u>
1. Jerry Murtaugh, SLB, 1968-69-70	148	194	342	12/44	NA*
2. Mike Brown, ROV, 1996-97-98-99	137	150	287	17/57	2/20
3. Lee Kunz, SLB, 1976-77-78	119	157	276	10/19	NA*
4. Clete Pillen, LB, 1974-75-76	124	149	273	2/6	NA*
5. Steve Damkroger, SLB, 1979-80-81-82	157	112	269	20/93	2/15*
6. Ed Stewart, LB, 1991-92-93-94	111	146	257	18/77	9/56
7. Marc Munford, WLB, 1983-84-85-86	153	103	256	15/68	5/38
8. Jim Wightman, WLB, 1975-76-77	98	156	254	2/7	NA*
9. Trev Alberts, OLB, 1990-91-92-93	105	143	248	45/242	29.5/196
10. Mike Knox, SLB, 1981-82-83-85	124	121	245	12/36	2/18
11. Broderick Thomas, OLB, 1985-86-87-88	143	99	242	39/216	22.5/149
12. Wayne Meylan, MG, 1965-66-67	118	120	238	NA*	NA*
13. Jay Foreman, MLB, 1995-96-97-98	69	164	233	15/44	5/30
14. Carlos Polk, MLB, 1997-98-99-00	93	134	227	32/134	10/88
15. Travis Hill, OLB, 1989-90-91-92	100	121	221	37.5/186.5	16.5/123.5
16. Ken Geddes, MG, 1967-68-69	89	131	220	10/48	NA*
Mike Anderson, ILB, 1990-91-92-93	75	145	220	14/48	3/27
18. Ron Pruitt, LT, 1973-74-76	91	123	214	21/100	NA*
19. Rich Glover, MG, 1970-71-72	103	108	211	25/127	NA*
20. Tyrone Byrd, FS, 1989-90-91-92	96	113	209	6/28	1/1
21. Pat Tyrance, WLB, 1988-89-90	97	111	208	13/44	4/17
22. Grant Wistrom, RE, 1994-95-96-97	93	113	206	58.5/260	26.5/178
23. Tom Ruud, SLB, 1972-73-74	82	120	202	2/3	NA*
24. Reggie Cooper, SS, 1987-88-89-90	117	78	195	16/49	0/0
25. LeRoy Etienne, ILB, 1985-86-87-88	115	80	195	13/49	4/21
26. Keyuo Craver, LCB, 1998-99-00-01	113	79	192	10/26	2.5/16
27. Bob Nelson, WLB, 1972-73-74	73	116	189	6/17	NA*
28. George Andrews, DE, 1976-77-78	93	91	184	24/121	NA*
29. Scott Shanle, SLB, 1999-00-01-02	93 87	96	183	17/62	6/44
	81	101	182	7/58	2/31
30. Steve Carmer, FS, 1988-90-91-92 31. John Lee, MG, 1973-74-75	84	96	180	15/79	NA*
	86	85	171	13/79	6/41
32. Mark Daum, SLB, 1982-83-84			171		0/41 NA*
33. Bob Martin, DE, 1973-74-75	82 79	88		10/55 7/20	
34. Bob Terrio, WLB, 1970-71		90	169		NA*
35. Mike Fultz, RT, 1974-75-76	91	77	168	28/122	NA*
Willie Harper, DE, 1970-71-72	82	86	168	41/268	NA*
Eric Johnson, WLB, 1996-97-98-99	65	103	168	26/107	13/80
38. Kerry Weinmaster, MG, 1976-77-78-79	102	63	165	39/202	NA*
39. Jason Peter, DT, 1994-95-96-97	51	105	156	31/118	11/68
40. Brent Evans, SLB, 1980-81-82	86	69	155	5/15	2/16
41. Larry Wachholtz, S, 1964-65-66	74	79	153	NA*	NA*
Brent Williams, WLB, 1978-79-80	85	68	153	8/33	NA*
43. Jamel Williams, SLB, 1994-95-96	63	87	150	18/81	6/48
Barry Alvarez, LB, 1965-66-67	48	102	150	NA*	NA*
Lynn Senkbeil, LB, 1965-66	65	85	150	NA*	NA*
46. Chad Kelsay, RE, 1995-96-97-98	69	80	149	27/120	12.5/95
47. Steve McWhirter, LB, 1979-80-81-82	78	57	147	15/48	4/21
Rod Horn, LT, 1977-78-79	80	67	147	14/70	NA*
49. Derrie Nelson, DE, 1978-79-80	90	55	145	30/216	NA*
50. Ralph Brown, RCB, 1996-97-98-99	88	55	143	7/18	0/0
Bret Clark, S, 1982-83-84	101	42	143	1/5	0/0



Jerry Murtaugh, Linebacker, 342 Total Tackles



Grant Wistrom, Rush End, 58.5 Tackles for Loss



Mike Brown, Rover/Free Safety, 287 Total Tackles

^{*}Tackles for loss not available before 1968, sacks not available before 1982

Nebraska Individual Defensive Records

(Totals do not include bowl games from 1965 to 2001. The NCAA began including bowl games in statistics in 2002. * Denotes overall record)

▶ Nebraska Individual Defensive Records

Game by Position

Nose/Defensive Tackles

Total Tackles: 22; Rich Glover, MG, at Oklahoma, Nov. 25, 1971 **Unassisted Tackles:** 13; Ken Geddes, MG, vs. Missouri, Oct. 19, 1968 **Assisted Tackles:** *19; Rich Glover, MG, at Oklahoma, Nov. 25, 1971 **Tackles for Loss:** *7; Jim Skow, RT, vs. Missouri, Oct. 19, 1985 (40 yards)

Yards: 40; Jim Skow, RT, vs. Missouri, Oct. 19, 1985 (7 TFL) Sacks: *4; Kenny Walker, RT, vs. Oregon State, Sept. 29, 1990 (29 yards); Danny Noonan, MG, vs. Florida State, Sept. 6, 1986 (23 yards); Jim Skow, RT, vs. Missouri, Oct. 19, 1985 (33 yards)

Yards: *37; Jim Skow, RT, vs. Kansas State, Nov. 2, 1985 (3 sacks) Fumble Recoveries: 2; Ron Pruitt, LT, and Mike Fultz, RT, vs. Kansas State, Oct. 16, 1976

Returns for Touchdown: 1; Jon Clanton, DT/NT vs. Troy State, Sept. 1, 2001 (20 yards); Jason Peter, DT, 1996 (31 yards) (Orange Bowl); Passes Broken Up: 3; Jeremy Slechta, DT, vs. Missouri, Sept. 30, 2000 Pass Interceptions: 1; several times, most recently, Loran Kaiser, DT, vs. Kansas State, Nov. 11, 2000 (13 yards)

Returns for Touchdown: 1; several times, most recently Chris Spachman, LT, at Oklahoma, Nov. 23, 1985 (76 yards)

Blocked Kicks: 1; several times, most recently Neil Smith, LT, at Colorado, Nov. 28, 1987 (FG)

Defensive Ends

Total Tackles: 15; Grant Wistrom, RE, vs. Colorado, Nov. 29, 1996
Unassisted Tackles: 10; Trev Alberts, OLB, vs. UCLA, Sept. 18, 1993
Assisted Tackles: 11; Grant Wistrom, RE, vs. Colorado, Nov. 29, 1996
Tackles for Loss: 6; Sherwin Jarmon, DE, vs. Iowa State, Nov. 8, 1969
Yards: *46; Sherwin Jarmon, DE, vs. Iowa State, Nov. 8, 1969

Sacks: *4; Mike Rucker, RE, vs. Texas Tech, Oct. 19, 1996 (24 yards)

*4; Trev Alberts, OLB, vs. Texas Tech, Sept. 11, 1993 (21 yards)

Yards: 27; Trev Alberts, OLB, vs. Iowa State, Nov. 16, 1991 (3 sacks)
Fumble Recoveries: *3; Broderick Thomas, OLB, at Colorado, Oct. 25, 1986
Returns for Touchdown: 1; Demoine Adams, RE, vs. Iowa State,
Oct. 9, 1999 (37 yards)

Passes Broken Up: 3; Kyle Vanden Bosch, RE, 2000 Alamo Bowl; Bill Weber, DE, vs. Missouri, Oct. 23, 1982

Pass Interceptions: 1; several times, most recently, Chad Kelsay, RE, vs. Washington, Sept. 26, 1998

Returns for Touchdown: 1; several times, most recently Grant Wistrom, RE, vs. Michigan State, Sept. 7, 1996 (9 yards)

Blocked Kicks: 2; Kyle Vanden Bosch, RE, vs. Texas A&M, Nov. 6, 1999 (2 FG)

Linebackers

Total Tackles: *30; Clete Pillen, SLB, vs. Oklahoma State, Nov. 6, 1976 Unassisted Tackles: *15; Clete Pillen, SLB, vs. Iowa State, Nov. 13, 1976 Assisted Tackles: 18; Clete Pillen, WLB, vs. Oklahoma, Nov. 22, 1975 Tackles for Loss: 4; Randy Stella, WLB, vs. Kansas State, 2000 (13 yards) Yards: 26; Terrell Farley, WLB, at Iowa State, Nov. 16, 1996 (2 TFL)

Sacks: 3; several times, most recently LeRoy Etienne, SLB, vs. Oklahoma, Nov. 19, 1988 (20 yards)

Yards: 26; Terrell Farley, WLB, at Iowa State, Nov. 16, 1996 (2 sacks)

Fumble Recoveries: 2; Troy Branch, WLB, vs. Colorado, Oct. 31, 1992

Returns for Touchdown: 1; several times, most recently Jamie
Burrow, MLB, vs. Missouri, Sept. 30, 2000 (28 yards)

Passes Broken Up: 4; Scott Shanle, SLB, vs. Missouri, Sept. 29, 2001
Pass Interceptions: 2; twice, Marc Munford, WLB, vs. Missouri,
Oct. 13, 1984; Steve Damkroger, Colorado, Oct. 9, 1982

Returns for Touchdown: 1; several times, most recently, Carlos Polk, MLB, vs. Colorado, Nov. 24, 2000

Blocked Kicks: 1; several times, most recently Demorrio Williams, WLB, vs. Arizona State, Aug. 24, 2002 (punt)

Defensive Backs

Total Tackles: 19; Mike Brown, ROV, vs. Texas, Oct. 31, 1998 **Unassisted Tackles:** 12; DeJuan Groce, RCB, vs. Texas, Nov. 2, 2002 **Assisted Tackles:** 11; Mike Brown, ROV, vs. Texas, Oct. 31, 1998; Steve Carmer, SS, vs. Oklahoma, Nov. 29, 1991

Tackles for Loss: 3; Dave Burke, CB, at Kansas State, Oct. 29, 1983 (4 yards)
Yards: 29; Bruce Pickens, LCB, at Oklahoma State, Oct. 21, 1989 (2 TFL)
Sacks: 2; several times, most recently Joe Walker, ROV, vs. Iowa
State, Oct. 9, 1999 (17 yards)

Yards: 29; Bruce Pickens, LCB, at Oklahoma State, Oct. 21, 1989 (2 sacks) Fumble Recoveries: 2; several times; most recently Jim Pillen, M, and Jeff Hansen, S. vs. Oklahoma, Nov. 11, 1978

Returns for Touchdown: 1; Ralph Brown, RCB, at Kansas State, Nov. 14, 1998 (74 yards); Tony Veland, FS, vs. Oklahoma, Nov. 24, 1995 (57 yards)

Long Return: *74 yards; Ralph Brown, RCB, at Kansas State, Nov. 14, 1998 Passes Broken Up: *7; Ralph Brown, RCB, vs. Colorado, Nov. 29, 1996 Pass Interceptions: *3; Dana Stephenson, RCB, vs. Colorado, Nov. 1, 1969; Joe Blahak, LCB, vs. Kansas State, Nov. 14, 1970; Ric Lindquist, LCB, at Kansas State, Nov. 10, 1979

Returns for Touchdown: 1; several times, most recently Fabian Washington, LCB, vs. Arizona State, Aug. 24, 2002 (29 yards) Longest Nebraska Interception Return: *95 (TD); Willie Greenlaw, DB, vs. Colorado, Nov. 12, 1955; Bill Kosch, S, vs. Texas A&M, Sept. 25, 1971 Longest Nebraska Interception Return, No TD: *68; Bret Clark, S, vs. Minnesota, Sept. 15, 1984

Blocked Kicks: *2; Barron Miles, CB, vs. Pacific, 1994 (2 punts); Lannie Hopkins, ROV, vs. Kansas, 2002 (2 punts)

Top 10 Games, Total Tackles

- 1. 30 Clete Pillen, LB, vs. Oklahoma State, Nov. 6, 1976 (14 UT, 16 AT)
- 2. 27 Clete Pillen, LB, at Oklahoma, Nov. 22, 1975 (9 UT, 18 AT)
- 3. 25 Jerry Murtaugh, SLB, at USC, Sept. 19, 1970 (14 UT, 11 AT)
- 4. 23 Lee Kunz, SLB, at Oklahoma, Nov. 25, 1977 (13 UT, 10 AT)
- 5. 22 Rich Glover, MG, at Oklahoma, Nov. 25, 1971 (3 UT, 19 AT)
- 6. 20 Ken Geddes, MG, vs. Missouri, Oct. 19, 1968 (13 UT, 7 AT)
- 7. 19 Kim Baker, LB, vs. New Mexico State, Oct. 6, 1979 (14 UT, 5 AT)
 - 19 Mike Brown, ROV, vs. Texas, Oct. 31, 1998 (8 UT, 11 AT)
 - 19 Bruce Dunning, LB, vs. Oklahoma, Nov. 11, 1978 (5 UT, 14 AT)
 - 19 Brent Evans, LB, vs. Kansas, Oct. 31, 1981 (8 UT, 11 AT)19 Clete Pillen, LB, at Iowa State, Nov. 13, 1976 (15 UT, 4 AT)
 - ▶ Nebraska Individual Defensive Records

Season by Position

Nose/Defensive Tackles

Total Tackles: 119; Wayne Meylan, MG, 1967 **Unassisted Tackles:** 59; Wayne Meylan, MG, 1967 **Assisted Tackles:** 61; Jim McCord, RT, 1967

Tackles for Loss: *25; Jim Skow, RT, 1985 (163 yards)

Yards: *163; Jim Skow, RT, 1985 (25 tackles) Sacks: *15; Jim Skow, RT, 1985 (139 yards) Yards: *139; Jim Skow, RT, 1985 (15 sacks)

Fumble Recoveries: 4; Larry Jacobson, DT, 1970; Ron Pruitt, LT, 1973 Returns for Touchdown: 1; Jon Clanton, DT/NT, 2001 (20 yards);

Jason Peter, DT, 1996 (31 yards) (Orange Bowl)

Passes Broken Up: 6; Jeremy Slechta, DT, 2000

Pass Interceptions: 2; Jason Wiltz, DT, 1998; Chris Spachman, LT, 1985

Returns for Touchdown: 2; Chris Spachman, LT, 1985

Blocked Kicks: 6; Bill Hornbacher, MG, 1968

Season by Position

Rush Ends

(includes Defensive Ends, 1965-88; Outside Linebackers, 1988-95; Rush

Ends. 1996-present)

Total Tackles: 98; Broderick Thomas, OLB, 1988 Unassisted Tackles: 53; Broderick Thomas, OLB, 1988 Assisted Tackles: 49; Trev Alberts, OLB, 1993

Tackles for Loss: 21; Trev Alberts, OLB, 1993 (99 yards) Yards: 111: Broderick Thomas, OLB, 1988 (17 tackles)

Sacks: *15; Trev Alberts, OLB, 1993 (88 yards) Yards: 88; Trev Alberts, OLB, 1993 (15 sacks) Fumble Recoveries: *6; Broderick Thomas, OLB, 1986

Returns for Touchdown: 1; Demoine Adams, RE, 1999 (37 yards)

Passes Broken Up: 7: Scott Strasburger, DE, 1984 Pass Interceptions: 3; Willie Harper, DE, 1971

Returns for Touchdown: 1; several times, most recently Grant

Wistrom, RE, 1996 (9 yards)

Blocked Kicks: 3; Kyle Vanden Bosch, RE, 1999 (3 FGs)

Linebackers

Total Tackles: *141; Lee Kunz, SLB, 1977

Unassisted Tackles: *71; Jerry Murtaugh, SLB, 1970

Assisted Tackles: *95: Lee Kunz, SLB, 1977 Tackles for Loss: 13; Clete Pillen, WLB, 1975

Yards: 56: Carlos Polk, MLB, 1999 Sacks: 6.5; Carlos Polk, MLB, 1999 Yards: 47; Carlos Polk, MLB, 1999

Fumble Recoveries: 3: Tom Ruud, SLB, 1974

Returns for Touchdown: 1; Jamie Burrow, MLB, 2000 (28 yards); Eric Johnson, WLB, 1999 (31 yards); Julius Jackson, WLB, 1999

(16 yards); Terrell Farley, WLB, 1996 (21 yards)

Passes Broken Up: 8; Steve Forch, WLB, 1987; Scott Shanle, WLB, 2001

Pass Interceptions: 5; Bob Terrio, WLB, 1971 Returns for Touchdown: 2; Terrell Farley, WLB, 1995

Blocked Kicks: 2; Terrell Farley, WLB, 1995 (2 punts); Jon Hesse, MLB,

1996 (1 punt, 1 PAT)

Defensive Backs

Total Tackles: 102: Mike Brown, ROV, 1998 Unassisted Tackles: 56; Mike Brown, ROV, 1999 Assisted Tackles: 65; Mike Brown, ROV, 1998 Tackles for Loss: 9; Al Larson, LCB, 1969 (38 yards)

Yards: 49; Jim Pillen, M, 1978 (49 yards)

Sacks: 3; Joe Walker, ROV, 1999 (26 yards); 3; Toby Wright, SS, 1992 (14 yards)

Yards: 33; Tim Holbrook, M, 1981 (2 sacks) Fumble Recoveries: 5; Dave Butterfield, LCB, 1975

Returns for Touchdown: 1; Ralph Brown, RCB, 1998 (74

yards); Tony Veland, FS, 1995 (57 yards)

Note: Jon Vedral, a wingback and a standout on special teams, recovered two fumbles on punts in the opponent's end zone in 1995, for the overall school record.

Passes Broken Up: *17; DeJuan Groce, RCB, 2000

Pass Interceptions: *7; Larry Wachholtz, S, 1966; Dana Stephenson,

RCB, 1969; Bill Kosch, S, 1970

Returns for Touchdown: *3; Dave Mason, M, 1971 Blocked Kicks: *4; Barron Miles, CB, 1994 (3 punts, 1 FG)

Top 10 Total Tackles

- 1. 141 Lee Kunz, WLB, 1977
- 2. 132 Jerry Murtaugh, SLB, 1970
- 3. 129 Clete Pillen, SLB, 1976
- 125 Clete Pillen, WLB, 1975
 - 125 Mike Knox, WLB, 1983
- Lee Kunz, WLB, 1978 6. 120
- Wayne Meylan, MG, 1967 7. 119
- 112 Barry Alvarez, LB, 1967
- 111 Jerry Murtaugh, SLB, 1969 10. 104 Tom Ruud, SLB, 1974

Top 10 Unassisted Tackles

- 1. 71 Jerry Murtaugh, SLB, 1970
- 2. 65 Clete Pillen, SLB, 1976
- 3. 64 Mike Knox, WLB, 1983
- Lee Kunz, WLB, 1978 4. 63
- 5. 59 Wavne Mevlan, MG, 1967
 - 59 Steve Damkroger, SLB, 1981
- 7. 58 Marc Munford, WLB, 1984
- 8. 56 Mike Brown, ROV, 1999
- 53 9. Steve McWhirter, SLB, 1982
- 10. 51 Kim Baker, WLB, 1979

Top 10 Sacks

- 1. 15 Jim Skow, RT, 1985
 - 15 Trev Alberts, OLB, 1993
- 3. 12 Danny Noonan, DT, 1986
- 11 Danny Noonan, DT, 1985
 - 11 Kenny Walker, DT, 1990
 - Broderick Thomas, OLB, 1986 11
- 7. Neil Smith, MG, 1986 10
 - 10 Jimmy Williams, DE, 1981
 - 10 Tim Rother, DT, 1987
 - 10 Broderick Thomas, OLB, 1988
 - 10 Jared Tomich, OLB, 1995

Top 10 Tackles for Loss

- 25 Jim Skow, RT, 1985 1.
- 21 Derrie Nelson, DE, 1980 2.
 - 21 Kenny Walker, DT, 1990
 - 21 Trev Alberts, OLB, 1993
- 5. 20 Grant Wistrom, RE, 1996
- 18 Willie Harper, DE, 1972
 - Jimmy Williams, DE, 1980 18
 - 17 Grant Wistrom, RE, 1997
 - 17 Broderick Thomas, OLB, 1988
 - Kyle Vanden Bosch, RE, 2000
 - 17 Chris Kelsay, RE, 2001
- ▶ Nebraska Individual Defensive Records

Career by Position

Nose/Defensive Tackles

Total Tackles: 238; Wayne Meylan, MG, 1965-66-67 Unassisted Tackles: 118; Wayne Meylan, MG, 1965-66-67

Assisted Tackles: 123; Ron Pruitt, LT, 1973-74-76

Tackles for Loss: 44; Jim Skow, RT, 1983-84-85 (288 yards) **Yards:** *288; Jim Skow, RT, 1983-84-85 (44 tackles)

Sacks: 26: Jim Skow, RT. 1983-84-85 (223 yards): Danny

Noonan, MG, 1984-85-86 (156 yards)

Yards: *223; Jim Skow, RT, 1983-84-85 (26 sacks) Fumble Recoveries: *9; Ron Pruitt, LT, 1973-74-76

Passes Broken Up: 11; Steve Warren, DT, 1996-97-98-99 Pass Interceptions: 2; Jason Wiltz, DT, 1995-96-97-98; Chris Spachman, LT, 1983-84-85

Returns for Touchdown: 2; Chris Spachman, LT, 1983-84-85 Blocked Kicks: 6: Bill Hornbacher, MG, 1967-68-69

Rush Ends

(includes Defensive Ends, 1965-88; Outside Linebackers, 1988-95; Rush Ends, 1996-present)

Total Tackles: 248; Trev Alberts, OLB, 1990-91-92-93

Unassisted Tackles: 143; Broderick Thomas, OLB, 1985-86-87-88

Assisted Tackles: 143, Trev Alberts, OLB, 1990-91-92-93 **Tackles for Loss:** *58.5; Grant Wistrom, RE, 1994-95-96-97 (260 yards)

Yards: 260; Grant Wistrom, RE, 1994-95-96-97 (58.5 tackles) **Sacks:** *29.5; Trev Alberts, OLB, 1990-91-92-93 (196 yards)

Yards: 196; Trev Alberts, OLB, 1990-91-92-93 (29.5 sacks) **Fumble Recoveries:** *7; Broderick Thomas, OLB, 1985-86-87-88;

Derrie Nelson, DE, 1978-79-80

Passes Broken Up: 13; Mike Croel, OLB, 1987-88-89-90

Pass Interceptions: 3; Bill Weber, DE, 1981-82-83-84; Willie Harper,

DE, 1970-71-72

Returns for Touchdown: 1; seven times, most recently Grant

Wistrom, RE, 1994-95-96-97

Blocked Kicks: 4; Mike Croel, OLB, 1987-88-89-90 (4 punts)

Linebackers

Total Tackles: *342; Jerry Murtaugh, SLB, 1968-69-70

Unassisted Tackles: *157; Steve Damkroger, SLB, 1979-80-81-82

Assisted Tackles: *194; Jerry Murtaugh, SLB, 1968-69-70 **Tackles for Loss:** 32; Carlos Polk, MLB, 1997-98-99-00

Yards: 134; Carlos Polk, MLB, 1997-98-99-00
Sacks: 10; Carlos Polk, MLB, 1997-98-99-00
Yards: 88; Carlos Polk, MLB, 1997-98-99-00
Fumble Recoveries: 5; Tom Ruud, SLB, 1972-73-74

Passes Broken Up: 13; Mike Knox, WLB, 1981-82-83-85
Pass Interceptions: 11; Tom Novak, LB, 1946-47-48-49
Returns for Touchdown: 2; Terrell Farley, WLB, 1995-96

Blocked Kicks: 3; Terrell Farley, WLB, 1995-96

Defensive Backs

Total Tackles: 287; Mike Brown, ROV, 1996-97-98-99 **Unassisted Tackles:** 137; Mike Brown, ROV, 1996-97-98-99 **Assisted Tackles:** 150; Mike Brown, ROV, 1996-97-98-99

Tackles for Loss: 17; Mike Brown, ROV, 1996-97-98-99 (57 yards)

Yards: 80; Jim Pillen, M, 1976-77-78 (13 tackles)
Sacks: 4; Bruce Pickens, LCB, 1988-89-90 (44 yards)
Yards: 49; Tim Holbrook, M, 1981-82 (3 sacks)

Fumble Recoveries: 5; Joe Blahak, LCB, 1969-70-71; Dave Butterfield, LCB, 1974-75-76; Bret Clark, S, 1982-83-84; Ralph Brown, RCB, 1996-97-98-99

Passes Broken Up: *50; Ralph Brown, RCB, 1996-97-98-99 Pass Interceptions: *14; Dana Stephenson, RCB, 1967-68-69

Returns for Touchdown: *3; Dave Mason, M, 1969-70-71;

Joe Walker, ROV, 1997-98-99-00

Blocked Kicks: *7; Barron Miles, CB, 1992-93-94 (7 punts)

Top 10 Career Bests (all positions) Unassisted Tackles

- 1. 157 Steve Damkroger, SLB, 1979-80-81-82
- 2. 153 Marc Munford, WLB, 1983-84-85-86
- 3. 148 Jerry Murtaugh, SLB, 1968-69-70
- 4. 143 Broderick Thomas, OLB, 1985-86-87-88
- 137 Mike Brown, ROV, 1996-97-98-99
- 6. 134 Carlos Polk, MLB, 1997-98-99-00
- 7. 124 Mike Knox, SLB, 1981-82-83-85
 - 124 Clete Pillen, LB, 1974-75-76

Sacks

1. 29.5 Trev Alberts, OLB, 1990-91-92-93

10. 118 Wayne Meylan, MG, 1965-66-67

- 2. 26.5 Grant Wistrom, RE, 1994-95-96-97
- 3. 26 Jim Skow, RT, 1983-84-85

9. 119 Lee Kunz, SLB, 1976-77-78

- 4. 24 Danny Noonan, MG, 1984-85-86
- 5. 22.5 Broderick Thomas, OLB, 1985-86-87-88
- 6. 16.5 Travis Hill, OLB, 1989-90-91-92
- 7. 16 Kenny Walker, DT, 1988-89-90
- 8. 15.5 Mike Rucker, RE, 1995-96-97-98
- 9. 15 Scott Strasburger, DE, 1982-83-84
- 10. 14.5 Neil Smith, DT, 1985-86-87
 - 14.5 Terry Connealy, DT, 1991-92-93-94

Tackles for Loss

- 1. 58.5 Grant Wistrom, OLB, 1994-95-96-97
- 2. 45 Trev Alberts, OLB, 1990-91-92-93
- 3. 44 Jim Skow, RT, 1982-83-84-85
- 4. 39 Broderick Thomas, OLB, 1985-86-87-88
- 5. 38 Mike Rucker, RE, 1995-96-97-98
- 6. 37.5 Travis Hill, OLB, 1989-90-91-92
- 7. 34 Kyle Vanden Bosch, RE, 1997-98-99-00
 - 34 Kerry Weinmaster, MG, 1977-78-79
- 9. 33 Chris Kelsay, RE, 1999-00-01-02
- 10. 32 Derrie Nelson, DE, 1978-79-80
 - 32 Carlos Polk, MLB, 1997-98-99-00

▶ Nebraska Individual Defensive Records

Interceptions Game

Individual Game Record Breakdown

Interceptions: 3; Dana Stephenson, RCB, vs. Colorado, Nov. 1, 1969; Joe Blahak, LCB, vs. Kansas State, Nov. 14, 1970; Ric Lindquist, LCB, at Kansas State, Nov. 10, 1979

Return Yards: 116; Joe Blahak, LCB, vs. Kansas State, Nov. 14, 1970 (3 int.); Bill Kosch, S, vs. Texas A&M, Sept. 25, 1971 (2 int.)

Touchdowns: 1; by several players, most recently Fabian Washington, LCB, vs. Arizona State, Aug. 24, 2002 (29 yards)

Longest Nebraska Interception Return: 95; Willie Greenlaw, DB, vs. Colorado, Nov. 12, 1955; Bill Kosch, S, vs. Texas A&M, Sept. 25, 1971

Longest Nebraska Interception Return, No TD: 68; Bret Clark, S, vs. Minnesota, Sept. 15, 1984

Top 10 Interception Returns

- 1. 95 Willie Greenlaw, DB, vs. Colorado, Nov. 12, 1955 (TD)
 - 95 Bill Kosch, S, vs. Texas A&M, Sept. 25, 1971 (TD)
- 3. 89 John Bordogna, DB, vs. Colorado, Nov. 14, 1953 (TD)
- 4. 88 Noel Martin, LB, vs. Missouri, Nov. 3, 1962 (TD)
- 5. 87 John Edwards, LB, at Ohio State, Sept. 24, 1955 (TD)
- 6. 86 Mike Fullman, RCB, at Kansas, Nov. 11, 1995 (TD)
 - 86 Charles Fryar, CB, vs. Oklahoma State, Oct. 15, 1988 (TD)
- 8. 84 Mike Minter, ROV, vs. Michigan State, Sept. 7, 1996 (TD)
- 9. 83 Ralph Brown, RCB, at Oklahoma, Nov. 2, 1996 (TD)
- 10. 77 Kim Baker, LB, vs. Missouri, Nov. 1, 1980 (TD)

Interceptions Season

Individual Season Record Breakdown

Interceptions: 7; Larry Wachholtz, S, 1966 (73 yards); Dana Stephenson,

RCB, 1969 (49 yards); Bill Kosch, S, 1970 (99 yards) **Return Yards:** 175; Joe Blahak, LCB, 1970 (6 int.)

Touchdowns: 3; Dave Mason, M, 1971

Top 10 Interception Seasons

- 1. 7 Larry Wachholtz, S, 1966
 - 7 Dana Stephenson, RCB, 1969
 - 7 Bill Kosch, S, 1970
- 4. 6 Dave Mason, M, 1971
 - 6 Bret Clark, S, 1984
 - 6 Kenny Wilhite, CB, 1991
- 7. 5 Tom Novak, LB, 1948
 - 5 Bob Decker, DB, 1951
 - 5 Mary Mueller, S, 1965
 - 5 Dana Stephenson, RCB, 1968
 - 5 Bret Clark, S, 1983
 - 5 Tyrone Byrd, FS, 1990
 - 5 Barron Miles, CB, 1994
 - 5 Mike Minter, ROV, 1996
 - 5 Mike Brown, ROV, 1999
 - 5 Troy Watchorn, FS, 2000

Note: Fabian Washington set the NU freshman record with four interceptions in 2002.

▶ Nebraska Individual Defensive Records

Interceptions Career

Individual Career Record Breakdown

Interceptions: 14; Dana Stephenson, RCB, 1967-68-69 (224 yards) **Return Yards:** 253; Ralph Brown, RCB, 1996-97-98-99 (11 int.)

Touchdowns: 3; Dave Mason, M, 1969-70-71;

Joe Walker, ROV, 1997-98-99-00

Top 10 Interception Careers

- 1. 14 Dana Stephenson, RCB, 1967-68-69
- 2. 13 Bret Clark, S, 1982-83-84
- 3. 11 Ralph Brown, RCB, 1996-97-98-99
 - 11 Tyrone Byrd, FS, 1989-90-92
 - 11 Tom Novak, LB, 1946-47-48-49
 - 11 Larry Wachholtz, S, 1964-65-66
- 7. 10 Joe Blahak, LCB, 1970-71-72
 - 10 Bill Kosch, S. 1969-70-71
- 9. 9 Jim Anderson, RCB, 1969-70-71
 - 9 Mike Brown, ROV, 1996-97-98-99
 - 9 Kenny Wilhite, CB, 1991-92
 - 9 Ric Lindquist, CB, 1979-80-81

▶ Nebraska Individual Defensive Records

Pass Breakups

Individual Record Breakdown

Passes Broken Up, Game: 7; Ralph Brown, RCB, vs. Colorado,

Nov. 29, 1996

Passes Broken Up, Season: 17; DeJuan Groce, RCB, 2000 Passes Broken Up, Career: 50; Ralph Brown, RCB, 1996-97-98-99

Top 10 Pass Breakup Games

- 1. 7 Ralph Brown, RCB, vs. Colorado, Nov. 29, 1996
- 2. 5 DeJuan Groce, RCB, at Missouri, Sept. 29, 2001
 - 5 Erwin Swiney, LCB, at Baylor, Oct. 13, 2001
 - 5 DeJuan Groce, RCB, at Iowa State, Oct. 7, 2000
 - 5 Joe Blahak, LCB vs. Oklahoma State, Oct. 28, 1972
- 6. 4 Scott Shanle, SLB, at Missouri, Sept. 29, 2001
 - 4 Ralph Brown, RCB, vs. Texas, Dec. 4, 1999
 - 4 Keyuo Craver, LCB, vs. Southern Miss, Sept. 18, 1999
 - 4 Brian Davis, RCB, at Oklahoma State, Oct. 12, 1985
- 10. 3 39 times; last time DeJuan Groce, RCB, and **Fabian**

Washington, at Texas A&M, Oct. 26, 2002

Bowl Game

3 Five times, most recently by Kyle Vanden Bosch, RE, and Keyuo Craver, LCB, vs. Northwestern, Dec. 30, 2000, Alamo Bowl

Top 10 Pass Breakup Seasons

- 1. 17 DeJuan Groce, RCB, 2000
- 2. 15 Ralph Brown, RCB, 1999
- 3. 14 Ralph Brown, RCB, 1998
 - 14 DeJuan Groce, RCB, 2001
- 5. 13 Fabian Washington, LCB, 2002 (Freshman record)
 - 13 Barron Miles, RCB, 1994
 - 13 Erwin Swiney, LCB, 1998
 - 13 Keyuo Craver, LCB, 2000
 - 13 Keyuo Craver, LCB, 2001
- 10. 12 Ralph Brown, RCB, 1996
 - 12 Keyuo Craver, LCB, 1999

Top 10 Pass Breakup Careers

- l. 50 Ralph Brown, RCB, 1996-97-98-99
- 2. 41 Keyuo Craver, LCB, 1998-99-00-01
 - 41 DeJuan Groce, RCB, 1999-00-01-02
 - 38 Erwin Swiney, LCB, 1997-98-00-01
- 5. 21 Bret Clark, S, 1982-83-84
- 6. 20 Charles Fryar, LCB, 1985-86-87-88
- 7. 19 Jim Anderson, RCB, 1969-70-71
 - 19 Barron Miles, LCB, 1992-93-94
 - 19 Mary Mueller, S, 1965-66-67
- 10. 17 Joe Blahak, LCB, 1969-71-72
 - 17 Reggie Cooper, SS, 1987-88-89-90

Note: Before 2000, pass breakups did not include pass interceptions in the total number of breakups, per NCAA rules. In the 2000 season, interceptions were included in the total. (In addition to his 50 career breakups from 1996 to 1999, Ralph Brown had seven interceptions). In 2001, the rule changed back and pass breakups did not include interceptions, per NCAA rules.

Nebraska Team Offensive Records

(Totals do not include bowl games from 1946 to 2001. The NCAA began including bowl games in statistics in 2002.)

▶ Nebraska Team Offensive Records

Scoring Game

Points

High: 119; vs. Haskell (0), Nov. 24, 1910

Modern era: 84; at Minnesota (13), Sept. 17, 1983

Low: 0; 99 times, most recently at Arizona State (19), Sept. 21, 1996

Scoring Margin

Victory: 119; vs. Haskell (119-0), Nov. 24, 1910

Modern era: 71; at Minnesota (84-13), Sept. 17, 1983

Defeat: 54; at Minnesota (0-54), Oct. 2, 1954

Modern era: 48; twice at Oklahoma (7-55), Nov. 20, 1954 and

(6-54), Nov. 24, 1956;

Top 10 Scoring Games (all time)

1. 119 vs. Haskell (0), Nov. 24, 1910

2. 117 vs. Kearney State (0), Oct. 7, 1911

3. 102 at Creighton (0), Oct. 28, 1905

4. 100 vs. Nebraska Wesleyan (0), Oct. 6, 1917

5. 85 vs. Doane (0), Nov. 23, 1907

6. 84 at Minnesota (13), Sept. 17, 1983

7. 81 vs. Bellevue (0), Oct. 5, 1912

8. 77 at Army (7), Sept. 23, 1972

77 vs. Arizona State (28), Sept. 16, 1995

77 vs. Iowa State (14), Nov. 15, 1997

Points in a Half

1st: 63; vs. Arizona State, Sept. 16, 1995; vs. Iowa State, Nov. 15, 1997

2nd: 56; vs. Oklahoma, Nov. 2, 1996

Points in a Quarter

1st: 38; vs. Baylor, Oct. 21, 2000

2nd: 35; at Kansas, Nov. 4, 1978; vs. Kansas, Oct. 26, 1996

3rd: 48; vs. Colorado, Oct. 22, 1983 **4th:** 30; at Hawaii, Dec. 4, 1982

Touchdowns

High: 12; at Minnesota, Sept. 17, 1983

Low: 0; several games, most recently at Arizona State, Sept. 21, 1996

Most PATs Made by Kick

11; at Army, Sept. 23, 1972; vs. Arizona State, Sept. 16, 1995;

vs. Iowa State, Nov. 15, 1997

Most Two-Point PATs Made

5; at Kansas, Nov. 10, 1962 (5 att.)

Most Two-Point PAT Attempts

5; at Kansas, Nov. 10, 1962 (5 made)

Most Field Goals Made

7; at Missouri, Oct. 19, 1985 (ties NCAA record, 7 att.)

Most Field Goal Attempts

7; at Missouri, Oct. 19, 1985 (ties NCAA record, 7 made)

Most Safeties

1; several games, most recently vs. Texas, Dec. 4, 1999

Quickest Score into a Game

0:07; Terrell Farley 21-yard fumble return at Texas Tech, Oct. 19, 1996

▶ Nebraska Team Offensive Records

Scoring Season

Points (all time)

High: 624; 1983 (NCAA record)

Low: 21; 1892

Points Per Game (all time)

High: 52.4; 1995 (576 in 11 games) **Low:** 4.2; 1892 (21 in 5 games)

Touchdowns

High: 89; 1983 (NCAA record)

Low: 10; 1957, 1958

PATs Made by Kick

High: 77; 1983 (NCAA record, 85 att.)

Low: 4; 1957 (10 att.)

Most Two-Point PATs Made (since 1958)

High: 11; 1962 (20 att.)

Low: 0; several seasons, most recently 1998

Most Two-Point PAT Attempts (since 1958)

High: 20; 1962 (11 made)

Low: 0; several seasons, most recently 1998

Field Goals Made

High: 18; 1997 (21 att.)

Low: 0; several seasons, most recently 1951

Field Goal Attempts

High: 24; 1985 (15 made)

Low: 1; several seasons, most recently 1951

Best Field Goal Percentage (min. 10 att.)

85.7; 1997 (18-21)

Most Safeties

3; 1989, 1999

▶ Nebraska Team Offensive Records

First Downs

Total First Downs, Game

High: 44; vs. Utah State, Sept. 7, 1991 (NCAA record)

Low: 0; vs. Colorado, Nov. 18, 1961

First Downs by Rush, Game

High: 36; vs. New Mexico State, Sept. 18, 1982 (NCAA record)

Low: 0; vs. Colorado, Nov. 18, 1961

First Downs by Pass, Game

High: 16; vs. Missouri, Oct. 14, 1972

Low: 0; several games, most recently at Iowa State, Nov. 8, 1986

First Downs by Penalty, Game

High: 6; vs. Southern California, Sept. 20, 1969; vs. La. Tech, Aug. 29, 1998

Low: 0; several games, most recently at Texas A&M, Oct. 26, 2002

First Downs

Total First Downs, Season

High: 329; 1982 **Low:** 56; 1947

First Downs by Rush, Season

High: 249; 1982 **Low:** 42; 1947

First Downs by Pass, Season

High: 115; 1972 **Low:** 12; 1947

First Downs by Penalty, Season

High: 20; 1998 **Low:** 1; 1946

▶ Nebraska Team Offensive Records

Rushing Game

Attempts

High: 86; vs. South Dakota, Sept. 20, 1952 (398 yards) **Low:** 25; vs. Minnesota, Oct. 4, 1947 (33 yards)

Net Yards

High: 677; vs. New Mexico State, Sept. 18, 1982 (NCAA record, 78 att.)

Low: -17; vs. Oklahoma, Nov. 24, 1951 (33 att.)

Top 10 Rushing Games

1. 677 New Mexico State, Sept. 18, 1982 (78 att.)

2. 641 at Baylor, Oct. 13, 2001 (73 att.)

3. 624 Iowa State, Nov. 4, 1995 (68 att.)

4. 617 Utah State, Sept. 7, 1991 (77 att.)

5. 604 Iowa State, Nov. 7, 1987 (70 att.)

6. 595 at Minnesota, Sept. 17, 1983 (55 att.)

7 570 Ol-lah awa Stata Oct 15 1000 (60 att)

7. 570 Oklahoma State, Oct. 15, 1988 (60 att.)

8. 569 Pacific, Sept. 23, 1995 (70 att.)

9. 567 Kansas, Nov. 12, 1983 (66 att.)

10. 566 at Iowa State, Nov. 5, 1988 (68 att.)

Fewest Rushing Yards in a Game

1. -17 Oklahoma, Nov. 24, 1951 (33 att.)

2. 4 Oklahoma, Oct. 22, 1949 (38 att.)

3. 5 at Penn State, Oct. 15, 1949 (35 att.)

4. 11 at Syracuse, Oct. 18, 1958 (35 att.)

11 at Missouri, Nov. 18, 1967 (44 att.)

6. 14 Minnesota, Oct. 1, 1949 (38 att.)

7. 22 at Oklahoma, Nov. 13, 1948 (28 att.)

8. 27 at UCLA, Nov. 30, 1946 (33 att.)

27 at Kansas, Nov. 5, 1960 (32 att.)

10. 31 Colorado, Nov. 18, 1961 (23 att.)

Yards Per Attempt

High: 10.82; at Minnesota, Sept. 17, 1983 (55 att., 595 yards) **Low:** -0.52; vs. Oklahoma, Nov. 24, 1951 (33 att., -17 yards)

Most Touchdowns

 at Minnesota, Sept. 17, 1983; vs. Oregon, Sept. 28, 1985; vs. Iowa State, Nov. 15, 1997

▶ Nebraska Team Offensive Records

Rushing Season

Attempts

High: 762; 1982 (4,732 yards) **Low:** 315; 1947 (918 yards)

Net Yards

High: 4,820; 1983 (724 att.) **Low:** 918; 1947 (315 att.)

Yards Per Game

High: 401.7; 1983 (4,820 yards/12 games) **Low:** 100.6; 1948 (1,006 yards/10 games)

Yards Per Attempt

High: 7.01; 1995 (627 att., 4,398 yards) **Low:** 2.57; 1958 (442 att., 1,135 yards)

Yards Lost

High: 580; 1951 **Low:** 157; 1974

Touchdowns

High: 66; 1983, 1997 **Low:** 3; 1958

▶ Nebraska Team Offensive Records

Passing Game

Attempts

High: 42; at Missouri, Oct. 11, 1969 (19 comp.); at Iowa State, Nov. 11,

1972 (23 comp.)

Low: 1; at Iowa State, Nov. 12, 1949 (0 comp.)

Completions

High: 25; vs. Wisconsin, Sept. 29, 1973 (36 att.)

Low: 0; eight games, most recently vs. Colorado, Nov. 18, 1961

Completion Percentage (min. 15 att.)

High: 85.19; at Kansas, Oct. 19, 1974 (27 att., 23 comp.)

Low: 17.65; three games, most recently at Iowa State, Nov. 9, 1957

(17 att., 3 comp.)

Yards

High: 360; at Kansas, Oct. 21, 1972 (38 att., 19 comp.) **Low:** -3; at Iowa State, Nov. 8, 1986 (9 att., 1 comp.)

Top 10 Passing Games

1. 360 at Kansas, Oct. 21, 1972 (38 att., 19 comp.)

2. 329 Missouri, Oct. 14, 1972 (29 att., 20 comp.)

3. 319 Oklahoma State, Oct. 28, 1972 (40 att., 18 comp.)

4. 314 Utah, Sept. 21, 1968 (32 att., 19 comp.)

5. 297 Wisconsin, Sept. 29, 1973 (36 att., 25 comp.)

6. 292 at Missouri, Oct. 13, 1973 (30 att., 20 comp.)

292 Arizona State, Sept. 16, 1995 (20 att., 12 comp.)

8. 290 Oklahoma, Nov. 25, 1967 (41 att., 22 comp.)

285 at Kansas State, Nov. 13, 1971 (30 att., 20 comp.)

10. 283 at Kansas, Nov. 4, 1978 (11 att., 10 comp.)

Fewest Passing Yards in a Game

1. -3 at Iowa State, Nov. 8, 1986 (9 att., 1 comp.)

2. 0 eight games, most recently vs. Colorado, Nov. 18, 1961

10. 3 at Colorado, Nov. 28, 1987 (6 att., 3 comp.)

Yards Per Attempt (min. 15 att.)

High: 15.17; vs. Kansas, Oct. 26, 1996 (18 att., 273 yards) **Low:** 0.59; at Penn State, Oct. 15, 1949 (17 att., 10 yards)

Yards Per Completion (min. 10 comp.)

High: 28.30; at Kansas, Nov. 4, 1978 (10 comp., 283 yards) **Low:** 5.33; at Minnesota, Oct. 2, 1948 (12 comp., 64 yards)

Most Attempts, No Interceptions

36; vs. Kansas, Oct. 18, 1969

Most Interceptions

5; vs. Pittsburgh, Nov. 13, 1954 (23 att.)

Highest Interception Pecentage (min. 15 att.)

26.67; at Oklahoma, Nov. 23, 1985 (15 att., 4 int.)

Most Touchdown Passes

5; vs. Iowa, Sept. 23, 2000 (13 att.) 5; vs. UCLA, Sept. 12, 1987 (15 att.) 5; at Missouri, Oct. 31, 1987 (15 att.)

Best Touchdown Percentage (min. 15 att.)

33.33; vs. UCLA, Sept. 12, 1987; at Missouri, Oct. 31, 1987 (both 15 att., 5 TD)

NCAA Pass Efficiency Rating (min. 15 att.)

High: 298.2; vs. UCLA, Sept. 12, 1987 (15-10-0/217/5) **Low:** -24.5; at Penn State, Oct. 15, 1949 (17-3-4/10/0)

▶ Nebraska Team Offensive Records

Passing Season

Attempts

High: 306; 1972 (161 comp.) **Low:** 72; 1960 (24 comp.)

Completions

High: 161; 1972 (306 att.) **Low:** 24; 1960 (72 att.)

Completion Percentage

High: 62.35; 1970 (247 att., 154 comp.)

Low: 28.57; 1947

Interceptions

High: 20; 1972 (306 att.)

Low: 3; 1989 (168 att.); 1996 (222 att.)

Interception Percentage

High: 17.82; 1957 (101 att., 18 int.) **Low:** 1.35; 1996 (222 att., 3 int.)

Yards

High: 2,431; 1972 (306 att., 161 comp.) **Low:** 321; 1960 (72 att., 24 comp.)

Yards Per Game

High: 221.0; 1972 (2,431 yards/11 games) **Low:** 32.1; 1960 (321 yards/10 games)

Yards Per Attempt

High: 9.09; 1978 (198 att., 1,800 yards) **Low:** 3.91; 1959 (101 att., 395 yards)

Yards Per Completion

High: 19.64; 1989 (55 comp., 1,080 yards) **Low:** 11.16; 1958 (37 comp., 413 yards)

Touchdowns

High: 23; 1972 (306 att.); 1989 (168 att.) **Low:** 1; 1957 (101 att.); 1960 (72 att.)

Touchdown Percentage

High: 13.69; 1989 (168 att., 23 TD) **Low:** 0.99; 1957 (101 att., 1 TD)

NCAA Pass Efficiency Rating

High: 166.9; 1989 (168-83-3/1,518/23) **Low:** 35.9; 1957 (101-33-18/428/1)

▶ Nebraska Team Offensive Records

Total Offense Game

Attempts

High: 108; at Missouri, Oct. 9, 1971 (73 rush, 35 pass)

Low: 35; three games, most recently vs. Colorado, Nov. 18, 1961

(23 rush, 12 pass)

Yards

High: 883; vs. New Mexico State, Sept. 18, 1982 (677 rush, 206 pass)

Low: 15; at Penn State, Oct. 15, 1949 (5 rush, 10 pass)

Yards in a Half

High: 508 (1st); vs. Arizona State, Sept. 16, 1995 (284 rush, 224 pass)

Top 10 Total Offense Games

- 1. 883 New Mexico State, Sept. 18, 1982 (677 rush, 206 pass, 104 att.)
- 2. 799 at Kansas, Nov. 4, 1978 (516 rush, 283 pass, 77 att.)
- 3. 790 at Minnesota, Sept. 17, 1983 (595 rush, 195 pass, 70 att.)
- 4. 787 Utah State, Sept. 7, 1991 (617 rush, 170 pass, 98 att.)
- 5. 776 Iowa State, Nov. 4, 1995 (624 rush, 152 pass, 89 att.)
- 6. 731 Pacific, Sept. 23, 1995 (569 rush, 162 pass, 106 att.)
- 7. 723 Kansas State, Oct. 7, 1989 (542 rush, 181 pass, 87 att.)
- 8. 719 Colorado, Oct. 10, 1981 (541 rush, 173 pass, 90 att.)
- 9. 699 Pacific, Sept. 24, 1994 (510 rush, 189 pass, 81 att.)
- 10. 696 Colorado State, Sept. 14, 1991 (529 rush, 167 pass, 76 att.)

Lowest Total Offense Games by Nebraska

- 1. 15 at Penn State, Oct. 15, 1949 (52 att.)
- 2. 31 Colorado, Nov. 18, 1961 (35 att.)
- 3. 38 Oklahoma, Oct. 22, 1949 (50 att.)
- 4. 41 Oklahoma, Nov. 24, 1951 (51 att.)
 - 41 at Syracuse, Oct. 18, 1958 (45 att.)
- 6. 50 at Kansas, Nov. 5, 1960 (39 att.)
- 7. 62 at Iowa State, Oct. 11, 1947 (35 att.)
- 8. 63 at UCLA, Nov. 30, 1946 (43 att.)
- 9. 68 Indiana, Oct. 26, 1946 (68 att.)
- 10. 76 at Pittsburgh, Oct. 12, 1957 (45 att.)
 - 76 at Indiana, Oct. 17, 1959 (39 att.)

Note: All of Nebraska's 10 lowest total offense games came before the Bob Devaney/Tom Osborne/Frank Solich coaching era.

▶ Nebraska Team Offensive Records

Total Offense Game

Yards Per Attempt

High: 11.29; at Minnesota, Sept. 17, 1983 (70 att., 790 yards) **Low:** 0.29; at Penn State, Oct. 15, 1949 (52 att., 15 yards)

Nebraska Team Offensive Records

<u>Total Offense Season</u>

Attempts

High: 1,076; 1971 (696 rush, 380 pass) **Low:** 406; 1947 (315 rush, 91 pass)

Yards

High: 6,560; 1983 (4,820 rush, 1,740 pass) **Low:** 1,275; 1947 (918 rush, 357 pass)

Yards Per Game

High: 556.3; 1995 (399.8 rush avg., 156.5 pass avg.) **Low:** 141.7; 1947 (102.0 rush avg., 39.7 pass avg.)

Yards Per Attempt

High: 7.16; 1983 (916 att., 6,560 yards) **Low:** 2.9; 1958 (526 att., 1,548 yards)

▶ Nebraska Team Offensive Records

Pancakes

Pancakes, Game (Since 1995)

High: 110; at Texas A&M, Oct. 26, 2002 **Low:** 23; at Arizona State, Sept. 21, 1996

Top Five Pancake Games

1. 110 at Texas A&M, Oct. 26, 2002
 2. 101 vs. Baylor, Oct. 21, 2000
 3. 92 vs. Rice, Sept. 20, 2001
 4. 91 at Baylor, Oct. 11, 1997

5. 88 vs. Texas Tech, Oct. 20, 2001

88 at Baylor, Oct. 13, 2001

88 vs. Washington, Sept. 26, 1998

Pancakes, Season

High: 807; 1997 **Low:** 588; 1998

▶ Nebraska Team Offensive Records

Penalties

Penalties, Game

High: 14; two games, most recently at Missouri, Oct. 27, 1951 (75 yards) **Low:** 0; several games, most recently vs. Texas Tech, Oct. 18, 1997

Yards Penalized, Game

High: 141; Penn State, Sept. 27, 1980 (10 penalties)

Low: 0; several games, most recently vs. Texas Tech, Oct. 18, 1997

Penalties, Season

High: 85; 2002 (784 yards) **Low:** 33; 1960 (324 yards)

Yards Penalized, Season

High: 784; 2002 (85 penalties) **Low:** 256; 1957 (36 penalties)

▶ Nebraska Team Offensive Records

Turnovers

Turnovers, Game

High: 8; vs. Colorado, Oct. 21, 1967 (4 FL, 4 int.); at Iowa State, Nov.

11, 1972 (6 FL, 2 int.)

Low: 0; several games, most recently at Kansas State, Nov. 16, 2002

Turnover Margin, Game

High: +8; at Kansas State, Oct. 8, 1949 (0-8) **Low:** -7; vs. Missouri, Oct. 19, 1968 (7-0)

Fumbles, Game

High: 10; vs. Kansas State, Nov. 13, 1999 (lost 3)

Low: 0; several games, most recently vs. Mississippi, Dec. 27, 2002

Fumbles Lost, Game

High: 6; several games, most recently at Iowa State, Nov. 13, 1976

(8 fumbles)

Low: 0; several games, most recently vs. Mississippi, Dec. 27, 2002

Interceptions Thrown, Game

High: 5, vs. Pittsburgh, Nov. 13, 1954

Low: 0; several games, most recently at Kansas State, Nov. 16, 2002

Turnovers, Season

High: 40; 1967 (25 FL, 15 int.); 1972 (20 FL, 20 int.)

Low: 12; 1992 (5 FL, 7 int.)

Turnover Margin, Season

High: +26; 1971 (21-47) **Low:** -18; 1967 (40-22)

Fumbles, Season

High: 49;1999 (lost 25) **Low:** 16; 1991 (lost 9)

Fumbles Lost, Season

High: 26; 1954 (45 fumbles); 1976 (34 fumbles)

Low: 5; 1992 (20 fumbles)

Interceptions Thrown, Season

High: 20; 1972 **Low:** 3; 1989, 1996

Nebraska Team Special Teams Records

(Totals do not include bowl games from 1946 to 2001. The NCAA began including bowl games in statistics in 2002.)

▶ Nebraska Team Special Teams Records

Punting Game

Punts

High: 18; vs. Notre Dame, Nov. 28, 1918

Low: 0; nine games, most recently vs. Kansas, Nov. 4, 2000

Punting Average (min. 3 punts)

57.6; vs. Colorado, Nov. 26, 1999 (7 punts, 403 yards)

▶ Nebraska Team Special Teams Records

Punting Season

Punts

High: 77; 1968 (38.8 avg.) **Low:** 29; 1995 (38.1 avg.)

Punting Average

High: 43.9; 1996 (47 punts, 2,062 yards) **Low:** 30.3; 1953 (50 punts, 1,514 yards)

▶ Nebraska Team Special Teams Records

Punt Returns Game

Punt Returns

11; at Minnesota, Sept. 17, 1983 (120 yards)

Punt Return Yards

205; vs. Utah State, Sept. 5, 1987 (6 ret.)



Tyrone Hughes owns the Husker career record with 28.29 yards per kickoff return from 1989 to 1992. Hughes, who ranks second with 1,443 kickoff return yards on 51 returns, had a Pro Bowl career as a kick returner with the New Orleans Saints, Chicago Bears and Dallas Cowboys.

Punt Return Average (min. 3 att.)

34.17; vs. Utah State, Sept. 5, 1987 (6 ret., 205 yards)

Punt Return Touchdowns

 vs. Kansas, Nov. 12, 1983; vs. Utah State, Sept. 5, 1987; vs. Troy State, Aug. 31, 2002

▶ Nebraska Team Special Teams Records

Punt Returns Season

Punt Returns

High: 65; 2001 (853 yards)

Low: 17; 1956 (215 yards); 1960 (296 yards)

Punt Return Yards

High: 853; 2001 (65 ret.) **Low:** 141; 1955 (19 ret.)

Punt Return Average

High: 17.41; 1960 (17 ret., 296 yards) **Low:** 5.74; 1979 (38 ret., 218 yards)

Punt Return Touchdowns

6; 2002 (includes one in bowl game)

▶ Nebraska Team Special Teams Records

Kickoff Returns Game

Kickoff Returns

9; at Oklahoma, Nov. 20, 1954; at Oklahoma, Nov. 24, 1956

Kickoff Return Yards

194; at Iowa State, Nov. 13, 1976 (8 ret.)

Kickoff Return Average (min. 3 att.)

51.00; at Kansas State, Oct. 6, 1990 (3 ret., 153 yards)

Kickoff Return Touchdowns

1; several games, most recently vs. Louisiana Tech, Aug. 29, 1998

▶ Nebraska Team Special Teams Records

Kickoff Returns Season

Kickoff Returns

High: 48; 2002 (1,071 yards)

Low: 14; 1967 (248 yards); 1980 (344 yards)

Kickoff Return Average

High: 27.85; 1990 (26 ret., 724 yards) **Low:** 14.76; 1961 (25 ret., 369 yards)

Kickoff Return Touchdowns

1; several seasons, most recently 1998

Nebraska Team Defensive Records

(Totals do not include bowl games from 1946 to 2001. The NCAA began including bowl games in statistics in 2002.)

▶ Nebraska Team Defensive Records

Rushing Defense

Fewest Rushing Yards Allowed, Game

(includes all negative yardage games)

- 1. -45 Kansas State, Oct. 16, 1976 (39 att.)
- 2. -42 Kansas, Oct. 16, 1971 (35 att.)
- 3. -36 Oregon State, Sept. 30, 1989 (27 att.)
- 4. -25 Troy State, Sept. 1, 2001 (35 att.)
- 5. -21 at Kansas, Nov. 15, 1986 (22 att.)
 - -21 Louisiana Tech, Aug. 29, 1998 (14 att.)
- 7. -19 Kansas State, Oct. 21, 1995 (26 att.)
- 8. -17 South Dakota State, Sept. 21, 1963 (32 att.)
- 9. -14 South Carolina, Oct. 3, 1987 (22 att.)
- 10. -13 Oklahoma State, Oct. 18, 1980 (39 att.)
- 11. -12 at Army, Sept. 23, 1972 (37 att.)
- -11 Kansas State, Oct. 5, 1946 (33 att.)
- 13. -8 North Dakota, Sept. 23, 1961 (37 att.)
- 14. -7 at Kansas State, Oct. 15, 1994 (23 att.)
- 15. -5 Iowa State, Nov. 4, 1967 (39 att.)
- 16. -3 at Colorado, Oct. 24, 1964 (36 att.)
- 17. -1 Utah State, Sept. 5, 1987 (29 att.)

Bowl Game

-28 Florida, Jan. 2, 1996, Fiesta Bowl (21 att.)

Fewest Rushing Yards Allowed Per Game, Season

- 1. 67.5 1967 (fourth nationally/led Big Eight)
- 2. 73.4 1997 (third nationally/led Big 12)
- 3. 77.1 1999 (sixth nationally/led Big 12)
- 4. 78.4 1995 (second nationally/led Big Eight)
- 5. 78.8 1984 (fourth nationally)
- 6. 79.3 1994 (fourth nationally/led Big Eight)
- 7. 83.8 1996 (fifth nationally/led Big 12)
- 85.9 1971 (second nationally/led Big Eight)
- 9. 88.0 1980 (third nationally/led Big Eight)
- 93.1 1979 (second nationally/led Big Eight)

▶ Nebraska Team Defensive Records

Passing Defense

Fewest Passing Yards Allowed, Game

- Nine games, most recently, Oklahoma State, Oct. 10, 1992
- 10. 2 at Iowa State, Nov. 12, 1949 (17 att., 4 comp.)

Bowl Game

- 47 vs. Oklahoma, Jan. 1, 1979, Orange Bowl (3 att., 2 comp.)
- 47 vs. Alabama, Jan. 1, 1972, Orange Bowl (13 att., 3 comp.)

Fewest Passing Yards Allowed Per Game, Season

- 1. 39.9 1973 (led nation/led Big Eight)
- 2. 44.9 1955 (ranked 11th nationally/led Big Eight)
- 3. 66.1 1949
- 4. 66.4 1960
- 5. 66.5 1965 (ranked third nationally/led Big Eight)
- 6. 72.7 1953
- 7. 76.2 1956
- 8. 80.0 1961
- 9. 80.6 1957
- 10. 82.2 1954



Cornerback Ralph Brown shattered Nebraska's single-game pass breakup record with seven PBUs against Colorado on Nov. 29, 1996. Brown helped the Huskers record 16 pass breakups on the day for the third-best single-game total in school history.

Nebraska Team Defensive Records

Total Defense

Fewest Total Yards Allowed, Game

- 1. 31 South Dakota State, Sept. 21, 1963 (-17 rush, 48 pass)
- 2. 34 North Dakota, Sept. 23, 1961 (-8 rush, 42 pass)
- 3. 36 Kansas State, Oct. 17, 1964 (28 rush, 8 pass)
- 4. 47 Kansas State, Oct. 5, 1946 (-11 rush, 58 pass)
- 5. 48 Kansas, Oct. 25, 1997 (21 rush, 27 pass)
- 6. 51 at Colorado, Oct. 24, 1964 (-3 rush, 54 pass)
- 7. 53 at Iowa State, Nov. 3, 1984 (16 rush, 37 pass)
- 8. 56 Kansas, Oct. 16, 1971 (-42 rush, 98 pass)
- 9. 63 at Kansas, Oct. 21, 1972 (32 rush, 31 pass)
- 10. 64 Minnesota, Oct. 5, 1974 (29 rush, 35 pass)

Fewest Total Yards Allowed Per Game, Season

- 1. 157.6 1967 (led nation/led Big Eight)
- 2. 167.0 1964 (second nationally/led Big Eight)
- 3. 202.8 1965 (eighth nationally/led Big Eight)
- 4. 202.9 1971 (fifth nationally/led Big Eight)
- 5. 203.3 1984 (led nation/led Big Eight)
- 6. 210.7 1980 (third nationally/led Big Eight)
- 6. 212.0 1963
- 7. 216.6 1979 (fifth nationally/led Big Eight)
- 8. 217.4 1972 (fourth nationally/led Big Eight)
- 9. 219.3 1962
- 10. 224.1 1975 (eighth nationally/led Big Eight)

Pass Breakups

Game

High: 20; at UCLA, Sept. 22, 1984 (43 att.)

Top Five Games, Pass Breakups

20 at UCLA, Sept. 22, 1984 (43 att.)
 17 at Iowa State, Oct. 7, 2000 (43 att.)
 16 vs. Colorado, Nov. 29, 1996 (38 att.)
 14 at Missouri, Sept. 29, 2001 (43 att.)
 13 at Oklahoma State, Oct. 12, 1985 (44 att.)

Season

High: 90; 2000

Nebraska Team Defensive Records

Sacks

Total Sacks, Game (Since 1981)

11; vs. Oregon State, Sept. 30, 1989 (89 yards)

Yards Lost by Sacks, Game (Since 1981)

89; vs. Oregon State, Sept. 30, 1989 (11 sacks)

Top Five Games, Sacks

1. 11 vs. Oregon State, Sept. 30, 1989 (89 yards)

2. 10 at Oklahoma, Nov. 19, 1988 (50 yards)

3. 9 vs. Kansas State, Oct. 21, 1995 (82 yards)

9 vs. Kansas, Nov. 16, 1985 (68 yards)

9 vs. New Mexico, Oct. 5, 1985 (59 yards)

9 vs. Texas Tech, Sept. 11, 1993 (55 yards)

Top Five Games, Sacks (Yards)

1. 89 vs. Oregon State, Sept. 30, 1989 (11 sacks)

2. 82 vs. Kansas State, Oct. 21, 1995 (9 sacks)

3. 68 vs. Kansas, Nov. 16, 1985 (9 sacks)

68 vs. Troy State, Sept. 1, 2001 (8 sacks)

5. 64 vs. Texas A&M, Nov. 6, 1999 (8 sacks)

64 vs. Kansas, Nov. 15, 1986 (6 sacks)

Total Sacks, Season (Since 1981)

High: 53; 1999 (395 yards lost) **Low:** 25; 2000 (145 yards lost)

Yards Lost by Sacks, Season (Since 1981)

High: 395; 1999 (53 sacks) **Low:** 145; 2000 (25 sacks)

▶ Nebraska Team Defensive Records

Tackles for Loss

Total Tackles for Loss, Game (Since 1965)

18; vs. Iowa State, Nov. 8, 1969 (112 yards)

Yards Lost, Game (Since 1965)

112; vs. Iowa State, Nov. 8, 1969 (18 TFL)

Top Five Games, Tackles for Loss (TFL)

1. 18 vs. Iowa State, Nov. 8, 1969 (112 yards)

2. 17 at Iowa State, Nov. 7, 1998 (60 yards)

17 vs. Texas Tech, Oct. 19, 1996 (55 yards)

4. 16 vs. Oregon, Sept. 14, 1974 (83 yards)

16 vs. Baylor, Oct. 12, 1996 (62 yards)

16 vs. Kansas State, Oct. 4, 1997 (50 yards)

16 vs. Texas, Oct. 31, 1998 (29 yards)

Top Five Games, Tackles for Loss (Yards)

1. 112 vs. Iowa State, Nov. 8, 1969 (18 TFL)

2. 96 vs. Oregon State, Sept. 30, 1989 (13 TFL)

3. 94 vs. Kansas, Nov. 15, 1986 (13 TFL)

4. 90 vs. Troy State, Sept. 1, 2001 (15 TFL)

5. 89 vs. Kansas State, Oct. 21, 1995 (14 TFL)

89 vs. Kansas State, Oct. 16, 1976 (9 TFL)

Total Tackles for Loss, Season (Since 1965)

High: 127; 1996 (497 yards lost) **Low:** 32; 1988 (390 yards lost)

Yards Lost, Season (Since 1965)

High: 597; 1980 (95 tackles for loss) **Low:** 115; 1982 (48 tackles for loss)

▶ Nebraska Team Defensive Records

Turnovers

Opponent Total Turnovers, Game

8; several games, most recently at Kansas State, Nov. 10, 1979

Opponent Fumbles, Game

10: Auburn, Oct. 3, 1981 (5 lost)

Opponent Fumbles Lost, Game

6; several games, most recently at Iowa State, Nov. 15, 1980

Interceptions, Game

7; vs. Kansas State, Nov. 14, 1970 (184 yards)

Interception Return Yards, Game

184; vs. Kansas State, Nov. 14, 1970 (7 int.)

Interception Return Touchdowns, Game

vs. Oklahoma State, Oct. 24, 1970; vs. Illinois, Sept. 21, 1985;
 vs. Michigan State, Sept. 7, 1996

Opponent Total Turnovers, Season

High: 47; 1972 (27 int., 20 FL)

Low: 19; 1962 (9 int., 10 FL); 1993 (10 int., 9 FL); 2000 (14 int., 5 FL)

Opponent Fumbles, Season

High: 48; 1976 (30 lost) **Low:** 14; 2000 (5 lost)

Opponent Fumbles Lost, Season

High: 30; 1976 (48 fumbles) **Low:** 4; 1994 (18 fumbles)

Interceptions, Season

High: 30; 1970 (523 yards) **Low:** 6; 1961 (84 yards)

Interception Return Yards, Season

High: 523; 1970 (30 int.) **Low:** 49; 1954 (8 int.)

Interception Return Touchdowns, Season

5; 1971; 1995

Opponent Team Records

(Totals do not include bowl games from 1946 to 2001. The NCAA began including bowl games in statistics in 2002.)

▶ Opponent Team Records

Scoring Game

Top 10 Scoring Games (all time)

- 1. 62 at Colorado, Nov. 23, 2001 (NU 36)
- 2. 61 Minnesota, Oct. 6, 1945 (NU 7)
- 3. 55 at Oklahoma, Nov. 20, 1954 (NU 7)
- 4. 54 at Minnesota, Oct. 2, 1943 (NU 0)
 - 54 Indiana, Oct. 9, 1943 (NU 13)
 - 54 at Missouri, Oct. 30, 1943 (NU 20)
 - 54 at Indiana, Oct. 14, 1944 (NU 0)
 - 54 at Indiana, Oct. 13, 1945 (NU 14)
 - 54 at Oklahoma, Nov. 24, 1956 (NU 6)
- 10. 49 at Oklahoma, Nov. 25, 1950 (NU 35)
 - 49 at Kansas State, Nov. 16, 2002 (NU 13)

Points, Half

1st: 42; at Colorado, Nov. 23, 2001 **2nd:** 34; at Oklahoma, Nov. 20, 1954

Points, Quarter

1st: 28; at UCLA, Sept. 10, 1988; at Colorado, Nov. 23, 2001

2nd: 24; at Oklahoma, Oct. 28, 2000 **3rd:** 21; at Oklahoma, Nov. 25, 1950 **4th:** 27; Colorado, Nov. 3, 1990

Touchdowns

9; at Colorado, Nov. 23, 2001

PATs Made by Kick

8; at Colorado, Nov. 23, 2001 (8 att.)

Two-Point PATs Made (since 1958)

4; at Syracuse, Oct. 18, 1958 (5 att.)

Two-Point PAT Attempts (since 1958)

5; at Syracuse, Oct. 18, 1958 (4 made)

Field Goals Made

5; Penn State, Sept. 26, 1981 (5 att.); Kansas, Oct. 31, 1981 (5 att.)

Field Goal Attempts (since 1964)

5; four games, most recently at Hawaii, Dec. 4, 1982 (3 made)

Safeties

3; Arizona State, Sept. 21, 1996

Quickest Score into a Game

0:06; Kansas State on NU safety, Oct. 29, 1983

▶ Opponent Team Records

Scoring Season

Points (all time)

High: 335; 2002 (14 games)

Low: 0; 1890 (2 games); 1902 (9 games)

Points Per Game (all time)

High: 32.6; 1943 (8 games, 261 points)

Low: 0.0; 1890 (2 games, 0 points); 1902 (9 games, 0 points)

Touchdowns

High: 41; 1948 (10 games); 2002 (14 games) **Low:** 0; 1890 (2 games); 1902 (9 games)

PATs Made by Kick

High: 38; 2002 (39 att.)

Low: 8; 1963 (15 att.); 1980 (10 att.)

Two-Point PATs Made (since 1958)

High: 7; 1958 (11 att.)

Low: 0; several seasons, most recently 2002 (2 att.)

Two-Point PAT Attempts (since 1958)

High: 11; 1958 (7 made) **Low:** 0; 1971, 1972, 1975

Field Goals Made

High: 17; 2002 (21 att.)

Low: 0; several seasons, most recently 1957

Field Goal Attempts (since 1964)

High: 23; 1976 (16 made) **Low:** 3; 1995 (2 made)

Most Safeties

3: 1996

▶ Opponent Team Records

First Downs

First Downs, Game

High: 31; Washington, Sept. 21, 1991

Low: 2; Notre Dame, Oct. 20, 1917; South Dakota, Sept. 19, 1964;

Colorado, Oct. 24, 1964

Note: Miami had 34 in Dec. 15, 1962, Gotham Bowl

First Downs by Rush, Game

High: 28; Oklahoma, Nov. 23, 1974

Low: 0; at Wisconsin, Oct. 8, 1966; Minnesota, Oct. 5, 1974;

Texas Tech, Oct. 18, 1997

First Downs by Pass, Game

High: 22; Louisiana Tech, Aug. 29, 1998

Low: 0; several games, most recently by Oklahoma State, Oct. 10, 1992

First Downs by Penalty, Game

High: 6; Oklahoma State, Oct. 15, 1966

Low: 0; several games, most recently at Oklahoma State, Oct. 19, 2002

First Downs, Season

High: 272; 2002 **Low:** 89; 1964

First Downs by Rush, Season

High: 158; 1957 **Low:** 46; 1967

First Downs by Pass, Season

High: 132; 2002 **Low:** 16; 1955, 1973

First Downs by Penalty, Season

High: 24; 2001 **Low:** 1; 1953

▶ Opponent Team Records

Rushing Game

Attempts

High: 83; Oklahoma, Nov. 23, 1974 (482 yards) **Low:** 14; Louisiana Tech, Aug. 29, 1998 (-21 yards)

Net Yards

High: 506; at Oklahoma, Nov. 24, 1956 (73 att.) **Low:** -45; Kansas State, Oct. 16, 1976 (39 att.)

Top 10 Rushing Games Against Nebraska

- 1. 506 at Oklahoma, Nov. 24, 1956 (73 att.)
- 2. 502 Notre Dame, Oct. 16, 1948 (70 att.)
- 3. 482 Oklahoma, Nov. 23, 1974 (83 att.)
- 4. 437 Oklahoma, Oct. 22, 1949 (58 att.)
- 5. 423 Oklahoma, Nov. 17, 1984 (70 att.)
- 6. 419 Oklahoma, Nov. 21, 1987 (70 att.)
- 7. 417 at Oklahoma, Nov. 25, 1977 (68 att.)
- 8. 416 at Ohio State, Sept. 29, 1956 (66 att.)
- 9. 415 at Kansas State, Nov. 16, 2002 (57 att.)
- 10. 406 Oklahoma, Nov. 21, 1953 (73 att.)

Bowl Game

292 Oklahoma, Jan. 1, 1979, Orange Bowl

Yards Per Attempt

High: 7.74; at Kansas, Oct. 28, 1950 (43 att., 333 yards) **Low:** -1.50; Louisiana Tech, Aug. 29, 1998 (14 att., -21 yards)

Rushing Touchdowns

8; at Colorado, Nov. 23, 2001

▶ Opponent Team Records

Rushing Season

Attempts

High: 613; 1957 (2,787 yards) **Low:** 341; 1995 (862 yards)

Net Yards Per Game

High: 278.7; 1957 (2,787 yards/10 games) **Low:** 67.5; 1967 (675 yards/10 games)

Net Rushing Yards

High: 2,787; 1957 (613 att.) **Low:** 675; 1967 (420 att.)

Yards Per Attempt

High: 5.20; 1950 (410 att., 2,131 yards) **Low:** 1.61; 1967 (420 att., 675 yards)

Yards Lost

High: 667; 1980 **Low:** 164; 1960

Rushing Touchdowns

High: 26; 1950 **Low:** 4; 1966

▶ Opponent Team Records

Passing Game

Attempts

High: 68; Louisiana Tech, Aug. 29, 1998 (46 comp.) **Low:** 1; South Dakota, Sept. 19, 1964 (0 comp.)

Completions

High: 46; Louisiana Tech, Aug. 29, 1998 (68 att.)

Low: 0; nine games, most recently Oklahoma State, Oct. 10, 1992

Completion Percentage (min. 15 att.)

High: 80.00; at Minnesota, Sept. 28, 1946 (15 att., 12 comp.) **Low:** 10.00; at Missouri, Oct. 13, 1973 (20 att., 2 comp.)

Yards

High: 590; Louisiana Tech, Aug. 29, 1998

Low: 0; nine games, most recently Oklahoma State, Oct. 10, 1992

Yards Per Attempt (min. 15 att.)

High: 13.56; Kansas State, Oct. 15, 1966 (16 att., 217 yards) **Low:** 0.12; at Iowa State, Nov. 12, 1949 (17 att., 2 yards)

Yards Per Completion (min. 10 comp.)

High: 20.83; Kansas State, Oct. 14, 1978 (12 comp., 250 yards) **Low:** 5.00; Iowa State, Nov. 14, 1981 (17 comp., 85 yards)

Interceptions

High: 7; Kansas State, Nov. 14, 1970 (47 att.)

Highest Interception Percentage

20.00; five games, most recently at Iowa State, Nov. 3, 1984 (20 att., 4 int.)

Most Attempts, No Interceptions

42; Colorado, Nov. 26, 1999

Note: Miami had 46, Dec. 15, 1962, Gotham Bowl

Passing Touchdowns

4; nine games, most recently Louisiana Tech, Aug. 29, 1998 **Note:** Florida State had 4, Jan. 1, 1990, Fiesta Bowl

HighestTouchdownPercentage(min.15att.)

26.67; at Oklahoma, Nov. 24, 1962 (15 att., 4 TD)

NCAA Pass Efficiency Rating (min. 15 att.)

High: 236.6; Oklahoma, Nov. 24, 1962 (15-9-1/182/4) **Low:** -2.6; at Iowa State, Nov. 5, 1955 (19-2-2/18/0)

▶ Opponent Team Records

Passing Game

Top 10 Passing Games Against Nebraska

1. 590 Louisiana Tech, Aug. 29, 1998 (68 att., 46 comp.)

2. 489 Kansas State, Oct. 16, 1993 (52 att., 30 comp.)

3. 424 at Missouri, Oct. 24, 1992 (44 att., 29 comp.)

4. 419 Texas, Nov. 2, 2002 (47 att., 29 comp.)

. 373 Utah State, Sept. 7, 1991 (41 att., 23 comp.)

373 Texas Tech, Oct. 20, 2001 (64 att., 34 comp.)

363 at Oklahoma State, Oct. 12, 1985 (44 att., 27 comp.)

8. 362 at Colorado, Nov. 28, 1997 (36 att., 19 comp.)

. 361 at Colorado, Oct. 9, 1982 (51 att., 24 comp.)

10. 353 vs. Texas, Dec. 7, 1996 (29 att., 19 comp.)

Bowl Game Record

7.

422 Florida State, Jan. 1, 1990, Fiesta Bowl (41 att., 25 comp.)

Other Bowl Game with 350 Passing Yards

375 Florida State, Jan. 1, 1988, Fiesta Bowl (51 att., 28 comp.)

▶ Opponent Team Records

Passing Season

Attempts

High: 459; 2002 (231 comp.) **Low:** 104; 1955 (29 comp.)

Completions

High: 231; 2002 (459 att.) **Low:** 29; 1955 (104 att.)

Completion Percentage

High: 52.54; 1992 (276 att., 145 comp.) **Low:** 27.88; 1955 (104 att., 29 comp.)

Interceptions

High: 30; 1970 (290 att.)

Low: 6; 1958 (124 att.); 1961 (109 att.)

Interception Percentage

High: 14.40; 1949 (125 att., 18 int.) **Low:** 3.19; 1968 (251 att., 8 int.)

Yards

High: 3,014; 2002 (459 att., 231 comp.) **Low:** 439; 1973 (142 att., 40 comp.)

Yards Per Game

High: 218.9; 1983 (2,627 yards/12 games) **Low:** 39.9; 1973 (439 yards/11 games)

Yards Per Attempt

High: 8.94; 1948 (144 att., 1,288 yards) **Low:** 3.09; 1973 (142 att., 439 yards)

Yards Per Completion

High: 17.64; 1948 (73 comp., 1,288 yards) **Low:** 10.69; 1981 (103 comp., 1,101 yards)

Touchdowns

High: 19; 1948 (144 att.)

Low: 1; five seasons, most recently 1975

Touchdown Percentage

High: 13.19; 1948 (144 att., 19 TD) **Low:** 0.46; 1967 (217 att., 1 TD)

NCAA Pass Efficiency Rating

High: 154.1; 1948 (144-73-11/1,288/19) **Low:** 35.3; 1973 (142-40-15/439/1)

Opponent Team Records

Total Offense Game

Attempts

High: 92; at Oklahoma, Nov. 13, 1948 (79 rush, 13 pass); Iowa State,

Nov. 5, 1983 (45 rush, 47 pass)

Low: 34; South Dakota, Sept. 24, 1949 (27 rush, 7 pass)

Yards

High: 656; at Oklahoma, Nov. 24, 1956 (506 rush, 150 pass) **Low:** 31; South Dakota State, Sept. 21, 1963 (-17 rush, 48 pass)

Top 10 Total Offense Games Against Nebraska

1. 656 at Oklahoma, Nov. 24, 1956 (85 att.)

2. 620 Notre Dame, Oct. 16, 1948 (81 att.)

3. 618 Washington, Sept. 21, 1991 (87 att.)

4. 582 at Colorado, Nov. 23, 2001 (77 att.)

5. 577 at Oklahoma, Nov. 20, 1954 (80 att.)

6. 569 Louisiana Tech, Aug. 29, 1998 (82 att.)

7. 565 Kansas State, Oct. 16, 1993 (82 att.)

8. 539 at Oklahoma, Nov. 13, 1948 (92 att.) 9. 522 at Oklahoma, Nov. 25, 1950 (61 att.)

10. 514 Arizona State, Sept. 26, 1992 (81 att.)

Bowl Game

518 Alabama, Jan. 1, 1966, Orange Bowl (86 att.)

Yards Per Attempt

High: 8.82; Texas, Dec. 7, 1996 (57 att., 503 yards)

Low: 0.63; South Dakota State, Sept. 21, 1963 (49 att., 31 yards)

▶ Opponent Team Records

Total Offense Season

Attempts

High: 1,008; 2002 (549 rush, 459 pass) **Low:** 517; 1964 (382 rush, 135 pass)

Yards

High: 5,067; 2002 (2,053 rush, 3,014 pass) **Low:** 1,576; 1967 (675 rush, 901 pass)

Yards Per Game

High: 379.5; 1948 (238.4 rush avg., 141.1 pass avg.) **Low:** 167.0; 1964 (100.5 rush avg., 66.5 pass avg.)

Yards Per Attempt

High: 7.02; 1950 (468 att., 3,287 yards)

Low: 2.47; 1967 (NCAA record, 637 att., 1,576 yards)

▶ Opponent Team Records

Penalties

Penalties, Game

High: 20; Notre Dame, Oct. 16, 1948 (170 yards) **Low:** 0; several games, most recently Iowa, Sept. 4, 1999

Yards Penalized, Game

High: 170; Notre Dame, Oct. 16, 1948 (20 penalties) **Low:** 0; several games, most recently Iowa, Sept. 4, 1999

Penalties, Season

High: 103; 1998 (830 yards) **Low:** 33; 1967 (260 yards)

Yards Penalized, Season

High: 830; 1998 (103 penalties) **Low**: 260; 1967 (33 penalties)

▶ Opponent Team Records

Turnovers

Total Turnovers, Game

8; several games, most recently at Kansas State, Nov. 10, 1979

Fumbles, Game

10; Auburn, Oct. 3, 1981 (lost 5)

Fumbles Lost, Game

6; several games, most recently at Iowa State, Nov. 15, 1980

Interceptions Thrown, Game

7; vs. Kansas State (Lynn Dickey), Nov. 14, 1970

Total Turnovers, Season

High: 47; 1972 (27 int., 20 FL)

Low: 19; 1962 (9 int., 10 FL); 1993 (10 int., 9 FL); (14 int., 5 FL)

Fumbles, Season

High: 48; 1976 (lost 30) **Low:** 14; 2000 (lost 5)

Fumbles Lost, Season

High: 30; 1976 (48 fumbles) **Low:** 4; 1994 (18 fumbles)

Interceptions Thrown, Season

High: 30; 1970 **Low:** 6; 1958, 1962

▶ Opponent Team Records

Interceptions By

Interceptions By, Game

5; Pittsburgh, Nov. 13, 1954 (51 yards)

Interception Return Yards, Game

188; Colorado, Oct. 21, 1967 (4 ret.)

Interception Return Touchdowns, Game

2; Colorado, Oct. 21, 1967

Interceptions, Season

High: 20; 1972 (106 yards)

Low: 3; 1989 (21 yards); 1996 (33 yards)

Interception Return Yards, Season

High: 286; 1947 (16 ret.) **Low:** 7; 1982 (4 ret.)

Interception Return Touchdowns, Season

High: 3; 1979

▶ Opponent Special Teams Records

Punting

Punts, Game

High: 15; at Kansas, Oct. 21, 1972; Oklahoma State, Oct. 28, 1972 **Low:** 1; at Purdue, Sept. 27, 1958; at Colorado, Oct. 22, 1960

Longest Punt, Game

93; vs. Kansas State (Don Birdsey), Oct. 16, 1981

Average Per Punt (min. 3 att.), Game

60.1; West Virginia, Aug. 28, 1994 (9 punts, 541 yards)

Punts, Season

High: 104; 1999 (4,051 yards) **Low:** 39; 1953 (1,308 yards)

Average Per Punt, Season

High: 44.4; 1982 (68 punts, 3,016 yards) **Low:** 32.1; 1956 (44 punts, 1,412 yards)

▶ Opponent Special Teams Records

Punt Returns

Punt Returns, Game

9; Oklahoma, Nov. 24, 1951 (136 yards)

Punt Return Yards, Game

136; Oklahoma, Nov. 24, 1951 (9 ret.)

Punt Return Average (min. 3 att.), Game

36.00; at Colorado, Nov. 4, 1989 (3 ret., 108 yards)

Longest Punt Return, Game

91 yards; Baylor (Del Shofner), Nov. 17, 1956

Punt Return Touchdowns, Game

1; several games, most recently at Kansas State (Jerad Johnson), Nov. 16, 2002

Punt Returns, Season

High: 43; 1947 (503 yards) **Low:** 5; 1995 (12 yards)

Punt Return Yards, Season

High: 503; 1947 (43 ret.) **Low:** 12; 1995 (5 ret.)

Punt Returns

Yards Per Return, Season

High: 16.92; 1989 (13 ret., 220 yards) **Low:** 1.94; 1975 (18 ret., 35 yards)

Punt Return Touchdowns, Season

2; 1956, 2002

▶ Opponent Special Teams Records

Kickoff Returns

Kickoff Returns, Game

11; three games, most recently at Hawaii, Dec. 4, 1976 (112 yards)

Kickoff Return Yards, Game

248; Iowa State, Nov. 15, 1997 (10 returns)

Kickoff Return Average (min. 3 att.), Game

42.00; at Colorado, Oct. 25, 1952 (3 ret., 126 yards)

Longest Kickoff Return, Game

100; at Colorado (Howard Ballage), Oct. 25, 1952; at Notre Dame (Julius Jones), Sept. 9, 2000

Kickoff Return Touchdowns, Game

1; several games, most recently at Notre Dame (Julius Jones), Sept. 9, 2000

Kickoff Returns, Season

High: 76; 1983 (1,297 yards) **Low:** 18; 1947 (306 yards)

Kickoff Return Yards, Season

High: 1,297; 1983 (76 ret.) **Low:** 291; 1956 (27 ret.)

Kickoff Return Average, Season

High: 24.64; 1970 (50 ret., 1,232 yards) **Low:** 10.78; 1956 (27 ret., 291 yards)

Kickoff Return Touchdowns, Season

2; 1949, 1970

▶ Opponent Special Teams Records

Field Goals

Field Goals Made, Game

5; vs. Penn State (Brian Franco), Sept. 26, 1981; vs. Kansas (Bruce Kallmeyer), Oct. 31, 1981

Field Goals Attempted, Game

5; five times, most recently vs. Colorado (Mark Mariscal), Nov. 24, 2000

Missed Field Goals, Game

4; vs. Colorado (Mark Mariscal), Nov. 24, 2000

Longest Field Goal, Game

61; at Kansas State (Mark Potter), Oct. 22, 1988



Rush end Kyle Vanden Bosch set a Nebraska record by blocking two field goals against Texas A&M on Nov. 6, 1999. Vanden Bosch blocked three field goals to set a season record and lead the Nebraska special teams in 1999.

Field Goals Made, Season

High: 17; 2002

Low: 0; eight times, most recently 1957

Field Goals Attempted, Season

High: 23; 1976

Low: 0; eight times, most recently 1957

Missed Field Goals, Season

High: 10; 1982

Low: 0; 17 times, most recently 1963

Opponent Individual Records

(Totals do not include bowl games from 1946 to 2001. The NCAA began including bowl games in statistics in 2002.)

▶ Opponent Individual Records

Rushing

Top 10 Rushing Games Against Nebraska

- 247 Billy Sims, at Oklahoma, Nov. 24, 1979 (28 att., 0 TD)
- 238 Curt Warner, Penn State, Sept. 26, 1981 (28 att., 0 TD) 2.
- 3. 228 Ell Roberson, at Kansas State, Nov. 16, 2002 (29 att., 3 TD)
- 4. 205 Billy Vessells, at Oklahoma, Nov. 25, 1950 (18 att., 3 TD)
- 5. 198 Chris Brown, at Colorado, Nov. 23, 2001 (24 att., 6 TD)
- Barry Sanders, Oklahoma State, Oct. 15, 1988 (35 att., 4 TD) 6.
- 7. 182 Tatum Bell, at Oklahoma State, Oct. 19, 2002 (33 att., 0 TD)
- 8. 181 James Wilder, Missouri, Nov. 18, 1978 (28 att., 4 TD)
- 9. 172 Steve Owens, at Oklahoma, Nov. 23, 1968 (41 att., 5 TD)
- 170 Howard Cassady, at Ohio State, Sept. 24, 1955 (21 att., 3 TD)

Other Opponents with 150 Yards

- 165 Rashaan Salaam, at Colorado, Oct. 30, 1993 (25 att., 2 TD)
- 164 Stanley Wilson, at Oklahoma, Nov. 21, 1981 (21 att., 0 TD)
- 155 Cortlen Johnson, Colorado, Nov. 24, 2000 (26 att., 3 TD)
- 155 Darren Sproles, at Kansas State, Nov. 16, 2002 (21 att., 3 TD)
- 154 Bobby Purify, at Colorado, Nov. 23, 2001 (20 att., 1 TD)
- 153 Robert Burris, Oklahoma, Nov. 21, 1953 (20 att., 1 TD) 153 Billy Sims, Oklahoma, Nov. 11, 1978 (25 att., 2 TD)
- 151 De'Mond Park, at Oklahoma, Nov. 2, 1996 (13 att., 3 TD)
- 150 Ricky Williams, Texas, Oct. 31, 1998 (37 att., 0 TD)

Bowl Game Record

156 Jamie Morris, Michigan, Jan. 1, 1986, Fiesta Bowl (22 att., 0 TD)

Top 10 Rushing Attempts

- 1. 41 Steve Owens, at Oklahoma, Nov. 23, 1968 (172 yards, 5 TD)
- 2. Eric Bieniemy, Colorado, Nov. 3, 1990 (137 yards, 4 TD)
- 3. 37 Ricky Williams, Texas, Oct. 31, 1998 (150 yards, 0 TD)
- 4. June Henley, Kansas, Nov. 6, 1993 (148 yards, 1 TD)
- 5. 35 Eric Ball, at UCLA, Sept. 10, 1988 (148 yards, 0 TD)
 - 35 Barry Sanders, Oklahoma State, Oct. 15, 1988 (189 yards, 4TD)
- 7. 33 Dexter Green, Iowa State, Oct. 15, 1977 (139 yards, 1 TD)
 - Tatum Bell, at Oklahoma State, Oct. 19, 2002 (182 yards, 0 TD)
- 32 Dante Hall, at Texas A&M, Oct. 10, 1998 (113 yards, 1 TD)
- 10. 31 Byron Hanspard, Texas Tech, Oct. 19, 1996 (107 yards, 0 TD)

30 Larry Jones, vs. Miami, Jan. 1, 1992, Orange Bowl (144 yards, 1TD)

Top 10 Rushing Touchdowns

- Chris Brown, at Colorado, Nov. 23, 2001 (24 att., 198 yards) 1.
- 2. 5 Steve Owens, at Oklahoma, Nov. 23, 1968 (41 att., 172 yards)
- Eric Bieniemy, Colorado, Nov. 3, 1990 (38 att., 137 yards)
 - Barry Sanders, Oklahoma St., Oct. 15, 1988 (35 att., 189 yards)
 - James Wilder, Missouri, Nov. 18, 1978 (28 att., 181 yards)
- Ell Roberson, at Kansas State, Nov. 16, 2002 (29 att., 228 yards)
 - Darren Sproles, at Kansas State, Nov. 16, 2002 (21 att., 155 yards)
 - 3 Cortlen Johnson, Colorado, Nov. 24, 2000 (26 att., 155 yards)
 - 3 Priest Holmes, Texas, Dec. 7, 1996 (9 att., 120 yards)
 - De'Mond Parker, at Oklahoma, Nov. 2, 1996 (13 att., 151 yards)
 - Mike McKinley, at Oklahoma, Nov. 23, 1990 (8 att., 87 yards)
 - 3 Gaston Green, UCLA, Sept. 12, 1987 (19 att., 46 yards)
 - Elvis Peacock, Oklahoma, Nov. 26, 1976 (8 att., 88 yards)
 - Terry Miller, at Oklahoma State, Oct. 18, 1975 (20 att., 93 yards)
 - Steve Davis, at Oklahoma, Nov. 23, 1973 (29 att., 130 yards)
 - Howard Cassady, at Ohio State, Sept. 24, 1955 (21 att., 170 yards)

Bowl Game Record

- Toward Sanford, Mississippi, Dec. 27, 2002, Independence Bowl
- William Bell, Georgia Tech, Jan. 1, 1991, Citrus Bowl
- Nick Ryder, Miami, Dec. 15, 1962, Gotham Bowl

Top 10 Longest Rushing Touchdowns

- 1. Gale Sayers, Kansas, Nov. 9, 1963
- 2. 91 Ell Roberson, at Kansas State, Nov. 16, 2002
- 3. Keith Jackson, at Oklahoma, Nov. 23, 1985
- 4. 87 Frank Madu, Washington State, Sept. 30, 1995
- 5. 86 Marcus Dupree, Oklahoma, Nov. 26, 1982
- 6. 81 Jay Barry, Washington, Sept. 21, 1991
- 7. 80 Jerod Douglas, at Baylor, Oct. 11, 1997
- 8. 74 David Williams, vs. Colorado, Oct. 25, 1975
- 70 J.J. Flannigan, at Colorado, Nov. 4, 1989
 - 70 Darren Sproles, at Kansas State, Nov. 16, 2002

Bowl Game Record

Damien Anderson, vs. Northwestern, Dec. 30, 2000, Alamo Bowl

▶ Opponent Individual Records

Passing

Top 10 Passing Games Against Nebraska

- 590 Tim Rattay, Louisiana Tech, Aug. 29, 1998 (68 att., 46 comp.)
- 2. Chad May, Kansas State, Oct. 16, 1993 (51 att., 30 comp.)
- 3. Jeff Handy, at Missouri, Oct. 24, 1992 (44 att., 29 comp.)
- 419 Chris Simms, Texas, Nov. 2, 2002 (47 att., 29 comp.) 4.
- 5. 373 Ron Lopez, Utah State, Sept. 7, 1991 (41 att., 23 comp.)
- 6. 363 Ronnie Williams, at Okla. St., Oct. 12, 1985 (44 att., 27 comp.)
- 7. John Hessler, at Colorado, Nov. 28, 1997 (35 att., 19 comp.)
- 361 8. Randy Essington, at Colorado, Oct. 9, 1982 (51 att., 24 comp.)
 - 353 James Brown, Texas, Dec. 7, 1996 (29 att., 19 comp.)
 - 353 Kliff Kingsbury, Texas Tech. Oct. 20, 2001 (63 att., 33 comp.)

Bowl Game Record

422 Peter Tom Willis, Florida State, Jan. 1, 1990, Fiesta Bowl (25 comp., 40 att., 5 TD)

Top 10 Passing Attempts

- Tim Rattay, Louisiana Tech, Aug. 29, 1998 (46 comp., 590 yards)
- Kliff Kingsbury, Texas Tech, Oct. 20, 2001 (33 comp., 353 yards) 2. 63
- 3. 51 Randy Essington, at Colorado, Oct. 9, 1982 (24 comp., 361 yards)
 - 51 Chad May, Kansas State, Oct. 16, 1993 (30 comp., 489 yards)
 - 51 Jack Trudeau, Illinois, Sept. 21, 1985 (29 comp., 292 yards)
- 6. 49 Craig Whelihan, Pacific, Sept. 24, 1994 (25 comp., 279 yards) 7. 47
- Chris Simms, Texas, Nov. 2, 2002 (29 comp., 419 yards) 8. 46 David Archer, Iowa State, Nov. 5, 1983 (26 comp., 346 yards)
 - 46 Paul Watson, Kansas State, Oct. 19, 1991 (26 comp., 340 yards)
- 10. 45 Phil Bradley, Missouri, Nov. 1, 1980 (23 comp., 229 yards)
 - 45 Mark Williams, Kansas, Nov. 11, 1995 (27 comp., 242 yards)
 - 45 Jeff Kelly, Southern Miss, Sept. 18, 1999 (23 comp., 268 yards)

Bowl Game Record

Danny McManus, Florida State, Jan. 1, 1988, Fiesta Bowl (28 comp., 375 yards, 3 TD)

Top 10 Passing Completions

- Tim Rattay, Louisiana Tech, Aug. 29, 1998 (68 att., 590 yards) 1.
 - 33 Kliff Kingsbury, Texas Tech, Oct. 20, 2001 (63 att., 353 yards)
- 2. 3. 30 Chad May, Kansas State, Oct. 16, 1993 (51 att., 489 yards)
- 29 Jack Trudeau, Illinois, Sept. 21, 1985 (51 att., 292 yards) 4.
 - 29 Chris Simms, Texas, Nov. 2, 2002 (47 att., 419 yards)
 - 27 Mark Williams, Kansas, Nov. 11, 1995 (45 att., 279 yards)
 - 27 Ronnie Williams, at Okla. St., Oct. 12, 1985 (44 att., 363 yards)
- 26 8. David Archer, Iowa State, Nov. 5, 1983 (46 att., 346 yards)
 - 26 Todd Ellis, at South Carolina, Oct. 4, 1986 (38 att., 286 yards)
 - Scott Mitchell, Utah, Sept. 16, 1989 (44 att., 297 yards)
 - Paul Watson, Kansas State, Oct. 19, 1991 (46 att., 340 yards) 26

Bowl Game Record

6.

Danny McManus, Florida State, Jan. 1, 1988, Fiesta Bowl (51 att., 375 yards, 3 TD)

▶ Opponent Individual Records

Passing

Top 10 Completion Percentage (min. 15 att.)

- 70.0 Bret Powers, at Arizona State, Sept. 28, 1991 (14 comp., 20 att.)
- 2. 68.6 Daunte Culpepper, Central Fla., Sept. 13, 1997 (27 comp., 35 att.)
- 3. 68.4 Todd Ellis, at South Carolina, Oct. 4, 1986 (26 comp., 38 att.)
- 4. 68.0 Brad Baumberger, Wyoming, Sept. 10, 1983 (17 comp., 25 att.)
- 5. 67.6 Tim Rattay, vs. Louisiana Tech, Aug. 29, 1998 (46 comp., 68 att.)
- 6. 66.7 Gregg Bohlig, at Wisconsin, Sept. 21, 1974 (14 comp., 21 att.)
 - 66.7 Jeff Duva, Hawaii, Sept. 16, 1978 (10 comp., 15 att.)
- 8. 65.5 James Brown, vs. Texas, Dec. 7, 1996 (19 comp., 29 att.)
 - 65.5 Jeff Handy, at Missouri, Oct. 22, 1994 (19 comp., 29 att.)
- 10. 65.2 Jeff Handy, Missouri, Oct. 23, 1993 (15 comp., 23 att.)

Bowl Game Record

69.6 Shawn Jones, vs. Georgia Tech, Jan. 1, 1991, Citrus Bowl (16 comp., 23 att., 277 yards, 2TD)

Top 10 Passing Touchdowns in a Game

- 1. 4 Tim Rattay, Louisiana Tech, Aug. 29, 1998
 - 4 Tony Pounds, Oklahoma State, Oct. 24, 1970
 - 4 Scott Mitchell, Utah, Sept. 16, 1989
- 4. 3 11 times, most recently Mike Moschetti, at Colorado, Nov. 26, 1999

Bowl Game Record

5 Peter Tom Willis, Florida State, Jan. 1, 1990, Fiesta Bowl

Most Interceptions Thrown in a Game

- 1. 7 Lynn Dickey, Kansas State, Nov. 14, 1970 (47 att.)
- 2. 5 Jeff Rutledge, Alabama, Sept. 17, 1977 (32 att.)
- 3. 4 Darrell Ray Dickey, at Kansas State, Nov. 10, 1979 (23 att.)
 - 4 Frank Dolce, Utah, Sept. 5, 1992 (38 att.)
 - 4 Jeff Kelly, Southern Miss, Sept. 18, 1999 (45 att.)
 - 4 Randy McCown, Texas A&M, Nov. 6, 1999 (30 att.)
 - 4 Jack Trudeau, Illinois, Sept. 21, 1985 (51 att.)
 - 4 Brent Blackman, at Oklahoma State, Oct. 23, 1971 (22 att.)
- 9. 3 32 times, most recently Jose Fuente, Utah State, Sept. 7, 2002 (38 att.); two times, Frank Seuer, Kansas (1981, 1983)

Bowl Game Record

5 Paul Gilbert, vs. Georgia, Dec. 20, 1969, Sun Bowl (30 att.)

Most Passes Without an Interception

- 46 David Archer, Iowa State, Nov. 5, 1983
 - 46 Paul Watson, Kansas State, Oct. 19, 1991
- 3. 44 Eli Manning, vs. Mississippi, Dec. 27, 2002
- 4. 41 Mike Moschetti, at Colorado, Nov. 26, 1999
- 5. 39 Kirk Farmer, at Missouri, Sept. 29, 2001
- 6. 37 Chad Davis, Washington State, Sept. 30, 1995
 - 37 Charles Price, UNLV, Oct. 1, 1988
- 8. 31 Matt Booher, Oregon State, Sept. 29, 1990
- 9. 30 Major Applewhite, at Texas, Oct. 23, 1999
 - 30 Zebbie Letheridge, Texas Tech, Oct. 19, 1996
 - 30 Jack Thompson, Washington State, Sept. 10, 1977

Bowl Game Record

Eli Manning, Mississippi, Dec. 27, 2002, Independence Bowl

▶ Opponent Individual Records

Total Offense

Top 10 Total Offense Yards

- 1. 568 Tim Rattay, Louisiana Tech, Aug. 29, 1998 (-22 rush, 590 pass)
- 2. 461 Chad May, Kansas State, Oct. 16, 1993 (-28 rush, 489 pass)
- 3. 415 Jeff Handy, at Missouri, Oct. 24, 1992 (-9 rush, 424 pass)
- 4. 411 Chris Simms, Texas, Nov. 2, 2002 (-8 rush, 419 pass)
- 377 David Archer, Iowa State, Nov. 5, 1983 (31 rush, 346 pass)
 Ron Lopez, Utah State, Sept. 7, 1991 (-2 rush, 373 pass)

- 7. 360 James Brown, vs. Texas, Dec. 7, 1996 (7 rush, 353 pass)
- 8. 359 Paul Watson, Kansas State, Oct. 19, 1991 (19 rush, 340 pass)
- 9. 358 Kliff Kingsbury, Texas Tech, Oct. 20, 2001 (5 rush, 353 pass)
- 10. 355 John Hessler, at Colorado, Nov. 28, 1997 (-7 rush, 362 pass)
- 10. 333 John Hessier, at Colorado, 1907. 20, 1997 (-7 Iusii, 302 pas

BowlGaine Record

414 Peter Tom Willis, Florida St., Jan. 1, 1990 (-8 rush, 422 pass)

Top 10 Total Offense Attempts

- 1. 74 Tim Rattay, Louisiana Tech, Aug. 29, 1998 (6 rush, 68 pass)
- $2. \hspace{0.5cm} 70 \hspace{0.5cm} Kliff Kingsbury, Texas Tech, Oct. 20, 2001 \hspace{0.1cm} (7 \hspace{0.1cm} rush, 63 \hspace{0.1cm} pass)$
- 3. 62 Paul Watson, Kansas State, Oct. 19, 1991 (16 rush, 46 pass)
- 4. 59 Jack Trudeau, Illinois, Sept. 21, 1985 (8 rush, 51 pass)
- 5. S8 Randy Essington, at Colorado, Oct. 9, 1982 (7 rush, 51 pass)
- 6. 57 David Archer, Iowa State, Nov. 5, 1983 (11 rush, 46 pass)
- 7. 55 Chad May, Kansas State, Oct. 16, 1993 (4 rush, 51 pass)
- 8. 54 Chris Simms, Texas, Nov. 2, 2002 (7 rush, 47 pass)
 - Nick Schichtle, Oregon State, Sept. 30, 1989 (13 rush, 39 pass)
 - 52 Ronnie Williams, at Okla. St., Oct. 12, 1985 (8 rush, 44 pass)

Bowl Game Record

56 Danny McManus, Florida State, Jan. 1, 1988 (5 rush, 51 pass)

▶ Opponent Individual Records

Receiving

Top 10 Total Receiving Yardage Games

- 1. 405 Troy Edwards, Louisiana Tech, Aug. 29, 1998 (21 rec., 3 TD)
- 2. 220 Rod Moore, Utah State, Sept. 7, 1991 (12 rec., 3 TD)
- 3. 208 Curtis Mayfield, at Oklahoma State, Oct. 21, 1989 (6 rec., 1 TD)
- 4. 200 Keith Poole, Arizona State, Sept. 16, 1995 (6 rec., 3 TD)
- 5. 199 Quincy Morgan, at Kansas State, Nov. 11, 2000 (7 rec., 2 TD)
- 6. 195 Jerome Pathon, at Washington, Sept. 20, 1997 (5 rec., 0 TD)
- 7. 183 Darnell McDonald, at Kansas State, Nov. 14, 1998 (12 rec., 2 TD)
- 8. 174 Mark Nonsant, Central Florida, Sept. 13, 1997 (7 rec., 0 TD)
- 9. 172 Michael Smith, Kansas State, Oct. 19, 1991 (10 rec., 2 TD)
- 10. 169 Quintin Smith, Kansas, Nov. 11, 1989 (9 rec., 0 TD)
 169 Carlos Francis, Texas Tech, Oct. 20, 2001 (11 rec., 0 TD)

Bowl Game Record

199 Andre Johnson, Miami, Rose Bowl, Jan. 3, 2002 (7 rec., 2 TD)

Top 10 Receptions in a Game

- 1. 21 Troy Edwards, Louisiana Tech, Aug. 29, 1998 (405 yards, 3 TD)
- 2. 13 Roy Williams, Texas, Nov. 2, 2002 (161 yards, 2 TD)
- 3. 12 Darnell McDonald, at Kansas State, Nov. 14, 1998 (183 yards, 2 TD)
 - 12 Rod Moore, Utah State, Sept. 7, 1991 (220 yards, 3 TD)
- 5. 11 Jason Jacobs, Iowa State, Nov. 5, 1983 (152 yards, 0 TD)
 - 11 J.J. Moses, at Iowa State, Oct. 7, 2000 (158 yards, 1 TD)
 - 11 Carlos Francis, at Texas Tech, Oct. 20, 2001 (169 yards, 0 TD)
 - 11 Rashaun Woods, at Oklahoma St., Oct. 19, 2002 (134 yards, 1 TD)
- 1. 10 Tracy Henderson, Iowa State, Nov. 5, 1983 (136 yards, 0 TD)
 - 10 Sterling Sharpe, at South Carolina, Oct. 4, 1986 (98 yards, 0 TD)
 - 10 Michael Smith, Kansas State, Oct. 19, 1991 (172 yards, 2 TD)

Bowl Game Record

- 9 Andy Hamilton, LSU, Jan. 1, 1971 Orange Bowl (146 yards, 0 TD)
- 9 Ray Perkins, Alabama, Jan. 1, 1966, Orange Bowl (159 yards, 2 TD)

Top 10 Touchdown Receptions in a Game

- 1. 3 Troy Edwards, Louisiana Tech, Aug. 29, 1998 (21 rec., 405 yards)
 - 3 Rod Moore, Utah State, Sept. 7, 1991 (12 rec., 220 yards)
 - 3 Keith Poole, Arizona State, Sept. 16, 1995 (6 rec., 200 yards)
 - 3 Keith Krepfle, at Iowa State, Nov. 11, 1972 (7 rec., 116 yards)
- 5. 2 17 times, most recently, Roy Williams, Texas, Nov. 2, 2002 (13 rec., 161 yards)

Bowl Game Record

8 times, most recently, Andre Johnson, Miami, Jan. 3, 2002, Rose Bowl

Top 10 Longest Touchdown Receptions

- Joe Stewart (Pete Woods), Missouri, Oct. 23, 1976
- 2. Troy Edwards (Tim Rattay), Louisiana Tech, Aug. 29, 1998
- 87 3. Eugene Goodlow (Dan Manucci), Kansas State, Oct. 14, 1978
- 4. 86 Ralph McFillen (Larry Corrigan), Kansas State, Oct. 20, 1962
- 5. 84 Dick Graham (Tony Pounds), Oklahoma State, Oct. 24, 1970
- 6. 82 Arthur Guess (Steve Collins), Oklahoma, Nov. 18, 1989
- 81 7. Chris Taylor (Randy McCown), at Texas A&M, Oct. 10, 1998
 - 80 Troy Edwards (Tim Rattay), Louisiana Tech, Aug. 29, 1998
 - Keith Poole (Jake Plummer), Arizona State, Sept. 16, 1995
 - 80 Sterling Sharpe (Todd Ellis), South Carolina, Oct. 3, 1987

Bowl Game Record

8.

Andre Johnson (Ken Dorsey) Miami, Jan. 3, 2002, Rose Bowl

▶ Opponent Individual Records

Tackles

Top 10 Defensive Games (Total Tackles)

- 1 Larry Gosney, at Oklahoma State, Oct. 26, 1968 (0 UT, 29 AT)
- 2. 28 Brian Reffner, Iowa State, Nov. 9, 1985 (19 UT, 9 AT)
- 3. 24 Phil Irwin, at Colorado, Oct. 31, 1970 (8 UT, 14 AT)
- 4. 23 Mike Leaders, Iowa State, Nov. 17, 1979 (15 UT, 8 AT)
 - 23 Rocky Martin, at Colorado, Nov. 16, 1968 (3 UT, 20 AT)
- 22 6. Terry Beeson, at Kansas, Oct. 30, 1976 (15 UT, 7 AT)
 - 22 Wayne King, at Minnesota, Sept. 28, 1968 (4 UT, 18 AT)
 - 22 William Light, at Minnesota, Oct. 3, 1970 (8 UT, 14 AT)
- 21 Dick Chapura, at Missouri, Oct. 19, 1985 (9 UT, 12 AT)
 - Chris Garlich, Missouri, Nov. 18, 1978 (11 UT, 10 AT)

▶ Opponent Individual Records

Interception Returns

Long Interception Returns for Touchdown

- 1. Gary Hohman, at Minnesota, Oct. 4, 1969
- 2. 76 Jeff Raymond, Colorado, Oct. 21, 1967
- 3. 73 Dick Anderson and Mike Veeder, Colorado, Oct. 21, 1967
- 70 4. Darryl Lowe, Texas Christian, Sept. 27, 1975
- 5. 69 Bill Roe, Colorado, Oct. 27, 1979
- 66 Norman Mailen, at Kansas, Nov. 8, 1958 6.
- 7. 55 Sandy Stephens, at Minnesota, Sept. 26, 1959
- Bob Schoonmaker, at Missouri, Oct. 27, 1951 8. 51
- 9. 50 Walter Sweeney, Syracuse, Oct. 14, 1961
- 10. 45 Jerry Deckard, Oklahoma State, Oct. 11, 1986

Bowl Game Record

James Lewis, vs. Miami, Jan. 3, 2002, Rose Bowl

Opponent Individual Records

Special Teams

Punt Returns for Touchdown

- 1. Del Shofner, Baylor, Nov. 17, 1956
- 2. 85 Wes Welker, Texas Tech, Oct. 20, 2001
- 3. 83 Joey Getherall, at Notre Dame, Sept. 9, 2000
- 4. 80 Billy Crockett, at Minnesota, Sept. 26, 1964
 - 80 Bill Brennan, at Iowa State, Nov. 1, 1913
- Darryl Henley, at UCLA, Sept. 10, 1988 6.
- 7. 72 Larry Grigg, Oklahoma, Nov. 24, 1951

Bowl Game Record

Never Accomplished

Top 10 Long Kickoff Returns for Touchdown

- 100 Howard Ballage, at Colorado, Oct. 21, 1978
 - Julius Jones, at Notre Dame, Sept. 9, 2000
- 98 Howard Ballage, Colorado, Oct. 22, 1977
- 3.
 - 98 Dick Graham, Oklahoma State, Oct. 24, 1970
- 5. 97 Arthur Bergman, Notre Dame, 1919
- 96 Vince O'Neil, at Kansas, Oct. 17, 1970 6.
 - 96 Selvie Washington, Wisconsin, Sept. 29, 1973
 - Ted Woods, Colorado, Oct. 22, 1960
- 9. 95 Luther Blue, at Iowa State, Nov. 13, 1976
- 94 10. Hugh McElroy, Texas A&M, Sept. 25, 1971

Bowl Game Record

Reidel Anthony, vs. Florida, Jan. 2, 1996, Fiesta Bowl 93

Most Field Goals Against Nebraska

- 5 Brian Franco, Penn State, Sept. 26, 1981 (5 att.) 1.
 - 5 Bruce Kallmeyer, Kansas, Oct. 31, 1981 (5 att.)
- 3. 4 Jeremy Aldrich, Colorado, Nov. 29, 1996 (4 att.)
 - 4 Bill Capece, Florida State, Oct. 4, 1980 (4 att.)
 - 4 Jeff Jacke, Missouri, Oct. 29, 1988 (4 att.)
 - 4 Ty Stewart, at Iowa State, Nov. 14, 1992 (5 att.)
 - 4 Mark Zetterberg, at Colorado, Oct. 9, 1976 (4 att.)
- 8. 3 Chris Dennis, Miami, Oct. 4, 1975 (3 att.)
 - 3 Scott Kollman, at Iowa State, Nov. 6, 1976 (4 att.)
 - 3 Ron Verrilli, Missouri, Nov. 1, 1980 (3 att.)
 - 3 Lee Larsen, at Hawaii, Dec. 4, 1982 (5 att.)
 - 3 Cary Blanchard, at Oklahoma State, Oct. 21, 1989 (3 att.)
 - 3 Scott Blanton, at Oklahoma, Nov. 27, 1992 (3 att.)
 - 3 Phil Dawson, vs. Texas, Dec. 7, 1996 (3 att.)
 - 3 Robert Treece, Texas Tech, Oct. 20, 2001 (3 att.)
 - 3 Adam Benike, at Iowa State, Sept. 28, 2002 (4 att.)

Bowl Game Record

Scott Bentley, vs. Florida State, Jan. 1, 1994 Orange Bowl (5 att.)

Longest Field Goals Against Nebraska

- Mark Porter, at Kansas State, Oct. 22, 1988 1.
- 57 2. Dave DeLine, at Colorado, Oct. 25, 1986
- 3. 52 Al Del Greco, Auburn, Oct. 3, 1981
- 51 Brad Burditt, Missouri, Oct. 23, 1982
 - 51 Abby Daigle, at Oklahoma State, Oct. 27, 1973
 - Chris Dennis, Miami, Oct. 2, 1976 51
 - 51 Jeff Jacke, Missouri, Oct. 29, 1988
 - 51 Jamie Rheem, at Kansas State, Oct. 5, 1996
 - 51 Kris Thompson, at Kansas State, Oct. 8, 1977
 - 51 Fred Waczewski, Central Florida, Sept. 13, 1997
- 11. 50 Max Arreguin, Kansas State, Nov. 9, 1968
 - 50 Brad Fleeman, at Kansas, Oct. 8, 1988
 - 50 Mark Zetterberg, at Colorado, Oct. 9, 1976

Bowl Game Record

Juan Bentanzos, vs. LSU, Jan. 1, 1983, Orange Bowl


Longest Punts Against Nebraska

- 93 Don Birdsey, Kansas State, Nov. 8, 1980 1.
- 2. 90 Todd Sauerbrun, vs. West Virginia, Aug. 28, 1994
- 3. 83 Chris Salani, at Michigan State, Sept. 9, 1995
- 4. 80 Vince Sebo, Missouri, Oct. 24, 1998
 - 80 Judge Johnston, at Iowa State, Nov. 5, 1988
 - 80 Doug Myers, at Iowa State, Nov. 13, 1982
- 7. 78 Mike Preacher, Oregon, Sept. 27, 1986 76 8. Roger Fleenor, Pacific, Sept. 23, 1995
- 75 Marc Harris, at Iowa State, Nov. 16, 1996
- 75 Scott Fulhage, at Kansas State, Oct. 17, 1981

Bowl Game Record

Chris Hogue, vs. Tennessee, Jan. 2, 1998, Orange Bowl

Totals do not include bowl games 1946-2001; NCAA began including bowl games in statistics in 2002; Top 15 national rankings in (); Current players in bold



Jammal Lord (2002)

Rushing Yards

ivas	illig raius			
Year	Leader	Att.	Yards	Avg. TD
1946	Dick Hutton, HB	85	332	3.9 1
1947	Dale Adams, HB	50	249	5.0 1
1948	Cletus Fischer, HB	74	308	4.2 4
1949	Bill Mueller, HB	142	559	3.9 2
1950	Bobby Reynolds, HB (2)	193	1,342	7.0 19
1951	Bobby Reynolds, HB	87	424	4.9 1
1952	John Bordogna, QB	149	576	3.9 8
1953	Bob Smith, HB	136	704	5.2 5
1954	Willie Greenlaw, HB	56	427	7.6 3
1955	Rex Fischer, QB	133	599	4.5 3
1956	Jerry Brown, FB	129	690	5.3 5
1957	Jerry Brown, FB	97	398	4.1 1
1958	Larry Naviaux, HB	74	261	3.5 1
1959	Carroll Zaruba, HB	82	463	5.6 3
1960	Bill Thornton, FB	96	422	4.4 4
1961	Bill Thornton, HB	127	618	4.4 4
1962	Willie Ross, HB	89	431	4.8 3
1963	Rudy Johnson, HB	91	573	6.3 7
1964	Frank Solich, FB	87	444	5.1 3
1965	Harry Wilson, HB	120	672	5.6 5
1966	Harry Wilson, HB	138	635	4.6 3
1967	Dick Davis, FB	162	717	4.4 1
1968	Joe Orduna, HB	186	677	3.6 10
1969	Jeff Kinney, HB	177	546	3.1 9
1970	Joe Orduna, HB	187	834	4.5 14
1971	Jeff Kinney, HB	222	1,037	4.7 16
1972	Gary Dixon, IB	130	506	3.9 8
1973	Tony Davis, IB	254	1,008	4.0 12
1974	Monte Anthony, IB	109	587	5.4 6
1975	Monte Anthony, IB	161	723	4.5 7
1976	Rick Berns, IB	155	854	5.5 9
1977	I.M. Hipp, IB (11)	197	1,301	6.6 10
1978	I.M. Hipp, IB	173	936	5.4 7
1979	Jarvis Redwine, IB	148	1,042	7.0 8
1980	Jarvis Redwine, IB (5)	156	1,119	7.2 9
1981	Roger Craig, IB	173	1,060	6.1 6
1982	Mike Rozier, IB (4)	242	1,689	7.0 15
1983	Mike Rozier, IB (1)	275	2,148	7.8 29
1984	Doug DuBose, IB	156	1,040	6.7 8
1985	Doug DuBose, IB (9)	203	1,161	5.7 8
1986	Keith Jones, IB	161	830	5.2 14
1987	Keith Jones, IB (8)	170	1,232	7.2 13
1988	Ken Clark, IB (5)	232	1,497	6.5 12
1989	Ken Clark, IB (11)	198	1,196	6.0 12
1990	Leodis Flowers, IB (15)	149	940	6.3 9
1991	Derek Brown, IB (9)	230	1,313	5.7 14
1992	Calvin Jones, IB (14)	168	1,210	7.2 14
1993	Calvin Jones, IB (9)	185	1,043	5.6 12
1994	Lawrence Phillips, IB (3)	286	1,722	6.0 16
1995	Ahman Green, IB	141	1,086	7.7 13
1996	Ahman Green, IB	155	917	5.9 7
1997	Ahman Green, IB (2)	278	1,877	6.8 22
1998	Correll Buckhalter, IB	142	799	5.6 8
1999	Eric Crouch, QB	180	889	4.9 16
2000	Dan Alexander, IB	182	1,154	6.3 8
2001	Dahrran Diedrick, IB (14)	233	1,299	5.6 15
2002	Jammal Lord, QB	251	1,412	5.6 8



Turner Gill (1981-82-83)

Passing Yards

Year	Leader	Att	Comp.	Int	Yards	Œ
1946	Sam Vacanti	61	18	8	291	5
1947	Del Wiegand	53	13	10	176	2
1948	Kenny Fischer	31	20	3	296	1
1949	Fran Nagle	95	33	9	592	4
1950	Fran Nagle	95	46	5	697	9
1951	John Bordogna	74	31	6	431	4
1952	John Bordogna	81	30	9	532	1
1953	John Bordogna	116	52	5	655	1
1954	Don Erway	41	21	1	336	4
1955	Don Erway	58	21	4	312	1
1956	Roy Stinnett	22	12	4	171	1
1957	Roy Stinnett	22	8	10	140	0
1958	George Harshman	32	13	4	201	2
1959	Harry Tolly	53	19	7	200	4
1960	Pat Fischer	35	9	6	161	1
1961	Dennis Claridge	104	38	3	464	3
1962 1963	Dennis Claridge	128 66	56 31	8	829 440	4
1964	Dennis Claridge Bob Churchich	102	54	8	893	7
1965	Fred Duda	1102	34 46	11		6
1966	Bob Churchich	174	96	9	632 1,136	4
1967	Frank Patrick (12)	233	116	13	1,449	7
1968	Ernie Sigler	144	73	6	907	5
1969	Jerry Tagge	177	101	8	1,302	3
1970	Jerry Tagge	165	104	7	1,383	12
1971	Jerry Tagge	239	143	4	2,019	17
1972	Dave Humm	266	140	16	2,074	17
1973	Dave Humm	196	109	12	1,526	12
1974	Dave Humm	175	104	8	1,435	12
1975	Vince Ferragamo	134	79	4	1,153	12
1976	Vince Ferragamo (13)	254	145	9	2,071	20
1977	Randy Garcia	94	38	4	568	3
1978	Tom Sorley	174	102	7	1,571	12
1979	TimHager	90	46	4	680	6
1980	JeffQuinn	157	96	6	1,337	14
1981	Turner Gill	91	47	4	619	9
1982	Turner Gill	166	90 94	3	1,182	11
1983	Turner Gill	170 84		4 6	1,516 740	14
1984 1985	Craig Sundberg McCathorn Clayton	78	53 28	7	602	3
1986	Steve Taylor	124	52	7	808	6
1987	Steve Taylor	123	57	9	902	13
1988	Steve Taylor	151	72	7	1,067	11
1989	Gerry Gdowski	136	71	2	1,326	19
1990	Mickey Joseph	78	34	6	624	11
1991	Keithen McCant (10)		97	8	1,454	13
1992	Tommie Frazier	100	44	1	727	10
1993	Tommie Frazier	162	77	4	1,159	12
1994	Brook Berringer	151	94	5	1,295	10
1995	Tommie Frazier	163	92	4	1,362	17
1996	Scott Frost	200	104	3	1,440	13
1997	Scott Frost	159	88	4	1,237	5
1998	Bobby Newcombe	79	50	1	712	1
1999	Eric Crouch	160	83	4	1,269	7
2000	Eric Crouch	156	75	7	1,101	11
2001	Eric Crouch	189	105	10	1,510	7
2002	Jammal Lord	204	95	12	1,362	12



Eric Crouch (1998-99-2000-01)

Tota	al-Offense Yards			
Year	<u>Leader</u>	Rush	Pass	Total
1946	Dick Hutton, HB	332	0	332
1947	Dale Adams, HB	249	0	249
1948	Cletus Fischer, QB	308	129	437
1949	Bill Mueller, HB	559	0	559
1950	Bobby Reynolds, HB (14)		75	1,417
1951	Bobby Reynolds, HB	424 576	200 532	624
1952 1953	John Bordogna, QB John Bordogna, QB	67	655	1,108 722
1954	Willie Greenlaw, HB	427	110	537
1955	Rex Fischer, QB	599	157	756
1956	Jerry Brown, FB	690	0	690
1957	Jerry Brown, FB	398	0	398
1958	Larry Naviaux, HB	261	60	321
1959	Carroll Zaruba, HB	463	0	463
1960	Pat Fischer, QB	381	161	542
1961	Bill Thornton, HB	618	0	618
1962	Dennis Claridge, QB	370	829	1,199
1963	Dennis Claridge, QB	179	440	619
1964	Bob Churchich, QB	152	893	1,045
1965	Fred Duda, QB	280	632	912
1966	Bob Churchich, QB	-58	1,136	1,078
1967	Frank Patrick, QB	-22	1,449	1,427
1968	Ernie Sigler, QB	-67	907	840
1969	Jerry Tagge, QB	152	1,302	1,454
1970	Jerry Tagge, QB	113	1,383	1,496
1971	Jerry Tagge, QB (10)	314	2,019	2,333
1972	Dave Humm, QB	-116	2,074	1,958
1973	Dave Humm, QB	-13	1,526	1,513
1974	Dave Humm, QB	121	1,435	1,556
1975	Vince Ferragamo, QB	31	1,153	1,184
1976	Vince Ferragamo, QB	1.201	2,071	2,086
1977 1978	I.M. Hipp, IB	1,301 86	1,571	1,301 1,657
1979	Tom Sorley, QB Jarvis Redwine, IB	1,042	1,571	1,042
1980	Jeff Quinn, QB	348	1,337	1,685
1981	Roger Craig, IB	1,060	0	1,060
1982	Mike Rozier, IB	1,689	0	1,689
1983	Mike Rozier, IB	2,148	0	2,148
1984	Doug DuBose, IB	1,040	0	1,040
1985	Doug DuBose, IB	1,161	0	1,161
1986	Steve Taylor, QB	537	808	1,345
1987	Steve Taylor, QB	659	902	1,561
1988	Steve Taylor, QB	826	1,067	1,893
1989	Gerry Gdowski, QB	925	1,326	2,251
1990	Mickey Joseph, QB	554	624	1,178
1991	Keithen McCant, QB	654	1,454	2,108
1992	Calvin Jones, IB	1,210	0	1,210
1993	Tommie Frazier, QB	704	1,159	1,863
1994	Lawrence Phillips, IB	1,722	1 262	1,722
1995	Tommie Frazier, QB	604	1,362	1,966
1996	Scott Frost, QB	438	1,440	1,878
1997 1998	Scott Frost, QB	1,095 459	1,237 601	2,332
1998	Eric Crouch, QB	439 889		1,060
2000	Eric Crouch, QB Eric Crouch, QB	971	1,269 1,101	2,158 2,072
2000	Eric Crouch, QB	1,115	1,510	2,625
2002	Jammal Lord, QB	1,412	1,362	2,774

Totals do not include bowl games 1946-2001; NCAA began including bowl games in statistics in 2002; Top 15 national rankings in (); Current players in bold

Pass Receptions

*Leader in receiving yards also listed, if different

	er in receiving yards also lis	ted,	if differe	nt	
	eceptions leader.	NT.	3 7 J -	A	TD
<u>Year</u> 1946	<u>Leader</u> William Moomey, HB	No. 8	Yards 75	<u>Avg.</u> 9.4	$\frac{\mathbf{TD}}{0}$
1940		7		32.6	0
1047	Dick Hutton, HB*		228		
1947	Alex Cochrane, E	6	120	20.0	1
1040	Ralph Damkroger, E	6	78	13.0	2
1948	Dick Hutton, HB	15	231	15.4	
1949 1950	Frank Simon, E	7	221	31.6	1
	Frank Simon, E	12	200	16.7	2
1951	Frank Simon, E	21	339	16.1	1
1952	Andy Loohr, E	8	206	25.8	1
1953	Andy Loehr, E	16	188	11.8	0
1054	Bill Schabacker, E*	15	193	12.9	0
1954	Andy Loehr, E	6	89	14.8	1
1055	Dirkes Rolston, HB	6	82	13.7	1 2
1955	Jon McWilliams, E	14	239	17.1	
1956 1957	Frank Nappi, HB	13	139 79	10.7	2
1937	Doug Thomas, HB	6 4	80	13.2 20.0	0
1050	Clarence Cook, E*				
1958	Pat Fischer, HB	7	39	5.6	1
1050	Clay White, HB*	6	137	22.8	0
1959	Clay White, HB	7	54	7.7	1
1060	Roger Brede, E*	6	66	11.0	0
1960	Clay White, HB	6	72	12.0	0
1961	Dick McDaniel, E	14	158	11.3	1
1062	Don Purcell, E*	12	173	14.4	1
1962	Jim Huge, E	11	208	18.9	1
1963	Tony Jeter, E	9	151	16.8	1
	Larry Tomlinson, E	9	129	14.3	0
1044	Dick Callahan, E*	8 18	157	19.6 12.2	0
1964	Tony Jeter, E		219		
1065	Freeman White, E*	17 28	338	19.9	2
1965	Freeman White, E		458 286	16.4	6
1966	Tom Penney, SE	24		11.9	0
1967 1968	Dennis Richnafsky, SE	36 25	422 424	11.7	3 2
1969	Tom Penney, SE		433	17.0	2
	Jeff Kinney, HB	41		10.6	
1970 1971	Johnny Rodgers, WB (14)	35 53	665 872	19.0 16.5	7 11
1971	Johnny Rodgers, WB (14)		942		8
	Johnny Rodgers, WB (12)			17.1	2
1973	Ritch Bahe, WB	30	406 504	13.5 19.4	8
1074	Frosty Anderson, SE*	26 33	504		7
1974	Don Westbrook, WB	24	508 501	15.4	7
1975 1976	Bobby Thomas, SE Chuck Malito, SE	30	615	20.9 20.5	4
1970		30	561	18.7	7
	Bobby Thomas, SE	30	468	15.6	3
1977	Dave Shamblin, SE Tim Smith, SE	23	371	16.1	1
17//	Ken Spaeth, TE	23	300	13.0	2
1978	Junior Miller, TE	30	560	18.7	5
1979	Tim Smith, SE	30	477	15.9	1
1980	Todd Brown, SE	28	416	14.9	5
1981	Jamie Williams, TE	22	282	12.8	4
1982	Irving Fryar, WB	24	346	14.4	2
1702	Todd Brown, SE*	23	399	17.3	4
1983	Irving Fryar, WB	40	780	19.5	8
1984	Shane Swanson, WB	16	203	12.7	0
2,0.	Todd Frain, TE*	15	218	14.5	1
1985	Robb Schnitzler, SE	16	382	23.9	2
1986	Dana Brinson, WB	14	208	14.9	1
	Todd Millikan, TE*	11	230	20.9	4
1987	Rod Smith, SE	21	329	15.7	3
1988	Morgan Gregory, SE	20	239	12.0	2
	Todd Millikan, TE*	16	308	19.3	7
1989	Morgan Gregory, SE	19	282	14.8	3
	Richard Bell, WB*	18	357	19.8	4
1990	Jon Bostick, SE	19	375	19.7	4
1991	Johnny Mitchell, TE	31	534	17.2	5
1992	Calvin Jones, IB	14	162	11.6	1
	Trumane Bell, SE	14	124	8.9	1
	Corey Dixon, SE*	13	279	21.5	3
1993	Abdul Muhammad, WB	25	383	15.3	3
1994	Abdul Muhammad, WB	23	360	15.7	2
1995	Clester Johnson, WB	22	367	16.7	2
1996	Brendan Holbein, SE	23	335	14.6	4
1997	Kenny Cheatham, SE	14	191	13.6	Ö
•	Ahman Green, IB	14	105	7.5	0
1998	Matt Davison, SE	32	394	12.3	0
1999	Matt Davison, SE	29	441	15.2	2
2000	Matt Davison, SE	21	389	18.5	3
2001	Wilson Thomas, SE	37	616	16.6	3
2001	Wilson Thomas, SE Wilson Thomas, SE	30	353	11.8	3
2002	noon monus, or	50	333	11.0	ی

Inte	rceptions				
Year	Leader	No.	Yards	Avg.	<u>TD</u>
1946	Joe Partington, DB	2	36	18.0	0
1947	Tom Novak, LB	2 2	28 26	14.0 13.0	0
1948	Alex Cochrane, DB Tom Novak, LB	3	0	0.0	0
1949	Tom Novak, LB	5	12	2.4	0
1950	Ron Clark, DB	4	53	13.3	0
1951	Bob Decker, DB	5	71	14.2	0
1952	Dan Brown, DB	3	11	3.7	0
1953	Ray Novak, DB Bob Smith, DB	3	40 38	13.3 12.7	0
1954	Ron Clark, DB	3	36 4	1.3	0
1955	Willie Greenlaw, DB	4	148	37.0	1
1956	Larry Naviaux, DB	2	41	20.5	0
1055	Frank Nappi, DB	2	11	5.5	0
1957	Bill Hawkins, DB Gene Sandage, DB	2 2	15 5	7.5 2.5	0
1958	Larry Naviaux, DB	3	93	31.0	1
1959	Harry Tolly, DB	2	59	29.5	0
1960	Clay White, DB	2	34	17.0	0
1961	Dennis Claridge, DB	2	53	26.5	0
1962	Dave Theisen, DB	3	56	18.7	1
1963 1964	Kent McCloughan, DB Preston Love, DB	3 2	38 71	12.7 35.5	0
2,0.	Ted Vactor, DB	2	19	9.5	0
1965	Marv Mueller, CB	5	89	17.8	0
1966	Larry Wachholtz, S (6)	7	73	10.4	0
1967	Ken Geddes, CB	3	44 106	14.7	1
1968 1969	Dana Stephenson, CB Dana Stephenson, CB	5 7	49	21.2 7.0	0
1970	Bill Kosch, S	7	99	14.1	0
1971	Dave Mason, M	6	135	22.5	3
1972	Joe Blahak, CB	3	26	8.7	0
1973 1974	Bob Thornton, S Jim Burrow, DB	4	24 20	6.0 5.0	0
1975	Dave Butterfield, DB	3	28	9.3	0
1976	Dave Butterfield, DB	4	11	2.8	0
1977	Jim Pillen, M	4	43	10.8	0
1978 1979	Andy Means, DB Mark LeRoy, DB	3	51 25	17.0 6.3	0
1980	Ric Lindquist, CB	3	-2	-0.7	0
1981	Jeff Krejci, S	4	19	4.8	0
1982	Allen Lyday, CB	3	47	15.7	0
1983 1984	Bret Clark, S Bret Clark, S (11)	5 6	15 108	3.0 18.0	0
1985	Chris Carr, S	3	97	32.3	1
	Brian Washington, M	3	4	1.3	0
1986	Bryan Siebler, S	3	10	3.3	0
1007	Charles Fryar, CB	3	3	1.0	0
1987 1988	Mark Blazek, S Charles Fryar, CB	3 4	48 100	16.0 25.0	0
1700	Tim Jackson, S	4	74	18.5	0
1989	Reggie Cooper, SS	4	25	6.3	0
1990	Tyrone Byrd, FS	5	86	17.2	0
1991 1992	Kenny Wilhite, CB Kenny Wilhite, CB	6	60 49	10.0 16.3	0
1//2	John Reece, CB	3	12	4.0	0
1993	Toby Wright, ROV	3	92	30.7	2
1994	Barron Miles, CB	5	35	7.0	0
1995	Terrell Farley, LB	3	92 50	30.7	2
1996	Michael Booker, CB Mike Minter, ROV	5	129	16.7 25.8	0
1997	Joe Walker, ROV	2	71	35.5	1
	Ralph Brown, CB	2	28	14.0	0
1000	three others with	2	65	21.7	1
1998	Joe Walker, ROV Clint Finley, FS	3	65 63	21.7 21.0	1 1
1999	Mike Brown, ROV	5	40	8.0	0
2000	Troy Watchorn, FS	5	64	12.8	1
2001	Willie Amos, FS	4	70	17.5	1

Fabian Washington, CB 4


DeJuan Groce, CB

35

26

8.8 1

0




Josh Davis (2001-02)

Kickoff Return Yards

con Netami rai as	,			
<u>Leader</u>	No. Y	/ards	Avg.	<u>TD</u>
Dick Hutton, HB	13	258	19.8	0
Dick Hutton, HB		177	19.7	0
		224	20.4	0
				1
,				0
				1
				0
				0
				0
				0
•				0
				0
				1
				0
				0
				0
				0
				0
				1
				0
				0
				0
				0
				0
				0
				1
				0
				0
				0
				0
				0
				0
,				0
				0
				1
				0
				0
				0
,				0
				0
				0
				0
,				0
				1
				0
				0
				0
				0
		223		0
		191		0
				0
				1
				ō
Joe Walker, ROV	13	258	19.8	0
	25	675		0
Josh Davis, IB	42	994	23.7	0
,				
	Leader Dick Hutton, HB Dick Hutton, HB Frank Collopy, HB Ron Clark, HB Ron Clark, HB Ron Clark, HB Bob Smith, HB (13) Jim Cederdahl, HB (14) John Bordogna, QB (14) Ron Clark, HB (13) Rex Fischer, QB Larry Naviaux, HB Doug Thomas, QB Pat Fischer, HB Pat Fischer, HB Pat Fischer, HB Pat Fischer, HB Frank Solich, FB Frank Solich, FB Frank Solich, FB Harry Wilson, HB Joe Orduna, HB Joe Orduna, HB Mike Green, FB Johnny Rodgers, WB Johnny Rodgers, WB Johnny Rodgers, WB Johny Rodgers	Leader No. 12 Dick Hutton, HB 13 Dick Hutton, HB 9 Frank Collopy, HB 11 Ron Clark, HB 11 Ron Clark, HB 13 Bob Smith, HB (13) 11 Jim Cederdahl, HB (14) 13 John Bordogna, QB (14) 14 Ron Clark, HB (13) 13 Rex Fischer, QB 16 Larry Naviaux, HB 7 Doug Thomas, QB 6 Pat Fischer, HB 11 Pat Fischer, HB 11 Pat Fischer, HB 13 Bill Thornton, HB 8 Willie Ross, HB 7 Frank Solich, FB 7 Frank Solich, FB 17 Harry Wilson, HB 11 Joe Orduna, HB 9 Joe Orduna, HB 8 Mike Green, FB 7 Johnny Rodgers, WB 10 Johnny Rodgers, WB 10 Johnny Rodgers, WB 10 John O'Leary, WB 8	Leader No. Yards Dick Hutton, HB 13 258 Dick Hutton, HB 9 177 Frank Collopy, HB 11 224 Ron Clark, HB 11 3240 Bob Smith, HB (13) 11 332 Jim Cederdahl, HB (14) 13 330 John Bordogna, QB (14) 12,73 Rex Fischer, QB 16 316 Larry Naviaux, HB 7 158 100 150 Doug Thomas, QB 6 150 150 150 Pat Fischer, HB 7 258 16 316 216 316 150 16 316 150 16 316 150 17 178 16 316 150 16 316 16 316 16 316 16 316 16 316 16 316 16 316 16 316 16 316 16 316 16 316 16 316 16 316 16 <th>Leader No. Yards Avg. Dick Hutton, HB 13 258 19.8 Dick Hutton, HB 9 177 19.7 Frank Collopy, HB 11 224 20.4 Ron Clark, HB 13 240 18.5 Bob Smith, HB (13) 11 332 30.2 Jim Cederdahl, HB (14) 13 330 25.4 John Bordogna, QB (14) 14 271 19.8 Ron Clark, HB (13) 13 273 21.0 Rex Fischer, QB 16 316 19.8 Larry Naviaux, HB 7 158 22.6 Doug Thomas, QB 6 150 25.0 Pat Fischer, HB 7 236 33.7 Pat Fischer, HB 1 254 23.1 Pat Fischer, HB 1 254 23.1 Pat Fischer, HB 13 296 22.8 Bill Thornton, HB 8 185 23.1 Willie Ross, HB 9 166 18.3 Frank Solich, FB 7 183 26.1 Frank Solich, FB 17 272 21.9 Harry Wilson, HB 11 263</th>	Leader No. Yards Avg. Dick Hutton, HB 13 258 19.8 Dick Hutton, HB 9 177 19.7 Frank Collopy, HB 11 224 20.4 Ron Clark, HB 13 240 18.5 Bob Smith, HB (13) 11 332 30.2 Jim Cederdahl, HB (14) 13 330 25.4 John Bordogna, QB (14) 14 271 19.8 Ron Clark, HB (13) 13 273 21.0 Rex Fischer, QB 16 316 19.8 Larry Naviaux, HB 7 158 22.6 Doug Thomas, QB 6 150 25.0 Pat Fischer, HB 7 236 33.7 Pat Fischer, HB 1 254 23.1 Pat Fischer, HB 1 254 23.1 Pat Fischer, HB 13 296 22.8 Bill Thornton, HB 8 185 23.1 Willie Ross, HB 9 166 18.3 Frank Solich, FB 7 183 26.1 Frank Solich, FB 17 272 21.9 Harry Wilson, HB 11 263

Totals do not include bowl games 1946-2001; NCAA began including bowl games in statistics in 2002; Top 15 national rankings in (); Current players in bold



DeJuan Groce (2001-02)

Punt Return Yards

Pun	t Return Yards				
Year	Leader	<u>No.</u> <u>Y</u>	ards	Avg.	TD
1946	Dick Hutton, HB	7	127	18.1	1
1947	Dick Hutton, HB	10	82	8.2	0
1948	Don Bloom, HB	2	97	48.5	1
1949	Ron Clark, HB (10)	16	247	15.4	1
1950	Ron Clark, HB	14	157	11.2	0
1951	Bob Decker, HB	7	92	13.1	0
1952 1953	Bill Thayer, HB	12	89	7.4	0
1953	Bob Smith, HB Dennis Korinek, HB	8 7	70 99	8.8 14.1	0
1955	Rex Fischer, QB	4	74	18.5	0
1956	Larry Naviaux, HB	5	83	16.6	ő
1957	Doug Thomas, QB	8	65	8.1	ő
1958	Pat Fischer, HB	9	139	15.4	0
1959	Pat Fischer, HB	8	135	16.9	Õ
1960	Pat Fischer, HB (2)	13	276	21.2	0
1961	Dennis Stuewe, HB	15	128	8.5	0
1962	Dave Theisen, HB	11	100	9.1	0
1963	Willie Ross, HB	11	124	11.3	0
1964	Frank Solich, FB	9	74	8.2	0
1965	Larry Wachholtz, S (2)	31	452	14.6	0
1966 1967	Larry Wachholtz, S (11)	29 28	299 200	10.3 7.1	1
1968	Dana Stephenson, CB Guy Ingles, SE	19	207	10.9	1
1969	Guy Ingles, SE	22	193	8.8	0
1970	Johnny Rodgers, WB	26	349	13.4	2
1971	Johnny Rodgers, WB (3)	33	548	16.6	3
1972	Johnny Rodgers, WB (3)	39	618	15.8	2
1973	Randy Borg, CB	28	253	9.0	1
1974	Jim Burrow, DB	27	265	9.8	1
1975	Bobby Thomas, SE	21	149	7.1	0
1976	Dave Butterfield, DB	31	208	6.7	1
1977	Ted Harvey, DB	4	80	20.0	0
1978	Kenny Brown, WB (5)	19	278	14.6	1
1979 1980	Kenny Brown, WB Dave Liegl, DB	23 28	125 244	5.4 8.7	1
1981	Irving Fryar, WB (4)	24	318	13.3	2
1982	Irving Fryar, WB (3)	18	277	15.4	1
1983	Jeff Smith, IB (4)	19	264	13.9	i
1984	Shane Swanson, WB (3)	19	275	14.5	1
1985	Robb Schnitzler, SE (7)	16	207	12.9	0
1986	Dana Brinson, WB	27	330	12.2	0
1987	Dana Brinson, WB	22	222	10.1	1
1988	Dana Brinson, WB	21	196	9.3	1
1989	Tyrone Hughes, WB (5)	15	227	15.1	0
1990 1991	Tyrone Hughes, WB	18 15	225 101	12.5 6.7	0
1992	Corey Dixon, SE Tyrone Hughes, SE	25	269	10.8	0
1993	Corey Dixon, SE	24	223	9.3	ő
1994	Kareem Moss, ROV	31	234	7.5	ő
1995	Mike Fullman, CB	21	285	13.6	1
1996	Mike Fullman, CB	21	250	11.9	1
1997	Bobby Newcombe, WB	12	244	20.3	1
1998	Joe Walker, ROV	25	283	11.3	1
1999	Bobby Newcombe, WB (2)	16	294	18.4	1
2000	Bobby Newcombe, WB (15)		291	14.6	1
2001	DeJuan Groce, CB (9)	33	469	14.2	1
2002	DeJuan Groce, CB (4)	43	732	17.0	4


Note: In 1984, Jeff Smith finished second nationally with a 15.0 average, but Shane Swanson was listed as NU's season leader because he had 50 more return yards; in 1986, Rod Smith led the nation with an 18.9 average, but Dana Brinson was listed as season leader with more total yards.



Jarvis Redwine (1979-80)

All-Purpose Yards

Year Leader						
	Rush	Rec	<u>IR</u>			Total
1946 Dick Hutton, HB	332	228	3	127	258	948
1947 Dick Hutton, HB	168	25	32	82	177	484
1948 Dick Hutton, HB	173	231	0	41	67	512
1949 Bill Mueller, HB	559	47	0	0	137	743
1950 Bobby Reynolds, HB		173	0	28		1,631
1951 Bobby Reynolds, HB		55	20	71	153	723
1952 John Bordogna, QB	576	0	0	16	0	592
1953 Bob Smith, HB	704	47	38		118	977
1954 Ron Clark, HB	413	100	4		273	812
1955 Rex Fischer, QB	599	112	71			1,172
1956 Jerry Brown, FB	690	9	0	0	50	749
	398	0	0	0	61	459
•			3			
1958 Pat Fischer, HB	120	39			236	537
1959 Pat Fischer, HB	300	48	0		254	737
1960 Pat Fischer, HB	381	0	0	276		953
1961 Bill Thornton, HB	618	12	0		185	815
1962 Willie Ross, HB	431	88	0	7	166	692
1963 Willie Ross, HB	496	22	0	124	47	689
1964 Frank Solich, FB	444	45	0		263	826
1965 Frank Solich, FB	580	103	0	3	372	1,058
1966 Harry Wilson, HB	635	216	0	0	226	1,077
1967 Dick Davis, FB	717	210	0	0	21	948
1968 Joe Orduna, HB	677	38	0	0	171	886
1969 Jeff Kinney, HB	546	433	0	0	0	979
1970 Johnny Rodgers, WB	219	665	0	349	359	1,592
1971 Johnny Rodgers, WB	259	872	0			1,983
1972 Johnny Rodgers, WB	267	942	0			2,011
1973 Tony Davis, IB	1,008	139	0	17		1,230
1974 Don Westbrook, WB	326	508	0			1,093
1975 Tony Davis, FB	619	175	0	0	8	802
1976 Rick Berns, IB	874	72	0	0		1,200
	1,301	99	0	0		
						1,400
1978 Rick Berns, IB	933	101	0	0	61	1,095
1979 Jarvis Redwine, IB	1,042	29	0	0		1,097
1980 Jarvis Redwine, IB	1,119	67	0	0		1,186
1981 Roger Craig, IB	1,060	87	0	-3		1,144
1982 Mike Rozier, IB	1,689	46	0	0		1,790
1983 Mike Rozier, IB	2,148	106	0	0		2,486
1984 JeffSmith,IB	935	81	0	225		1,277
1985 Doug DuBose, IB	1,161	65	0			1,488
1986 Dana Brinson, WB	286	208	0			1,104
1987 Keith Jones, IB	1,232	3	0	0	21	1,256
1988 Ken Clark, IB	1,497	45	0	0	0	1,542
1989 Ken Clark, IB	1,196	14	0	0		1,210
1990 Leodis Flowers, IB	940	0	0	0	0	940
1991 Derek Brown, IB	1,313	86	0	0	24	1,423
1992 Calvin Jones, IB	1,210	162	0	0		1,372
1993 Calvin Jones, IB	1,043	117	0	Ö		1,160
1994 Lawrence Phillips, IB	1,722	172	0	0	0	
1995 Ahman Green, IB	1,086	102	0	0	71	1,259
1996 Ahman Green, IB	917	93	0	0		1,039
1997 Ahman Green, IB (9)	1,877	105	0	0	0	1,982
1998 Correll Buckhalter, IB		88	0	0	0	887
		46	0	0	0	935
· · · · · · · · · · · · · · · · · · ·				U		
1999 Eric Crouch, QB	889			0		
1999 Eric Crouch, QB 2000 Dan Alexander, IB	1,154	17	0	0	0	1,171
1999 Eric Crouch, QB				0 0	0	



Kyle Larson (2001-02)

Punting Average

	iting Average			
	d on a minimum of 1.5 pu			A
<u>Year</u> 1946	<u>Leader</u> Jack Pesek	<u>No.</u> 19	<u>Yards</u> 732	Avg. 38.5
1947	Jack Pesek (4)	51	2,099	41.2
1948	Gerald Ferguson	22	910	41.4
1949	Ron Clark	39	1,455	37.3
1950	Bobby Reynolds	36	1,343	37.3
1951	Jim Cederdahl	18	770	42.8
1952	Jim Cederdahl	16	630	39.4
1953	Ray Novak	24	826	34.4
1954	Ron Clark	19	670	35.3
1955	Don Erway	37	1,330	35.9
1956	George Harshman	22	825	37.5
1957	Harry Tolly	25	993	39.7
1958 1959	George Harshman	35 53	1,332	38.1
1959	Harry Tolly Archie Cobb	53 54	1,930 2,064	36.4 38.2
1961	Dennis Claridge (15)	50	1,958	39.2
1962	Dennis Claridge (15)	27	995	36.9
1963	Dennis Claridge	32	1,062	33.2
1964	Ron Kirkland	43	1,452	33.8
1965	Ron Kirkland	29	1,012	34.9
1966	Joe Armstrong	46	1,801	39.2
1967	Dana Stephenson	69	2,392	34.7
1968	Dana Stephenson	58	2,067	35.6
1969	Dan Schneiss	65	2,423	37.3
1970	JeffHughes	54	2,092	38.7
1971	JeffHughes	50	1,819	36.4
1972	Rich Sanger	50 52	2,012	40.2
1973 1974	Rich Sanger	52 40	2,008 1,520	38.6 38.0
1974	Randy Lessman Randy Lessman	58	2,315	39.9
1976	Randy Lessman	52	2,127	40.9
1977	Tim Smith	49	2,013	41.1
1978	Tim Smith	45	1,777	39.5
1979	Tim Smith	41	1,623	39.6
1980	Scott Gemar	37	1,372	37.1
1981	Grant Campbell	42	1,821	43.4
1982	Grant Campbell	35	1,336	38.2
1983	Scott Livingston	34	1,388	40.8
1984	Scott Livingston	49	2,018	41.2
1985	Dan Wingard	46	1,934	42.0
1986 1987	John Kroeker John Kroeker	46 36	1,824 1,428	39.7 39.7
1988	John Kroeker	44	1,428	40.6
1989	Mike Stigge	35	1,780	39.7
1990	Mike Stigge	40	1,655	41.4
1991	Mike Stigge	39	1,639	42.0
1992	Mike Stigge (12)	53	2,290	43.2
1993	Byron Bennett	46	1,896	41.2
1994	Darin Erstad (14)	50	2,130	42.6
1995	Jesse Kosch	27	1,088	40.3
1996	Jesse Kosch (11)	44	1,967	44.7
1997	Jesse Kosch	30	1,179	39.3
1998	Bill Lafleur (5)	52	2,337	44.94
1999	Dan Hadenfeldt (4)	65	2,924	44.98
2000	Dan Hadenfeldt (8)	39	1,708	43.79
2001	Kyle Larson	56	2,381	42.52

2002 KyleLarson(11)

3,156 43.23

Totals do not include bowl games 1946-2001; NCAA began including bowl games in statistics in 2002; Top 15 national rankings in (); Current players in bold

Points Scored

*Touchdown leader(s) also list	ed. if differer	ıt.
() national ranking by points p	er game.	
Year Leader	$\frac{\text{TD}}{4}$ $\frac{\text{XP1}}{6}$ $\frac{\text{XP1}}{6}$	
1946 Dick Hutton, HB 1947 Ralph Damkroger, E	$\begin{array}{ccc} 4 & 0 \\ 2 & 0 \end{array}$	$\begin{array}{cccc} 0 & 0 & 24 \\ 0 & 0 & 12 \end{array}$
Cletus Fischer, HB	$\frac{2}{2}$ 0	0 0 12
Dick Hutton, HB	2 0	0 0 12
1948 Dick Hutton, HB		0 0 30
1949 Fran Nagle, QB 1950 Bobby Reynolds, HB/PK (3 0 1) 22 25-39	0 0 18 0 0 157
1951 Ray Novak, HB	6 0	0 0 36
1952 John Bordogna, QB	8 0	0 0 48
1953 John Bordogna, QB/PK Bob Smith, HB*	6 4-6 6 0	$\begin{array}{cccc} 0 & 0 & 40 \\ 0 & 0 & 36 \end{array}$
1954 Bob Smith, HB/PK	3 8-11	0 0 36
Ron Clark, HB*	4 0	0 0 24
Willie Greenlaw, HB* Dennis Korinek, HB*	4 0	0 0 24
1955 Don Erway, QB/PK	4 0 6 10-17	0 0 24 0 3 55
1956 Jerry Brown, FB	5 0	0 0 30
1957 Roy Stinnett, QB	3 0	0 0 18
1958 George Harshman, QB/I		0 1 15
Larry Naviaux, HB* Pat Fischer, HB*	$\begin{array}{ccc} 2 & 0 \\ 2 & 0 \end{array}$	1 0 14 0 0 12
1959 Carroll Zaruba, FB	5 0	0 0 30
1960 Pat Fischer, HB	5 0	1 0 32
1961 Bill Thornton, HB	5 0	0 0 30
1962 Dennis Claridge, QB 1963 Rudy Johnson, HB/PK	10 0 7 8-11	2 0 64 0 0 50
1964 Kent McCloughan, HB (0 0 72
1965 Larry Wachholtz, S/PK	0 36-39	0 3-6 45
Charlie Winters, HB*	7 0 7 0	0 0 42 0 42
1966 Ben Gregory, HB Larry Wachholtz, S/PK		0 5-8 42
1967 Bill Bomberger, PK	0 11-16	0 6-11 29
Ben Gregory, HB*	3 0	0 0 18
Joe Orduna, HB* Dennis Richnafsky, SE*	3 0 0 3	0 0 18 0 0 18
1968 Joe Orduna, HB	10 0	0 0 60
1969 Jeff Kinney, HB	11 0	1 0 68
1970 Joe Orduna, HB (11)	14 0	1 0 86 0 0 102
1971 Johnny Rodgers, WB 1972 Johnny Rodgers, WB	17 0 17 0	0 0 102
1973 Tony Davis, IB	13 0	0 0 78
1974 Don Westbrook, WB	10 0	0 0 60
1975 Mike Coyle, PK	0 38-40 8 0	010-17 68 0 0 48
John O'Leary, IB* 1976 Al Eveland, PK	0 40-44	011-17 73
Rick Berns, IB*	9 0	0 0 54
1977 Billy Todd, PK	0 28-33 10 0	012-18 64 1 0 62
I.M. Hipp, IB* Rick Berns, FB*	$\begin{array}{ccc} 10 & 0 \\ 10 & 0 \end{array}$	1 0 62 0 0 60
1978 Billy Todd, PK	0 42-44	010-16 72
Rick Berns, FB*	11 0	0 0 66
1979 Dean Sukup, PK Jarvis Redwine, IB*	0 38-42 9 0	012-16 74 0 0 54
1980 Roger Craig, IB (6)	15 0	0 0 90
1981 Kevin Seibel, PK	0 43-44	0 3-10 52
Phil Bates, FB*	8 0	0 0 48
1982 Mike Rozier, IB (14) 1983 Mike Rozier, IB (1)	17 0 29 0	0 0 102 0 0 174
1984 Travis Turner, QB	10 0	0 0 60
1985 Dale Klein, PK	0 38-38	013-20 77
Doug DuBose, IB* Tom Rathman, FB*	$ \begin{array}{ccc} 8 & 0 \\ 8 & 0 \end{array} $	0 0 48 0 0 48
1986 Keith Jones, IB (12)	14 0	0 0 48
1987 Keith Jones, IB	13 0	1 0 80
1988 Steve Taylor, QB 1989 Gerry Gdowski, QB	13 0 13 0	1 0 80 0 0 78
1990 Gregg Barrios, PK	0 45-47	014-19 87
Mickey Joseph, QB*	10 0	1 0 62
1991 Derek Brown, IB	14 0	0 0 84
Calvin Jones, IB (10) 1992 Calvin Jones, IB (8)	14 0 15 0	0 0 84 0 90
1993 Calvin Jones, IB (9)	13 0	0 0 78
1994 Lawrence Phillips, IB (14) 16 0	0 0 96
1995 Kris Brown, PK (11)	0 58-61	013-16 97 0 0 96
Ahman Green, IB* (12) 1996 Kris Brown, PK	16 0 0 50-51	0 0 96 012-19 86
DeAngelo Evans, IB	14 0	0 0 84
1997 Ahman Green, IB (6)	22 0	0 0 132
1998 Kris Brown, PK Robby Newcombe, OR*	0 47-48 8 0	014-21 89 0 0 48
Bobby Newcombe, QB* Correll Buckhalter, IB*	8 0	0 0 48
1999 Eric Crouch, QB	17 0	0 0 102
2000 Eric Crouch, QB (5)	20 0	0 0 120
2001 Eric Crouch, QB 2002 Josh Brown, PK	19 0 0 46-46	1 0 116 014-18 88
Jammal Lord, QB*	8 0	0 0 48
, =		



Chris Kelsay (2001-02)

Tackles for Loss

*Tackles for loss include sacks since 1981; 1972 and 1975 figures include bowl stats; 1971 tackle for loss statistics unavailable for two games.

1968 10 Sherwin Jarmon, RE 1969 15 Sherwin Jarmon, RE 1970 12 Ed Periard, MG 170 18 Willie Harper, RE 1971 18 Willie Harper, RE 1972 9 Willie Harper, RE 58 Willie Harper, RE 1973 9 John Bell, MG 57 John Bell, MG 1974 10 John Lee, MG 54 John Lee, MG 1975 14 John Lee, MG 45 Mike Fultz, RT 1976 12 Jeff Pullen, MG 45 Mike Fultz, RT 1977 8 George Andrews, RE 10 Kerry Weinmaster, MG 10 K	Year No.	.Leader	Yds.	Leader
15 Dave Walline, RT 1970 12 Ed Periard, MG 73 Willie Harper, RE 1971 18 Willie Harper, RE 88 Willie Harper, RE 9 Monte Johnson, LT 1973 9 John Bell, MG 54 John Lee, MG 1974 10 John Lee, MG 62 Bob Martin, RE 1976 12 Jeff Pullen, MG 45 Mike Fultz, RT 1977 8 George Andrews, RE 33 Oudious Lee, MG 1978 16 Kerry Weinmaster, MG 1979 10 Lawrence Cole, LE 10 Kerry Weinmaster, MG 1980 21 Derrie Nelson, RE 1981 18 Jimmy Williams, LE 1982 10 Tony Felici, RE 42 Jim Skow, RT 12 Chris Spachman, LT 12 Scott Strasburger, RE 1985 25 Jim Skow, RT 163 Jim Skow, RT 1986 12 Danny Noonan, MG 65 Jeff Jamrog, RE 1987 13 Tim Rother, RT 1979 15 Kenny Walker, RT 105 Kenny Walker, RT 1991 9.5 Travis Hill, LOLB 1993 21 Trev Alberts, ROLB 1994 14 Christian Peter, DT 1996 20 Grant Wistrom, RE 1997 17 Grant Wistrom, RE 1998 15 Steve Warren, DT 10000 17 Kyle Vanden Bosch, RE 2001 17 Chris Kelsay, RE 180 Kyle Vanden Bosch, RE 2001 17 Chris Kelsay, RE 2001 2000 17 Chris Kelsay, RE 2001 2000 2000 200 Chris Kelsay, RE 2000 2000 200 Chris Kelsay, RE 2000	1968 10	Sherwin Jarmon, RE	58	Sherwin Jarmon, RE
1970 12 Ed Periard, MG 73 Willie Harper, RE 1971 18 Willie Harper, RE 88 Willie Harper, RE 9 Monte Johnson, LT 1973 9 John Bell, MG 57 John Bell, MG 1974 10 John Lee, MG 54 John Lee, MG 1975 14 John Lee, MG 45 Mike Fultz, RT 1977 8 George Andrews, RE 33 Oudious Lee, MG 1978 16 Kerry Weinmaster, MG 1979 10 Lawrence Cole, LE 10 Kerry Weinmaster, MG 55 Derrie Nelson, RE 1981 18 Jimmy Williams, LE 1982 10 Tony Felici, RE 62 Tony Felici, RE 12 Jim Skow, RT 12 Chris Spachman, LT 12 Scott Strasburger, RE 1982 12 Jim Skow, RT 12 Chris Spachman, LT 12 Scott Strasburger, RE 1985 25 Jim Skow, RT 1986 12 Danny Noonan, MG 1987 13 Tim Rother, RT 1998 17 Broderick Thomas, OLB 1989 12 Kenny Walker, RT 1990 21 Kenny Walker, RT 1991 9.5 Travis Hill, LOLB 1993 21 Trev Alberts, ROLB 1994 14 Christian Peter, DT 1996 15 Grant Wistrom, RE 1998 14 Chad Kelsay, RE 1999 15 Steve Warren, DT 1900 17 Kyle Vanden Bosch, RE 2001 17 Chris Kelsay, RE 166 Kyle Vanden Bosch, RE 2001 17 Chris Kelsay, RE 167 Klris Kelsay, RE 168 Kery Weimaster, MG 17 John Bell, MG 1870 John Bel	1969 15	Sherwin Jarmon, RE	98	Sherwin Jarmon, RE
1971 18 Willie Harper, RE 88 Willie Harper, RE 1972 9 Willie Harper, RE 58 Willie Harper, RE 1973 9 John Bell, MG 57 John Bell, MG 1974 10 John Lee, MG 54 John Lee, MG 1975 14 John Lee, MG 45 Mike Fultz, RT 1976 12 Jeff Pullen, MG 45 Mike Fultz, RT 1977 8 George Andrews, RE 33 Oudious Lee, MG 1978 16 Kerry Weinmaster, MG 85 Kerny Weinmaster, MG 1979 10 Lawrence Cole, LE 56 Derrie Nelson, RE 10 Kerry Weinmaster, MG 85 Kerny Weinmaster, MG 1980 21 Derrie Nelson, RE 60 Derrie Nelson, RE 1980 21 Derrie Nelson, RE 60 Derrie Nelson, RE 1981 18 Jimmy Williams, LE 99 Tony Felici, RE 199 Tony Felici, RE 199 Tony Felici, RE 199	15	Dave Walline, RT		
1971 18 Willie Harper, RE 88 Willie Harper, RE 1972 9 Willie Harper, RE 58 Willie Harper, RE 9 Monte Johnson, LT 57 John Bell, MG 1973 9 John Bell, MG 57 John Bell, MG 1974 10 John Lee, MG 54 John Lee, MG 1975 14 John Lee, MG 45 Mike Fultz, RT 1976 12 Jeff Pullen, MG 45 Mike Fultz, RT 1977 8 George Andrews, RE 33 Oudious Lee, MG 1978 16 Kerry Weinmaster, MG 85 Kerny Weinmaster, MG 1979 10 Lawrence Cole, LE 56 Derrie Nelson, RE 10 Kerry Weinmaster, MG 85 Derrie Nelson, RE 1980 21 Derrie Nelson, RE 153 Derrie Nelson, RE 1981 18 Jimmy Williams, LE 99 Tony Felici, RE 62 Tony Felici, RE 62 Tony Felici, RE 193 190 180 <th>1970 12</th> <th>Ed Periard, MG</th> <th>73</th> <th>Willie Harper, RE</th>	1970 12	Ed Periard, MG	73	Willie Harper, RE
1972 9 Willie Harper, RE 5 Willie Harper, RE 9 Monte Johnson, LT 1973 9 John Bell, MG 57 John Bell, MG 57 John Lee, MG 1974 10 John Lee, MG 62 Bob Martin, RE 1975 14 John Lee, MG 45 Mike Fultz, RT 1976 12 Jeff Pullen, MG 45 Mike Fultz, RT 1977 8 George Andrews, RE 33 Oudious Lee, MG 1978 16 Kerry Weinmaster, MG 85 Kerry Weinmaster, MG 1970 10 Lawrence Cole, LE 56 Derrie Nelson, RE 1980 21 Derrie Nelson, RE 195 Derrie Nelson, RE 1981 18 Jimmy Williams, LE 99 Tony Felici, RE 1981 18 Jimmy Williams, LE 99 Tony Felici, RE 1982 10 Tony Felici, RE 62 Tony Felici, RE 1983 9 Mark Daum, SLB 42 Jim Skow, RT <t< th=""><th>1971 18</th><th>Willie Harper, RE</th><th></th><th></th></t<>	1971 18	Willie Harper, RE		
9 Monte Johnson, LT 1973 9 John Bell, MG 1974 10 John Lee, MG 1975 14 John Lee, MG 1976 12 Jeff Pullen, MG 1978 16 Kerry Weinmaster, MG 1979 10 Lawrence Cole, LE 10 Kerry Weinmaster, MG 10 Lawrence Cole, LE 10 Kerry Weinmaster, MG 110 Lawrence Re 110 Kerry Weinmaster, MG 110 Lawrence Re 110 Kerry Weinmaster, MG 110 Lawrence Re 1110 Kerry Weinmaster, MG 1110 Kerry Weinmaster, MG 1110 Lawrence Re 1111 Re 1111 Re 1112 Lawrence Re 1113 Derrie Nelson, RE 1114 Jim Skow, RT 1152 Chris Spachman, LT 1152 Scott Strasburger, RE 11153 Derrie Nelson, RE 1116 Zott Strasburger, RE 1117 Re 1118 Rimny Williams, LE 1119 Scott Strasburger, RE 1119 Scott Strasburger, RE 1119 Scott Strasburger, RE 1111 Re 1111 Roderick Thomas, OLB 1112 Renny Walker, RT 1113 Rim Rother, RT 1114 Roderick Thomas, OLB 1115 Renny Walker, RT 1116 Kenny Walker, RT 1117 Rother, RT 1118 Roderick Thomas, OLB 1118 Roderick Thomas, OLB 1119 Scott Strasburger, RE 1119 Scott Strasburger, RE 1111 Roderick Thomas, OLB 111 Roderick Thomas, OLB 111 Roderick Thomas, OLB 112 Renny Walker, RT 113 Tim Rother, RT 114 Roderick Thomas, OLB 1153 Derrie Nelson, RE 1154 Derrie Nelson, RE 1155 Derrie Nelson, RE 1154 Derrie Nelson, RE 1155 Derrie Nelson, RE 1154 Der	1972 9	Willie Harper, RE	58	
1974 10 John Lee, MG 54 John Lee, MG 1975 14 John Lee, MG 62 Bob Martin, RE 1976 12 Jeff Pullen, MG 45 Mike Fultz, RT 1977 8 George Andrews, RE 33 Oudious Lee, MG 1978 16 Kerry Weinmaster, MG 85 Kerny Weinmaster, MG 1979 10 Lawrence Cole, LE 56 Derrie Nelson, RE 1980 21 Derrie Nelson, RE 99 Tony Felici, RE 1981 18 Jimmy Williams, LE 99 Tony Felici, RE 1981 18 Jimmy Williams, LE 99 Tony Felici, RE 1982 10 Tony Felici, RE 62 Tony Felici, RE 1983 9 Mark Daum, SLB 42 Jim Skow, RT 1984 12 Jim Skow, RT 66 Scott Strasburger, RE 1985 25 Jim Skow, RT 193 Jim Skow, RT 1986 12 Danny Noonan, MG 65 JeffJamro				
1975 14 John Lee, MG 62 Bob Martin, RE 1976 12 Jeff Pullen, MG 45 Mike Fultz, RT 1977 8 George Andrews, RE 33 Oudious Lee, MG 1978 16 Kerry Weinmaster, MG 85 Kerny Weinmaster, MG 1979 10 Lawrence Cole, LE 56 Derrie Nelson, RE 10 Kerry Weinmaster, MG 56 Derrie Nelson, RE 1980 21 Derrie Nelson, RE 1981 Plson, RE 1981 18 Jimmy Williams, LE 99 Tony Felici, RE 1982 10 Tony Felici, RE 62 Tony Felici, RE 1983 9 Mark Daum, SLB 42 Jim Skow, RT 1984 12 Jim Skow, RT 66 Scott Strasburger, RE 1985 25 Jim Skow, RT 163 Jim Skow, RT 1986 12 Danny Noonan, MG 65 Jeff Jamrog, RE 1987 13 Tim Rother, RT 97 Tim Rother, RT <th>1973 9</th> <th>John Bell, MG</th> <th>57</th> <th>John Bell, MG</th>	1973 9	John Bell, MG	57	John Bell, MG
1976 12 Jeff Pullen, MG 45 Mike Fultz, RT 1977 8 George Andrews, RE 33 Oudious Lee, MG 1978 16 Kerry Weinmaster, MG 55 Kerry Weinmaster, MG 1979 10 Lawrence Cole, LE 10 56 Derrie Nelson, RE 1980 21 Derrie Nelson, RE 153 Derrie Nelson, RE 1981 18 Jimmy Williams, LE 99 Tony Felici, RE 1982 10 Tony Felici, RE 62 Tony Felici, RE 1983 9 Mark Daum, SLB 42 Jim Skow, RT 1984 12 Jim Skow, RT 66 Scott Strasburger, RE 1985 25 Jim Skow, RT 66 Scott Strasburger, RE 1986 12 Danny Noonan, MG 65 Jeff Jamrog, RE 1986 13 Tim Rother, RT 97 Tim Rother, RT 1988 17 Broderick Thomas, OLB 64 Kent Wells, RT 1990 12 Kent Wells, RT 105	1974 10	John Lee, MG	54	John Lee, MG
1977 8 George Andrews, RE 33 Oudious Lee, MG 1978 16 Kerry Weinmaster, MG 85 Kerry Weinmaster, MG 1978 10 Lawrence Cole, LE 56 Derrie Nelson, RE 1980 21 Derrie Nelson, RE 153 Derrie Nelson, RE 1981 18 Jimmy Williams, LE 99 Tony Felici, RE 1982 10 Tony Felici, RE 62 Tony Felici, RE 1983 9 Mark Daum, SLB 42 Jim Skow, RT 1984 12 Jim Skow, RT 66 Scott Strasburger, RE 1985 25 Jim Skow, RT 66 Scott Strasburger, RE 1986 12 Danny Noonan, MG 65 Jeff Jamrog, RE 1986 13 Tim Rother, RT 97 Tim Rother, RT 1988 17 Broderick Thomas, OLB 111 Broderick Thomas, OLB 1989 12 Kent Wells, RT 105 Kennt Wells, RT 1990 12 Travis Hill, LOLB <t< th=""><th>1975 14</th><th>John Lee, MG</th><th>62</th><th>Bob Martin, RE</th></t<>	1975 14	John Lee, MG	62	Bob Martin, RE
1977 8 George Andrews, RE 33 Oudious Lee, MG 1978 16 Kerry Weinmaster, MG 85 Kerry Weinmaster, MG 1978 10 Lawrence Cole, LE 56 Derrie Nelson, RE 1980 21 Derrie Nelson, RE 153 Derrie Nelson, RE 1981 18 Jimmy Williams, LE 99 Tony Felici, RE 1982 10 Tony Felici, RE 62 Tony Felici, RE 1983 9 Mark Daum, SLB 42 Jim Skow, RT 1984 12 Jim Skow, RT 66 Scott Strasburger, RE 1985 25 Jim Skow, RT 66 Scott Strasburger, RE 1986 12 Danny Noonan, MG 65 Jeff Jamrog, RE 1986 13 Tim Rother, RT 97 Tim Rother, RT 1988 17 Broderick Thomas, OLB 111 Broderick Thomas, OLB 1989 12 Kent Wells, RT 105 Kennt Wells, RT 1990 12 Travis Hill, LOLB <t< th=""><th>1976 12</th><th>Jeff Pullen, MG</th><th>45</th><th>Mike Fultz, RT</th></t<>	1976 12	Jeff Pullen, MG	45	Mike Fultz, RT
1979 10 Lawrence Cole, LE 10 Kerry Weinmaster, MG 1980 21 Derrie Nelson, RE 1981 18 Jimmy Williams, LE 199 Tony Felici, RE 1982 10 Tony Felici, RE 42 Jim Skow, RT 1984 12 Jim Skow, RT 12 Chris Spachman, LT 12 Scott Strasburger, RE 1985 25 Jim Skow, RT 163 Jim Skow, RT 1986 12 Danny Noonan, MG 14 Danny Noonan, MG 15 Jim Skow, RT 1988 17 Broderick Thomes, OLB 111 Broderick Thomes, OLB 1989 12 Kenny Walker, RT 105 Kenny Walker, RT 1991 9.5 Travis Hill, LOLB 1992 12 Travis Hill, LOLB 1993 21 Trev Alberts, ROLB 1994 14 Christian Peter, DT 1996 20 Grant Wistrom, RE 1996 20 Grant Wistrom, RE 1996 20 Grant Wistrom, RE 1997 17 Grant Wistrom, RE 1998 14 Chad Kelsay, RE 1998 15 Steve Warren, DT 1998 15 Steve Warren, DT 1999 15 Steve Warren, DT 1999 15 Steve Warren, DT 1900 17 Kyle Vanden Bosch, RE 2001 17 Chris Kelsay, RE 55 Chris Kelsay, RE 2001 17 Chris Kelsay, RE 56 Chris Kelsay, RE 2001 17 Chris Kelsay, RE 56 Chris Kelsay, RE 2001 17 Chris Kelsay, RE 2001 2000 20 Chris Kelsay, RE 2001 20			33	Oudious Lee, MG
10 Kerry Weinmaster, MG 1980 21 Derrie Nelson, RE 153 Derrie Nelson, RE 1981 18 Jimmy Williams, LE 99 Tony Felici, RE 1983 9 Mark Daum, SLB 42 Jim Skow, RT 1984 12 Jim Skow, RT 12 Chris Spachman, LT 12 Scott Strasburger, RE 1985 25 Jim Skow, RT 163 Jim Skow, RT 1986 12 Danny Noonan, MG 165 Jeff Jamrog, RE 1987 13 Tim Rother, RT 97 Tim Rother, RT 1988 17 Broderick Thomas, OLB 111 Broderick Thomas, OLB 1989 12 Kenny Walker, RT 105 Kenny Walker, RT 1990 21 Kenny Walker, RT 105 Kenny Walker, RT 1991 9.5 Travis Hill, LOLB 61 Travis Hill, LOLB 1993 21 Trev Alberts, ROLB 1994 14 Christian Peter, DT 55 Grant Wistrom, RUB 1994 14 Chad Kelsay, RE 79 Grant Wistrom, RE 1995 15 Steve Warren, DT 2000 17 Kyle Vanden Bosch, RE 2001 17 Chris Kelsay, RE 1901 17 Chris Kelsay, RE 153 Derrie Nelson, RE 105 Tony Felici, RE 105 Tony Felici, RE 106 Tony Felici, RE 106 Stott Strasburger, RE 107 Trev Alberts, ROLB 118 Dim Skow, RT 108 Jim Skow, RT 107 Trev Alberts, RT 109 Tim Rother, RT 107 Trev Alberts, ROLB 109 Trev Alberts, ROLB 107 Trev Alberts, ROLB 109 Trev Alberts, ROLB 107 Grant Wistrom, RE 109 Trev Alberts, ROLB 107 Grant Wistrom, RE 109 Trev Alberts, ROLB 107 Grant Wistrom, RE 109 Tony Felici, RE 108 Tony Felici, RE 109 Tony Felici, RE 108 Tony Felici, RE 108 Tony Felici, RE 109 Tony Feli	1978 16	Kerry Weinmaster, M	G 85	Kerry Weinmaster, MG
1980 21 Derrie Nelson, RE 153 Derrie Nelson, RE 1981 18 Jimmy Williams, LE 99 Tony Felici, RE 1983 9 Mark Daum, SLB 42 Jim Skow, RT 1984 12 Jim Skow, RT 66 Scott Strasburger, RE 1985 25 Jim Skow, RT 163 Jim Skow, RT 1986 12 Danny Noonan, MG 65 Jeff Jamrog, RE 1987 13 Tim Rother, RT 97 Tim Rother, RT 1988 17 Broderick Thomas, OLB 111 Broderick Thomas, OLB 1989 12 Kent Wells, RT 105 Kenny Walker, RT 1991 9.5 Travis Hill, LOLB 60 Trev Alberts, ROLB 1992 12 Travis Hill, LOLB 61 Travis Hill, LOLB 61 Travis Hill, LOLB 193 12 Travis Hill, Strom, OLB 9 Trev Alberts, ROLB 1994 14 Christian Peter, DT 55 Grant Wistrom, ROLB 1995 15 Grant Wistrom, RE 79 Grant Wistrom, RE 1997 Grant Wistrom, RE	1979 10	Lawrence Cole, LE	56	Derrie Nelson, RE
1981 18 Jimmy Williams, LE 99 Tony Felici, RE 1982 10 Tony Felici, RE 62 Tony Felici, RE 1983 9 Mark Daum, SLB 42 Jim Skow, RT 1984 12 Jim Skow, RT 66 Scott Strasburger, RE 12 Chris Spachman, LT 12 Scott Strasburger, RE 1985 25 Jim Skow, RT 163 Jim Skow, RT 1986 12 Danny Noonan, MG 65 Jeff Jamrog, RE 1987 13 Tim Rother, RT 97 Tim Rother, RT 1988 17 Broderick Thomas, OLB 11 Broderick Thomas, OLB 1989 12 Kent Wells, RT 64 Kent Wells, RT 1990 21 Kenny Walker, RT 105 Kenny Walker, RT 1991 9.5 Travis Hill, LOLB 60 Trev Alberts, ROLB 1992 12 Travis Hill, LOLB 61 Travis Hill, LOLB 1994 14 Christian Peter, DT 55 Grant Wistrom, ROLB 1995 15 Grant Wistrom, RE 79 Jared Tomich, OLB 1996 20 Grant Wistrom, RE 79 Grant Wistrom, RE 1997 17 Grant Wistrom, RE 79 Grant Wistrom, RE 1998 14 Chad Kelsay, RE 52 Chad Kelsay, RE 1999 15 Steve Warren, DT 66 Kyle Vanden Bosch, RE 2000 17 Kyle Vanden Bosch, RE 68 Keve Warren, DT 60 Kyle Vanden Bosch, RE 68 Chr	10	Kerry Weinmaster, M	G	
1982 10 Tony Felici, RE 62 Tony Felici, RE 188 9 Mark Daum, SLB 42 Jim Skow, RT 1984 12 Jim Skow, RT 66 Scott Strasburger, RE 1984 12 Jim Skow, RT 66 Scott Strasburger, RE 1985 25 Jim Skow, RT 163 Jim Skow, RT 1986 12 Danny Noonan, MG 65 Jeff Jamrog, RE 1987 13 Tim Rother, RT 97 Tim Rother, RT 1988 17 Brozkeick Thomas, OLB 111 Brozkeick Thomas, OLB 1989 12 Kent Wells, RT 105 Kennt Wells, RT 1990 21 Kenny Walker, RT 105 Kenny Walker, RT 1991 9.5 Travis Hill, LOLB 60 Trev Alberts, ROLB 1992 12 Travis Hill, LOLB 61 Travis Hill, LOLB 1993 13 Trev Alberts, ROLB 99 Trev Alberts, ROLB 1994 14 Christian Peter, DT 79 Jared Tomich, OLB	1980 21	Derrie Nelson, RE	153	Derrie Nelson, RE
1983 9 Mark Daum, SLB 42 Jim Skow, RT 1984 12 Jim Skow, RT 66 Scott Strasburger, RE 12 Chris Spachman, LT 12 Scott Strasburger, RE 1985 25 Jim Skow, RT 163 Jim Skow, RT 1986 12 Danny Noonan, MG 65 Jeff Jamrog, RE 1987 13 Tim Rother, RT 97 Tim Rother, RT 1988 17 Broderick Thomas, OLB 111 Broderick Thomas, OLB 1998 12 Kent Wells, RT 105 Kenny Walker, RT 1991 9.5 Travis Hill, LOLB 60 Trev Alberts, ROLB 1992 12 Travis Hill, LOLB 61 Travis Hill, LOLB 1993 21 Trev Alberts, ROLB 99 Trev Alberts, ROLB 1994 14 Christian Peter, DT 79 Jared Tomich, OLB 1996 20 Grant Wistrom, RE 79 Grant Wistrom, RE 1997 17 Grant Wistrom, RE 79	1981 18	Jimmy Williams, LE	99	Tony Felici, RE
1984 12 Jim Skow, RT 66 Scott Strasburger, RE 12 Chris Spachman, LT 12 Scott Strasburger, RE 1985 25 Jim Skow, RT 163 Jim Skow, RT 1986 12 Danny Noonan, MG 65 Jeff Jamrog, RE 1987 13 Tim Rother, RT 97 Tim Rother, RT 1988 17 Broderick Thomas, OLB 111 Broderick Thomas, OLB 1990 21 Kenny Walker, RT 64 Kent Wells, RT 1991 9.5 Travis Hill, LOLB 60 Trev Alberts, ROLB 1992 12 Travis Hill, LOLB 61 Travis Hill, LOLB 1993 2.1 Trev Alberts, ROLB 99 Trev Alberts, ROLB 1994 1.4 Christian Peter, DT 55 Grant Wistrom, ROLB 1995 1.5 Grant Wistrom, RE 79 Jared Tomich, OLB 1996 1.7 Grant Wistrom, RE 79 Grant Wistrom, RE 1998 1.4 Chad Kelsay, RE 52<	1982 10	Tony Felici, RE	62	Tony Felici, RE
12 Chris Spachman, LT 12 Scott Strasburger, RE 1985 25 Jim Skow, RT 1986 12 Danny Noonan, MG 1987 13 Tim Rother, RT 1988 17 Broderick Thomas, OLB 1989 12 Kent Wells, RT 1990 21 Kenny Walker, RT 1991 9.5 Travis Hill, LOLB 1992 12 Travis Hill, LOLB 1993 21 Trev Alberts, ROLB 1994 14 Christian Peter, DT 1995 15 Grant Wistrom, OLB 1996 20 Grant Wistrom, RE 1997 17 Grant Wistrom, RE 1998 14 Chad Kelsay, RE 1999 15 Steve Warren, DT 2000 17 Kyle Vanden Bosch, RE 2001 17 Chris Kelsay, RE 165 Jeff Jamrog, RE 165 Jeff Jamrog, RE 170 Tim Rother, RT 180 Jeff Jamrog, RE 190 Tim Rother, T 190 Tim Roth	1983 9	Mark Daum, SLB	42	Jim Skow, RT
12 Scott Strasburger, RE 1985 25 Jim Skow, RT 163 Jim Skow, RT 1986 12 Danny Noonan, MG 1987 13 Tim Rother, RT 97 Tim Rother, RT 1988 17 Broderick Thomas, OLB 1989 12 Kent Wells, RT 64 Kent Wells, RT 1990 21 Kenny Walker, RT 105 Kenny Walker, RT 1991 9.5 Travis Hill, LOLB 60 Trev Alberts, ROLB 1992 12 Travis Hill, LOLB 61 Travis Hill, LOLB 1993 21 Trev Alberts, ROLB 1994 14 Christian Peter, DT 55 Grant Wistrom, ROLB 1995 15 Grant Wistrom, RE 74 Grant Wistrom, RE 1996 20 Grant Wistrom, RE 75 Grant Wistrom, RE 1997 17 Grant Wistrom, RE 76 Grant Wistrom, RE 1998 14 Chad Kelsay, RE 52 Chad Kelsay, RE 1999 15 Steve Warren, DT 2000 17 Kyle Vanden Bosch, RE 2001 17 Chris Kelsay, RE 58 Chris Kelsay, RE 2001 20 Chris Kelsay, RE 20 20 Chris Kelsa			66	Scott Strasburger, RE
1985 25 Jim Skow, RT 163 Jim Skow, RT 1986 12 Danny Noonan, MG 65 Jeff Jamrog, RE 1987 13 Tim Rother, RT 97 Tim Rother, RT 1988 17 Broderick Thomas, OLB 111 Broderick Thomas, OLB 1989 12 Kent Wells, RT 64 Kent Wells, RT 1990 21 Kenny Walker, RT 105 Kenny Walker, RT 1991 9.5 Travis Hill, LOLB 60 Trev Alberts, ROLB 1992 12 Travis Hill, LOLB 61 Travis Hill, LOLB 1993 21 Trev Alberts, ROLB 99 Trev Alberts, ROLB 1994 14 Christian Peter, DT 55 Grant Wistrom, ROLB 1995 15 Grant Wistrom, RE 79 Jared Tomich, OLB 1996 20 Grant Wistrom, RE 79 Grant Wistrom, RE 1998 14 Chad Kelsay, RE 52 Chad Kelsay, RE 1999 15 Steve Warren, DT	12	Chris Spachman, LT		
1986 12 Danny Noonan, MG 65 JeffJamrog, RE 1987 13 Tim Rother, RT 97 Tim Rother, RT 1988 17 Broderick Thomas, OLB 111 Broderick Thomas, OLB 1989 12 Kent Wells, RT 105 Kenny Walker, RT 1991 9.5 Travis Hill, LOLB 60 Trev Alberts, ROLB 1992 12 Travis Hill, LOLB 61 Travis Hill, LOLB 1993 2.1 Trev Alberts, ROLB 99 Trev Alberts, ROLB 1994 1.4 Christian Peter, DT 79 Jared Tomich, OLB 1995 1.5 Grant Wistrom, RE 79 Grant Wistrom, RE 1996 2.0 Grant Wistrom, RE 79 Grant Wistrom, RE 1998 1.4 Chad Kelsay, RE 52 Chad Kelsay, RE 1999 1.5 Steve Warren, DT 66 Kyle Vanden Bosch, RE 2000 1.7 Chris Kelsay, RE 58 Chris Kelsay, RE			3	
1987 1 3 Tim Rother, RT 97 Tim Rother, RT 1988 1 7 Broderick Thomas, OLB 111 Broderick Thomas, OLB 1989 1 2 Kent Wells, RT 105 Kenny Walker, RT 1990 2 1 Kenny Walker, RT 105 Kenny Walker, RT 1991 9 .5 Travis Hill, LOLB 60 Trev Alberts, ROLB 1992 1 2 Travis Hill, LOLB 61 Travis Hill, LOLB 1993 2 1 Trev Alberts, ROLB 99 Trev Alberts, ROLB 1995 1 5 Grant Wistrom, OLB 79 Jared Tomich, OLB 1996 2 0 Grant Wistrom, RE 79 Grant Wistrom, RE 1997 1 7 Grant Wistrom, RE 79 Grant Wistrom, RE 1998 1 4 Chad Kelsay, RE 52 Chad Kelsay, RE 1999 1 5 Steve Warren, DT 52 Chad Kelsay, RE 2000 1 7 Kyle Vanden Bosch, RE 66 Kyle Vanden Bosch, RE 2001 1 7 Chris Kelsay, RE 58 Chris Kelsay, RE			163	Jim Skow, RT
1988 17 Broderick Thomas, OLB 111 Broderick Thomas, OLB 1989 12 Kent Wells, RT 64 Kent Wells, RT 1990 21 Kenny Walker, RT 105 Kenny Walker, RT 191 9.5 Travis Hill, LOLB 60 Trev Alberts, ROLB 1992 12 Travis Hill, LOLB 99 Trev Alberts, ROLB 1993 21 Trev Alberts, ROLB 99 Trev Alberts, ROLB 1994 14 Christian Peter, DT 55 Grant Wistrom, ROLB 79 Jared Tomich, OLB 1996 20 Grant Wistrom, RE 79 Grant Wistrom, RE 1997 Grant Wistrom, RE 79 Grant Wistrom, RE 1998 14 Chad Kelsay, RE 52 Chad Kelsay, RE 20 Loha Kelsay, RE 20 Loha Kelsay, RE 86 Steve Warren, DT 2000 17 Kyle Vanden Bosch, RE 66 Kyle Vanden Bosch, RE 58 Chris Kelsay, RE	1986 12	Danny Noonan, MG	65	
1989 12 Kent Wells, RT 64 Kent Wells, RT 1990 21 Kenny Walker, RT 105 Kenny Walker, RT 1991 9.5 Travis Hill, LOLB 60 Trev Alberts, ROLB 1992 12 Travis Hill, LOLB 61 Travis Hill, LOLB 1993 21 Trev Alberts, ROLB 99 Trev Alberts, ROLB 1994 14 Christian Peter, DT 55 Grant Wistrom, ROLB 1995 15 Grant Wistrom, RE 79 Jared Tomich, OLB 1996 20 Grant Wistrom, RE 74 Grant Wistrom, RE 1997 17 Grant Wistrom, RE 79 Grant Wistrom, RE 1998 14 Chad Kelsay, RE 52 Chad Kelsay, RE 1999 15 Steve Warren, DT 86 Steve Warren, DT 2000 17 Kyle Vanden Bosch, RE 66 Kyle Vanden Bosch, RE 2001 17 Chris Kelsay, RE 58 Chris Kelsay, RE	1987 13	Tim Rother, RT	97	Tim Rother, RT
1990 21 Kenny Walker, RT 105 Kenny Walker, RT 1991 9.5 Travis Hill, LOLB 60 Trev Alberts, ROLB 1992 12 Travis Hill, LOLB 61 Travis Hill, LOLB 1993 21 Trev Alberts, ROLB 99 Trev Alberts, ROLB 1994 14 Christian Peter, DT 55 Grant Wistrom, ROLB 1995 15 Grant Wistrom, RE 74 Grant Wistrom, RE 1997 17 Grant Wistrom, RE 79 Grant Wistrom, RE 1998 14 Chad Kelsay, RE 52 Chad Kelsay, RE 1999 15 Steve Warren, DT 86 Steve Warren, DT 2000 17 Kyle Vanden Bosch, RE 66 Kyle Vanden Bosch, RE 2001 17 Chris Kelsay, RE 58 Chris Kelsay, RE			111	
1991 9.5 Travis Hill, LOLB 60 Trev Alberts, ROLB 1992 12 Travis Hill, LOLB 61 Travis Hill, LOLB 1993 21 Trev Alberts, ROLB 99 Trev Alberts, ROLB 1994 14 Christian Peter, DT 55 Grant Wistrom, ROLB 1995 15 Grant Wistrom, RE 79 Jared Tomich, OLB 1996 20 Grant Wistrom, RE 74 Grant Wistrom, RE 1997 17 Grant Wistrom, RE 79 Grant Wistrom, RE 1998 14 Chad Kelsay, RE 52 Chad Kelsay, RE 1999 15 Steve Warren, DT 66 Kye' Warden Bosch, RE 2000 17 Kyle Vanden Bosch, RE 66 Kye' Vanden Bosch, RE 2001 17 Chris Kelsay, RE 58 Chris Kelsay, RE			64	
1992 12 Travis Hill, LOLB 61 Travis Hill, LOLB 1993 21 Trev Alberts, ROLB 99 Trev Alberts, ROLB 1994 14 Christian Peter, DT 55 Grant Wistrom, ROLB 1995 15 Grant Wistrom, RE 79 Jared Tomich, OLB 1997 17 Grant Wistrom, RE 79 Grant Wistrom, RE 1998 14 Chad Kelsay, RE 52 Chad Kelsay, RE 1999 15 Steve Warren, DT 80 Steve Warren, DT 2000 17 Kyle Vanden Bosch, RE 66 Kyle Vanden Bosch, RE 2001 17 Chris Kelsay, RE 58 Chris Kelsay, RE			105	Kenny Walker, RT
1993 21 Trev Alberts, ROLB 99 Trev Alberts, ROLB 1994 14 Christian Peter, DT 55 Grant Wistrom, ROLB 1995 15 Grant Wistrom, RE 79 Jared Tomich, OLB 1996 20 Grant Wistrom, RE 74 Grant Wistrom, RE 1997 17 Grant Wistrom, RE 52 Chad Kelsay, RE 1998 14 Chad Kelsay, RE 52 Eric Johnson, WLB 1999 15 Steve Warren, DT 86 Steve Warren, DT 2000 17 Kyle Vanden Bosch, RE 66 Kyle Vanden Bosch, RE 2001 17 Chris Kelsay, RE 58 Chris Kelsay, RE			60	Trev Alberts, ROLB
1994 14 Christian Peter, DT 55 Grant Wistrom, ROLB 1995 15 Grant Wistrom, RE 79 Jared Tomich, OLB 1996 20 Grant Wistrom, RE 74 Grant Wistrom, RE 1997 17 Grant Wistrom, RE 52 Chad Kelsay, RE 1998 14 Chad Kelsay, RE 52 Eric Johnson, WLB 1999 15 Steve Warren, DT 86 Steve Warren, DT 2000 17 Kyle Vanden Bosch, RE 2001 17 Chris Kelsay, RE 58 Chris Kelsay, RE	1992 12	Travis Hill, LOLB		
1995 15 Grant Wistrom, OLB 79 Jared Tomich, OLB 1996 20 Grant Wistrom, RE 74 Grant Wistrom, RE 1997 17 Grant Wistrom, RE 79 Grant Wistrom, RE 1998 14 Chad Kelsay, RE 52 Chad Kelsay, RE 599 15 Steve Warren, DT 86 Steve Warren, DT 2000 17 Kyle Vanden Bosch, RE 66 Kyle Vanden Bosch, RE 2001 17 Chris Kelsay, RE 58 Chris Kelsay, RE				
1996 20 Grant Wistrom, RE 74 Grant Wistrom, RE 1997 17 Grant Wistrom, RE 79 Grant Wistrom, RE 1998 14 Chad Kelsay, RE 52 Chad Kelsay, RE 1999 15 Steve Warren, DT 65 Steve Warren, DT 2000 17 Kyle Vanden Bosch, RE 66 Kyle Vanden Bosch, RE 2001 17 Chris Kelsay, RE 58 Chris Kelsay, RE				
1997 17 Grant Wistrom, RE 79 Grant Wistrom, RE 1998 14 Chad Kelsay, RE 52 Chad Kelsay, RE 1999 15 Steve Warren, DT 86 Steve Warren, DT 2000 17 Kyle Vanden Bosch, RE 66 Kyle Vanden Bosch, RE 2001 17 Chris Kelsay, RE 58 Chris Kelsay, RE				
1998 14 Chad Kelsay, RE 52 Chad Kelsay, RE 1999 15 Steve Warren, DT 86 Steve Warren, DT 2000 17 Kyle Vanden Bosch, RE 66 Kyle Vanden Bosch, RE 2001 17 Chris Kelsay, RE 58 Chris Kelsay, RE				,
1999 15 Steve Warren, DT 86 Steve Warren, DT 2000 17 Kyle Vanden Bosch, RE 66 Kyle Vanden Bosch, RE 2001 17 Chris Kelsay, RE 58 Chris Kelsay, RE				
1999 15 Steve Warren, DT 86 Steve Warren, DT 2000 17 Kyle Vanden Bosch, RE 66 Kyle Vanden Bosch, RE 2001 17 Chris Kelsay, RE 58 Chris Kelsay, RE	1998 14	Chad Kelsay, RE		
200017Kyle Vanden Bosch, RE66Kyle Vanden Bosch, RE200117Chris Kelsay, RE58Chris Kelsay, RE				
2001 17 Chris Kelsay, RE 58 Chris Kelsay, RE				
2002 13 Chris Kelsay, RE 58 Chris Kelsay, RE				
	2002 13	Chris Kelsay, RE	58	Chris Kelsay, RE

Sacks

Year	No	<u>Leader</u>	Yds.	Leader
1981	10	Jimmy Williams, LE	63	Tony Felici, RE
1982	6	Tony Felici, RE	52	Tony Felici, RE
	6	Scott Strasburger, RE		
1983	5	Doug Herrmann, LT	31	Doug Herrmann, LT
	5	Rob Stuckey, RT		
1984	7	Chris Spachman, LT	49	Jim Skow, RT
			49	Danny Noonan, LT
1985	15	Jim Skow, RT	139	Jim Skow, RT
1986	7	Danny Noonan, MG	41	Neil Smith, LT
1987	10	Tim Rother, RT	84	Tim Rother, RT
1988	10	Broderick Thomas, OLB	74	BroderickThomas,OLB
1989	6	Kent Wells, RT	47	Kent Wells, RT
1990	11	Kenny Walker, RT	69	Kenny Walker, RT
1991	7	Trev Alberts, ROLB	50	Trev Alberts, ROLB
1992	6	Travis Hill, LOLB	46	Travis Hill, LOLB
1993	15	Trev Alberts, ROLB	88	Trev Alberts, ROLB
1994	7	Christian Peter, DT	49	Grant Wistrom, ROLB
1995	10	Jared Tomich, OLB	75	Jared Tomich, OLB
1996	9.5	Grant Wistrom, RE	48	Grant Wistrom, RE
			48	Mike Rucker, RE
1997	8.5	Grant Wistrom, RE	58	Grant Wistrom, RE
1998	6	Eric Johnson, WLB	41	Eric Johnson, WLB
1999	7	Steve Warren, DT	65	Steve Warren, DT
2000	5.5	Randy Stella, WLB	37	Kyle Vanden Bosch, RE
	5.5	Kyle Vanden Bosch, RI	Ε	
2001	5.5	Demoine Adams, RE	46	Demoine Adams, RE
2002	7.0	Chris Kelsay, RE	49	Chris Kelsay, RE

Pass Breakups

			•
	ear	<u>No.</u>	<u>Leader</u>
	965	8	Marv Mueller, S
	966	8	Larry Wachholtz, S
	967	6	Dana Stephenson, RCB
	968	6	Dana Stephenson, RCB
12	969	4	Jim Anderson, RCB
١.		4	Dana Stephenson, RCB
1	970	8	Jim Anderson, RCB
1	971	6	Jim Anderson, RCB
	972*	8	Joe Blahak, LCB
	973	8	Zaven Yaralian, LCB
1	974	4	Ardell Johnson, LCB
1	975*	5	Dave Butterfield, LCB
	976	5	Larry Valasek, S
	977	7	Ted Harvey, RCB
1	978	8	Russell Gary, S
		8	Andy Means, RCB
1	979	5	Ric Lindquist, LCB
	980	5	Rodney Lewis, LCB
1	981	6	Jeff Krejci, S
	982	8	Bret Clark, S
1	983	6	Mike Knox, WLB
	984	8	Bret Clark, S
1	985	8	Brian Davis, RCB
1	986	8	Charles Fryar, RCB
1	987	8	Steve Forch, WLB
1	988	5	Tim Jackson, S
1	989	8	Tahaun Lewis, RCB
1	990	5	Reggie Cooper, SS
		5	Mike Croel, ROLB
		5	Bruce Pickens, LCB
1	991	9	Tyrone Legette, RCB
	992	7	Kenny Wilhite, LCB
1	993	9	John Reece, CB/SS
1	994	13	Barron Miles, RCB
1	995	9	Michael Booker, RCB
	996	12	Ralph Brown, RCB
1	997	9	Ralph Brown, RCB
1	998	14	Ralph Brown, RCB
1	999	15	Ralph Brown, RCB
1	000*	17	DeJuan Groce, RCB
1	001	14	DeJuan Groce, RCB
1 -	002	13	Fabian Washington, LCB
*	Note:	In 2000,	pass breakup totals included int

In all other years, interceptions are not included. DeJuan Groce had one interception in 2000.


Totals do not include bowl games 1965-2001; NCAA began including bowl games in statistics in 2002; Overall leaders in bold.

Total Tackles

Year	No.	<u>Linemen</u>	No.	LB/RE/OLB	No.	<u>Backs</u>
1965	55	Walt Barnes, RT	69	Mike Kennedy, LB	58	Bill Johnson, LCB
1966	82	Carel Stith, LT	82	LynnSenkbeil,LB	61	Marv Mueller, S
1967	119	Wayne Meylan, MG	112	Barry Alvarez, LB	46	Dana Stephenson, RCB
1968	53	Bob Liggett, LT	99	Jerry Murtaugh, SLB	59	Al Larson, LCB
1969	76	Ken Geddes, MG	111	Jerry Murtaugh, SLB	64	Randy Reeves, S
1970	70	Ed Periard, MG	132	Jerry Murtaugh, SLB	58	Joe Blahak, LCB
1971	92	Rich Glover, MG	96	Bob Terrio, WLB	50	Joe Blahak, LCB
1972	63	John Dutton, RT	63	Jim Branch, SLB	39	Dave Mason, M
1973	96	John Bell, MG	79	Bob Nelson, WLB	37	Bob Thornton, S
1974	86	John Lee, MG	104	Tom Ruud, SLB	40	George Kyros, S
1975	65	John Lee, MG	125	Clete Pillen, WLB	39	Jim Burrow, S
1976	64	Mike Fultz, RT	129	Clete Pillen, SLB	54	Ted Harvey, RCB
1977	46	Rod Horn, LT; Kerry Weinmaster, MG		Lee Kunz, SLB	76	Jim Pillen, M
1978	61	Kerry Weinmaster, MG	120	Lee Kunz, WLB	57	Jim Pillen, M
1979	40	Kerry Weinmaster, MG	78	Kim Baker, WLB	45	Russell Gary, S
1980	48	Toby Williams, LT	66	Jimmy Williams, LE	62	Russell Gary, S
1981	66	Henry Waechter, RT	116	Steve Damkroger, SLB	63	Jeff Krejci, S
1982	54	Jeff Merrell, MG	79	Steve Damkroger, SLB	52	Bret Clark, S
1983	46	Rob Stuckey, RT	125	MikeKnox,WLB	57	Mike McCashland, M
1984	38	Chris Spachman, LT	96	Marc Munford, WLB	45	Bret Clark, S
1985	53	Jim Skow, RT	67	Marc Munford, WLB	37	Brian Washington, M
1986	53	Danny Noonan, MG	90	Marc Munford, WLB	52	Charles Fryar, RCB
1987	65	Neil Smith, LT	75	LeRoy Etienne, SLB	45	Mark Blazek, S
1988	55	Lawrence Pete, MG	98	Broderick Thomas, LOLB	58	Reggie Cooper, SS
1989	36	Kent Wells, RT	74	Pat Tyrance, WLB	59	Reggie Cooper, SS
1990	73	Kenny Walker, RT	98	Pat Tyrance, WLB	71	Reggie Cooper, SS
1991	69	Pat Engelbert, MG	80	Mike Anderson, WLB	87	Steve Carmer, SS
1992	77	John Parrella, LT	82	Travis Hill, LOLB	69	Steve Carmer, SS
1993	48	Kevin Ramaekers, DT	96	Trev Alberts, ROLB	79	Toby Wright, SS
1994	71	Christian Peter, DT	96	Ed Stewart, WLB	66	KareemMoss,ROV
1995	46	Christian Peter, DT	62	Terrell Farley, WLB	53	Mike Minter, ROV
1996	58	Jason Peter, DT	97	Jamel Williams, SLB	51	Mike Minter, ROV
1997	60	Jason Peter, DT	61	Jay Foreman, MLB	77	Mike Brown, ROV
1998	40	Loran Kaiser, DT	97	Jay Foreman, MLB	102	Mike Brown, ROV
1999	45	Steve Warren, DT	83	Carlos Polk, MLB	96	Mike Brown, ROV
2000	46	Jason Lohr, NT	90	Carlos Polk, MLB	56	Keyuo Craver, LCB
2001	44	Jeremy Slechta, DT	84	Jamie Burrow, MLB	62	Dion Booker, ROV/FS
2002	67	Ryon Bingham, NT	92	Demorrio Williams, WLB	84	Philip Bland, FS
Mata	Dold.	indicates aroundly season leaden not in	at posit	,		* *

Note: Bold indicates overall season leader, not just position leader.

1970 41 Ed Periard, MG	Una	Unassisted Tackles										
1966 42 Carel Stith, LT 37 Lynn Senkbeil, LB 38 Marv Mueller, S	Year	No.	Linemen	No.	LB/RE/OLB	No.	Backs					
1966 42 Carel Stith, LT 37 Lynn Senkbeil, LB 38 Marý Mueller, S 1967 59 WayneMeylan, MG 34 Barry Alvarez, LB 23 Jim Hawkins, LCB 1968 16 Bob Liggett, LT 36 Jerry Murtaugh, SLB 31 Al Larson, LCB 1969 34 Ken Geddes, MG 41 Jerry Murtaugh, SLB 26 Dana Stephenson, LC 1970 41 Ed Periard, MG 71 Jerry Murtaugh, SLB 38 Joe Blahak, LCB 1971 46 Rich Glover, MG 42 Bob Terrio, WLB 28 Joe Blahak, LCB 1972 31 John Dutton, RT 20 John Pitts, WLB 29 Joe Blahak, LCB 1973 50 John Bell, MG 29 Tom Ruud, SLB 17 Zaven Yaralian, LCB 1974 38 John Lee, MG 38 Tom Ruud, SLB 16 George Kyros, S 1975 27 Mike Fultz, RT 47 Clete Fillen, WLB 22 Joe Butterfield, LC 1976 34 Mike Fultz, RT 46 Lee Kunz, SLB 32 Ted Harvey, RCB 1978 24 Kerry Weinmaster, MG 48 Lee Kunz, SLB 27 Jim Pillen, M 1979 26 Kerry Weinmaster, MG 48 Jimmy Williams, LE 46 Russell Gary, S 1980 30 Curt Hineline, MG 48 Jimmy Williams, LE 46 Russell Gary, S 1981 26 Rob Stuckey, RT 47 Mike Knox, WLB 37 Bret Clark, S 1982 26 Rob Stuckey, RT 43 Marc Munford, WLB 34 Bret Clark, S 1985 35 Lawrence Pete, MG 48 Marc Munford, WLB 38 Reggie Cooper, SS 1991 25 Pat Engelbert, MG 36 Pat Tyrance, WLB 37 Reggie Cooper, SS 1991 25 Pat Engelbert, MG 36 Pat Tyrance, WLB 37 Reggie Cooper, SS 1994 32 Christian Peter, DT 34 Gard Willems, SLB 35 Keve Carmer, SS 1994 32 Christian Peter, DT 34 Gard Willems, SLB 35 Keyuo Craver, LCB 36 Mike Brown, ROV 1995 12 Christian Peter, DT 36 Jamel Williams, SLB 36 Mike Brown, ROV 1999 23 Steve Warren, DT 32 Carlos Polk, MLB 33 Keyuo Craver, LCB 1000 10		28	Walt Barnes, RT		Mike Kennedy, LB		Bill Johnson, LCB					
1967 59							Larry Wachholtz, S					
1968 16												
1969 34 Ken Geddes, MG	1967	59	Wayne Meylan, MG		Barry Alvarez, LB		Jim Hawkins, LCB					
1970 41 Ed Periard, MG												
1971 46			The state of the s				Dana Stephenson, LCB					
1972 31												
1973 50							,					
1974 38												
1975 27 Mike Fultz, RT 47 Clete Pillen, WLB 22 Dave Butterfield, LC 1976 34 Mike Fultz, RT 65 Clete Pillen, SLB 32 Ted Harvey, RCB 1977 20 Randy Poeschl, RT 46 Lee Kunz, SLB 44 Jim Pillen, M 1978 43 Kerry Weinmaster, MG 63 Lee Kunz, WLB 27 Jim Pillen, M 1979 26 Kerry Weinmaster, MG 51 Kim Baker, WLB 27 Jim Pillen, M 1980 30 Curt Hineline, MG 48 Jimmy Williams, LE 46 Russell Gary, S 1981 41 Henry Waechter, RT 59 Steve Damkroger, SLB 34 Jeff Krejci, S 1982 38 Jeff Merrell, MG 53 Steve Damkroger, SLB 34 Jeff Krejci, S 1984 26 Rob Stuckey, RT 64 Mike Knox, WLB 37 Bret Clark, S 1985 31 Jim Skow, RT 43 Marc Munford, WLB 36 Chris Carr, S 1986												
1976 34 Mike Fultz, RT 45 Clete Pillen, SLB 32 Ted Harvey, RCB 1977 20 Randy Poeschl, RT 20 Kerry Weinmaster, MG 1978 43 Kerry Weinmaster, MG 1979 26 Kerry Weinmaster, MG 1979 26 Kerry Weinmaster, MG 1980 30 Curt Hineline, MG 48 Jimmy Williams, LE 25 Russell Gary, S 1980 30 Henry Waechter, RT 1981 41 Henry Waechter, RT 1982 38 Jeff Merrell, MG 53 Steve McWhirter, SLB 34 Jeff Krejci, S 1983 26 Rob Stuckey, RT 64 Mike Knox, WLB 37 Bret Clark, S 1985 43 Jim Skow, RT 43 Marc Munford, WLB 36 Chris Carr, S 1985 43 Jim Skow, RT 43 Marc Munford, WLB 36 Chris Carr, S 1986 31 Danny Noonan, MG 49 Marc Munford, WLB 38 Charles Fryar, RCB 1987 36 Neil Smith, LT 41 Broderick Thomas, LE 26 Mark Blazek, S 1990 33 Kenny Walker, RT 41 Broderick Thomas, LOLB 37 Reggie Cooper, SS 1991 25 Pat Engelbert, MG 36 Pat Tyrance, WLB 37 Reggie Cooper, SS 1991 25 Pat Engelbert, MG 28 Mike Anderson, WLB 36 Reggie Cooper, SS 1992 29 John Parrella, LT 35 Travis Hill, LOLB 31 Steve Carmer, SS 1994 32 Christian Peter, DT 41 Ed Stewart, WLB 41 KareemMoss, ROV 1995 12 Christian Peter, DT 27 Terrel Farley, WLB 27 Mike Minter, ROV 1998 16 Loran Kaiser, DT 32 Carlos Polk, MLB 33 Keyuo Craver, LCB 2000 19 Jason Lohr, NT 40 Carlos Polk, MLB 35 Keyuo Craver, LCB 2000 16 Jeremy Slechta, DT 27 Jamie Burrow, MLB 35 Keyuo Craver, LCB 2000 16 Jeremy Slechta, DT 27 Jamie Burrow, MLB 35 Keyuo Craver, LCB 2001												
1977 20 Randy Poeschl, RT 46 Lee Kunz, SLB 44 Jim Pillen, M 1978 43 Kerry Weinmaster, MG 63 Lee Kunz, WLB 27 Jim Pillen, M 1979 26 Kerry Weinmaster, MG 51 Kim Baker, WLB 25 Russell Gary, S 1980 30 Curt Hineline, MG 48 Jimmy Williams, LE 46 Russell Gary, S 1981 41 Henry Waechter, RT 59 Steve Damkroger, SLB 34 Jeff Krejci, S 1982 38 Jeff Merrell, MG 53 Steve McWhirter, SLB 34 Bret Clark, S 1983 26 Rob Stuckey, RT 64 Mike Knox, WLB 37 Bret Clark, S 1984 26 Ken Shead, MG 58 Marc Munford, WLB 30 Bret Clark, S 1985 43 Jim Skow, RT 43 Marc Munford, WLB 36 Charles Fryar, RCB 1987 36 Neil Smith, LT 41 Broderick Thomas, LD 37 Reggie Cooper, SS 1												
1978 43 Kerry Weinmaster, MG 1978 43 Kerry Weinmaster, MG 1979 26 Kerry Weinmaster, MG 1979 26 Kerry Weinmaster, MG 1980 30 Curt Hineline, MG 48 Jimmy Williams, LE 46 Russell Gary, S 30 Henry Waechter, RT 1981 41 Henry Waechter, RT 59 Steve Damkroger, SLB 34 Jeff Krejci, S 1982 38 Jeff Merrell, MG 53 Steve McWhirter, SLB 34 Bret Clark, S 1983 26 Rob Stuckey, RT 26 Mark Tranmer, MG 26 Ken Shead, MG 58 Marc Munford, WLB 37 Bret Clark, S 1985 43 Jim Skow, RT 43 Marc Munford, WLB 26 Chris Carr, S 1986 31 Danny Noonan, MG 49 Marc Munford, WLB 38 Charles Fryar, RCB 1987 36 Neil Smith, LT 41 Broderick Thomas, LE 26 Mark Blazek, S 1988 35 Willie Griffin, LT 53 Broderick Thomas, LOLB 37 Reggie Cooper, SS 1991 25 Pat Engelbert, MG 28 Mike Anderson, WLB 36 Reggie Cooper, SS 1991 25 Pat Engelbert, MG 28 Mike Anderson, WLB 36 Reggie Cooper, SS 1993 19 Terry Connealy, NT 47 Trev Alberts, ROLB 43 Toby Wright, SS 1994 32 Christian Peter, DT 41 EdStewart, WLB 41 KareemMoss, ROV 1995 12 Christian Peter, DT 27 Terrell Farley, WLB 27 Mike Minter, ROV 1996 17 Jason Peter, DT 28 Grant Wistrom, RE 36 Mike Brown, ROV 1998 16 Loran Kaiser, DT 33 Eric Johnson, WLB 33 Keyuo Craver, LCB 2001 16 Jeremy Slechta, DT 27 Jamie Burrow, MLB 33 Keyuo Craver, LCB 2001 16 Jeremy Slechta, DT 27 Jamie Burrow, MLB 35 Keyuo Craver, LCB 2001 16 Jeremy Slechta, DT 27 Jamie Burrow, MLB 35 Keyuo Craver, LCB 2001 16 Jeremy Slechta, DT 27 Jamie Burrow, MLB 35 Keyuo Craver, LCB 2001 16 Jeremy Slechta, DT 27 Jamie Burrow, MLB 35 Keyuo Craver, LCB 2001 20												
1978 43 Kerry Weinmaster, MG 63 Lee Kunz, WLB 27 Jim Pillen, M 1979 26 Kerry Weinmaster, MG 51 Kim Baker, WLB 25 Russell Gary, S 1980 30 Curt Hineline, MG 48 Jimmy Williams, LE 46 Russell Gary, S 30 Henry Waechter, RT 59 Steve Damkroger, SLB 34 Jeff Krejci, S 1981 41 Henry Waechter, RT 59 Steve McWhirter, SLB 34 Bret Clark, S 1982 38 Jeff Merrell, MG 53 Steve McWhirter, SLB 34 Bret Clark, S 1983 26 Rob Stuckey, RT 64 Mike Knox, WLB 37 Bret Clark, S 1984 26 Ken Shead, MG 58 Marc Munford, WLB 30 Bret Clark, S 1985 43 Jim Skow, RT 43 Marc Munford, WLB 36 Charles Fryar, RCB 1987 36 Neil Smith, LT 41 Broderick Thomas, LOLB 37 Reggie Cooper, SS 1989	19//			40	Lee Kunz, SLB	44	Jim Pillen, M					
1979 26 Kerry Weinmaster, MG 1980 30 Curt Hineline, MG 48 Jimmy Williams, LE 46 Russell Gary, S 30 Henry Waechter, RT 1981 41 Henry Waechter, RT 59 Steve Damkroger, SLB 34 Jeff Krejci, S 1982 38 Jeff Merrell, MG 53 Steve McWhirter, SLB 34 Bret Clark, S 1983 26 Rob Stuckey, RT 64 Mike Knox, WLB 37 Bret Clark, S 1984 26 Ken Shead, MG 58 Marc Munford, WLB 30 Bret Clark, S 1985 43 Jim Skow, RT 43 Marc Munford, WLB 26 Chris Carr, S 1986 31 Danny Noonan, MG 49 Marc Munford, WLB 38 Charles Fryar, RCB 1987 36 Neil Smith, LT 41 Broderick Thomas, LE 26 Mark Blazek, S 1988 35 Willie Griffin, LT 53 Broderick Thomas, LOLB 37 Reggie Cooper, SS 1990 33 Kenny Walker, RT 41 Pat Tyrance, WLB 36 Reggie Cooper, SS 1991 25 Pat Engelbert, MG 28 Mike Anderson, WLB 35 Steve Carmer, SS 1992 29 John Parrella, LT 35 Travis Hill, LOLB 31 Steve Carmer, SS 1994 32 Christian Peter, DT 41 Ed Stewart, WLB 41 KareemMoss, ROV 1995 12 Christian Peter, DT 27 Terrell Farley, WLB 27 Mike Minter, ROV 1996 17 Jason Peter, DT 28 Grant Wistrom, RE 36 Mike Brown, ROV 1998 16 Loran Kaiser, DT 33 Eric Johnson, WLB 33 Keyuo Craver, LCB 2001 16 Jeremy Slechta, DT 27 Jamie Burrow, MLB 33 Keyuo Craver, LCB 2001 16 Jeremy Slechta, DT 27 Jamie Burrow, MLB 35 Keyuo Craver, LCB 2001	1078			63	Lee Kunz WI R	27	Iim Pillan M					
1980 30 Curt Hineline, MG 30 Henry Waechter, RT 31 Jeff Krejci, S 32 Jeff Merrell, MG 53 Steve McWhirter, SLB 34 Bret Clark, S 34 Bret Clark, S 34 Bret Clark, S 35 Bret Clark, S 36 Marc Munford, WLB 37 Bret Clark, S 37 Bret Clark, S 37 Bret Clark, S 38 Jeff Krejci, S 38 Jeff Merrell, MG 30 Bret Clark, S 30												
1981 41 Henry Waechter, RT 59 Steve Damkroger, SLB 34 Jeff Krejci, S 1982 38 Jeff Merrell, MG 53 Steve McWhirter, SLB 34 Bret Clark, S 1983 26 Rob Stuckey, RT 26 Mark Tranmer, MG 26 Mark Tranmer, MG 27 Marc Munford, WLB 30 Bret Clark, S 1985 43 Jim Skow, RT 43 Marc Munford, WLB 36 Chris Carr, S 1986 31 Danny Noonan, MG 49 Marc Munford, WLB 38 Charles Fryar, RCB 1987 36 Neil Smith, LT 41 Broderick Thomas, LE 26 Mark Blazek, S 1988 35 Willie Griffin, LT 53 Broderick Thomas, LOLB 37 Reggie Cooper, SS 1991 25 Pat Engelbert, MG 28 Mike Anderson, WLB 36 Reggie Cooper, SS 1991 25 Pat Engelbert, MG 28 Mike Anderson, WLB 35 Steve Carmer, SS 1993 19 Terry Connealy, NT 47 Trev Alberts, ROLB 43 Toby Wright, SS 1994 32 Christian Peter, DT 41 Ed Stewart, WLB 41 Kareem Moss, ROV 1995 12 Christian Peter, DT 27 Terrell Farley, WLB 27 Mike Minter, ROV 1996 17 Jason Peter, DT 28 Grant Wistrom, RE 36 Mike Brown, ROV 1999 23 Steve Warren, DT 32 Carlos Polk, MLB 33 Keyou Craver, LCB 2001 16 Jeremy Slechta, DT 27 Jamie Burrow, MLB 33 Keyou Craver, LCB 2001 16 Jeremy Slechta, DT 27 Jamie Burrow, MLB 33 Keyou Craver, LCB 2001 27 Jamie Burrow, MLB 33 Keyou Craver, LCB 2001												
1981 41 Henry Waechter, RT 59 Steve Damkroger, SLB 34 Jeff Krejci, S 1982 38 Jeff Merrell, MG 53 Steve McWhirter, SLB 34 Bret Clark, S 1983 26 Rob Stuckey, RT 64 Mike Knox, WLB 37 Bret Clark, S 1984 26 Ken Shead, MG 58 Marc Munford, WLB 30 Bret Clark, S 1985 43 Jim Skow, RT 43 Marc Munford, WLB 36 Chris Carr, S 1986 31 Danny Noonan, MG 49 Marc Munford, WLB 38 Charles Fryar, RCB 1987 36 Neil Smith, LT 41 Broderick Thomas, LE 26 Mark Blazek, S 1988 35 Willie Griffin, LT 53 Broderick Thomas, LOLB 37 Reggie Cooper, SS 1989 19 Mike Murray, MG 36 Pat Tyrance, WLB 38 Reggie Cooper, SS 1991 25 Pat Engelbert, MG 28 Mike Anderson, WLB 35 Steve Carmer, SS	1700		,	40	Jiminy Williams, EE	40	Russen Gary, 5					
1982 38 Jeff Merrell, MG 53 Steve McWhirter, SLB 34 Bret Clark, S 1983 26 Rob Stuckey, RT 64 Mike Knox, WLB 37 Bret Clark, S 1984 26 Ken Shead, MG 58 Marc Munford, WLB 30 Bret Clark, S 1985 43 Jim Skow, RT 43 Marc Munford, WLB 26 Chris Carr, S 1986 31 Danny Noonan, MG 49 Marc Munford, WLB 38 Charles Fryar, RCB 1987 36 Neil Smith, LT 41 Broderick Thomas, LE 26 Mark Blazek, S 1988 35 Willie Griffin, LT 53 Broderick Thomas, LOLB 37 Reggie Cooper, SS 1989 19 Mike Murray, MG 36 Pat Tyrance, WLB 36 Reggie Cooper, SS 1990 23 Kenny Walker, RT 41 Pat Tyrance, WLB 35 Steve Carmer, SS 1991 25 Pat Engelbert, MG 28 Mike Anderson, WLB 35 Steve Carmer, SS	1981			59	Steve Damkroger SLR	3.4	leff Kreici S					
1983 26 Rob Stuckey, RT 64 MikeKnox, WLB 37 Bret Clark, S 1984 26 Mark Tranmer, MG 58 Marc Munford, WLB 30 Bret Clark, S 1985 43 Jim Skow, RT 43 Marc Munford, WLB 26 Chris Carr, S 1986 31 Danny Noonan, MG 49 Marc Munford, WLB 38 Charles Fryar, RCB 1987 36 Neil Smith, LT 41 Broderick Thomas, LE 26 Mark Blazek, S 1988 35 Willie Griffin, LT 53 Broderick Thomas, LOLB 37 Reggie Cooper, SS 35 Lawrence Pete, MG Mike Murray, MG 36 Pat Tyrance, WLB 36 Reggie Cooper, SS 1990 33 Kenny Walker, RT 41 Pat Tyrance, WLB 36 Reggie Cooper, SS 1991 25 Pat Engelbert, MG 28 Mike Anderson, WLB 35 Steve Carmer, SS 1992 29 John Parrella, LT 35 Travis Hill, LOLB 31 Steve Carmer, SS <th></th> <th></th> <th></th> <th></th> <th></th> <th></th> <th></th>												
26 Mark Tranmer, MG 1984 26 Ken Shead, MG 58 Marc Munford, WLB 30 Bret Clark, S 1985 43 Jim Skow, RT 43 Marc Munford, WLB 26 Chris Carr, S 1986 31 Danny Noonan, MG 49 Marc Munford, WLB 38 Charles Fryar, RCB 1987 36 Neil Smith, LT 41 Broderick Thomas, LE 26 Mark Blazek, S 1988 35 Willie Griffin, LT 53 Broderick Thomas, LOLB 37 Reggie Cooper, SS 1989 19 Mike Murray, MG 36 Pat Tyrance, WLB 38 Reggie Cooper, SS 1990 33 Kenny Walker, RT 41 Pat Tyrance, WLB 36 Reggie Cooper, SS 1991 25 Pat Engelbert, MG 28 Mike Anderson, WLB 35 Steve Carmer, SS 1992 29 John Parrella, LT 35 Travis Hill, LOLB 31 Steve Carmer, SS 1993 19 Terry Connealy, NT 47 Trev Alberts, ROLB 4												
1984 26 Ken Shead, MG 58 Marc Munford, WLB 30 Bret Clark, S 1985 43 Jim Skow, RT 43 Marc Munford, WLB 26 Chris Carr, S 1986 31 Danny Noonan, MG 49 Marc Munford, WLB 38 Charles Fryar, RCB 1987 36 Neil Smith, LT 41 Broderick Thomas, LE 26 Mark Blazek, S 1988 35 Willie Griffin, LT 53 Broderick Thomas, LOLB 37 Reggie Cooper, SS 1989 19 Mike Murray, MG 36 Pat Tyrance, WLB 38 Reggie Cooper, SS 1990 33 Kenny Walker, RT 41 Pat Tyrance, WLB 36 Reggie Cooper, SS 1991 25 Pat Engelbert, MG 28 Mike Anderson, WLB 35 Steve Carmer, SS 1992 29 John Parrella, LT 35 Travis Hill, LOLB 31 Steve Carmer, SS 1993 19 Terry Connealy, NT 47 Trev Alberts, ROLB 43 Toby Wright, SS												
1985 43 Jim Skow, RT 43 Marc Munford, WLB 26 Chris Carr, S 1986 31 Danny Noonan, MG 49 Marc Munford, WLB 38 Charles Fryar, RCB 1987 36 Neil Smith, LT 41 Broderick Thomas, LE 26 Mark Blazek, S 1988 35 Willie Griffin, LT 53 Broderick Thomas, LOLB 37 Reggie Cooper, SS 1989 19 Mike Murray, MG 36 Pat Tyrance, WLB 36 Reggie Cooper, SS 1990 33 Kenny Walker, RT 41 Pat Tyrance, WLB 36 Reggie Cooper, SS 1991 25 Pat Engelbert, MG 28 Mike Anderson, WLB 35 Steve Carmer, SS 1992 29 John Parrella, LT 35 Travis Hill, LOLB 31 Steve Carmer, SS 1993 19 Terry Connealy, NT 47 Trev Alberts, ROLB 43 Toby Wright, SS 1994 32 Christian Peter, DT 41 Ed Stewart, WLB 41 KareemMoss, ROV <th>1984</th> <th></th> <th></th> <th>58</th> <th>Marc Munford, WLB</th> <th>30</th> <th>Bret Clark, S</th>	1984			58	Marc Munford, WLB	30	Bret Clark, S					
1987 36 Neil Śmith, LT 41 Broderick Thomas, LE 26 Mark Blazek, S 1988 35 Willie Griffin, LT 53 Broderick Thomas, LOLB 37 Reggie Cooper, SS 1989 19 Mike Murray, MG 36 Pat Tyrance, WLB 38 Reggie Cooper, SS 1990 33 Kenny Walker, RT 41 Pat Tyrance, WLB 36 Reggie Cooper, SS 1991 25 Pat Engelbert, MG 28 Mike Anderson, WLB 35 Steve Carmer, SS 1992 29 John Parrella, LT 35 Travis Hill, LOLB 31 Steve Carmer, SS 1993 19 Terry Connealy, NT 47 Trev Alberts, ROLB 43 Toby Wright, SS 1994 32 Christian Peter, DT 41 Ed Stewart, WLB 41 KareemMoss, ROV 1995 12 Christian Peter, DT 27 Terrell Farley, WLB 27 Mike Minter, ROV 1996 17 Jason Peter, DT 36 Jamel Williams, SLB 22 Eric Stokes, FS <th>1985</th> <th>43</th> <th>Jim Skow, RT</th> <th>43</th> <th></th> <th>26</th> <th></th>	1985	43	Jim Skow, RT	43		26						
1988 35 Willie Griffin, LT 53 Broderick Thomas, LOLB 37 Reggie Cooper, SS 1989 19 Mike Murray, MG 36 Pat Tyrance, WLB 38 Reggie Cooper, SS 1990 33 Kenny Walker, RT 41 Pat Tyrance, WLB 36 Reggie Cooper, SS 1991 25 Pat Engelbert, MG 28 Mike Anderson, WLB 35 Steve Carmer, SS 1992 29 John Parrella, LT 35 Travis Hill, LOLB 31 Steve Carmer, SS 1993 19 Terry Connealy, NT 47 Trev Alberts, ROLB 43 Toby Wright, SS 1994 32 Christian Peter, DT 41 Ed Stewart, WLB 41 KareemMoss, ROV 1995 12 Christian Peter, DT 27 Terrell Farley, WLB 27 Mike Minter, ROV 1996 17 Jason Peter, DT 28 Grant Wistrom, RE 36 Mike Brown, ROV 1998 16 Loran Kaiser, DT 32 Carlos Polk, MLB 37 Mike Brown, ROV	1986	31	Danny Noonan, MG	49	Marc Munford, WLB	38	Charles Fryar, RCB					
35	1987	36	Neil Smith, LT	41	Broderick Thomas, LE	26	Mark Blazek, S					
1989 19 Mike Murray, MG 36 Pat Tyrance, WLB 38 Reggie Cooper, SS 1990 33 Kenny Walker, RT 41 Pat Tyrance, WLB 36 Reggie Cooper, SS 1991 25 Pat Engelbert, MG 28 Mike Anderson, WLB 35 Steve Carmer, SS 1992 29 John Parrella, LT 35 Travis Hill, LOLB 31 Steve Carmer, SS 1993 19 Terry Connealy, NT 47 Trev Alberts, ROLB 43 Toby Wright, SS 1994 32 Christian Peter, DT 41 Ed Stewart, WLB 41 KareemMoss, ROV 1995 12 Christian Peter, DT 27 Terrell Farley, WLB 27 Mike Minter, ROV 1996 17 Jason Peter, DT 28 Grant Wilstom, RLB 22 Eric Stokes, FS 1997 22 Jason Peter, DT 28 Grant Wistom, RUB 37 Mike Brown, ROV 1998 16 Loran Kaiser, DT 33 Eric Johnson, WLB 37 Mike Brown, ROV	1988	35	Willie Griffin, LT	53	Broderick Thomas, LOLB	37	Reggie Cooper, SS					
1990 33 Kenny Walker, RT 41 Pat Tyrance, WLB 36 Reggie Cooper, SS 1991 25 Pat Engelbert, MG 28 Mike Anderson, WLB 35 Steve Carmer, SS 1992 29 John Parrella, LT 35 Travis Hill, LOLB 31 Steve Carmer, SS 1993 19 Terry Connealy, NT 47 Trev Alberts, ROLB 43 Toby Wright, SS 1994 32 Christian Peter, DT 41 Ed Stewart, WLB 41 KareemMoss, ROV 1995 12 Christian Peter, DT 27 Terrell Farley, WLB 27 Mike Minter, ROV 1996 17 Jason Peter, DT 36 Jamel Williams, SLB 22 Eric Stokes, FS 1997 22 Jason Peter, DT 28 Grant Wistrom, RE 36 Mike Brown, ROV 1998 16 Loran Kaiser, DT 33 Eric Johnson, WLB 37 Mike Brown, ROV 1999 23 Steve Warren, DT 32 Carlos Polk, MLB 36 Mike Brown, ROV												
1991 25 Pat Engelbert, MG 28 Mike Anderson, WLB 28 35 Steve Carmer, SS 1992 29 John Parrella, LT 35 Travis Hill, LOLB 31 Steve Carmer, SS 1993 19 Terry Connealy, NT 47 Trev Alberts, ROLB 43 Toby Wright, SS 1994 32 Christian Peter, DT 41 Ed Stewart, WLB 41 KareemMoss, ROV 1995 12 Christian Peter, DT 27 Terrell Farley, WLB 27 Mike Minter, ROV 1996 17 Jason Peter, DT 36 Jamel Williams, SLB 22 Eric Stokes, FS 1997 22 Jason Peter, DT 28 Grant Wistrom, RE 36 Mike Brown, ROV 1998 16 Loran Kaiser, DT 33 Eric Johnson, WLB 37 Mike Brown, ROV 1999 23 Steve Warren, DT 32 Carlos Polk, MLB 36 Mike Brown, ROV 2000 19 Jason Lohr, NT 40 Carlos Polk, MLB 33 Keyuo Craver, LCB <th></th> <th></th> <th></th> <th></th> <th></th> <th>38</th> <th></th>						38						
1992 29 John Parrella, LT 35 Travis Hill, LOLB 31 Steve Carmer, SS 1993 19 Terry Connealy, NT 47 Trev Alberts, ROLB 43 Toby Wright, SS 1994 32 Christian Peter, DT 41 Ed Stewart, WLB 41 KareemMoss, ROV 1995 12 Christian Peter, DT 27 Terrell Farley, WLB 27 Mike Minter, ROV 1996 17 Jason Peter, DT 36 Jamel Williams, SLB 22 Eric Stokes, FS 1997 22 Jason Peter, DT 28 Grant Wistrom, RE 36 Mike Brown, ROV 1998 16 Loran Kaiser, DT 33 Eric Johnson, WLB 37 Mike Brown, ROV 1999 23 Steve Warren, DT 32 Carlos Polk, MLB 56 Mike Brown, ROV 1999 24 Jason Lohr, NT 40 Carlos Polk, MLB 33 Keyuo Craver, LCB 2001 16 Jeremy Slechta, DT 27 Jamie Burrow, MLB 35 Keyuo Craver, LCB 2004 2006 2007 2007 2007 2008 2008 2009 20												
1992 29 John Parrella, LT 35 Travis Hill, LOLB 31 Steve Carmer, SS 1993 19 Terry Connealy, NT 47 Trev Alberts, ROLB 43 Toby Wright, SS 1994 32 Christian Peter, DT 41 EdStewart, WLB 41 KareemMoss, ROV 1995 12 Christian Peter, DT 27 Terrell Farley, WLB 27 Mike Minter, ROV 1996 17 Jason Peter, DT 28 Grant Wistrom, RE 36 Mike Brown, ROV 1998 16 Loran Kaiser, DT 32 Carlos Polk, MLB 37 Mike Brown, ROV 1999 23 Steve Warren, DT 32 Carlos Polk, MLB 56 Mike Brown, ROV 2000 19 Jason Lohr, NT 40 Carlos Polk, MLB 33 Keyuo Craver, LCB 2001 16 Jeremy Slechta, DT 27 Jamie Burrow, MLB 35 Keyuo Craver, LCB	1991	25	Pat Engelbert, MG			35	Steve Carmer, SS					
1993 19 Terry Connealy, NT 47 Trev Alberts, ROLB 43 Toby Wright, SS 1994 32 Christian Peter, DT 41 Ed Stewart, WLB 41 KareemMoss, ROV 1995 12 Christian Peter, DT 27 Terrell Farley, WLB 27 Mike Minter, ROV 1996 17 Jason Peter, DT 36 Jamel Williams, SLB 22 Eric Stokes, FS 1997 22 Jason Peter, DT 28 Grant Wistrom, RE 36 Mike Brown, ROV 1998 16 Loran Kaiser, DT 33 Eric Johnson, WLB 37 Mike Brown, ROV 1999 23 Steve Warren, DT 32 Carlos Polk, MLB 56 Mike Brown, ROV 2000 19 Jason Lohr, NT 40 Carlos Polk, MLB 33 Keyuo Craver, LCB 2001 16 Jeremy Slechta, DT 27 Jamie Burrow, MLB 35 Keyuo Craver, LCB												
1994 32 Christian Peter, DT 41 Ed Stewart, WLB 41 KareemMoss, ROV 1995 12 Christian Peter, DT 27 Terrell Farley, WLB 27 Mike Minter, ROV 1996 17 Jason Peter, DT 36 Jamel Williams, SLB 22 Eric Stokes, FS 1997 22 Jason Peter, DT 28 Grant Wistrom, RE 36 Mike Brown, ROV 1998 16 Loran Kaiser, DT 33 Eric Johnson, WLB 37 Mike Brown, ROV 1999 23 Steve Warren, DT 32 Carlos Polk, MLB 56 Mike Brown, ROV 2000 19 Jason Lohr, NT 40 Carlos Polk, MLB 33 Keyuo Craver, LCB 2001 16 Jeremy Slechta, DT 27 Jamie Burrow, MLB 35 Keyuo Craver, LCB												
1995 12 Christian Peter, DT 27 Terrell Farley, WLB 27 Mike Minter, ROV 1996 17 Jason Peter, DT 36 Jamel Williams, SLB 22 Eric Stokes, FS 1997 22 Jason Peter, DT 28 Grant Wistrom, RE 36 Mike Brown, ROV 1998 16 Loran Kaiser, DT 33 Eric Johnson, WLB 37 Mike Brown, ROV 1999 23 Steve Warren, DT 32 Carlos Polk, MLB 56 Mike Brown, ROV 2000 19 Jason Lohr, NT 40 Carlos Polk, MLB 33 Keyuo Craver, LCB 2001 16 Jeremy Slechta, DT 27 Jamie Burrow, MLB 35 Keyuo Craver, LCB												
1996 17 Jason Peter, DT 36 Jamel Williams, SLB 22 Eric Stokes, FS 1997 22 Jason Peter, DT 28 Grant Wistrom, RE 36 Mike Brown, ROV 1998 16 Loran Kaiser, DT 33 Eric Johnson, WLB 37 Mike Brown, ROV 1999 23 Steve Warren, DT 32 Carlos Polk, MLB 56 Mike Brown, ROV 2000 19 Jason Lohr, NT 40 Carlos Polk, MLB 33 Keyuo Craver, LCB 2001 16 Jeremy Slechta, DT 27 Jamie Burrow, MLB 35 Keyuo Craver, LCB												
1997 22 Jason Peter, DT 28 Grant Wistrom, RE 36 Mike Brown, ROV 1998 16 Loran Kaiser, DT 33 Eric Johnson, WLB 37 Mike Brown, ROV 1999 23 Steve Warren, DT 32 Carlos Polk, MLB 56 Mike Brown, ROV 2000 19 Jason Lohr, NT 40 Carlos Polk, MLB 33 Keyuo Craver, LCB 2001 16 Jeremy Slechta, DT 27 Jamie Burrow, MLB 35 Keyuo Craver, LCB												
1998 1 6 Loran Kaisér, DT 33 Éric Johnson, WLB 37 Mike Brown, RÓV 1999 2 3 Steve Warren, DT 32 Carlos Polk, MLB 56 Mike Brown, RÓV 2000 19 Jason Lohr, NT 40 Carlos Polk, MLB 33 Keyuo Craver, LCB 2001 16 Jeremy Slechta, DT 27 Jamie Burrow, MLB 35 Keyuo Craver, LCB			,		,							
1999 23 Steve Warren, DT 32 Carlos Polk, MLB 56 Mike Brown, ROV 2000 19 Jason Lohr, NT 40 Carlos Polk, MLB 33 Keyuo Craver, LCB 2001 16 Jeremy Slechta, DT 27 Jamie Burrow, MLB 35 Keyuo Craver, LCB												
2000 19 Jason Lohr, NT 40 Carlos Polk, MLB 33 Keyuo Craver, LCB 2001 16 Jeremy Slechta, DT 27 Jamie Burrow, MLB 35 Keyuo Craver, LCB			· · · · · · · · · · · · · · · · · · ·		*		,					
2001 16 Jeremy Slechta, DT 27 Jamie Burrow, MLB 35 Keyuo Craver, LCB												
27 Chris Kelsay RE	2001	10	Jeremy Sicenta, D1	27	Chris Kelsay, RE	33	Meyuo Ciavei, LCD					
2002 21 Ryon Bingham, NT 38 Demorrio Williams, WLB 44 Philip Bland, FS	2002	21	Ryon Bingham, NT			44	Philip Bland, FS					



Broderick Thomas (1986)

Fumble Recoveries

Year	No.	<u>Leader</u>
1965	3	Ivan Zimmer, RE
1966	2	five players
1967	3	Mike Wynn, LE
1968	3	Sherwin Jarmon, RE
	3	Bob Liggett, LT
1969	3	Pat Morell, SLB
1970	4	Larry Jacobson, LT
1971	3	John Adkins, LE
1972*	3	Joe Blahak, LCB
	3	Dave Mason, M
1973	4	Ron Pruitt, LT
1974	3	three players
1975*	5	Dave Butterfield, LCB
1976	3	four players
1977	2	three players
1978	3	Derrie Nelson, LE
1979	2	three players
1980	3	Toby Williams, LT
1981	3	Brent Evans, SLB
	3	Tony Felici, RE
1982	2	Steve Damkroger, SLB
	3 2 2 2	Allen Lyday, LCB
1983	2	Scott Strasburger, RE
1984	3	Bret Clark, S
1985	2	four players
1986	6	Broderick Thomas, LE
1987	2	Jeff Jamrog, RE
	2 2	Jon Marco, LE
1988	2	three players
1989	2	Mike Petko, SLB
1990	3	Travis Hill, LOLB
1991	3 2 2 3	Trev Alberts, ROLB
1992	2	John Parrella, LT
	2	Troy Branch, WLB
1993		Tyrone Williams, CB
1994	1	four players
1995	2	Jared Tomich, OLB
	2	Tony Veland, FS
1996	1	nine players
1997	2 2	three players
1998		Loran Kaiser, DT
1999	2	three players
2000	1	five players
2001	1	seven players
2002*	1	eight players
*Bowl	stats, if	any, are included.

Nebraska's Longest Team Streaks

(Includes Bowl Games)

Winning Streak

<u>k. Wins</u>	Ended By
26, 1994-96	Arizona State, 19-0, Sept. 21, 1996, at Tempe
24, 1901-04	Colorado, 6-0, Oct. 8, 1904, at Boulder
23, 1970-71	UCLA, 20-17, Sept. 9, 1972, at Los Angeles
22, 1982-83	Miami, 31-30, Jan. 2, 1984, at Miami
	(Orange Bowl)
19, 1914-16	Kansas, 7-3, Nov. 18, 1916, in Lincoln
19, 1996-98	Texas A&M, 28-21, Oct. 10, 1998 at Coll. Station
16, 1963-64	Oklahoma, 17-7, Nov. 21, 1964, at Norman
14, 1912-14	South Dakota, 0-0, Oct. 10, 1914, in Lincoln
13, 1999-2000	Oklahoma, 31-14, Oct. 28, 2000, at Norman
13, 2000-01	Colorado, 62-36, Nov. 23, 2001, at Boulder
. 11, 1974-75	Oklahoma, 35-10, Nov. 22, 1974, at Norman
11, 1993	Florida State, 18-16, Jan. 1, 1994, at Miami
	(Orange Bowl)
	26, 1994-96 24, 1901-04 23, 1970-71 22, 1982-83 19, 1914-16 19, 1996-98 16, 1963-64 14, 1912-14 13, 1999-2000 13, 2000-01 11, 1974-75

Unbeaten Streak

Rk	. <u>Unbeaten</u>	Ended By
1.	34, 1912-16	Kansas, 7-3, Nov. 18, 1916, in Lincoln
2.	32, 1969-72	UCLA, 20-17, Sept. 9, 1972, at Los Angeles
3.	13, 1932-33	Pittsburgh, 6-0, Nov. 18, 1933, at Pittsburgh

Losing Streak

Rk. Losses	Ended Against
1. 7, 1942-43	Kansas, 7-6, Oct. 23, 1943, in Lincoln
7, 1957	Penn State, 14-7, Sept. 28, 1958, in Lincoln
3. 6, 1944-45	Kansas, 27-13, Nov. 3, 1945, in Lincoln
4. 5, four times	Most recently in 1958
8. 4, eight times	Most recently in 1961

Winless Streak

Kk	<u>. Non-Wins</u>	Ended Against
1.	7, 1918-19	Missouri, 12-5, Nov. 8, 1919, at Columbia
2.	6, 1952-53	Miami, 20-16, Oct. 17, 1953, in Lincoln
3.	5, twice	Most recently in 1938
	,	3

Miscellaneous Streaks

Most Consecutive Home Sellouts (255)

Nov. 3, 1962-present (NCAA record)

Most Consecutive .500 or Better Seasons (41)

1962-present

Most Consecutive Winning Regular Seasons (41)

1962-present

Most Consecutive Winning Seasons (40)

1962-2002

Most Consecutive Nine-Win Seasons (33)

1969-2002 (NCAA record)

Most Consecutive Bowl Appearances (34)

1969-present (NCAA record)

Most Consecutive Games Scored In (233)

Jan. 1, 1974-Nov. 29, 1991 (ended vs. Miami, 22-0, Jan. 1, 1992)

Most Consecutive Home Games Scored In (220)

Sept. 20, 1969-present (last shut out by Kansas State, 12-0, Nov. 9, 1968)

Most Consecutive Home Victories (47)

Oct. 19, 1991-Oct. 24, 1998 (ended vs. Texas, 20-16, Oct. 31, 1998) Fifth-longest in NCAA history

Most Consecutive Games Unbeaten (34)

Oct. 28, 1912-Nov. 4, 1916 (ended vs. Kansas, 7-3, Nov. 18, 1916)

Most Consecutive Road Victories (12)

Aug. 28, 1994-Jan. 2, 1996 (ended at Arizona State, 19-0, Sept. 21, 1996)

Most Consecutive Regular-Season Road Victories (16)

Nov. 27, 1992-Nov. 11, 1995 (ended at Arizona State, 19-0, Sept. 21, 1996)

Most Consecutive Regular-Season True Away Victories (14)*

Nov. 27, 1992-Nov. 11, 1995 (ended at Arizona State, 19-0, Sept. 21, 1996) *excludes a win over Kansas State in Tokyo and a win over West Virginia in East Rutherford, N.J.

Most Consecutive Bowl Victories (6)

Dec. 20, 1969 Sun Bowl-Dec. 31, 1974 Sugar Bowl (ended by Arizona State, 17-14, in Dec. 26, 1975 Fiesta Bowl)

Consecutive Homecoming Victories (34)

Nov. 8, 1969-present (last lost to Kansas State, 12-0, Nov. 9, 1968)

Consecutive Season-Opening Victories (17)

Sept. 6, 1986 vs. Florida State (34-17)-present (last lost to Florida State, 17-13, in Lincoln, Sept. 7, 1985)

Consecutive Regular-Season Conference Victories (40)

Nov. 27, 1992-Oct. 3, 1998 (ended at Texas A&M, 28-21, Oct. 10, 1998)

Most Consecutive Losses (7)

Nov. 7, 1942-Oct. 16, 1943 (ended vs. Kansas, 7-6, Oct. 23, 1943); Oct. 12-Nov. 23, 1957 (ended vs. Penn State, 14-7, Sept. 20, 1958)

Most Consecutive Home Losses (6)

Nov. 17, 1956-Nov. 23, 1957 (ended vs. Penn State, 14-7, Sept. 20, 1958)

Most Consecutive Road Losses (8)

Sept. 30, 1944-Oct. 27, 1945 (ended at Kansas State, 24-0, Nov. 10, 1945) Oct. 12, 1957-Nov. 22, 1958 (ended at Minnesota, 32-12, Sept. 26, 1959)

Most Consecutive Bowl Losses (7)

Jan. 1, 1988 Fiesta Bowl-Jan. 1, 1993 Orange Bowl (ended vs. Miami, 24-17, Jan. 1, 1994 Orange Bowl)

Most Consecutive Conference Losses (7)

Oct. 11, 1958-Oct. 24, 1959 (ended vs. Oklahoma, 25-21, Oct. 31, 1959)

Most Consecutive Shutouts (14)

Sept. 27, 1902-Oct. 24, 1903 (ended at Iowa, 17-6, Oct. 31, 1903)

Most Consecutive Games Shut Out (4)

Nov. 14, 1942-Oct. 2, 1943 (ended vs. Indiana, 13-54, Oct. 9, 1943)

Annual Team Offensive Statistics

Totals do not include bowl games 1946-2001; NCAA began including bowl games in statistics in 2002; Top 15 national rankings in (); NCAA leaders in bold.

		First	Total Off.	Total Off.	Rush	Rush	Pass	Pass	3 17	Avg.
Year	Games	Downs	Avg.	Yards	Avg.	Yards	Avg.	Yards	'Cakes	Points
1946	9	8.4	192.8	1,735	131.4	1,183	61.3	552		14.0
1947	9	6.2	141.7	1,275	102.0	918	39.7	357		8.1
1948	10	10.3	222.9	2,229	100.6	1,006	122.3*	1,223		15.2
1949	9	9.3	225.4	2,029	153.1	1,378	72.3	651		13.8
1950	9	18.8	407.3 (9)	3,666	321.6 (3)	2,894	85.8	772		29.7
1951	10	12.0	232.1	2,321	128.7	1,287	103.4	1,034		12.1
1952	10	16.7	329.1	3,291	250.4 (12)	2,504	78.7	787		17.3
1953	10	12.7	239.7	2,397	162.5	1,625	77.2	772		11.9
1954	10	15.3	335.7	3,357	265.6 (10)	2,656	70.1	701		22.6
1955	10	13.1	237.9	2,379	163.2	1,632	74.7	747		12.7
1956	10	13.7	255.7	2,557	201.2	2,012	54.5	545		12.5
1957	10	11.3	195.3	1,953	152.5	1,525	42.8	428		6.7
1958	10	9.0	154.8	1,548	113.5	1,442	41.3	1,135		7.1
1959	10	11.6	187.5	1,875	148.0	1,480	39.5	395 321		10.8
1960 1961	10 10	9.6 10.6	181.2 205.5	1,812	149.1 140.4	1,491	32.1 65.1	651		9.5 11.9
1961	10	18.7	347.5 (11)	2,055 3,475	245.5 (9)	1,404 2,455	102.0	1,020		25.7 (12)
1963	10	18.5	347.4* (8)	3,474	262.4* (1)	2,433	85.0	850		26.0* (5)
1964	10	18.6	348.5* (6)	3,485	226.5 (6)	2,265	122.0*	1,220		24.9* (7)
1965	10	20.4	404.0* (2)	4,040	290.0* (1)	2,900	114.0	1,140		32.1* (2)
1966	10	18.8	318.8*	3,188	192.4*	1,984	120.4	1,204		21.6
1967	10	17.2	317.1	3,171	162.5	1,625	154.7*	1,547		12.7
1968	10	16.3	279.2	2,792	150.2	1,502	129.0	1,290		15.5
1969	10	21.1	371.8	3,718	172.3	2,088	199.5	1,995		20.9
1970	11	22.8	421.3 (11)	4,634	232.2	2,554	189.1	2,080		37.2* (2)
1971	12	23.3	437.7 (8)	5,252	258.3	3,100	179.3*	2,152		39.1 (3)
1972	11	24.1	441.5 (3)	4,857	220.5	2,426	221.0*(8)	2,431		41.9* (2)
1973	11	20.5	396.0	4,356	225.4	2,479	170.6	1,877		26.1
1974	11	21.7	412.0 (7)	4,514	259.8	2,840	152.2*	1,674		32.7 (6)
1975	11	23.0	406.2 (13)	4,468	247.8	2,726	158.4	1,742		32.1* (6)
1976	12	21.4	407.8 (10)	4,894	219.8	2,638	188.0*	2,256		32.4 (5)
1977	11	21.5	415.4* (13)	4,569	302.5 (7)	3,328	112.8	1,241		26.7
1978	11	25.6	501.4* (1)	5,519	337.7 (2)	3,719	163.6	1,800		38.2 (2)
1979	11	24.9	464.8* (5)	5,113	345.1 (3)	3,796	119.7	1,317		33.3 (7)
1980	11	26.6	506.9* (2)	5,576	378.3* (1)	4,161	128.6	1,415		39.9* (2)
1981 1982	11 12	22.7 27.4	437.5* (6) 518.6*(1)	4,812 6,223	330.5 (2) 394.3* (1)	3,635 4,732	107.0 124.3	1,177 1,491		31.7* (8) 41.1* (1)
1983	12	26.5	546.7* (2)	6,560	401.7* (1)	4,732	145.0	1,740		52.0* (1)
1984	11	22.3	427.5* (12)	4,703	311.1* (3)	3,422	116.5	1,281		32.6* (6)
1985	11	21.6	472.5* (2)	5,197	374.3* (1)	4,117	98.2	1,080		36.2* (5)
1986	11	22.5	403.1	4,434	305.5 (2)	3,360	97.6	1,074		37.8 (3)
1987	11	24.2	489.0 (2)	5,379	373.5 (3)	4,108	115.5	1,271		38.5 (3)
1988	12	24.3	477.9 (7)	5,735	382.3* (1)	4,588	95.6	1,147		39.5 (6)
1989	11	24.7	513.3* (3)	5,646	375.3* (1)	4,128	138.0	1,518		44.7* (2)
1990	11	22.3	444.4* (13)	4,888	340.0* (2)	3,740	104.4	1,148		37.5* (6)
1991	11	24.6	506.5* (3)	5,571	353.2* (1)	3,885	153.3	1,686		41.3* (3)
1992	11	22.2	438.2 (11)	4,820	328.2* (1)	3,610	110.0	1,210		38.8* (2)
1993	11	21.7	425.0 (23)	4,675	287.9* (3)	3,167	137.1	1,508		38.3* (5)
1994	12	24.4	477.8 (5)	5,734	340.0* (1)	4,080	137.8	1,654		36.3* (6)
1995	11	27.1	556.3* (2)	6,119	399.8* (1)	4,398	156.5	1,721		52.4* (1)
1996	12	22.8	422.4	5,069	291.9* (4)	3,503	130.5	1,566	607	42.7* (4)
1997	12	26.0	513.7* (1)	6,164	392.6* (1)	4,711	121.1	1,453	807	47.1* (1)
1998	12	21.3	384.9	4,619	253.8* (6)	3,045	131.2	1,574	588	31.9 (12)
1999	12	18.6	392.2	4,706	265.9 (4)	3,191	126.3	1,515	611	34.3 (12)
2000 2001	11 12	22.9 22.4	459.9* (6) 451.2* (12)	5,059	349.3* (1) 314.7* (1)	3,842 3,776	110.6 136.5	1,217 1,638	722 780	41.5* (4)
2001	12 14	22.4 18.7	451.2* (12) 373.1* (4)	5,414 5,224	268.7 (4)	3,776	136.5	1,638	780 731	37.4 (7) 27.4
4004	14	10./	313.1' (4)	3,444	200.7 (4)	3,702	104.4	1,402	/31	41.4

^{*}Led conference. **Note:** Conference rankings unavailable for first downs, scoring, punt returns, kickoff returns and penalties. Conference pass defense rankings based on efficiency, not yards per game, starting in 1990.

Annual Team Offensive Statistics

	Total			NU Punt	NU Net	PR	KOR	Fu	nbles		Tot.	NU	NU
<u>Year</u>	Points		FGM-FGA	Avg.	Punt Avg.	Avg.	Avg.	Fumbles	Lost	Int.		Margin I	Pen./Yds.
1946	126	19	0-0	34.6	29.9	12.6	16.6	19	10	11	21	+9	54/440
1947	73	11	0-0	39.2	31.7	10.0	15.9	27	14	16	30	-8	49/428
1948	152	21	0-0	34.8	32.2	12.6	18.2	26	14	14	28	+6	73/585
1949	124	19	0-0	32.4		15.6 (13)	20.8	18	9	10	19	+15	79/550
1950	265	40	0-0	36.3	31.9	10.9	18.9	23	11 18	7	18	+12	49/365
1951 1952	121 173	18 25	0-0 1-1	36.2 35.7	30.8 30.5	10.2 11.6	19.6 23.5 (5)	31 34	18	19 14	37 32	-5 -3	67/419 56/559
1952	119	17	2-2	30.3	26.2	7.6	15.8	24	18	6	24	-3 +5	35/250
1954	226	34	1-1	36.7	32.0	10.3	19.0	45	26	10	36	-3	50/499
1955	127	18	3-3	35.0	29.1	7.4	16.6	34	19	9	28	even	54/396
1956	125	18	2-2	36.1	30.4	12.6	18.4	38	21	11	32	even	36/368
1957	67	10	1-1	36.6	29.7	7.7	17.7	42	18	18	36	-2	36/255
1958	71	10	1-1	38.2 (12)	35.1	14.0 (8)	20.5	33	13	12	25	-4	48/378
1959	108	15	3-3	35.5	32.7	11.2	19.7	26	14	12	26	-2	36/321
1960	95	13	2-2	37.6	36.0	17.4 (3)	18.8	31	18	8	26	-3	33/324
1961	119	17	3-3	38.2	35.1	7.7	14.8	21	10	6	16	+12	44/473
1962	257	37	0-0	36.2	32.7	7.8	20.0	32	15	10	25	-6	49/428
1963	260	36	3-3	33.3	NA	7.9	15.9	31	15	7	22	+6	50/480
1964	249	36	0-1	33.3	29.2	8.7	22.3	26	10	13	23	-1	56/532
1965	321	45	3-6	34.9	30.5	13.4	20.2	30	13	12	25	+8	55/496
1966	216	30	5-8	38.5	35.4	10.8	18.9	29	18	9	27	+5	45/429
1967	127	16	6-11	35.1	35.4	7.6	17.7	46	25	15	40	-18	42/475
1968	155	20	6-12	36.8	34.7	8.1	17.4	33	20	11	31	-10	46/428
1969	209	27	7-23	37.3	32.5	8.6	18.4	32	16	13	29	+6	44/327
1970	411	55	8-13	38.7	35.9	12.2	22.0	29	18	10	28	+17	72/683
1971	469	65	5-10	36.9		15.6 (4)	21.9	21	15	6	21	+26	60/634
1972	461	64	6-14	39.5	35.7	15.7 (2)	19.1	26	20	20	40	- 4	45/442
1973	287	39	7-12	40.3	36.6	10.4	17.6	29	16	15	31	+1	51/497
1974	360	49	6-14	37.1	36.9	10.4	18.7	34	18	11	29	+6	39/359
1975	353	46	11-18	39.9 (9)	39.3	7.4	22.3	29	15	5	20	+14	60/620
1976 1977	389 294	52 37	11-18 12-18	40.8 (11) 41.1	39.6 38.6	7.0 6.8	20.1 17.6	34 29	26 20	13 9	39 29	+4 +1	56/579 57/558
1977	421	56	10-18	39.2	37.1	13.0 (4)	18.7	34	20	8	28	+1+6	55/554
1979	366	48	12-16	39.2	37.1	5.7	20.9	33	21	8	29	+1	62/633
1980	435	60	5-10	35.7	34.1	8.1	24.6 (7)	44	21	6	27	+8	59/603
1981	349	45	11-19	42.6 (6)	40.7	11.9 (6)	22.5 (12)	43	24	11	35	+7	58/567
1982	493	68	8-13	37.1	34.8	15.5 (2)	20.5	34	18	4	22	+9	64/539
1983	624	89	3-4	40.6	38.9	9.6	18.8	44	15	6	21	+15	63/561
1984	359	49	5-12	40.3	38.4	12.3 (4)	23.3 (6)	43	24	9	33	-5	55/503
1985	398	50	15-24	41.7 (9)	39.9	8.4	26.4 (2)	42	20	11	31	+6	33/278
1986	416	55	10-13	39.7	37.5	14.6 (2)	19.5	33	17	10	27	+1	76/657
1987	423	58	6-8	37.6	34.7	11.4 (13)	20.6	32	19	11	30	even	73/616
1988	474	64	9-13	40.6	36.5	11.3 (9)	20.0	25	12	9	21	+4	82/702
1989	492	65	10-13	38.5	32.5	11.9	19.7	32	14	3	17	+14	71/634
1990	413	53	14-19	40.4 (9)		13.6 (8)	27.8 (1)	29	13	12	25	+8	49/458
1991	454	61	11-18	41.0	34.9	8.6	19.7	16	9	8	17	+14	53/455
1992	427	58	7-10	43.2	41.7 (1)	11.4	20.7	20	5	7	12	+18	74/612
1993	421	58	6-11	41.2	39.3 (6)	9.1	20.5	17	10	6	16	+3	59/494
1994	435	59	7-14	42.6	41.2 (2)	8.6	22.8 (13)	27	13	7	20	+1	76/670
1995	574	77	13-16	38.6	38.1 (17)	11.0	21.0	28	9	6	15	+13	47/434
1996	512	68	12-19	43.9	41.0 (8)		25.2* (6)	37	19	3	22	+11	71/623
1997 1998	565 383	73 49	18-21 14-21	37.5 43.8	35.2 (14) 39.4 (7)	11.8 11.5	24.3 (7) 21.0	36 27	17 13	4 5	21 18	+3 +9	57/498 61/536
1998	383 411	52	14-21	43.8	39.4 (7)	10.9	18.4	49	25	5 5	30	+9 +5	63/566
2000	456	63	5-10	41.3	34.5	11.0	16.4	26	9	8	17	+3	71/622
2001	449	60	12-17	41.1		13.1 (14)	25.2 (8)	24	14	11	25	+2	69/674
2001	383	48	16-20	42.1		16.3 (5)	22.3	30	12	12	24	-3	85/784
_00#	505	70	10 20	r2.1	30.2 (3)	10.0 (0)	22.3	30	12	12	2-7	3	33//07

Annual Team Defensive Statistics

Year	Games	Opp. <u>First Downs</u>	Opp. Total Off. Avg.	Opp. Total Off. Yards	Opp. Rush Avg.	Opp. Rush Yards	Opp. Pass	Opp. Pass Yards	Opp. Avg. Pts.	Opp. Points	Opp. TD	Opp. FGM-FGA
1946	9	11.6	266.1	2,395	177.0	1,593	<u>Avg.</u> 89.1*	802	17.9	161	24	0-0
1947	9	15.3	316.7	2,850	198.7	1,788	118.0	1,062	21.2	191	28	0-0
1948	10	14.7	379.5	3,795	238.4	2,384	141.1	1,411	30.3	303	41	0-0
1949	9	11.1	266.3	2,397	200.2	1,802	66.1	595	19.1	172	27	0-0
1950	9	16.4	365.2	3,287	236.8	2,131	128.4	1,156	24.1	217	32	0-0
1951	10	16.7	361.7	3,617	225.5	2,255	136.2	1,362	25.9	259	38	1-1
1952	10	12.4	249.1	2,491	143.2	1,432	105.9	1,059	12.3	123	17	3-3
1953	10	16.0	304.9	3,049	232.2	2,322	72.7	727	18.4	184	26	1-1
1954	10	15.5	281.2	2,812	199.0	199.0	82.2	822	16.8	168	25	0-0
1955	10	15.4	278.5	2,785	233.6		44.9* (11)	449	17.6	176	26	0-0
1956	10	17.4	347.3	3,473	271.1	2,711	76.2	762	20.6	206	30	1-1
1957 1958	10 10	20.5 18.9	359.3 350.5	3,593 3,505	278.7 276.0	2,787 2,760	80.6	806 745	24.3 23.5	243 235	36 33	0-0 2-2
1959	10	14.9	273.1	2,731	187.5	1,875	74.5 (14) 85.6	856	16.0	160	21	5-6
1960	10	14.2	260.6	2,606	194.2	1,942	66.4	664	16.4	164	23	4-4
1961	10	14.7	266.4	2,664	186.4	1,864	80.0	800	13.5	135	19	4-4
1962	10	11.8	219.3	2,193	127.5	1,275	91.8	918	12.7	127	18	1-1
1963	10	11.8	212.0		99.9* (11)	999	112.1	1,121	10.7	107	15	5-5
1964	10	8.9	167.0* (2)	1,670	100.5* (15)	1,005	66.5* (3)	665	7.5 (10)	75	10	2-4
1965	10	11.2	202.8* (8)	2,028	109.2*	1,092	93.6 (14)	936	9.0 (9)	90	11	5-7
1966	10	12.6	228.0*	2,280	99.6*	996	128.4	1,284	8.4	84	11	4-5
1967	10	9.7	157.6* (1)		67.5* (4)	675	90.1* (1)	901	8.3 (3)	83	10	4-9
1968	10	14.7	259.4	2,594	136.8	1,368	122.6 (8)	1,226	16.1	161	22	4-10
1969	10	15.2	253.3*	2,533	130.4	1,304	122.9*	1,229	11.3	113	14	5-10
1970	11	16.0	306.1	3,367	148.3*	1,631	157.8	1,736	16.1	177	25	3-7
1971 1972	12 11	12.8	202.9* (5)		85.9* (2) 108.5 (8)	1,031 1,193	117.0* 108.9*	1,404 1,198	8.2 (3)	98 91	13 11	3-5 5-10
1972	11	11.3 11.7	217.4* (4) 245.8 (13)	2,391	205.9	2,265	39.9* (1)	439	8.3 (4) 14.5	160	21	6-11
1973	11	13.5	263.5	2,704	165.1	1,816	98.4	1,082	11.1 (8)	122	17	1-7
1975	11	11.4	224.1* (8)		137.7* (15)	1,515	86.4*	950	10.9	140	15	3-8
1976	12	13.1	262.3*	3,148	163.8	1,966	98.5	1,182	13.1	157	16	16-23
1977	11	16.9	301.5	3,317	207.3	2,280	94.3* (7)	1,037	16.6	183	22	9-16
1978	11	15.2	288.8	3,177	150.6*	1,657	138.2	1,520	16.8	185	26	2-6
1979	11	12.3	216.6* (5)	2,383	93.1* (2)	1,024	123.5	1,359	10.4 (9)	114	15	4-10
1980	11	13.9	210.7* (3)		88.0* (3)	968	122.7	1,350	8.5 (2)	93	11	8-9
1981	11	14.0	240.5* (6)	2,645	140.4		100.1* (1)	1,101	9.6 (4)	103	9	13-20
1982	12	16.6	290.6 (14)	3,487	125.5*	1,506	165.1	1,981	12.3 (5)	147	17	10-20
1983	12	19.7	368.3	4,420	149.4	1,793	218.9	2,627	15.5	186	22	10-15
1984	11	11.8	203.3* (1)	2,236	78.8 (4)		124.5* (5)	1,369	9.5 (1)	105	13	5-9
1985 1986	11 11	15.2 13.2	279.1 (6) 235.6 (2)	2,592	121.2 (15) 95.7 (9)	1,333	157.9 139.9 (11)	1,737 1,539	12.4 (9)	136 150	16 18	8-10 8-11
1987	11	15.2			107.0 (9)	1,033	157.7		13.6 (7) 12.1 (6)	130	15	8-11
1988	12		262.8* (7)	3,153	127.9*		134.8* (6)		15.2 (13)	182	21	13-15
1989	11	16.2		3,015	111.3*	1,224	162.8	1,791	15.8	174	21	9-11
1990	11	14.5	263.5* (7)	2,898	132.5		131.0* (11)		13.4 (7)	147	17	9-15
1991	11	19.0	342.9	3,772	137.8	1,516	205.1	2,256	18.9	208	25	11-14
1992	11	16.6	309.6	3,405	138.1	1,519	171.5	1,886	15.6 (13T)	172	19	12-16
1993	11	16.1	307.6* (12)	3,384	143.7*		163.9*(12)	1,803	16.0* (13T)	176	22	8-17
1994	12	14.7	258.8* (4)		79.3* (4)		179.6 (10)		12.1* (2)	145	18	7-11
1995	11	15.4	294.1 (13)		78.4* (2)	862	215.7		13.6 (4)	150	21	2-3
1996	12	14.8	255.4* (7)		83.8* (5)	1,006	171.6 (7)		12.8* (5)	153	16	12-17
1997	12	13.0	257.3 (5)		73.4* (3)	881	183.9	,	16.4 (12)	197	27	4-7
1998	12	16.6	313.7	3,764	116.8	1,402	196.8		15.3 (11)	183	24	6-8
1999	12	13.4	252.3 (4)	3,027		925	175.2 (2)		12.5 (3)	150	19	6-15
2000 2001	11 12	16.6 16.2	322.0 287.2 (8)	3,540 3,446	113.7 116.9	1,249	208.3 (7) 170.2* (2)	2,291 2,043	19.4 15.8 (6)	213 189	26 24	11-18 7-11
2002	14	19.4	361.9	5,067	146.6	2,053	215.3	3,014	23.9	335	41	17-21

Annual Team Defensive Statistics

	Opp.	Opp.	Opp.				Opponent Turnovers						
	PR	KOR	Punt	Opp.	NU	NU	NU		Fum.		Tot.	NU	Opp.
<u>Year</u>	Avg.	Avg.	Avg.	Pen./Yds.	Sacks By/Yds.	TFL/Yds.	PBU	<u>Fum.</u>		Int.		<u>Margin</u>	Sacks By/Yds
1946	10.3	16.2	35.3	45/373					22	8	30	+9	
1947	11.7	17.0	33.6	56/450					14	8	22	-8	
1948	13.4	18.2	34.3	78/724					23	11	34	+6	
1949	11.2	13.1	36.4	69/512					16	18	34	+15	
1950 1951	9.0 12.2	16.3 19.0	38.6 36.9	54/455 69/599					19 16	11 16	30 32	+12 -5	
1951	10.0	20.5	33.9	46/386				28	17	12	29	-3	
1953	8.1	17.4	33.5	46/407				39	19	10	29	+5	
1954	8.7	17.4	36.1	50/487				45	25	8	33	-3	
1955	9.6	19.1	34.8	52/470				44	18	10	28	even	
1956	10.8	10.8	32.1	54/494				38	25	7	32	even	
1957	10.5	18.4	35.4	54/530				42	21	13	34	-2	
1958	4.5	21.9	37.9	56/514				32	15	6	21	-4	
1959	6.5	19.2	33.6	54/453				38	15	9	24	-2	
1960	4.1	18.1	37.5	44/397				31	16	7	23	-3	
1961	7.4	17.4	35.4	37/295				35	22	6	28	+12	
1962	9.6	19.1	33.1	39/291				21	10	9	19	-6	
1963	5.0	18.6	37.8	33/260				28	14	14	28	+6	
1964	12.9	15.8	33.9	53/410			10	25	15	7	22	-1	
1965	11.0	16.2	38.4	40/343			31	24	15	18	33	+8	
1966	7.8	20.1	36.3	43/389			43	28	14	18	32	+5	
1967	9.8	17.7	36.8	36/380		50/266	22	18	11	11	22	-18	
1968 1969	5.3	16.6 19.2	41.3	57/629 52/506		59/266 73/394	35 24	21 24	13	8 21	21 35	-10	
1909	10.6 7.5	24.6	39.8 39.3	60/555		64/330	43	23	14 15	30	45	+6 +17	
1970	6.3	17.5	38.8	58/501		87/391	36	36	20	27	47	+17	
1971	8.0	17.3	32.5	42/507		57/285	42	35	24	12	36	-4	
1973	6.6	21.2	38.0	45/382		50/236	34	31	17	15	32	+1	
1974	2.8	15.7	36.3	51/456		60/255	20	35	20	15	35	+6	
1975	2.2	17.9	40.1	53/498		89/299	28	39	22	12	34	+14	
1976	4.5	16.3	37.4	63/605		83/409	25	48	30	13	43	+4	
1977	6.4	18.2	36.2	42/345		57/211	30	28	13	17	30	+1	
1978	6.9	19.6	39.4	58/551		56/205	42	40	21	13	34	+6	
1979	7.0	17.2	39.8	51/490		77/423	23	28	13	17	30	+1	
1980	5.6	17.9	42.2	42/383		95/597	29	40	21	14	35	+8	
1981	8.4	14.0	42.7	42/347	41/326	53/139	27	41	23	19	42	+7	
1982	7.5	16.1	44.4	54/425	29/226	48/115	41	24	15	16	31	+9	10/55
1983	3.8	17.1	39.6	63/525	34/235	84/361	40	34	15	21	36	+15	10/71
1984	5.4	16.5	41.2	48/420	44/325	44/325	56	18	12	16	28	-5	16/110
1985	6.3	15.3	40.7	53/384	49/383	82/473	51	36	17	20	37	+6	15/86
1986	4.6	17.3	40.6	77/624	40/280	99/491 78/365	36 57	32	14	14	28	+1	12/98
1987 1988	6.9 8.9	17.6 16.1	38.1 38.9	79/465 67/530	37/260 38/243	32/390	45	31 28	13 9	17 16	30 25	even +4	15/91 12/75
1989	16.9	16.9	40.2	76/565	39/244	89/441	41	35	14	17	31	+14	7/50
1990	6.2	6.8	38.6	60/509	42/269	100/446	44	36	19	14	33	+8	5/23
1991	12.3	18.3	35.0	57/488	34/231	73/349	42	32	15	16	31	+14	15/80
1992	4.1	18.9	39.7	53/446	35/236	81/364	39	27	14	16	30	+18	9/68
1993	5.2	19.9	39.2	76/633	44/294	91/389	75	16	9	10	19	+3	12/73
1994	2.9	18.2	41.4	60/475	43/263	91/401	46	18	4	17	21	+1	6/54
1995	2.4	16.3	40.8	80/656	32/231	90/378	48	23	8	20	28	+13	0/0
1996	5.1	16.9	38.9	76/598	47/304	127/497	58	27	10	23	33	+11	10/66
1997	6.3	20.7	34.2	81/614	44/313	109/464	56	25	12	12	24	+3	4/26
1998	10.4	19.9	34.6	103/830	33/233	105/385	58	30	13	14	27	+9	20/146
1999	8.5	21.4	39.0	76/592	53/395	112/530	58	30	17	18	35	+5	17/103
2000	12.6	21.7	37.2	83/654	25/145	88/285	90	14	5	14	19	+2	10/75
2001	8.1	16.8	40.5	79/601	39/328	106/499	65	20	7	19	26	+1	7/53
2002	9.4	18.1	39.4	90/676	32/231	126/375	63	23	8	13	21	-3	26/188

The Last Time An Individual Had . . .

50-59 Yard Run

Nebraska: Dahrran Diedrick, vs. Kansas, Nov. 9, 2002 (53-TD) Opponents: Robbie Beck, Rice, Sept. 20, 2001 (54)

60-69 Yard Run

Nebraska: Mark LeFlore, vs. McNeese State, Oct. 5, 2002 (64-TD) **Opponent:** Deonce Whitaker, San Jose State, Sept. 2, 2000 (69)

70-79 Yard Run

Nebraska: Eric Crouch, at Colorado, Nov. 23, 2001 (70)

Opponent: Darren Sproles, at Kansas St., Nov. 16, 2002 (70-TD)

80-89 Yard Run

Nebraska: Dan Alexander, at Colorado, Nov. 26, 1999 (80-TD) Opponent: Jerod Douglas, Baylor, Oct. 11, 1996 (80-TD)

90-99 Yard Run

Nebraska: Eric Crouch, at Missouri, Sept. 29, 2001 (95-TD)
Opponent: Ell Roberson, at Kansas State, Nov. 16, 2002 (91-TD)

100-199 Rushing Yards, Game

Nebraska: David Horne, vs. Kansas, Nov. 9, 2002 (122 yards)

Dahrran Diedrick, vs. Kansas, Nov. 9, 2002 (107 yards)

Opponent: Brian Calhoun, Colorado, Nov. 29, 2002 (137 yards)

200-249 Rushing Yards, Game

Nebraska: Jammal Lord, vs. Texas, Nov. 2, 2002 (234 yards) **Opponent:** Ell Roberson, at Kansas State, Nov. 16, 2002 (228 yards)

250-Plus Rushing Yards, Game

Nebraska: Calvin Jones, vs. Kansas, Nov. 9, 1991 (294 yards) **Opponent:** Never accomplished. Opponent record held by Billy

Sims, Oklahoma, 1979 (247 yards)

Four Rushing Touchdowns, Game

Nebraska: David Horne, at Texas A&M, Oct. 26, 2002 (4) **Opponent:** Chris Brown, at Colorado, Nov. 23, 2001 (6)

20-29 Rushing Attempts, Game

Nebraska: Jammal Lord, vs. Colorado, Nov. 29, 2002 (21) **Opponent:** Brian Calhoun, Colorado, Nov. 29, 2002 (20)

30-39 Rushing Attempts, Game

Nebraska: Jammal Lord, vs. Texas, Nov. 2, 2002 (30)

Opponent: Tatum Bell, at Oklahoma State, Oct. 19, 2002 (33)

40-Plus Rushing Attempts, Game

Nebraska: Never accomplished

Opponent: Steve Owens, Oklahoma, Nov. 23, 1968 (41)

60-69 Yard Pass

Nebraska: Jammal Lord to Matt Herian, vs. Texas, Nov. 2, 2002 (60-TD) Opponent: Hansell Bearden to Heyward Skipper, Troy St., Aug. 31, 2002 (60)

70-79 Yard Pass

Nebraska: Eric Crouch to Wilson Thomas, at Colorado, Nov. 23, 2001 (78) **Opponent:** Dylen Smith to Mike Chandler, Kansas, Oct. 30, 1999 (77-TD)

80-89 Yard Pass

Nebraska: Jammal Lord to Matt Herian, vs. Colorado, Nov. 29, 2002 (80-TD) Opponent: Randy McCown to Chris Taylor, Texas A&M, Oct. 10, 1998 (81-TD)

90-99 Yard Pass

Nebraska: Jammal Lord to Ross Pilkington, at Iowa St., Sept. 28,2002 (90-TD) **Opponent:** Tim Rattay to Troy Edwards, Louisiana Tech, Oct. 10, 1998 (94-TD)

200-299 Passing Yards, Game

Nebraska: Eric Crouch, at Texas, Oct. 23, 1999 (204 yards)
Opponent: Dustin Long, at Texas A&M, Oct. 26, 2002 (269 yards)

300-399 Passing Yards, Game

Nebraska: Never accomplished

Opponent: Eli Manning, Mississippi, Dec. 27, 2002 (313 yards)

400-499 Passing Yards, Game

Nebraska: Never accomplished

Opponent: Chris Simms, Texas, Nov. 2, 2002 (419 yards)

500-Plus Passing Yards, Game

Nebraska: Never accomplished

Opponent: Tim Rattay, Louisiana Tech, Aug. 29, 1998 (590 yards)

20-29 Pass Completions, Game

Nebraska: Dave Humm, at Kansas, Oct. 19, 1974 (23) Opponent: Eli Manning, Mississippi, Dec. 27, 2002 (25)

30-39 Pass Completions, Game

Nebraska: Never accomplished

Opponent: Kliff Kingsbury, Texas Tech, Oct. 20, 2001 (33)

40-Plus Pass Completions, Game

Nebraska: Never accomplished

Opponent: Tim Rattay, Louisiana Tech, Aug. 29, 1998 (46)

40-49 Pass Attempts, Game

Nebraska: Dave Humm, Iowa State, Nov. 11, 1972 (42) Opponent: Eli Manning, Mississippi, Dec. 27, 2002 (44)

50-59 Pass Attempts, Game

Nebraska: Never accomplished

Opponent: Chad May, Kansas State, Oct. 16, 1993 (51)

60-Plus Pass Attempts, Game

Nebraska: Never accomplished

Opponent: Kliff Kingsbury, Texas Tech, Oct. 20, 2001 (63)

Four Touchdown Passes, Game

Nebraska: Eric Crouch, vs. Iowa, Sept. 23, 2000 (5) Opponent: Tim Rattay, Louisiana Tech, Aug. 29, 1998 (4)

300 Total-Offense Yards, Game

Nebraska: Jammal Lord, vs. Texas, Nov. 2, 2002 (332) Opponent: Ell Roberson, at Kansas State, Nov. 16, 2002 (320)

7-9 Pass Receptions, Game

Nebraska: Johnny Mitchell, vs. Oklahoma, Nov. 29, 1991 (7)

Opponent: Justin Gage, Missouri, Oct. 12, 2002 (7)

10-13 Pass Receptions, Game

Nebraska: Matt Davison, at Texas A&M, Oct. 10, 1998 (10)

Opponent: Roy Williams, Texas, Nov. 2, 2002 (13)

14-Plus Pass Receptions, Game

Nebraska: Dennis Richnafsky, at Kansas State, Oct. 7, 1967 (14) **Opponent:** Troy Edwards, Louisiana Tech, Aug. 29, 1998 (21)

100-149 Receiving Yards, Game

Nebraska: Wilson Thomas, at Colorado, Nov. 23, 2001 (109) Opponent: Ivan Williams, Texas, Nov. 2, 2002 (111)

150-199 Receiving Yards, Game

Nebraska: Matt Davison, at Texas A&M, Oct. 10, 1998 (167)

Opponent: Roy Williams, Texas, Nov. 2, 2002 (161)

The Last Time An Individual Had...

200-299 Receiving Yards, Game

Nebraska: Never accomplished

Opponent: Keith Poole, Arizona State, Sept. 16, 1995 (200)

300-399 Receiving Yards, Game

Nebraska: Never accomplished Opponent: Never accomplished

400-Plus Receiving Yards, Game

Nebraska: Never accomplished

Opponent: Troy Edwards, Louisiana Tech, Aug. 29, 1998 (405)

Two Receiving Touchdowns, Game

Nebraska: Wilson Thomas, vs. Texas Tech, Oct. 20, 2001 (2)

Opponent: Roy Williams, Texas, Nov. 2, 2002 (2)

Three Receiving Touchdowns, Game

Nebraska: Tracey Wistrom, vs. Iowa, Sept. 23, 2000 (3) **Opponent:** Troy Edwards, Louisiana Tech, Aug. 29, 1998 (3)

20-24 Pancake Blocks, Game

Nebraska: Richie Incognito, vs. Texas, Nov. 2, 2002 (22)

Opponent: no statistics

25-29 Pancake Blocks, Game

Nebraska: Richie Incognito, at Texas A&M, Oct. 26, 2002 (28)

Opponent: no statistics

30-Plus Pancake Blocks, Game

Nebraska: Toniu Fonoti, vs. Texas Tech, 2001 (32)

Opponent: no statistics

15-19 Tackles, Game

Nebraska: DeJuan Groce, vs. Texas, Nov. 2, 2002 (15) **Opponent:** Jason Shivers, Arizona State, Aug. 24, 2002 (16)

20-29 Tackles, Game

Nebraska: Lee Kunz, at Oklahoma, Nov. 25, 1977 (23) Opponent: Dick Chapura, at Missouri, Oct. 19, 1985 (21)

30-Plus Tackles, Game

Nebraska: Clete Pillen, vs. Oklahoma State, Nov. 6, 1976 (30)

Opponent: Never accomplished

Two Quarterback Sacks, Game

Nebraska: Trevor Johnson, vs. Mississippi, Dec. 27, 2002 (2-19)

Opponent: Nick Reid, Kansas, Nov. 9, 2002 (2-21)

Three Quarterback Sacks, Game

Nebraska: Steve Warren, vs. Texas A&M, Nov. 6, 1999 (3-23) **Opponent:** Sharron Washington, Missouri, Oct. 29, 1988 (3-26)

Four Quarterback Sacks, Game

Nebraska: Mike Rucker, Texas Tech, Oct. 19, 1996 (4-24)

Opponent: Never accomplished

Five Tackles for Loss, Game

Nebraska: Chris Kelsay, at Kansas, Nov. 3, 2001 (5-21) Opponent: Marvin Godbolt, TCU, Aug. 25, 2001 (5-37)

Six Tackles for Loss, Game

Nebraska: Jim Skow, vs. Missouri, Oct. 19, 1985 (7-40) Sherwin Jarmon, vs. Iowa State, Nov. 8, 1969 (6-46)

Opponent: Never accomplished

Five Pass Breakups, Game

Nebraska: Erwin Swiney, at Baylor, Oct. 13, 2001

Opponent: Never accomplished

Six Pass Breakups, Game

Nebraska: Ralph Brown, vs. Colorado, Nov. 29, 1996 (7)

Opponent: Never accomplished

Intercepted Two Passes, Game

Nebraska: Fabian Washington, at Iowa State, Sept. 28, 2002

Opponent: Nathan Vasher, Texas, Nov. 2, 2002

Intercepted Three Passes, Game

Nebraska: Ric Lindquist, at Kansas State, Nov. 10, 1979 **Opponent:** Bobby Johns, Alabama, 1976 Sugar Bowl

Recovered Two Fumbles, Game

Nebraska: Tyrone Williams, vs. Iowa State, Nov. 13, 1993 **Opponent:** Jashon Sykes, at Colorado, Nov. 26, 1999

Recovered Three Fumbles, Game

Nebraska: Broderick Thomas, at Colorado, Oct. 19, 1985

Opponent: Never accomplished

Kicked a 50-Yard Field Goal

Nebraska: Josh Brown, vs. Northwestern, Dec. 30, 2000 (51), Alamo Bowl **Opponent:** Fred Waczewski, Central Florida, Sept. 13, 1997 (51)

Punt-Return Touchdown

Nebraska: DeJuan Groce, vs. Mississippi, Dec. 27, 2002 (60 yards) **Opponent:** Wes Welker, Texas Tech, Oct. 20, 2001 (85 yards)

Kickoff-Return Touchdown

Nebraska: Joe Walker, vs. Louisiana Tech, Aug. 29, 1998 (99 yards) **Opponent:** Julius Jones, Notre Dame, Sept. 9, 2000 (100 yards)

Pass Interception-Return Touchdown

Nebraska: Fabian Washington, vs. Arizona St., Aug. 24, 2002 (29 yards) **Opponent:** Rich Gardner, at Penn State, Sept. 14, 2002 (42 yards)

Fumble Return Touchdown

Nebraska: Jon Clanton, vs. Troy State, Sept. 1, 2001 (20 yards) **Opponent:** Byron Jones, at Texas A&M, Oct. 26, 2002 (66 yards)

Blocked Punt

Nebraska: Lannie Hopkins, vs. Kansas, Nov. 9, 2002 (2) **Opponent:** Marcus Patton, at Kansas State, Nov. 16, 2002

Blocked Punt Returned for Touchdown

Nebraska: Aaron Terpening, vs. Kansas, Nov. 9, 2002 Opponent: Jerad Johnson, at Kansas State, Nov. 16, 2002

Blocked Two Punts in a Game

Nebraska: Lannie Hopkins, vs. Kansas, Nov. 9, 2002

Opponent: Never accomplished

Blocked Field Goal

Nebraska: Tim Demerath, vs. Kansas State, Nov. 10, 2001

Opponent: Rod Babers, Texas, Nov. 2, 2002

Blocked Two Field Goals in a Game

Nebraska: Kyle Vanden Bosch, vs. Texas A&M, Nov. 6, 1999

Opponent: Never accomplished

Blocked PAT

Nebraska: Carlos Polk, vs. San Jose State, Sept. 2, 2000 Opponent: Jbari Issa, Washington, Sept. 26, 1998

Blocked PAT Returned for Two Points

Nebraska: Never accomplished

Opponent: Greg Biekert, Colorado, Nov. 2, 1991

The Last Time A Team . . .

Rushedfor 300-399 Yards, Game

Nebraska: vs. Kansas, Nov. 9, 2002 (352 yards) Opponent: at Colorado, Nov. 23, 2001 (380 yards)

Rushed for 400-499 Yards, Game

Nebraska: vs. McNeese State, Oct. 5, 2002 (444 yards) **Opponent:** at Kansas State, Nov. 16, 2002 (415 yards)

Rushed for 500-599 Yards, Game

Nebraska: vs. San Jose State, Sept. 2, 2000 (505 yards) Opponent: Oklahoma, Nov. 24, 1956 (506 yards)

Rushed for 600 Yards, Game

Nebraska: at Baylor, Oct. 13, 2001 (641 yards)

Opponent: Never accomplished

Recorded 60-69 Rushing Attempts, Game

Nebraska: vs. Missouri, Oct. 12, 2002 (62) **Opponent:** Oklahoma, Nov. 23, 1990 (62)

Recorded 70-79 Rushing Attempts, Game

Nebraska: at Texas A&M, Oct. 26, 2002 (73 attempts) **Opponent:** Iowa State, Nov. 14, 1992 (70 attempts)

Recorded 80-Plus Rushing Attempts, Game

Nebraska: vs. Iowa State, Nov. 9, 1985 (83 attempts)

Opponent: Never accomplished

Passed for 200-299 Yards, Game

Nebraska: at Texas, Oct. 23, 1999 (237 yards) **Opponent:** at Texas A&M, Oct. 26, 2002 (269 yards)

Passed for 300-399 Yards, Game

Nebraska: vs. Oklahoma State, Oct. 28, 1972 (319 yards) Opponent: Mississippi, Dec. 27, 2002 (313 yards)

Passed for 400-499 Yards, Game

Nebraska: Never accomplished

Opponent: Texas, Nov. 2, 2002 (419 yards)

Passed for 500-599 Yards, Game

Nebraska: Never accomplished

Opponent: Louisiana Tech, Aug. 29, 1998 (590 yards)

Completed 20-29 Passes, Game

Nebraska: at Kansas, Oct. 19, 1974 (23) **Opponent:** Mississippi, Dec. 27, 2002 (25)

Completed 30-39 Passes, Game

Nebraska: Never accomplished

Opponent: Texas Tech, Oct. 20, 2001 (34)

Completed 40-Plus Passes, Game

Nebraska: Never accomplished

Opponent: Louisiana Tech, Aug. 29, 1998 (46)

Attempted 40-49 Passes, Game

Nebraska: at Missouri, Oct. 11, 1969 (42) **Opponent:** Mississippi, Dec. 27, 2002 (44)

Attempted 50-59 Passes, Game

Nebraska: Never accomplished

Opponent: Oklahoma, Oct. 27, 2001 (50)

Attempted 60-Plus Passes, Game

Nebraska: Never accomplished

Opponent: Texas Tech, Oct. 20, 2001 (64)

Recorded 600-699 Total-Offense Yards, Game

Nebraska: at Baylor, Oct. 13, 2001 (688 yards)
Opponent: Washington, Sept. 21, 1991 (618 yards)

Recorded 700 Total-Offense Yards, Game

Nebraska: Iowa State, Nov. 4, 1995 (776 yards)

Opponent: Never accomplished

Recorded 30 First Downs, Game

Nebraska: at Baylor, Oct. 13, 2001 (31) **Opponent:** Washington, Sept. 21, 1991 (31)

Scored 30-39 Points, Game

Nebraska: at Texas A&M, Oct. 26, 2002 (Nebraska won, 38-31) **Opponent:** at Texas A&M, Oct. 26, 2002 (Nebraska, won, 38-31)

Scored 40-49 Points, Game

Nebraska: vs. Utah State, Sept. 7, 2002 (Nebraska won, 44-13)
Opponent: at Kansas State, Nov. 16, 2002 (Kansas State won, 49-13)

Scored 50-59 Points, Game

Nebraska: at Kansas, Nov. 3, 2001 (Nebraska won, 51-7) **Opponent:** Oklahoma, Nov. 24, 1956 (Oklahoma won, 54-6)

Scored 60-69 Points, Game

Nebraska: vs. Northwestern, Dec. 30, 2000 (Nebraska won, 66-17)

vs. Oklahoma, Nov. 1, 1997 (Nebraska won, 69-7)

Opponent: at Colorado, Nov. 23, 2001 (Colorado won, 62-36)

Scored 70 Points, Game

Nebraska: vs. Iowa State, Nov. 15, 1997 (Nebraska won, 77-14)

Opponent: Never accomplished

Scored 30 Points in a Quarter

Nebraska: vs. Northwestern, Dec. 30, 2000 (31 in second quarter)

vs. Baylor, Oct. 21, 2000 (38 in first quarter)

Opponent: Never accomplished

Had Two 100-Yard Rushers in a Game

Nebraska: vs. Kansas, Nov. 9, 2002 (David Horne, 9 att., 122 vards, 1 TD: Dahrran Diedrick, 12 att., 107 vards, 1 TD)

yards, 1 1D; Dailitaii Diedrick, 12 att., 107 yards, 1 1D)

Opponent: at Kansas State, Nov. 16, 2002 (Ell Roberson, 29 att., 228 yards, 3 TD; Darren Sproles, 21 att., 155 yards, 3 TD)

Held Time of Possession of 40 Minutes, Game

Nebraska: vs. Colorado, Oct. 31, 1992 (42:50) **Opponent:** Kansas State, Oct. 29, 1983 (40:27)

Recorded a Safety

Nebraska: vs. Texas, Dec. 4, 1999 Opponent: Kansas, Oct. 30, 1999

Recorded a Shutout

Nebraska: vs. Baylor, Oct. 21, 2000 (59-0) **Opponent:** Arizona State, Sept. 21, 1996 (0-19)

Fumbled Seven Times, Game

Nebraska: vs. Baylor, Oct. 13, 2001 (7 fumbles, 5 lost) Opponent: Oklahoma, Nov. 1, 1997 (7 fumbles, 4 lost)

Fumbled Eight Times, Game

Nebraska: vs. Kansas State, Nov. 13, 1999 (10 fumbles, 3 lost) Opponent: Oklahoma, Nov. 21, 1987 (8 fumbles, 3 lost)

Fumbled Nine Times, Game

Nebraska: vs. Kansas State, Nov. 13, 1999 (10 fumbles, 3 lost)

Opponent: Auburn, Oct. 3, 1981 (10 fumbles, 5 lost)

Four Fumbles Lost, Game

Nebraska: at Iowa State, Sept. 28, 2002 (5 fumbles, 4 lost) **Opponent:** Kansas State, Nov. 13, 1999 (4 fumbles, 4 lost)

Five Fumbles Lost, Game

Nebraska: vs. Baylor, Oct. 13, 2001 (7 fumbles, 5 lost)
Opponent: Arizona State, Sept. 28, 1991 (7 fumbles, 5 lost)

The Last Time A Team . . .

Tiebreaker Procedure

The tiebreaker that had been used since 1981 for Division I-AA, II and III championships and in certain I-AA conferences' regular-season contests went into effect in 1996 for all NCAA football games that were tied at the end of regulation.

An overtime period, untimed, consists of two possessions, one by each team beginning on the opponent's 25-yard line, and the game ends when the score is no longer tied after a complete period. Beginning in the third overtime period, teams that score TDs must attempt a two-point conversion. This rule went into effect in 1997.

Nebraska got its first taste of overtime in 1997, defeating Missouri, 45-38, in Columbia. With a 33-30 win in overtime at Colorado on Nov. 26, 1999, and a 27-24 win at Notre Dame on Sept. 9, 2000, the Huskers improved to 3-0 in overtime games.

Six Fumbles Lost, Game

Nebraska: at Iowa State, Nov. 13, 1976 (8 fumbles, 6 lost) **Opponent:** at Iowa State, Nov. 15, 1980 (6 fumbles, 6 lost)

Defense Scored Two Touchdowns, Game

Nebraska: vs. Arizona St., Aug. 24, 2002 (1 blocked punt, 1 interception) **Opponent:** at Texas A&M, Oct. 26, 2002 (1 blocked punt, 1 fumble)

Defense Intercepted Three Or More Passes, Game

Nebraska: vs. Utah State, Sept. 7, 2002 (3) **Opponent:** at Penn State, Sept. 14, 2002 (3)

Defense Recorded 15 Tackles for Loss, Game

Nebraska: vs. Troy State, Sept. 1, 2001 (15-90) **Opponent:** at Kansas State, Nov. 16, 2002 (15-66)

Defense Recorded 10 Sacks, Game

Nebraska: vs. Oregon State, Sept. 30, 1989 (11-89)

Opponent: Never accomplished

Defense Recorded 15 Pass Breakups, Game

Nebraska: vs. Colorado, Nov. 29, 1996 (16)

Opponent: Never accomplished

Blocked Two Field Goals in a Game

Nebraska: vs. Colorado, Nov. 24, 2000 (3)

Opponent: Never accomplished

Scored Touchdowns on a Kickoff and Punt Return

Nebraska: Never accomplished **Opponent:** Notre Dame, Sept. 9, 2000

Was Not Penalized

Nebraska: vs. Texas Tech, Oct. 18, 1997

Opponent: Iowa, Sept. 4, 1999

Recorded 80-89 Pancake Blocks, Game

Nebraska: vs. Texas Tech, Oct. 20, 2001 (88)

Opponent: no statistics

Recorded 90 or more Pancake Blocks, Game

Nebraska: at Texas A&M, Oct. 26, 2002 (110)

Opponent: no statistics

Overcame Halftime Deficit to Win Game

Nebraska: at Texas A&M, Oct. 26, 2002 (Nebraska trailed, 21-14, at half, before winning, 38-31)

Opponent: Mississippi, Dec. 27, 2002 (Mississippi trailed, 17-14

at half, but beat Nebraska, 27-23)

Overcame Halftime Deficit to Win Game in Lincoln

Nebraska: vs. Missouri, Oct. 24, 1998 (Nebraska trailed, 13-6, at half, before winning, 20-13)

Opponent: Colorado, Nov. 29, 2002 (Colorado won, 28-13, after trailing 10-7 at half)

Trailed After Three Quarters, Rallied to Win Game

Nebraska: at Texas A&M, Oct. 26, 2002 (Nebraska trailed, 31-21, after three quarters, before winning 38-31)

Opponent: Arizona, Dec. 30, 1998 (Arizona trailed, 13-9, after three quarters, but rallied for a 23-20 victory)

Trailed After Three Quarters and Rallied to Win Game in Lincoln

Nebraska: vs. Colorado, Nov. 27, 1998 (Nebraska trailed, 14-13, after three quarters before winning 16-14)

Opponent: Texas, Oct. 31, 1998 (Nebraska led 13-10, after three quarters before Texas rallied for a 20-16 victory)

Tied After Three Quarters, Won Game:

Nebraska: vs. Missouri, Oct. 24, 1998 (Nebraska and Missouri were tied, 13-13, after three quarters before NU won 20-13)

Opponent: Kansas State, Nov. 14, 1998 (Nebraska and Kansas State were tied, 24-24, after three quarters before KSU won 40-30)

Nebraska's Greatest Comebacks

Nebraska tied the largest comeback in school history with its 38-31 win at Texas A&M on Oct. 26, 2002. The Huskers trailed 31-14 until I-back David Horne scored a touchdown with 6:39 left in the third quarter. Horne added two scores early in the fourth quarter, including the game-winner with 11:01 left in the game to give NU a 35-31 lead. The 17-point comeback tied the largest in Nebraska history, matching a comeback from 17 points behind at Kansas in 1991.

The Huskers have trailed by 10 or more points and rallied to win the game on 33 occasions in school history, including 18 times that NU has trailed by 12 or more points and won.

NU's largest comebacks since 1965 are listed below, including the time the opponent scored to take its largest lead and the time Nebraska produced the game-winning score.

Year	Opponent	Deficit (Time)	Game-Winning Score (Final)	
2002	at Texas A&M	17, 7:43 left 3rd	TD, 11:01, 4th (38-31)	
1991	at Kansas	17, 2:15 left 1st	TD, 8:46, 3rd (59-23)	
1994	Wyoming	14, 0:25 left 1st	TD, 8:11, 3rd (42-32)	
1991	Oklahoma	14, 12:39 left 2nd	TD, 2:57, 4th (19-14)	
1979	Penn State	14, 3:00 left 1st	TD, 6:02, 2nd (42-17)	
1979	Iowa	14, 5:21 left 3rd	FG, 5:52, 4th (24-21)	
1968	Oklahoma St.	14, 13:42 left 3rd	TD, 0:57, 4th (21-20)	
1967	Kansas State	14, 3:19 left 1st	FG, 1:11, 4th (16-14)	
1965	Missouri	14, end of 1st	FG, 5:56, 4th (16-14)	
1960	Oklahoma	14, 11:19 left 2nd	FG, 1:38, 4th (17-14)	
1951	Iowa State*	14, N/A	N/A	
1950	Missouri*	14, N/A	N/A	
1982	Hawaii	13, 9:12 left 3rd	TD, 11:27, 4th (37-16)	
1941	Iowa*	13, N/A	N/A	
1977	Colorado	12, 9:55 left 2nd	TD, 0:06, 2nd (33-15)	
1966	Colorado	12, 3:39 left 2nd	TD, 0:53, 4th (21-19)	
1950	Kansas*	12, N/A	N/A	
1940	Iowa State*	12, N/A	N/A	
*-Specific scoring information is incomplete				

Nebraska's Largest Fourth Quarter Comebacks

Year	Opponent	End of 3rd	Final Score		
1966	Colorado	7-19 (-12)	21-19		
2002	at Texas A&M	21-31 (-10)	38-31		
1982	at Hawaii	7-16 (-9)	37-16		
Bowl	Games				
1977	Florida	0-10 (-10)	13-10 (Sugar Bowl)		
1974	North Carolina	7-17 (-10)	21-17 (Liberty Bowl)		
1995	Miami	9-17 (-8)	24-17 (Orange Bowl)		

Nebraska NCAA Statistical Champions

Individual Rushing

(vards per game)

1983 Mike Rozier, IB, 179.0

Individual Scoring

(points per game)

1950 B. Reynolds, HB-PK, 17.4* **1983** Mike Rozier, IB, 14.5 *NCAA record until 1988

Individual Punt Returns

(yards per return)

1986 Rod Smith, SE, 18.9

Team Total Offense

(yards per game, since 1937) **1978** 501.4

1982 518.6 **1997** 513.7

Team Scoring Offense

(points per game)

1982 41.1 1983 52.0 **1995** 52.4 **1997** 47.1

Team Rushing Offense

(yards per game)

1963 262.6 **1965** 290.0 **1980** 378.3 **1982** 394.3 **1983** 401.7

1985 374.3 **1988** 382.3 **1989** 375.3 **1991** 353.2 **1992** 328.2 **1994** 340.0 **1995** 399.8 **1997** 392.6 **2000** 349.3 2001 314.7

Team Total Defense

(vards per game) **1967** 157.6

1984 203.3

Team Scoring Defense

(opponent points per game) **1984** 9.5

Team Pass Defense

(YPG until 1989, eff. rating since)

1967 90.1 **1973** 39.9 **1981** 100.1

Turnover Margin

1992 +1.64

Net Punting

(net average yards per punt) **1992** 41.7

Nebraska Conference Statistical Champions

*Led NCAA

Individual Total Offense

(vards per game)

1971 Jerry Tagge, QB, 194.4 **1974** Dave Humm, QB, 141.5 **1976** Vince Ferragamo, QB, 173.8

Individual Rushing

(vards per game)

1940 Harry Hopp, HB, 55.8 1950 Bobby Reynolds, HB, 149.1 **1980** Jarvis Redwine, IB, 124.3 **1983** Mike Rozier, IB, 179.0* 1984 Doug DuBose, IB, 94.5 **1986** Keith Jones, IB, 83.0 1992 Calvin Jones, IB, 110.0 1993 Calvin Jones, IB, 115.9 2001 Dahrran Diedrick, IB, 118.1

Individual Passing

(vards per game through 1979; NCAA ratings, 1980-present)

 Bob Churchich, 89.3 Frank Patrick, 144.9 Jerry Tagge, 168.3 Dave Humm, 130.5 Vince Ferragamo, 172.6 1989 Gerry Gdowski, 177.3 Mickey Joseph, 141.9 Keithen McCant, 146.5 Brook Berringer, 149.5

Individual Receiving

(receptions per game)

1971 Johnny Rodgers, WB, 4.4 **1979** Tim Smith, SE, 2.7

Individual Scoring

(points per game)

1928 Clair Sloan, HB, 3.9 **1929** Robert Young, HB, 3.0 1933 Bernie Masterson, HB, 2.8 **1935** Sam Francis, FB, 3.2 1936 Lloyd Cardwell, HB, 4.0 1950 B. Reynolds, HB-PK, 17.4** 1964 Kent McCloughan, HB, 7.4 **1970** Joe Orduna, IB, 7.8

1972 Johnny Rodgers, WB, 9.3

1982 Mike Rozier, IB, 9.3

(yards per game)

1940 200.1 **1963** 262.6*

1983 Mike Rozier, IB, 14.5* 1991 Calvin Jones, IB, 8.6 1992 Calvin Jones, IB, 8.2 1993 Calvin Jones, IB, 8.7 1995 Kris Brown, PK, 8.8 **2000** Eric Crouch, OB, 10.9

Individual Punting

(vards per punt)

1945 Chick Story, 37.8 **1947** Jack Pesek, 42.7 1951 Jim Cederdahl, 42.7 **1972** Rich Sanger, 40.2 1984 Scott Livingston, 41.2

1998 Bill Lafleur, 44.9

Individual Interceptions

1989 Reggie Cooper, SS, 0.4 1991 Kenny Wilhite, CB, 6 (shared lead in total interceptions) **1994** Barron Miles, CB, 0.42

Team Total Offense

(yards per game, since 1937)

1963 347.6 **1964** 348.5 **1965** 404.0 **1966** 318.8 **1977** 415.4 1978 501.4* **1979** 464.8 **1980** 506.9 1981 437.5 1982 518.6*

1983 546.7 **1984** 427.5 **1985** 472.5 **1989** 513.3

1990 444.4 1991 506.5 **1992** 438.2

1995 556.3 **1997** 513.7* 2000 459.9

2001 451.2 Team Rushing Offense

1965 290.0* **1966** 222.4 **1980** 378.3* 1982 394.3* 1983 401.7*

1984 311.1 1985 374.3*

1988 382.3* 1989 375.3*

1990 340.0 1991 353.2* 1992 328.2*

1993 287.9 **1994** 340.0* 1995 399.8*

1996 291.9 1997 392.6* **1998** 253.8

1999 265.9 2000 349.3*

2001 314.7* **2002** 268.7

Team Passing Offense

(yards per game) **1948** 112.3 **1964** 122.0 **1967** 154.7 **1971** 179.3 **1972** 221.0 **1974** 152.2 **1976** 188.0

Team Total Defense

(yards per game) **1940** 144.3

1964 167.0 **1965** 202.7 **1966** 228.0 **1967** 157.6* 1969 253.3 **1971** 202.9 **1972** 219.2 **1975** 224.1

1976 262.3 **1979** 216.6

1980 209.1 **1981** 240.5 1984 203.3* **1988** 262.8

1989 274.1 1990 263.5 **1993** 307.6 1994 258.8

1996 255.4

Team Rushing Defense

(vards per game)

1940 85.6 **1963** 99.9 **1964** 100.5 **1965** 109.2 **1966** 99.6 **1967** 67.5

1970 145.0 **1971** 85.9

1975 137.7 **1978** 150.7

1979 93.1 **1980** 86.4

1982 125.5 **1988** 127.9

1989 111.3 **1993** 143.7 **1994** 79.3

1995 78.4 **1996** 83.8

1997 73.4 **1999** 77.1

Team Pass Defense

(YPG until 1989, eff. rating since)

1940 58.8 **1946** 81.8 **1955** 43.8 1964 66.5 1967 90.1* **1969** 122.9

1971 117.0 **1972** 106.5 **1973** 39.9*

1975 86.4 **1977** 94.3 1981 100.1*

1984 124.5 **1988** 134.8

1990 92.2 **1993** 102.3 **2001** 83.8