

Florida



September 5, 2009 7-6 • 4-3 Sun Belt Conference

2007 New Orleans Bowl Champion • 2008 Motor City Bowl Champion • 2 Bowl Appearances in 3 full DI Seasons

Monday's Minute with Schnellenberger

Preseason

Training camp has been marred with the normal injuries that teams get at this time of year but has been very fruitful for us. We have made good strides. If those strides are good enough to come out of Nebraska with a win is questionable. It is an opportunity that the kids look forward to, the kids look forward to and hopefully everybody will have a great time watching a great football game.

Camp

The weather has been outstanding. We haven't even had a tropical storm. With the exception of this last weekend it has been a fine time to play football.

Long Schedule

If you go back as far as I do a nine game schedule was the standard of the day, yes it has gotten to be quite long. However, if you coached in the National Football League this is a real shorty compared to that. A 12-game schedule is about right for our players. They are prepared for that and will get ready in a hurry for a 13th game, I assure you.

Memories of Nebraska

The first game that we played in the Orange Bowl back in 1983 I have a lot of memories. The one we played when I was at Oklahoma, I don't have memories hardly at all. Coach Osborne and I go back a long way together, I assume we were, when I was with Coach Bryant. Two games in the Orange Bowl with Nebraska. Since that time we saw each other a lot when we were traveling the CFA circuit. I have a great deal of respect for him as does everybody in the nation. He is one of the fine ambassadors for the game of college football. It was just too

bad both of us couldn't win the '83 game because both teams played well enough to win. It was an exciting day. Us being able to make the two-point play which led to a major dynasty.

At Oklahoma we played Nebraska at the exact wrong time. They were an outstanding football team. As I look back at the score, I didn't remember until I looked it up, I took some hope because they were undefeated and, won the national championship and scored as high as 77 points and were a truly outstanding football team.

This game will feature a team that I'm sure has a goal of winning the national championship and has the talent to make that dream become a reality. We face them in the opening game of the 2009 season which will catch the Nebraska fans at their best. It is going to be a monumental struggle for us, but our players are looking forward to that struggle, just as we did last year and came up very short. We go into their holding out the hope that the situation might develop that we have a chance to be in the ball game late in the game and that something good could happen to us. Obviously, the odds are against that, never the less our football team is going to Nebraska with strength in their heart and with a wide open attitude. I'm hopeful we distinguish ourselves with whatever the final score might be.

This Week for the Owls

Florida Atlantic at Nebraska 7 p.m. est, Saturday, September 5, 2009

All-Time Series: First Meeting Season Opener Record: 3-5

Last Game: Defeated Central Michigan 24-20 in the Motor City Bowl

Radio: ESPN 760AM

ESPN 1400 AM

Today's radio talent:

Ken LaVicka (PXP)

Fred O'Connor (color) Television:

Fox PPV

Ron Thulin (play-by-play) Kelly Stouffer (Color) Sideline (Kent Pavelka)

Next Week for the Owls

Florida Atlantic at South Carolina 7 p.m., Saturday, September 19, 2009

All-Time Series:

USC 45-6 (2006) Last Meeting: Radio: ESPN 760AM ESPN 1400AM

Today's radio talent:

Dave LaMont (PXP)

Fred O'Connor (color)

Television:

Injury Report

Out: Jeff Blanchard (knee), Willie Floyd (shoulder), Eric Hansen (leg)

Doubtful

Jimmy Jean (hand) **Probable**

Carl Spitale (neck)


	Future Schedules					
2010 Sept. 4 Sept. 11 Sept. 18 Sept. 25 Oct. 2 Oct. 9 Oct. 16 Oct. 23 Oct. 30 Nov. 6 Nov. 13 Nov. 20	at UAB Michigan State at ULM at Texas at USF Troy at Western Kentucky ULL at Middle Tennessee North Texas at Arkansas State FIU					
2011 Sept. 3 at Florida Sept. 10 at Michigan State Sept. 24 at Auburn Oct. 1 ULM Oct. 8 at Troy Oct. 15 Western Kentucky Oct. 22 at ULL Oct. 29 Middle Tennessee Nov. 5 at North Texas Nov. 12 Arkansas State Nov. 19 at FIU Dec. 10 UAB						
2012						
Sept 29 Oct. 6 Oct. 13 Oct. 20 Oct. 27 Nov. 3 Nov. 10 Nov. 17	at Navy at ULM Troy at Western Kentucky ULL at Middle Tennessee North Texas at Arkansas State FIU					
2013 Sept. 28 Oct. 5 Oct. 12 Oct. 19 Oct. 26 Nov. 2 Nov. 9 Nov. 16 Nov. 23	ULM at Troy at Western Kentucky at ULL Middle Tennessee at North Texas Arkansas State at FIU at South Alabama s subject to change.					

2009 Schedule

Date			Opponent	Tm/Rs	Television
Sept.	5	at	Nebraska	7 p.m.	Fox PPV
Sept.	19	at	South Carolina	TBA	
Sept.	26		ULM	4 p.m.	
Oct.	3		WYOMING	4 p.m.	
Oct.	17	at	North Texas	7 p.m.	CSS
Oct.	24	at	ULL	7 p.m.	
Oct.	31		MIDDLE TENNESSEE	4 p.m.	
Nov.	7	at	UAB		
Nov.	14		ARKANSAS STATE	4 p.m.	
Nov.	21	at	Troy		CSS
Nov.	28		WESTERN KENTUCKY	4 p.m.	
Dec.	5	at	FIU	7 p.m.	CSS

Schedule subject to change. All times EST.

Head Coach Howard Schnellenberger



Top 20 Active Coaches By Wins

(Minimum five years as a Division IA Head Coach) • Record at four-year colleges only • Records at season opener)

1. 2. 3.	Joe Paterno, Penn State383 Bobby Bowden, Florida State382 Frank Beamer, Virginia Tech219
	Jim Tressel, Ohio State
	Dick Tomey, San Jose State 181 Steve Spurrier, South Carolina 170 Dennis Erickson, Arizona State . 163

10.	Brian Kelly, Cincinnati 15	59
	Mike Price, UTEP15	59
12.	Howard Schnellenberger, FAU 14	48
13.	Larry Blakeney, Troy14	43
14.	Bill Snyder, Kansas State 13	36
15.	Gary Pinkel, Missouri	32

ESPN's Bruce Feldman Names Howard Schnellenberger #1 Program Builder



Schnellenberger Continued

Coaching Career Highlights

- Four national collegiate football championships (Alabama '61, '64, 65: Miami '83)
- Seven NFL playoff teams (Miami Dolphins '70, '71, '72, '76, '79; Los Angeles Rams '67, '69)
- Best record in NFL history as the Miami Dolphins' Offensive Coordinator (17-0 in '72)
- 1983 National Champions defeating Nebraska 31-30 in the 50th Anniversary Orange Bowl Game
- · 1983 National Coach of the Year

Special Honors, Awards

- 2008 Inducted into Palm Beach County Hall of Fame
- 2008 Head Coach of the Nation in Texas vs.
 Nation Game
- 2007 Sun Belt Conference Coach of the Year
- 2007 Recognized for being in the Univ. of Kentucky's Hall of Fame
- 2005 Inducted into the Univ. of Louisville Hall of Fame
- 2003 Palm Beach County Amateur Athlete Coach of the Year
- 2003 Sports Network South Coach of the Year
- 1991 Head Coach, Japan Bowl All-Star Game
- 1988 Head Coach, Blue/Gray All-Star Game
- 1983 Coach of the Year, U.S. Football Writers Association of America
- 1983 Coach of the East Squad, East-West Shrine Game
- 1982 Coach of the East Squad, East-West Shrine Game
- 1981, Coach of the Year, The Football News
- 1981, UPI Coach of the Week in 17-14 win over No. 1 Penn State
- 1980 Southern Independent Coach of the year, Associated Press

At Florida Atlantic

Ten years...ten years in the making. In April of 1998 Howard Schnellenberger was asked to consider a project, weigh the facts, research the possibilities and explore a community's interest in supporting the addition of football to FAU's sports roster.

By 2008 Head Coach Howard Schnellenberger had welcomed the first recruiting class; climbed the ranks of Division I-AA, including a national semi-final appearance; joined a conference and began playing football in the country's highest classification, the Bowl Subdivision; and grabbed a league title and two bowl championships to add to his collection

When you consider all the "firsts" that Florida Atlantic University's football team has

accomplished, it is hard to believe. What may be even more difficult to comprehend is that legendary Head Coach Howard Schnellenberger accomplished a "first" as well in 2007. When the 74-year-old program builder was named 2007 Sun Belt Coach of the Year, it marked the first time he had earned a conference award. Schnellenberger has resurrected two programs from virtual extinction. Neither was affiliated with a conference.

He joined the FAU staff
May 1, 1998, with an unheardof opportunity: build a collegiate
football team from scratch. In
January of 1999 the Board of
Regents approved FAU adding
football. Twenty-five recruits
signed in his first FAU class.
Since that time each recruiting
class has been better than the
last, each schedule is more difficult than the last and each milestone is one step closer to
Schnellenberger's dream: build
the best football team possible in the heart of

paradise.

practice, Aug. 12, 2000, 164 players were dressed. FAU played its first scrimmage Sept. 23, 2000, and took to the field Sept. 1, 2001. It only took two games for FAU to have its first upset, defeating the No. 22 ranked team in the country, 31-28. FAU holds the record for the fastest start-up program to earn a Division I-A victory, is the fastest program to reach the Division I-AA playoffs and is the fastest start up program to be invited to bowl game. Proving it wasn't a fluke, the Owls made a repeat appearance in 2008 becoming the only team in the state of Florida to have back-toback bowl victories in 2007 and 2008. FAU also became the first Sun Belt Conference team to win back-to-back bowl games. What makes the bowl victories more impressive is

that FAU became bowl eligible, in its rise to

have captured a bowl victory in two of the

Division I-A status in 2006 therefore the Owls

three seasons that they have been a part of the

When the team took the field for its first

Bowl Sub Division.

Schnellenberger, the 2003 Sports Network South Coach of the Year, began this assent by playing the best teams that would schedule the fledgling Owls. The Owls stormed into Hawaii, with a hurricane hitting Florida's coastline at game time, and handed the Warriors their only home field loss in 2004, defeating a bowl participant in just the 36th game of the program's existence. The team then defeated perennial Sun Belt power North

Howard Schnellenberger							
Year-by-Year Collegiate Head Coaching Record							
Year	School	W	L	T	Pct		
1979	Miami	5	6	O	.454		
1980	Miami	9	3	O	.750		
1981	Miami	9	2	0	.818		
1982	Miami	7	4	O	.636		
1983	Miami	11	1	O	.916		
1985	Louisville	2	9	O	.182		
1986	Louisville	3	8	0	.272		
1987	Louisville	3	7	1	.318		
1988	Louisville	8	3	O	.727		
1989	Louisville	6	5	0	.545		
1990	Louisville	10	1	1	.875		
1991	Louisville	2	9	0	.182		
1992	Louisville	5	6	0	.455		
1993	Louisville	9	3	0	.750		
1994	Louisville	6	5	0	.545		
1995	Oklahoma	5	5	1	.502		
2001	Fla Atlantic	4	6	0	.400		
2002	Fla Atlantic	2	9	O	.181		
2003	Fla Atlantic	11	3	O	.846		
2004	Fla Atlantic	9	3	0	.750		
2005	Fla Atlantic	2	9	O	.181		
2006	Fla Atlantic	5	7	O	.363		
2007	Fla Atlantic	8	5	O	.667		
2008	Fla Atlantic	7	6	0	.540		
2009	Fla Atlantic	0	0	0			
Total:	24 years	148	125	3	.541		
hoomt of	. Texas the ne	ext week	FAU rat	tled o	ff five-con-		

Texas the next week. FAU rattled off five-consecutive road victories to enter the 2004 home schedule 5-0. The Owls finished their first transitional season 9-3, and bid farewell to the senior class with a thirdconsecutive "Shula Bowl victory over FIU. 2005 was the first full season of Division I-A play, facing Kansas, Oklahoma State at home, and Minnesota and Louisville on the road. The young squad put together several outstanding performances sending Kansas into the locker room with a 9-7 lead, Oklahoma State with a 13-3 margin at the half, and Louisville, who entered the game ranked No. 14 at game time, with a 10-point cushion, 20-10. Florida Atlantic began 2006 picked as the second worst team in the country. With this as motivation, the Owls used what Schnellenberger called advanced training, its non-conference schedule, to finish with a 4-3 Sun Belt record and were in the hunt for the Sun Belt title deep into the season. The team jumped from a preseason eighth place finish to third in the Sun Belt. Both the offense and defense came together with one goal in 2007: win the SBC. From January to December the focus remained constant and the accolades continued to roll in culminating with a bowl game invitation, becoming not only the youngest program to

receive a bowl invitation but to earn a victory. The Owls would enter 2008 as the SBC's favorite in just its eighth season of playing football. The team would struggle early and rally late to prove they were indeed a team on the rise.

For the National Title

Schnellenberger has been part of four collegiate national championships. His 1983 Miami Hurricanes won the school's first title, defeating Nebraska in the 50th Orange Bowl. He was offensive coordinator for Paul "Bear" Bryant at Alabama when the Crimson Tide won championships in 1961, 1964 and 1965.

In the NFL

Schnellenberger has been part of seven NFL playoff teams and was part of two Super Bowl championship staffs. He helped the 1972 Miami Dolphins to the NFL's only undefeated (17-0) season. Schnellenberger has recruited and/or coached former pros Jim Kelly, Bernie Kosar, Vinny Testaverde, Jay Gruden, Browning Nagle, and Jeff Brohm (FAU's quarterback coach), and stars such as Michael Irvin, Brian and Bennie Blades, offensive tackles Bruce Armstrong and Jerry Crafts; fullback Carwell Gardner; wide receiver Earnest Givins; defensive end Joe Johnson, defensive tackle Ted Washington; cornerback Ray Buchanan; and defensive tackle Mike Flores. Three of his former assistants were on the staff of the Dallas Cowboys during their rise to consecutive Super Bowl Titles.

At Miami

Schnellenberger took over a University of Miami program that was nearing extinction in 1979. He installed a pro-style attack with quarterback Jim Kelly and led Miami to an Orange Bowl bid and the national championship four years later. His teams lost only two home games in five years (22-2) while laying the groundwork for a program that went on to win three more national titles in the next seven seasons.

At Louisville

A native of Louisville, Schnellenberger returned in 1985 to build a college football

contender. His top team finished 10-1-1 and defeated Alabama in the Fiesta Bowl, the highlight of the most successful decade in Louisville football history. His teams played a coast-to-cost schedule against the top conferences in the nation and produced victories over such teams as Texas (1), Alabama (1), Michigan State (1), North Carolina (1), Virginia (1), NC State (1), West Virginia (1), Boston College (1), Arizona State (2), and Pittsburgh (4). The Schnellenberger Era also generated support for the University's 42,000-seat, on-campus stadium.

Personal


Howard Schnellenberger learned his football tactics as a player for "Bear" Bryant and Blanton Collier at the University of Kentucky. He served as an assistant to Collier at Kentucky and Bryant at Alabama. Schnellenberger then moved on to pro ball as an assistant to George Allen (Rams) and Don Shula (Dolphins). He was head coach of the Baltimore Colts from 1973 to 74. He and his

Home Grown

94.7 Florida Atlantic (107-113) FAU Non-Florida Players

Graham Wilbert, QB, R-Fr Alex Fick, TE, R-So (walk-on) Mark Soto, LB, R-So (walk-on) Rob Housler, TE, Sr James Oboh, TE, Fr Andrew Stryffeler DE, Fr

wife, Beverlee, have two sons: Stuart and Tim. Stuart was a tight end/center on his father's 1983 national championship team. His eldest son, Stephen, passed away March 9, 2008. Grandchildren are Teather Ann, Joey and Marcus.



All-Time Series

Albany
Arkansas State
Bethune Cookman
Central Michigan1-0
Clemson0-1
Colgate0-1
Connecticut0-1
Drake
Eastern Illinois0-2
Eastern Kentucky0-1
Edward Waters1-0
FIU6-1
Florida
Florida A&M
Gardner-Webb
Hawaii
Jacksonville
James Madison0-1

Illinois State
Kansas
Kansas State0-1
Kentucky
Louisiana at Lafayette
Louisville
Marist1-0
Memphis
Michigan State0-1
Middle Tennessee3-3
Minnesota
Morris Brown1-0
Nebraska
New Mexico State
Nicholls State1-1
Northern Arizona1-0
Northern Colorado2-0
North Texas

Oklahoma State
Siena1-0
Slippery Rock
South Carolina0-1
Southern Utah
St. Mary's
St. Peter's
Texas
Texas State2-0
Troy
Valdosta State
UAB1-0
UCF
ULM2-3
USF
Youngstown State1-1
Western Kentucky
Wyoming

Making Their Career Mark

September 4, 2009	RECEIVING (CAREER)	5. 3 Ross Gornall (3-3) 2008
INDIVIDUAL CAREER RECORDS	Pass reception yards	PAT kicks attempted
RUSHING	1. 2096 Cortez Gent (131-2096) 2005-08	5. 3 Ross Gornall (3-3) 2008
Rushing yards	7. 1096 Jason Harmon (90-1096) 2005-07	FIELD GOALS (CAREER)
7. 672 Willie Rose (134-672) 2006-08	8. 1020 Chris Bonner (61-1020) 2005-08	Field goals made
Rushing attempts	9. 904 Jamari Grant (73-904)2005-08	5. 1 Ross Gornall (1-1) 2008
8. 134 Willie Rose (134-672) 2006-08	Pass receptions	Field goals attempted
Rushing TDs	1. 136 Crissinger-Hill (136-2071) 01, 03-04	5. 1 Ross Gornall (1-1) 2008
8. 4 Rusty Smith 2005-08	2. 131 Cortez Gent (131-2096) 2005-08	PUNTING (CAREER)
9. Willie Rose 2006-08	4. 90 Jason Harmon (90-1096) 2005-07	Punt yards
Average yards/rush (min. 20 attempts)	8. 73 Jamari Grant (73-904) 2005-08	3. 4148 Keegan Peterson (106-4148) 2005-08
2. 5.01 Willie Rose (134-672) 2006-08	9. 62 Willie Rose (62-437) 2006-08	5. 958 Mickey Groody (27-958) 2007-08
Rushing yards/game (minimum 5 games)	10. 61 Chris Bonner (61-1020) 2005-08	Punt attempts
7. 19.8 Willie Rose (34 games) 2006-08	Pass reception TDs	3. 106 Keegan Peterson (106-4148) 2005-08
10. 10.3 Willie Floyd (19 games) 2006-08	1. 18 Cortez Gent 2005-08	5. 27 Mickey Groody (27-958) 2007-08
PASSING (CAREER)	5. 9 Willie Rose 2006-08	Punts had blocked
Pass attempts	T7. 7 Jason Harmon 2005-07	2. 3 Keegan Peterson (106-4148) 2005-08
1. 1108 Rusty Smith (623-1108-31) 2005-08	9. 6 Chris Bonner 2005-08	T4. Mickey Groody (27-958) 2007-08
6. 25 Jeff Van Camp (10-25-1) 2006-08	Average yards/catch (minimum 5 receptions)	Average yards/punt (minimum 5 attempts)
8. 4 Cortez Gent (1-4-0) 2005-08	4. 16.72 Chris Bonner (61-1020) 2005-08	2. 39.13Keegan Peterson (106-4148) 2005-08
Pass completions	6. 16.00 Cortez Gent (131-2096) 2005-08	7. 35.48Mickey Groody (27-958) 2007-08
1. 623 Rusty Smith (623-1108-31) 2005-08	8. 15.36 Rob Housler (39-599) 2006-08	Most Punts Inside 20
6. 10 Jeff VanCamp (10-25-1) 2006-08	Receptions/game (minimum 5 games)	2. Keegan Peterson 27 05-07
10. 1 Cortez Gent (1-4-0) 2005-08	2. 3.85 Cortez Gent (34 games) 2005-08	10. Mickey Groody 10 07
Passing yards	4. 2.50 Jason Harmon (36 games) 2005-07	PUNT RETURNS (CAREER)
1. 8197 Rusty Smith (623-1108-31) 2005-08	7. 2.03 Jamari Grant (36 games) 2005-08	Punt return yards
7. 74 Jeff VanCamp (10-25-1) 2006-08 10. 33 Cortez Gent (1-4-0) 2005-08	Most Games 75+ Yards Receiving Anthony 1. 1. Crissinger-Hill 13 01-04	2. 250 Tavious Polo (39-250) 2007-08
` /	2. Cortez Gent 10 06-08	6. 48 Avery Holley (10-48) 2006-08 Punt returns
Passing TDs 1. 62 Rusty Smith 2005-08	T6. Jason Harmon 4 5-07	2. 39 Taylous Polo (39-250) 2007-08
6. Garrett Jahn 2001-02	TOTAL OFFENSE (CAREER)	6. 10 Avery Holley (10-48) 2006-08
T6. 1 Cortez Gent 2005-08	Total offense vards	Average yards/punt return (minimum 5 attempts)
Passes had intercepted	1. 7889 Rusty Smith (1209-7889) 2005-08	3. 6.41 Tavious Polo (39-250) 2007-08
1. 31 Rusty Smith (623-1108-31) 2005-08	TDs responsible for	6. 4.80 Avery Holley (10-48) 2006-08
7. 1 Jeff VanCamp (10-25-1) 2006-08	1. 66 Rusty Smith 2005-08	KICK RETURNS (CAREER)
Pass completion pct (min. 20 attempts)	6. 19 Cortez Gent 2005-08	Kick return yards
1. 56.8 Jared Allen (570-1003-30) 2001-04	Total offense/game (minimum 5 games)	3. 485 Willie Floyd (26-485) 2006-08
2. 56.2 Rusty Smith (623-1108-31) 2005-08	1. 207.6Rusty Smith (38 games) 2005-08	6. 352 Jeff Blanchard (18-352) 2007-08
6. 40.0 Jeff Van Camp (10-25-1) 2006-08	Total offense/play (minimum 50 plays)	Kick returns
Pass efficiency (min. 20 attempts)	1. 6.53 Rusty Smith (1209-7889) 2005-08	3. 26 Willie Floyd (26-485) 2006-08
1. 135.1Jared Allen (570-1003-30) 2001-04	5. 5.01 Willie Rose (134-672) 2006-08	5. 18 Jeff Blanchard (18-352) 2007-08
2. 131.2Rusty Smith (623-1108-31) 2005-08	All purpose yards	Average yards/kick return (minimum 5 attempts)
5. 56.9 Jeff Van Camp (10-25-1) 2006-08	5. 2461 Doug Parker 2001, 03-04	6. 19.56 Jeff Blanchard (18-352) 2007-08
Average yards/pass (min. 20 attempts)	6. 2096 Cortez Gent 2005-08	7. 19.50 Erick McIntosh (6-117) 2005-06, 08
1. 8.1 Jared Allen (570-1003-30) 2001-04	All purpose yards/game (minimum 5 games)	8. 18.65Willie Floyd (26-485) 2006-08
3. 7.4 Rusty Smith (623-1108-31) 2005-08	6. 61.6 Cortez Gent (34 games) 2005-08	9. 17.83Avery Holley (6-107) 2006-08
6. 3.0 Jeff Van Camp (10-25-1) 2006-08	SCORING (CAREER)	Interceptions
Average yards/completion (min. 20 attempts)	Total points scored	T4. 9 Taheem Acevedo (9-52) 2003-07
1. 14.2 Jared Allen (570-1003-30) 2001-04	5. 108 Cortez Gent (18 TD) 2005-08	T4. 9 Quincy Skinner (9-41) 2002-05
4. 13.2 Rusty Smith (623-1108-31) 2005-08	9. 74 Willie Rose (12 TD, 1 PAT) 2006-08	5. 8 Tavious Polo (8-17) 2007-08
6. 7.4 Jeff VanCamp (10-25-1) 2006-08	Touchdowns scored	DEFENSE (CAREER)
Passing yards/game (min. 5 games)	3. 18 Cortez Gent (18 rcv) 2005-08 7. 12 William Rose (3 rush, 9 rcv) 2006-08	Total tackles 10. 212 Willie Hughley (139-73) 2002-05
1. 215.7 Rusty Smith (38 games) 2005-08 7. 10.6 Jeff Van Camp (7 games) 2006-08	7. 12 William Rose (3 rush, 9 rcv) 2006-08 EXTRA POINTS (CAREER)	10. 212 Willie Hughley (139-73) 2002-05
7. 10.6 Jeff Van Camp (7 games) 2006-08 10. 1.0 Cortez Gent (34 games) 2005-08	PAT kicks made	
(5 /	1	
	···· By the Numbers ···	

Howard Schnellenberger completed his 50th season as a football coach in 2008. He enters his 25th as a collegiate head coach in 2009. Florida Atlantic will play its 100th game in 2009, the ninth season FAU has fielded a program.

Opponent	Games Played Entering 2009	Games Played Day of FAU Game
Nebraska	1,193	1,913
South Carolina	1,101	1,104
ULM	605	609
Wyoming	1,010	1,015
North Texas	919	925
ULL	995	1,002
Middle Tennessee	910	918
UAB	201	210
Arkansas State	879	888
Troy	778	789
Western Kentucky	878	889
FIU	80	92

	Today's Coaches	
Howard Schnellenberger	Coach	Bo Pelini
Kentucky '56		Ohio State '90
	Overall Record (Years)	

Captains Opponent Toss/Elects **Captains Defends** @Nebraska @South Carolina ŪLM* Wyoming @North Texas* @ULL Middle Tennessee* @UAB Arkansas State* @Troy Western Kentucky @FIU

Bone

Game Ball Winners

Awarded Following Victories

Offensive **Special Teams** Game **Defensive** @Nebraska

a South Carolina

ULM*

Wyoming

@North Texas*

@ULL

Middle Tennessee*

@UAB

Arkansas State*

@Troy

Western Kentucky

@FIU

@Troy

@FIU

Western Kentucky

Sun Belt Teleconference

Head Coach Howard Schnellenberger participates each week. His Monday time slot is 11:30 a.m., EST. The number for media to call is: 212-812-4494. It will be replayed at 3 p.m., EST each Monday afternoon. A weekly review teleconference is also scheduled for each Sunday. Times are determined Saturday evening or Sunday morning. Please contact Katrina at 561-251-5588 if you wish to participate on Sunday.

FAU 2009 Starting Lineups

1110 2007	~ • • • • •	- 8		~							
Offense											
@Nebraska @South Carolina ULM* Wyoming @North Texas* @ULL Middle Tennessee* @UAB Arkansas State* @Troy Western Kentucky @FIU	WR	LT	LG	С	RG	RT	QB	TE	НВ/ТЕ	FB	WR
Defense @Nebraska @South Carolina ULM* Wyoming @North Texas* @ULL Middle Tennessee* @UAB Arkansas State*	DE	DT	DE	DT	LB/CB	LB	LB	SS	FS	СВ	СВ

Summer Notes

- Howard Schnellenberger enters his ninth season as the Owls head coach and his 11th at the University. Schnellenberger, the 1983 National Coach of the Year, is known as a program builder. He resurrected the University of Miami, culminating in UM's first national championship. He pulled the University of Louisville from the Nation's forgotten into a top-10 team. He has built FAU from scratch and is currently listed No. 12, by the NCAA, in victories by active FBS head coaches (148-125-3, .542).
- Rusty Smith will return for his third season as an Owl starter. The senior from Jacksonville, FL holds nearly every FAU passing record. He was the 2007 Sun Belt Player of the Year and the 2008 Preseason player of the year. He guided the Owls to back-to-back bowl victories and earned bowl game MVP honors in both.
- As a start-up program, the Owls soared through the Division I-AA ranks setting records along the way. FAU declared its intent for Bowl Subdivision status in 2003, began the move in 2004 and 2005 and was officially eligible to play for a bowl opportunity in 2006. In the three seasons that FAU has held full Bowl Subdivision status, the Owls have played in two bowl games.
- The state of Florida is arguably the best

- state in the country for college football, earning the National Championship Title two of the last three seasons. In that time FAU is the only team in the state to win bowl games in both 2007 and 2008. Since 2006 when FAU officially became Bowl Eligible:
- UF (35-6, .854)
 USF (26-13, .667)
 FSU (23-16, .589)
 FAU (20-18, .526)
 Miami (19-19, 500)
 UCF (18-20, .474)
 FIU (6-30, .167)

 2-1 bowl games
 2-1 bowl games
 2-1 bowl games
 0-1 bowl games
 no bowl games
- Florida Atlantic is the only team in Sun Belt Conference history to win back-toback bowl games.
- Senior Frantz Joseph anchored the 2007 and 2008 FAU defense. Joseph led the SBC in tackles both seasons and concluded his three-year career ranked No. 17 by the NCAA in Career Tackles Per Game at 9.35. FAU will showcase three new linebackers in 2009 with Michael Lockley expecting to step in at MLB.
- The Owls will return three-year starters at both wide receiver positions and at tight end. The receiving corp's careers are parallel with quarterback Rusty Smith as all started on the scout team together in 2005. The group will also welcome the

- return of tight end Jason Harmon whose explosive ability sparked the 2007 season. Harmon along with the return of 2008 starter Jamari Grant will provide a two-tight end set that will be hard to defend.
- William Rose will return to the backfield as the most dominant fullback in the Sun Belt Conference. Rose averages 5.0 yards per carry and 6.9 yards per reception. He has 11 career scores.
- The offensive line will be anchored by four-year starter David Matlock. Matlock has had knee surgeries each of the last two off seasons but has yet to miss time on the field. Matlock has been part of an offensive line that has provided protection for the prolific passing attack as well as for a program that despite sharing ground duties between three rushers saw its first individual gain 1,000 plus yards in a single-season.
- The defense will look to Josh Savidge for its experienced senior leadership. Savidge drew his first start as a true freshman against Oklahoma State in Land Shark Stadium. He played every game that followed until a knee injury in the fourth game of his junior season forced him to the sideline. He returned in 2008 to play and start in every game. Savidge recorded 28 tackles, including five for a loss of 12 yards.

Off the Field Story Ideas

Alfred Morris: 3.0+ club member 3-of-4 semesters at FAU. Morris is an Exercise Science and Health Promotion major.

Keegan Peterson: Also played in one conference tournament for FAU tennis. Excels in the classroom and has maintained above a 3.0 since joining the team. Intent is dental school. Jeff Van Camp: His father played football at Louisville, but not while Schnellenberger was there. His father also was a professional wrestler. His name was Lord Humongous Paul Muse: Transferred from Clemson. In three seasons with the Owls he has not only battled back from injuries but has trained for a new position each year: tight end, offensive lineman and now defensive lineman. Muse was also a little league opponent of FAU quarterback Rusty Smith.

Chris Bonner: Chris' mother attended college on a track scholarship. His sister attended college on a basketball scholarship and he is now attending college through a football scholarship.

David Matlock: Has had two acl surgeries, one following each of the last two seasons. **Kyle Watkins;** surpasses him with a total of six.

Ed Alexander: began his career as a walk-on

and while his work ethic helped secure a spot on the team his attention to detail is what propelled him into the starting line-up. This detail oriented characteristic is also helpful as a mechanical engineering major. Teammate **Brent Harstad** and fellow defensive back is a civil engineering major. And defensive back **Austin Jensen**, an exercise science and health promotion major has earned a 3.0 or better 3-of-4 semesters he as been at FAU. **Rod Huggins** also excels academically with a 3.0+gpa 3-of-6 semesters.

Wharton School: At any one time 2-of-4 defensive lineman could be from the Wharton School. Dino Cox, a Finance major, was the first to see playing time, playing as a true freshman. Jamere Johnson began playing in '08 as a redshirt freshman.

Redshirt Freshman **Jordan Sessa** is an Eagle Scout, one of the highest honors you can receive as a boy scout. Sessa is a civil engineering major and through his first year of college maintained above a 3.7 gpa.

Both **Alex Fick** and **Ed Wertepny** are geology majors. Fick has been a member of the 3.0+ honor roll every semester and holds above a 3.5 gpa.

Malik Eugene; will step into the starting role

in '09. He has spent his first three years at FAU working on special teams and has made time to work on a dual major in management and marketing. Eugene is also a regular on the 3.0+ list. **Ryan Wischnefski** is another who will step into a starting job. Wischnefski has earned a 3.0+ 5-of-6 semesters and holds nearly a 3.5 gpa.

Schnellenberger versus opposing coaches: Howard Schnellenberger is the third oldest Bowl Subdivision Coach. Penn State's Joe Paterno (12/21/1926) is the oldest. Bobby Bowden, from Florida State (11/8/1929) is the second oldest. FAU's Schnellenberger is third (3/16/34). On the flip side, when FAU plays at FIU December 5, 2009 the Owls will play a team led by Mario Cristobal who is the third youngest coach. Christobal will be 39 this season (9/24/1970).

Schnellenberger and win totals: FAU Head Coach Howard Schnellenberger entered the 2009 season with 148 victories, 12th nationally among active FBS head coaches. Troy's Larry Blakeney entered the 2009 season no. 13 with 143 wins.

Roster Break Down

Seniors: 21
Offense 16
Chris Bonner
Cortez Gent
Jamari Grant
Jason Harmon
Rob Housler
Conshario Johnson
David Matlock
Kevin Miller
Paul Muse
Alex Pecorella
Willie Rose
Rusty Smith
Carl Spitale

Kyle Watkins Chris White Lavoris Williams

Defense 4 Pierre Boisrond Edward Bradwell Erick McIntosh Josh Savidge

Special Teams: 22 Keegan Peterson

Juniors: 25 Offense: 9 Grant Glover Avery Holley Ryan Houston Lester Jean Samuel McRoy Jared Pizzuti Jeff Van Camp Ed Wertepny Ryan Wischnefski

Defense: 11 Ed Alexander Dino Cox Malik Eugene Tarvoris Hill Rod Huggins Austin Jensen Daniel Joseph Michael Lockley Chris Newbold Tavious Polo Mauricio Riquer

Special Teams: 2 Morgan Barnett Ross Gornall

Sophomore 16 Offense: 6 Alain Beauzil Alex Fick Max Karrick Alfred Morris Avionne Rolle Darian Williams

Defense: 9 Marcus Bartels Curtis Cross Kevin Cyrille Corey Davis Jarvis Givens

Jarvis Givens
Jamere Johnson
Mark Soto
David Terrell

Darian Thomas

Redshirt: 1

Special Teams: 1 Mickey Groody

Freshmen: Offense: 23 Redshirt: 10 True: 13

Defense: 25 Redshirt:12 True: 13

Special Teams:

Pronunciation Guide

Michael Barasch	Bear-ish
Marcus Bartels	Bar-Tells
Kevin Cyrille	Sir-Real
Malik Eugene	Ma-Leak
Tarvoris Hill	Tah-vor-us
Rob Housler	House-Ler
Kirk Hoza	Hose-uh
Conshario Johnson	Con-Share-Rio
David Kooi	Cou-E
Hunter McCory	Ma-Kro-re
Alex Pattee	Pat-Tee

Alex Pecorella .Peck-O-rilla
Jared Pizzuti .Piz-Zoo-TEE
Mauricio Riquer .Ra Coor
Avionne Rolle .Avon-E
Jordan Sessa .Sess-AH
Kurt Van Valkenburgh .VAULK-enburg
Ed Wertepany .Wer-tep-knee
Ryan Wischnefski .Wish-nef-ski



Television Appearances								
Station	2004	2005	2006	2007	2008	2009	Total	
ESPN2		1	1	1	3		6	
ESPNU		1	1	1			3	
ESPN360				1			1	
GamePlan	1	1	1	2	2		7	
Sun Sport		2					2	
CSS	4		4	4	2		14	
Fox	1	1					2	
CSTV	1						1	
WTCN		3					3	
Big Ten					1		1	
ESPN					1		1	



Preseason All-Conference and on Walter Camp, Manning, Johnny Unitas and Phil Steele's Watch List

2009: Begins his fourth season as the opening day starter.

- · FAU record holder
- Passing attempts (1,073)
- Completions (603)
- Yards (8,197)
- TDs (62)
- Rushing, pass total yards (7,930)

Motor City Bowl: Named Bowl Game MVP...was 20-35-0 for 306 yards and two touchdowns...pressured the CMU defense...offensive MVP.

- · 2008 Sun Belt Preseason Player of the Year
- · Two time SBC Player of the Week.
- · Palm Beach County Amateur Athlete of the Year

2008: opening season against the best defensive line FAU has faced in the history of the program...earned SBC Player of the Week honors following ULL performance...named FAU's Shula Bowl MVP for the third-consecutive year...earned the offensive game ball following the FIU game as well as SBC Player of the Week honors...team MVP.

- 2007 Sun Belt Player of the Year
- · Four-Time SBC Offensive Player of the Week
- · New Orleans Bowl MVP
- 21st nationally in passing efficiency (141.63, 2007)
- 29th nationally in total offense (274.77, 2007). Team was No. 16 in passing offense
- Palm Beach County Sports Commission's Amateur Athlete of the Year
- Holds FAU and Sun Belt records for 3,688 pass yards
- · Holds the program's TDs in a game record at five
- Holds the single-season TD record at 32.
- · Miami Herald second team all-state

New Orleans Bowl: Guided FAU to a 44-27 victory in the program's first bowl appearance...tossed five touchdowns to equal his single-game mark and set a New Orleans Bowl record.

2007: led FAU to the program's and SBC's first win against a Big 10 team...named SBC Offensive Player of the Week and National Player of the Week by *USAToday.com.*..earned Sun Belt Player of the Week for the second time for his performance against USF...named to Phil Steele's Mid-Season All-Sun Belt Second Team...named SBC Offensive Player of the Week after FIU game...set single-season TD mark at 32 and single-season yards record for FAU and SBC...earned the game ball following his Minnesota effort ...served as game captain at FIU.

Career Passing Stats

Year	GMS	Att-Cmp-Int	Yds	TD	Long	QB EFF.
2006	12	194-108-8	1285	6	54	107.10
2007	13	479-281-9	3688	32	74	141.63
2008	13	435-234-14	3224	24	71	127.82
2009						
Totals	38	1108-623-31	8197	62	74	

2009 Game-by-Game

]	RUSE	IING		[PASSING			
Opponent	No.	Yds	TD	Lg	A-C-I	Yds TD L		
at Nebraska								
at South Carolina								
ULM								
Wyoming								
at North Texas								
at ULL								

MTSU at UAB ASU at Troy WKU at FIU

2008 Game-by-Game

Rush Yards:

Rush TDs:

Rush Long:

Opponent	No.	Yds	TD	Lg	A-C-I	Yds	TD	Lg
at Texas	1	0	0	0	31-15-1	253	1	62
UAB	0	0	0	0	31-24-0	325	3	39
at Michigan State		-23	0	0	34-8-0	143	0	71
at Minnesota	2	-2	-0	6	34-17-4	153	0	17
at MTSU	4	-16	0	3	27-16-2	210	0	27
Troy	9	-24	1	4	41-21-2	283	1	32
at WKU	6	10	0	18	23-15-0	174	1	24
at ULM	1	1	1	1	39-28-2	267	2	22
UNT	2	10	0	8	23-15-1	237	4	57
ULL	1	-14	0	0	26-17-0	290	4	48
at ASU	2	5	0	14	38-16-1	196	1	35
FIU	3	-7	0	2	50-25-1	389	5	50
CMU	5	-22	0	4	30-24-0	306	2	52
2007 Game-by-C	ame							
ľ		RUSH	ING		[PA	SSIN	G	
Opponent	No.	Yds	TD		A-C-I	Yds		Lg
MTSU	3	-18	0	0	26-12-0	195	2	42
at Oklahoma State	2	-11	0	1	22-14-1	125	0	21
Minnesota	4	-14	0	3	44-22-0	463	5	56
at North Texas	3	-12	0	0	45-21-0	322	1	74
at Kentucky	1	-8	0	0	25-15-1	184	1	22
USF	4	-8	0	1	47-23-1	259	3	47
at ULL	8	-18	0	2	45-26-0	308	4	30
ULM	0	0	0	0	54-35-2	317	1	29
Arkansas State	4	-5	1	3	42-22-2	268	3	56
at Florida	3	-12	1	1	33-18-0	290	1	57
at FIU	1	3	0	3	30-20-1	330	4	69
at Troy	5	-5	3	0	34-23-0	291	2	50
vs. Memphis	1	-8	0	0	32-25-1	336	5	32
2006 Game-by-G	ame							
		RUSH	ING		[PA	SSIN	G	
Opponent	No.	Yds	TD	Lg	A-C-I	Yds	TD	Lg
at Clemson	4	-13	0	3	21-9-0	104	0	29
at Kansas State	4	-15	0	2	11-4-1	46	0	22
at OSU	1	-8	0	0	15-10-1	107	0	20
at USC	5	-24	0	3	8-3-1	39	0	25
at ULM	1	-15	0	0	0-0-0	0	0	0
Southern Utah	0	0	0	0	11-7-1	87	1	22
ULL	1	-2	0	0	19-10-1	88	0	23
Arkansas State	0	0	0	0	0-0-0	0	0	0
at MTSU	1	0	0	0	30-18-1	223	1	26
Troy	2	-22	0	0	37-24-2	312	2	54
at North Texas	4	-2	0	1	22-10-0	101	0	26
FIU	2	-9	0	2	20-13-0	178	2	34
Career Game Hi	ghs							
Pass Att:		54			(10/27/07)			
Pass Comp:		35			(10/27/07)			
Pass Int:		4			nnesota (09		/	
Long:		74			Texas (09/)	
Passing Yards:		463	3		esota (09/15	5/07)		
Passing TDs:		5		Three				
Rush Att:		5		Two ti	imes			

at WKU (10/18/08),

at WKU (10/18/08)

UNT (11/08/08)

Three times

10

1

18

|---RUSHING---|

[-----PASSING-----|

#46

 $2009 \colon \text{Enters}$ the season as the most dominant fullback in the SBC.

2008: Earned offensive game ball for his effort against ULL.

Career	Rushing	Stats
--------	---------	-------

Year	GM	Att	Yards	Avg	TD	LG
2006	8	8	31	3.9	1	8
2007	12	58	311	5.4	1	41
2008	13	63	308	4.9	1	27
2009						
Total	33	129	650	5.1	3	41

Career Receiving Stats

Year	GM	Att	Yards	Avg	TD	LG
2006	8	1	5	5.0	0	5
2007	12	32	212	6.6	6	56
2008	13	23	168	7.3	2	29
2009						
Total	33	56	385	6.9	8	56

2009 Game-by-Game

Date Opponent 09/05 at Nebraska |---RUSHING---| |--RECEIVING--| No. Yds TD LI No. Yds TD LI

09/19 at South Carolina

09/26 ULM

10/03 Wyoming

10/17 at UNT

10/24 at ULL

10/31 MTSU

11/07 at UAB

11/14 ASU

11/21 at Troy

11/21 at 110y

11/20 WKU

11/05 at FIU

2008 Game-by-Game

---RUSHING---		--RECEIVING--							
Date Opponent	No. Yds	TD LI	No. Yds	TD LI					
08/30	at Texas	3	2	0	3	1	22	0	22

09/06 UAB	3	4	0	2	1	9	0	9
09/13 at Michigan State	4	18	0	5	1	-2	0	0
09/20 at Minnesota	3	17	0	15	3	19	0	13
09/30 at Middle Tenn.	8	25	0	7	0	0	0	0
10/07 Troy	6	40	0	19	2	6	0	5
10/18 at WKU	5	17	0	6	4	24	1	13
10/25 at ULM	10	61	0	27	5	27	0	9
11/08 UNT	4	15	0	8	2	5	1	3
11/15 ULL	5	58	1	22	0	0	0	0
11/22 at ASU	1	4	0	4	1	12	0	12
11/29 FIU	6	19	0	11	1	15	0	15
12/26 CMU	4	14	0	8	1	29	0	29

2007 Game-by-Game

		F	RUSE	IIN	G	R	ECE	IVI	\G
Date	Opponent	No.	Yds	TD	LI	No.	Yds	TD	LI
09/01	Middle Tenn.	8	53	0	25	3	14	0	5
09/08	at Oklahoma State	:1	6	0	6	1	1	0	1
09/15	Minnesota	5	27	0	12	3	14	2	9
09/22	at North Texas	4	17	0	7	2	4	0	6
09/29	at Kentucky	3	14	0	12	2	11	0	11
10/06	USF	10	59	0	14	0	0	0	0
10/20	at ULL	7	25	0	9	6	38	1	12
10/27	ULM	6	16	0	8	5	23	1	13
11/10	Arkansas State	3	15	0	8	4	71	2	56
11/17	at Florida	4	23	0	13	1	8	0	8
11/24	at FIU	1	2	0	7	7	1	0	6
12/01	at TROY	5	49	1	41	4	22	0	8

Career Game Highs

Rush Att:	10	Twice USF (10/06/07): ULM
		(10/25/08)

 Rush Yards:
 61
 at ULM (10/25/08)

 Rush TDs:
 1
 Three times

 Rush Long:
 41
 Troy (12/1/07)

 Receptions:
 6
 Twice

Rec. Yards: 71 Arkansas State (11/10/07)

Rec. TDs: 2 Twice



$100 \cdot 100 \cdot 100$



Has recorded a reception in his last 25 games.

2008: Redshirted after a spring knee surgery...wanted to continue to travel with the team so he worked in the equipment room...also elected to continue helping through the bowl game despite the fact he could have dressed and not played.

- Named to the 2008 Lombardi Award Preliminary Watch List
- · First-Team All-Sun Belt Selection
- Selected to Phil Steele's Mid-Season All-Sun Belt First Team
- Tied for no. 77 nationally among receivers for receptions per game
- · Listed no. 89 in receiving yards per game

New Orleans Bowl: Recorded seven receptions for a total of 97 yards and one touchdown...longest reception was 27 yards.

2007: Started the season off with a bang...was instrumental in the Middle Tennessee victory...combined with Cortez Gent to become the first FAU players to have 100+ yards in a game...earned the offensive game ball following the North Texas game...had seven receptions against USF in the Owls near miss against the No. 6 Bulls...served as the captain at Kentucky...had seven receptions for 97 yards and a score in the New Orleans Bowl victory over Memphis...named first team all-state by the *Miami Herald*.

2006: Played in every game and recorded a reception in every game...recorded a career-high 66 yards on four receptions at Middle Tennessee...had an outstanding off-season in the weight room.

2005: Played in 11 games and recorded seven tackles, including four solo tackles, all on special teams.

2009 Game-by-Game

Date 09/05	Opponent at Nebraska	No.	Yds	TD LI
09/19	at South Carolina			
09/26	ULM			
10/03	Wyoming			
10/17	at UNT			
10/24	at ULL			
10/31	MTSU			
11/07	at UAB			
11/14	ASU			
11/21	at Troy			
11/28	WKU			
12/05	at FIU			

2007 Game-by-Game

2007 Game-Dy-Game											
Opponent	Rec.	Yds	TD	Lg							
MTSU	2	57	1	42							
at Oklahoma State	3	24	0	16							
Minnesota	5	104	0	56							
at North Texas	6	94	0	29							
at Kentucky	4	63	0	22							
USF	7	82	1	32							
at ULL	5	49	1	17							
ULM	8	65	0	11							
Arkansas State	4	56	0	26							
at Florida	1	12	0	12							
at FIU	5	70	0	21							
at Troy	6	52	1	16							
vs Memphis	7	97	1	29							
	Opponent MTSU at Oklahoma State Minnesota at North Texas at Kentucky USF at ULL ULM Arkansas State at Florida at FIU at Troy	Opponent Rec. MTSU 2 at Oklahoma State 3 Minnesota 5 at North Texas 6 at Kentucky 4 USF 7 at ULL 5 ULM 8 Arkansas State 4 at Florida 1 at FIU 5 at Troy 6	Opponent Rec. Yds MTSU 2 57 at Oklahoma State 3 24 Minnesota 5 104 at North Texas 6 94 at Kentucky 4 63 USF 7 82 at ULL 5 49 ULM 8 65 Arkansas State 4 56 at Florida 1 12 at FIU 5 70 at Troy 6 52	Opponent Rec. Yds TD MTSU 2 57 1 at Oklahoma State 3 24 0 Minnesota 5 104 0 at North Texas 6 94 0 at Kentucky 4 63 0 USF 7 82 1 at ULL 5 49 1 ULM 8 65 0 Arkansas State 4 56 0 at Florida 1 12 0 at FIU 5 70 0 at Troy 6 52 1							

2006 Game-by-Game

Date	Opponent	Rec.	Yds	TD	Lg
09/02	at Clemson	3	8	0	6
09/09	at Kansas State	2	14	0	9
09/16	at Oklahoma State	2	13	0	7
09/23	at South Carolina	1	25	1	25
09/30	at ULM	1	11	0	11
09/02	Southern Utah	1	11	1	11
10/18	ULL	3	36	0	23
10/28	Arkansas State	1	0	0	0
11/04	at MTSU	4	66	0	26
11/11	Troy	3	24	0	9
11/18	at North Texas	4	19	0	9
11/25	FIU	1	34	0	34

Career Receiving Statistics

Year	Games	Rec.	Yds	TD	Lg
2006	12	26	261	2	34
2007	13	63	825	5	56
2008	Redshii	rted			
Total	25	89	1086	7	56

Career Game Highs

Career Game rights		
Rush Att:	10	Twice USF (10/06/07)
		ULM (10/25/08)
Rush Yards:	61	at ULM (10/25/08)
Rush TDs:	1	Three times
Rush Long:	41	Troy (12/1/07)
Receptions:	6	Twice
Rec. Yards:	71	Arkansas State (11/10/07)
Rec. TDs:	2	Twice



H87

First team Preseason All-Sun Belt Has a reception in his last 15 games.

Named 2008 Second Team All-Sun Belt

2008: Listed first on the depth chart the final two weeks of preseason...UAB performance was praised by Schnellenberger...tallied three catches for 50 yards and several were athletic grabs...led all receivers against Troy...scored his second career touchdown versus Troy, both collegiate scores came against the Trojans...had seven catches for 80 yards including a touchdown reception with :18 remaining to tie the FIU game at 50...had two TD receptions versus FIU.

Career Receiving Stats

Year	GM	Att	Yards	Avg	TD	LG
2006	6	12	135		1	19
2007	11	16	127	7.9	0	20
2008	13	45	642	14.3	4	62
2009						
Total	30	73	904	12.4	5	62
1000	-	, .	,		•	-

2009 Game-by-Game

2009 C	Same-by-Game					
		F	RUSH	ING-	-RECEIVING-	
Date	Opponent	No.	Yds	TD	LI	No. Yds TD LI
09/05	at Nebraska					
09/19	at South Carolina					
09/26	ULM					
10/03	Wyoming					
10/17	North Texas					
10/24	at ULL					
10/31	MTSU					
11/07	at UAB					
11/14	Arkansas State					
11/21	at Troy					
11/28	WKU					
12/05	at FIU					

2008 Game-by-Game

		F	RUSH	ING-		-RECEIVING			
Date	Opponent	No.	Yds	TD	LI	No.	Yds	TD	LI
08/30	at Texas	0	0	0	0	4	93	0	62
09/06	UAB	0	0	0	0	3	50	0	25
09/13	at Michigan State	0	0	0	0	3	41	0	41
09/20	at Minnesota	0	0	0	0	1	11	0	11
09/30	at Middle Tenn	0	0	0	0	3	35	0	18
10/07	Troy	0	0	0	0	6	82	1	26
10/18	at WKU	0	0	0	0	2	27	0	24
10/25	at ULM	0	0	0	0	4	41	0	14
11/08	UNT	0	0	0	0	1	9	0	9
11/15	ULL	0	0	0	0	5	86	1	48
11/22	at ASU	0	0	0	0	1	17	0	17
11/29	FIU	0	0	0	0	7	80	2	20
12/26	CMU	0	0	0	0	5	70	0	24

2007 Game-by-Game

	•	F	RUSH	ING-		-RECEIVING-			
Date	Opponent	No.	Yds	TD	LI	No.	Yds	TD	LI
09/01	MTSU	0	0	0	0	0	0	0	0
09/08	at Oklahoma State	0	0	0	0	2	17	0	12
09/15	Minnesota	0	0	0	0	3	18	0	16
09/22	at North Texas	0	0	0	0	1	2	0	2
09/29	at Kentucky	0	0	0	0	2	1	0	11
10/06	USF	0	0	0	0	2	0	0	0
10/20	at ULL	0	0	0	0	0	0	0	0
10/27	ULM	0	0	0	0	3	24	0	19
11/10	Arkansas State	0	0	0	0	0	0	0	0

11/17 at Florida 0 0 0 0 2 31 0 20 12/21 vs Memphis 0 0 0 0 1 14 0 14


Career Game Highs

 Receptions:
 7
 FIU (11/29/08)

 Rec. Yards:
 93
 at Texas (08/30/08)

 Rec. TDs:
 2
 FIU (11/29/08)

 Rec. Long:
 62
 at Texas (08/30/08)





Member of the Biletnikoff Watch List Led all receivers the last two seasons.

Recorded a reception in 24 of his last 25 games and 27 of the 34 career games played.

2008: Was a preseason first team All-Sun Belt selection... tallied 74 yards against Texas...showed his athletic ability against UAB with diving catches, eight receptions for 146 yards and a touchdown toss to Chris Bonner for 33 yards...3rd in the Sun Belt in receiving yards...hauled in the game-winning reception at ULM with 22 seconds remaining in the game, amidst double coverage...had seven receptions for 108 yards and three TDs, including the game-winning overtime catch versus FIU...his three scores versus FIU propelled him into the FAU career record book in touchdown receptions.


Career Receiving Stats

Year	GMs	No.	Yds	Avg	TD	LG
2006	9	6	66	11.0	0	21
2007	12	64	1082	16.9	9	74
2008	13	60	935	15.6	9	44
2009						
Total	34	130	2083	16.0	18	74

2009 C	Game-by-Game								
	-	RUSHING				-RECEIVING-			
Date	Opponent	No.	Yds	TD	LI	No.	Yds 7	TD LI	
09/05	at Nebraska								
09/19	at South Carolina								
09/26	ULM								
10/03	Wyoming								
10/17	North Texas								
10/24	at ULL								
10/31	MTSU								
11/07	at UAB								
11/14	Arkansas State								
11/21	at Troy								
11/28	WKU								
12/05	at FIU								

2008 Game-by-Game

		-	I	RUSH	ING-		-RECEIVING]			
	Date	Opponent	No.	Yds	TD	LI		Yds	TD	LI
Ī	08/30	at Texas	0	0	0	0	3	59	0	33
١	09/06	UAB	0	0	0	0	8	146	1	39
ı	09/13	at Michigan State	0	0	0	0	0	0	0	0
ı	09/20	at Minnesota	0	0	0	0	4	50	0	17
	09/30	at Middle Tenn.	0	0	0	0	3	32	0	16
	10/07	Troy	0	0	0	0	5	64	0	32
	10/18	at WKU	0	0	0	0	3	50	0	22
	10/25	at ULM	0	0	0	0	5	73	2	25
	11/08	UNT	0	0	0	0	7	116	2	30
	11/15	ULL	0	0	0	0	3	66	0	44
	11/22	at ASU	0	0	0	0	5	73	0	35
ı	11/29	FIU	0	0	0	0	7	108	3	29
ı	12/26	CMU	0	0	0	0	7	98	1	19
	2007 G	Same-by-Game								
				RUSH				CEI		
	Date	Opponent	No.	Yds	TD	LI		Yds		
	09/01	MTSU	0	0	0	0	2	21	1	14
ı	09/08	at Oklahoma State								
ı	09/15	Minnesota	0	0	0	0	4	109	0	42
ı	09/22	at North Texas	0	0	0	0	4	96	1	74
ı	09/29	at Kentucky	0	0	0	0	5	53	1	20
	10/06	USF	0	0	0	0	7	61	1	14
	10/20	at ULL	0	0	0	0	5	82	1	30
	10/27	ULM	0	0	0	0	11	142	0	29
	11/10	Arkansas State	0	0	0	0	5	48	0	17
	11/17	at Florida	0	0	0	0	6	118	1	35
	11/24	at FIU	0	0	0	0	4	145	2	69
	12/01	at Troy	0	0	0	0	8	155	1	50
	12/21	vs Memphis	0	0	0	0	3	52	0	32
		_								
	100+ C									
	12/01/0	2		55						
	09/06/0			46						
ı	11/24/0			45						
I	10/27/07 ULM			42						
I	11/17/07 Florida			18						
I	11/08/0			16						
	09/15/07 Minnesota		1	09						





2009: Will begin the year as the no. 2 signal caller...received the bulk of snaps in the spring.

Career Passing Stats

Year	GMS	Att-Cmp-Int	Yds	TD	Long	QB EFF.
2007	3	5-2-0	19	0	13	71.92
2008	4	20-8-1	55	0	17	53.10
2009						
Totals	. 7	25-10-1	74	O	13	

Career Game Highs

 Pass Att:
 8
 at Texas (08/30/08)

 Pass Comp:
 3
 at Minnesota (09/13/08)

 Pass Int:
 1
 UNT (11/08/08)

 Long:
 17
 ULL (11/15/08)

 Passing Yards:
 22
 at Minnesota (099/13/08)

 Rush Att:
 3
 at Florida (11/17/07)

 Rush Yards:
 6
 at Texas (08/30/08)

Rush TDs: 1 at Florida International (11/24/07)

Rush Long: 6 at Texas (08/30/08)

Alfred Morris • Sophomore • RB • 5-11 • 222 • Pensacola, FL • Pine Forest HS



Motor City Bowl: Travel squad member.

2008: Played in 11 games...tallied seven carries for 23 yards...longest carry was nine yards versus North Texas...game high was four carries for 18 yards at North Texas...also had 10 tackles on special teams including seven solo tackles.

2009 Game-by-Game

Date Opponent 09/05 at Nebraska 09/19 at South Carolina

09/26 ULM 10/03 Wyoming 10/17 North Texas 10/24 at ULL 10/31 MTSU 11/07 at UAB 11/14 Arkansas State 11/21 at Troy 11/28 WKU 12/05 at FIU |---RUSHING---| |-RECEIVING-| No. Yds TD LI 2008 Game-by-Game

		R	USH	ING		-RE	CEIV	VINC	G
Date	Opponent	No.	Yds	TD	LI	No.	Yds	TD	LI
08/30	at Texas	1	0	0	0	0	0	0	0
09/20	at Minnesota	0	0	0	0	0	0	0	0
09/30	at MTSU	0	0	0	0	0	0	0	0
10/07	Troy	0	0	0	0	0	0	0	0
10/18	at WKU	0	0	0	0	0	0	0	0
10/25	at ULM	0	0	0	0	0	0	0	0
11/08	UNT	4	18	0	9	0	0	0	0
11/15	ULL	2	5	0	4	0	0	0	0
11/22	at ASU	0	0	0	0	0	0	0	0
11/29	FIU	0	0	0	0	0	0	0	0
12/26	vs CMU	0	0	0	0	0	0	0	0



Strong Preseason

2009: Will provide another athletic option for the FAU quarterbacks

2008: Earned the team's "Bone Award" versus ULL...first offensive player to earn the "Bone Award."

Career Receiving Stats

Year	GMs	No.	Yds	Avg	TD	LG
2007	13	19	246	12.9	1	46
2008	13	25	257	10.3	2	30
2009						
Total	26	44	503	11.4	3	46

2009 Game-by-Game

Opponent
at Nebraska
at South Carolina
ULM
Wyoming
North Texas
at ULL
MTSU
at UAB
Arkansas State
at Troy
WKU

|---RUSHING---||-RECEIVING-] No. Yds TD LI No. Yds TD LI

		-RUSHING-				-RECEIVING-				
Date	Opponent	No.	Yds	TD	LI	No.	Yds	TD	LI	
08/30	at Texas	0	0	0	0	1	0	0	0	
09/06	UAB	0	0	0	0	3	51	2	30	
09/13	at Michigan State	0	0	0	0	2	15	0	8	
09/20	at Minnesota	0	0	0	0	6	61	0	12	
09/30	at MTSU	0	0	0	0	3	42	0	15	
10/07	Troy	0	0	0	0	2	29	0	18	
10/18	at WKU	0	0	0	0	2	16	0	8	
10/25	at ULM	0	0	0	0	2	6	0	6	
11/08	UNT	0	0	0	0	1	8	0	8	
11/15	ULL	0	0	0	0	1	14	0	14	
11/22	at ASU	1	-3	0	0	2	15	0	11	
11/29	FIU	0	0	0	0	0	0	0	0	
12/26	CMU	0	0	0	0	0	0	0	0	

2007 Game-by-Game

	•								
		R	USH	NG-		-RE	CEIV	INC	3-
Date	Opponent	No.	Yds	TD	LI	No.	Yds	TD	LI
09/0	MTSU	0	0	0	0	0	0	0	0
09/08	at Oklahoma State	0	0	0	0	3	23	0	12
09/15	Minnesota	0	0	0	0	4	83	1	46
09/22	at North Texas	0	0	0	0	1	10	0	10
09/29	at Kentucky	0	0	0	0	0	0	0	0
10/06	USF	0	0	0	0	0	0	0	0
10/20	at ULL	0	0	0	0	0	0	0	0
10/27	ULM	0	0	0	0	1	4	0	4
11/10	Arkansas State	0	0	0	0	1	8	0	8
11/17	at Florida	0	0	0	0	2	23	0	24
11/24	at FIU	0	0	0	0	3	22	0	13
12/01	at TROY	0	0	0	0	0	0	0	0
12/21	vs Memphis	0	0	0	0	4	73	0	30

le Receiver • 6-3 • 195 • Miami, FL • Norland HS

2008 Game-by-Game

12/05 at FIU

hris Bonner • R-Senior • Wide Receiver • -3 • 205 • Tampa, FL • Gaither HS



Motor City Bowl: Posted his season long reception, a 52-yard score that gave FAU its second lead of the game at 7:57 in the third.

2008: Started 10 of 13 games and recorded a career-high 420 yards on the season...recorded a reception in all but two games...had a season high six receptions and 132 yards in the epic FAU/FIU Shula Bowl...in the closing three minutes of regulation, Bonner had three receptions for a total of 86 yards to set up two scores and tie the game.

Career Receiving

Year	Gms	No	Yds	Avg	TD	Long
2006	12	14	178	12.7	0	47
2007	13	25	420	16.8	0	57
2008	13	22	422	19.1	3	52
2009						
Total	38	61	1020	16.7	3	57



2009:

Member of the Ray Guy Watch List

2008: Has served as the team's primary punter in 2008... had a career-high 10 punts versus Michigan State, four of which placed the Spartans inside the 20...had five punts and earned the special teams' game ball following WKU victory.

Career Punting

|--PUNTING--|

Date	Gm	No	Yds	Avg	Long	Blkd	TB	FC	50+	I20
2006	1	4	166	41.5	51	0	0	2	1	1
2007	12	40	1607	40.2	63	1	1	4	7	6
2008	13	62	2375	38.3	55	2	6	14	3	20
2009										
Total	24	100	3014	30 1	63	3	7	18	11	22

2009 Game-by-Game Punts

Date	Opponent	NoYds	Avg	Long Blkd	TB	FC	50+ I	20
------	----------	-------	-----	-----------	----	----	-------	----

09/05 at Nebraska

09/19 at South Carolina

09/26 ULM

10/03 Wyoming

10/17 North Texas

10/24 at ULL

10/31 MTSU

11/07 at UAB

11/14 Arkansas State

11/21 at Troy

11/28 WKU


12/05 at FIU

2008 Game-by-Game Punts

Date	Opponent	No	Yds	Avg	Long	Blkd	TB	FC	50+	I20
08/30	at Texas	7	285	40.7	54	0	2	2	1	2
09/06	UAB	1	34	34.0	34	0	0	1	0	1
09/13	MI State	10	365	36.5	49	0	0	1	0	4
09/20	at Minn.	4	163	40.8	46	0	1	2	0	1
09/30	at MTSU	5	168	33.6	45	0	0	0	0	1
10/07	Troy	3	107	35.7	42	0	0	1	0	1
10/18	at WKU	5	187	37.4	46	0	0	1	0	2
10/25	at ULM	1	29	29.0	29	0	0	0	0	1
11/08	UNT	3	124	41.3	55	0	1	2	1	2
11/15	ULL	4	168	42.0	51	0	1	1	1	0
11/22	at ASU	7	266	38.0	48	0	1	2	0	0
11/29	FIU	6	245	40.8	49	2	0	1	0	3
12/26	CMU	6	234	39.0	46	2	0	2	0	2

2007 Game-by-Game Punts

Date	Opponent	No	Yds	Avg	Long	Blkd	TB	FC	50+	I20
09/01	MTSU	5	187	37.4	63	1	0	1	1	1
09/08	at Ok. State	8	384	48.0	54	0	0	1	4	2
09/15	MINN.	5	169	33.8	47	0	0	0	0	0
09/22	at N. Texas	6	242	40.3	49	0	0	2	0	1
09/29	at Kentucky	4	178	44.5	54	0	0	0	1	1
10/06	USF	6	205	34.2	44	0	0	0	0	1
10/20	at ULL	1	36	36.0	36	0	0	0	0	0
11/10	ASU	0	0	0.0	0	0	0	0	0	0
11/17	at Florida	0	0	0.0	0	0	0	0	0	0
11/24	at FIU	0	0	0.0	0	0	0	0	0	0
12/01	at TROY	4	179	44.8	62	0	1	0	1	0
12/21	vs Memphis	1	27	27.0	27	0	0	0	0	0





Motor City Bowl: Recorded two tackles including half-tackle for a loss of one yard.

2008: Returned from a 2007 mid-season knee surgery stronger, more confident and with a drive that had been unmatched...posted a strong spring and preseason...helped to solidify a line that needed to provide a better pass rush...recorded a tackle in every game played, but one...had a season-high four tackles twice the first at Middle Tennessee, all solo, and the second against ULL...had three at Texas...ended the season...only lineman to start every game.

Career Stats Year

Year	GMS	UT	ΑT	TT	TFL	SACKS	
2005	11	8	11	19	1.0-6	1-6	
2006	12	11	1	12	0.5-0	0-0	
2007	4	4	5	9	2.0-8	1-4	
2008	13	14	14	28	5.0-12	0.5-2	
2009							
Total	40	37	31	68 8.	5-26	2.5-12	

Career Highs

Solo Tackles: Four times Assisted at FIU (11/26/05), Tackles: ULL (11/15/08) Total Tackles: at FIU (11/26/05) ULL (11/15/08) Yards Tackles for a Loss: 1.5 for a Loss: at Arkansas State (10/22/05) Sacks: Three times Yards by Sack: at ASU (10/22/05)

sh Savidge • R-Senior fensive Line • 6-2 • 285 • Naples, FL • Naples HS

arvoris Hill • R-JuniorDefensive Back •10 • 170 • Miami, FL •Central HS



One of just three defensive players with significant playing time.

2008: Returns after contributing on both special teams and in the nickel packages...has started every game in 2008...plays a major role in the coverage package...recorded his first collegiate INT versus UNT.

Career Tackles

Year	GMS	UT	AT	TT	TFL	INT-YDS	PBU	FR
2007	13	15	8	23	0.0 - 0	0-0	1	0
2008	13	27	14	41	0.0 - 0	1-1	3	0
2009								
Total	26	42	22	64	0.0 - 0	1-1	4	0

Sethuri Sethur

2008: Hampered slightly during camp, but was full speed the last week of camp...will have assistance with a strong core of returners...also handles punt return duties...recorded his first tackle for a loss at WKU.

Career Tackles

Year	GMS	UT	AT	TT	TFL	INT-YDS	PBU	FR
2007	13	38	15	53	0.0 - 0	7-17	2	1
2008	13	21	14	35	1.5-3	1-0	2	1
2009								
Total	26	59	29	88	1.5-3	8-17	4	2

2009 Game-by-Game Punts

Date	Opponent	UT AT	TT	INT-YDS PBU	FR
09/05	at Nebraska				
09/19	at South Carolina				
09/26	ULM				
10/03	Wyoming				
10/17	North Texas				
10/24	at ULL				
10/31	MTSU				
11/07	at UAB				
11/14	Arkansas State				
11/21	at Troy				
11/28	WKU				
12/05	at FIU				

2008 Game-by-Game

Date	Opponent	UT	AT	TT	INT-YDS	PBU	FR
08/30	at Texas	4	2	6	0-0	1	0
09/06	UAB	1	3	4	0-0	0	0
09/13	at Michigan State	0	1	1	0-0	0	0
09/20	at Minnesota	1	1	2	1-0	0	0
09/30	at Middle Tenn	1	0	1	0-0	0	0
10/07	Troy	1	0	1	0-0	0	0

10/18	at WKU	2	1	3	0-0	0	0
10/25	at ULM	0	0	0	0-0	0	0
11/08	UNT	1	0	1	0-0	0	0
11/15	ULL	1	1	2	0-0	0	1
11/22	at ASU	1	0	1	0-0	0	0
11/29	FIU	4	2	6	0-0	0	0
12/26	CMU	4	3	7	0-0	0	0

2007 Game-by-Game

Date	Opponent	$\mathbf{U}\mathbf{T}$	AT	TT	INT-YDS	PBU	FR
09/01	Middle Tenn.	2	3	5	1-0	0	0
09/08	at Oklahoma State	5	0	5	0-0	0	0
09/15	Minnesota	5	2	7	3-17	0	0
09/22	at North Texas	0	1	1	2-0	1	0
09/29	at Kentucky	5	1	6	1-0	0	0
10/06	USF	5	1	6	0-0	0	0
10/20	at ULL	4	2	6	0-0	0	0
10/27	ULM	3	0	3	0-0	0	0
11/10	Arkansas State	0	3	3	0-0	0	0
11/17	at Florida	5	2	7	0-0	0	0
11/24	at FIU	0	0	0	0-0	0	0
12/01	at Troy	1	0	1	0-0	0	0
12/21	vs Memphis	3	0	3	0-0	1	0

Also Returns Punts





2008: Had been limited with a shoulder injury...returned to the game versus UNT a game that he recorded one solo and an assist in limited action.

Career Tackles

Year	GMS	UT	ΑT	TT	TFL	INT-YDS	PBU	FR
2006	5	6	5	11	0-0	0-0	1	0
2008	7	6	5	11	0-0	0-0	2	0
2009								
Total	12	12	10	22	0-0	0-0	3	0

May Return Kicks

R-Senior 6-0 · 180 FL · 43

d Alexander • R-Junior • Defensive Back • -1 • 172 • Margate, FL • Coral Springs HS



2008: Recorded his first collegiate interception against Troy...added a second INT at WKU in the end zone...recorded his third INT of the season against ULL.

Career Tackles

Year	GMS	UT	ΑT	TT	TFL	INT-YDS	PBU	FF
2007	9	4	0	4	0.0 - 0	0-0	0	0
2008	13	26	16	42	1-1	3-24	2	0
Total	22	30	16	46	1-1	3-24	2	0



2008: Gained experience and praise as a true freshman a year ago on special teams...will move or see time at one of the safety positions a unit that lost two starters to graduation...saw action against No. 11 Texas...recorded a blocked extra point attempt that culminated in a two point return by Darian Thomas versus UNT...added four tackles in the same game including two on special teams...earned FAU's special team's game ball for his efforts...pulled down the onside kick to FIU that set up FAU's 51-yard game-tying drive

Career Tackles

Year	GMS	UT	AT	TT	TFL	INT-YDS	PBU	FR
2007	11	5	3	8	0-0	0-0	0	1
2008	13	15	9	24	0-0	0-0	0	0
2009								
Total	24	20	12	32	0-0	0-0	0	1

Austin Jensen • Junior Defensive Back • 6-2 • 200 • Bradenton, FL • Manatee HS



2008: Saw his first action against Texas and played well...recorded a solo tackle...extended playing time against UAB and recorded four tackles and a hurry.

Career Tackles

Year	GMS	UT	AT	TT	TFL	SACKS	QBH
2008	10	6	5	11	0.5-1	0.0-0	1
Total	10	6	5	11	0.5 - 1	0.0-0	1

Jamere Johnson • R-Sophomore Pefensive Line • 6-4 • 220 Vesley Chapel, FL • Wharton HS

ino Cox • Junior •Defensive Line •• 240 • Tampa, FL •Wharton HS



2008: Worked into the line-up as a true freshman, primarily due to injuries, but excelled and drew praise by the coaching staff and teammates...expected to share time in '08...played against Texas...recorded two tackles versus UAB.

Career Tackles

Year	GMS	UT	AT	TT	TFL	SACKS
2007	10	6	1	7	3.0-6	0-0
2008	10	2	4	6	0.5-2	0.0 - 0
2009						
Total	20	8	5	13	3.5-8	0.0-0



2008: Supported Frantz Joseph at middle linebacker ... increased playing time...was an instrumental part of the 2007 special teams and is a leader on special teams once again.

Career Tackles

Year	GMS	UT	AT	TT	TFL	SACKS
2007	12	6	0	6	0.0 - 0	0.0 - 0
2008	12	4	7	11	0.0 - 0	0.0 - 0
Total	24	10	7	17	0.0 - 0	0.0 - 0

Career Highs

Solo Tackles: 2 Twice at Oklahoma State (09/08/07)

ULM (10/27/07) Assisted Tackles: 3 ULL (11/15/08)

Assisted Tackles: 3 ULL (11/15/08)
Total Tackles: 4 ULL (11/15/08)

Tackles for a Loss: 0 Sacks: 0 Forced Fumbles: 0

Fumble Recovery: 1 Twice,

MTSU (09/01/07) at ULL (10/20/07)

lichael Lockley • R-JuniorLinebacker • 6-3 • 240Orlando, FL • Olympia HS

ard Bradwell • R-Senior • inebacker • 6-1 • 220 • Port Lauderdale, FL • Dillard HS



Fumble Recovery:

2008: Will see increased time at linebacker in 2008...will continue to be a big part of special teams while also seeing time at linebacker...will help fill the void left by Cergile Sincere who was one of four seniors that graduated...had a breakout game versus Troy with a team-leading and career high 12 tack-les...efforts against UNT was praised by Schnellenberger...tied for the team lead in that game with six total tackles, including one for a loss of three yards.

Career Tackles

Year	GMS	UT	AT	TT	TFL	SACKS
2005	10	1	1	2	0.0 - 0	0-0
2006	INJ					
2007	11	8	8	16	1.0-5	0-0
2008	12	20	21	41	3.0-12	1-7
Total	33	29	30	59	4.0-17	1.0-7

Career Highs

Solo Tackles: 5 Troy (10/07/08)

Assisted Tackles: 7 Troy (10/07/08)
Total Tackles: 12 Troy (10/07/08
Tackles for a Loss: 1 MTSU (09/01/07)
Sacks: 1 FIU (11/29/08)
Forced Fumbles: 0

0

FAU Historically

Division I-AA

2001	(10	Games))

	R	USHI	NG	-	RI	ECEIVI	NG		PASSI	NG			KI	CK R	ET		P	UNT R	RET	tot	
	No.	Yds	TD	Lg	No.	Yds	TD	Lg	Cmp-Att-Int	Yds	TD	Lg	No	Yds	TD	Lg	No	Yds	TD	Lg	
Totals	338	915	12	44	116	1684	9	88	116-256-11	1684	9	88	40	895	0	85	25	266	2	75 2599	
Opponent	477	2136	21	79	114	1598	6	86	114-222-3	1598	6	86	32	601	0	51	32	281	1	34 3734	

		ГАСК	LES	- -SACKS-	-FUMBLE	2-		Pass Blk	d]	Kicks	-XPTS	S	1	
	Solo	Ast	Total	TFL-Yds	No-Yds	FF	FR-Yds	Int-Yds	QBH	Brk	Kick	Att-Mad	Run	Rcv	Saf	Pts
Totals	415	351	766	48.0-193	24-110	10	13-122	3-10	0	21	1	21-19	0	1	0	177
Opponent	336	260	596	77.0-336	44-202	11	8-41	11-121	4	50	2	28-25	1	0	1	245

		Р	UNTIN	G					FIELD	GOA	LS		KICKO	FFS		
	No	Yds Avg	Long	Blkd	TB	FC	50+	I20	Att-Made	Lg	Blkd	No	Yds	Avg	TB	OB
Totals	64	2374 37.1	52	2	2	12	2	15	8-4	34	0	33	2043	61.9	0	0
Opponent	52	1820 35.0	52	1	0	2	3	14	15-12	42	0	46	2571	55.9	0	0

2002 (11 Games)

	R	USHI	NG	-	RI	ECEIV	ING		PASSI	NG			K	ICK R	ET		P	UNT F	RET		tot
	No.	Yds	TD	Lg	No.	Yds	TD	Lg	Cmp-Att-Int	t Yds	TD	Lg	No	Yds	TD	Lg	No	Yds	TD	Lg	
Totals	424	764	9	27	122	1711	10	56	122-254-8	1711	10	56	54	918	0	40	28	181	1	21	2475
Opponent	497	2089	24	58	144	1928	16	66	144-253-6	1928	16	66	39	852	0	41	43	473	1	66	4017

		FACK	LES	- -SACKS-	-FUMBLE	-		Pass Blk	d]	Kicks	-XPTS	S		
	Solo	Ast	Total	TFL-Yds	No-Yds	FF	FR-Yds	Int-Yds	QBH	Brk	Kick	Att-Mad	Run	Rcv	Saf	Pts
Totals	439	387	826	71.0-271	32-156	17	13-21	6-147	4	29	4	22-17	0	0	0	176
Opponent	425	267	692	112.5-479	53-285	17	18-15	8-250	20	43	5	41-34	0	1	3	339

		P	UNTIN	G		-			FIELD (GOA	LS]	KICKO	FFS		
	No	Yds Avg	Long	Blkd	TB	FC	50+	I20	Att-Made	Lg	Blkd	No	Yds	Avg	TB	OB
Totals	81	2959 36.5	67	5	8	8	4	11	12-9	48	0	44	2571	58.4	0	0
Opponent	65	2189 33.7	51	4	4	8	1	12	18-11	45	0	66	3638	55.1	0	0

2003 (14 Games)

	R	USHI	NG	-	RI	ECEIV	ING	-	PASSI	NG			K	ICK R	ET		P	UNT I	RET	tot
	No.	Yds	TD	Lg	No.	Yds	TD	Lg	Cmp-Att-Int	Yds	TD	Lg	No	Yds	TD	Lg	No	Yds	TD	Lg
Totals	554	1788	17	38	249	3418	29	73	249-385-9	3418	29	73	43	813	0	55	38	304	2	50 5206
Opponent	520	2028	16	63	273	3146	20	63	273-480-17	3146	20	63	45	847	0	40	36	119	0	17 5174

		ГАСК	LES	- SACKS-	-FUMBLE	-		Pass Blko	1		F	Kicks	-XPTS	S		
	Solo	Ast	Total	TFL-Yds	No-Yds	FF	FR-Yds	Int-Yds	QBH	Brk	Kick	Att-Mad	Run	Rcv	Saf	Pts
Totals	560	475	1035	81.0-286	32-159	22	16-77	17-254	1	46	3	49-48	0	2	2	404
Opponent	511	520	1031	103.0-447	54-291	12	17-78	9-85	5	39	1	32-29	1	0	1	306

			PUNTIN	G					FIELD (GOA	LS		-KICKO	FFS		
	No	Yds Avg	Long	Blkd	TB	FC	50+	I20	Att-Made	Lg	Blkd	No	Yds	Avg	TB	OB
Totals	75	2899 38.7	57	0	4	12	7	22	15-12	53	0	77	4502	58.5	0	0
Opponent	74	2745 37.1	76	3	6	3	9	16	20-17	47	0	70	3758	53.7	0	0

FAU Historically

Began Move to Division I-A

2004	(12	Games))
------	------------	--------	---

	R	USHIN	\G	-	RF	ECEIVI	NG		PASSING			K]	ICK R	ET		P	UNT F	RET	tot
	No.	Yds	TD	Lg	No.	Yds	TD	Lg	Cmp-Att-Int Yds	TD	Lg	No	Yds	TD	Lg	No	Yds	TD	Lg
Totals	471	1521	16	50	218	3212	17	80	218-369-13 3212	17	80	33	630	0	53	39	367	0	45 4733
Opponent	400	1285	13	67	241	2851	12	59	241-434-16 2851	12	59	47	984	0	48	30	300	1	64 4136

		ГАСК	LES	- -SACKS-	-FUMBLE	;-		Pass Blk	d]	Kicks	-XPTS	S	l	
	Solo	Ast	Total	TFL-Yds	No-Yds	$\mathbf{F}\mathbf{F}$	FR-Yds	Int-Yds	QBH	Brk	Kick	Att-Mad	Run	Rcv	Saf	Pts
Totals	498	325	823	76.0-330	32-184	10	7-10	16-298	15	54	6	33-31	0	0	2	299
Opponent	533	322	855	98.0-348	31-177	10	10-0	13-63	23	41	6	22-21	0	3	0	207

		P		FIELD (GOA	LS	[]	KICKO	FFS							
	No	Yds Avg	Long	Blkd	TB	FC	50+	I20	Att-Made	Lg	Blkd	No	Yds	Avg	TB	OB
Totals	56	2346 41.9	66	0	7	5	9	16	28-20	49	4	63	3831	60.8	16	1
Opponent	70	2618 37.4	76	4	5	5	8	16	16-8	49	2	44	2395	54.4	6	1

2005 (11 Games)

	R	USHING		RI	ECEIV	ING	-	PASSING			K	ICK R	ET		P	UNT F	RET	tot
	No.	Yds TD	Lg	No.	Yds	TD	Lg	Cmp-Att-Int Yds	TD	Lg	No	Yds	TD	Lg	No	Yds	TD	Lg
Totals	423	1259 6	28	156	1956	13	66	156-297-17 1956	13	66	43	661	0	28	18	93	0	17 3215
Opponent	485	2399 28	73	145	1943	10	76	145-280-14 1943	10	76	29	687	0	43	33	261	1	31 4342

]	FACK	LES	-SACKS- -	-		Pass Blkd	l		F	Kicks	XPTS	S			
	Solo	Ast	Total	TFL-Yds	No-Yds	FF	FR-Yds	Int-Yds	QBH	Brk	Kick	Att-Mad	Run	Rcv	Saf	Pts
Totals	455	343	798	55-140	7-23	4	4-0	14-162	6	31	3	17-16	0	0	0	148
Opponent	422	328	750	131-414	42-227	11	8-2	17-332	4	32	4	42-38	0	1	1	339

		P	UNTIN	G		FIELD (GOA	LS		-KICKO	FFS					
	No	Yds Avg	Long	Blkd	TB	FC	50+	I20	Att-Made	Lg	Blkd	No	Yds	Avg	TB	OB
Totals	74	2816 38.1	64	2	3	16	7	18	10-4	50	2	35	2093	59.8	3	1
Opponent	49	1906 38.9	60	0	4	10	5	14	21-13	47	2	65	3707	57.0	15	5

First Year Eligible for a Bowl Game

2006 (12 Games)

	R	USHING-		RI	ECEIV	ING		PASSING			K	ICK R	ET		P	UNT I	RET	tot
	No.	Yds TD	Lg	No.	Yds	TD	Lg	Cmp-Att-Int Yds	TD	Lg	No	Yds	TD	Lg	No	Yds	TD	Lg
Totals	452	1313 9	47	189	2255	11	54	189-352-14 2255	11	54	46	868	0	53	16	207	0	29 3568
Opponent	397	1963 15	76	163	2049	16	70	163-305-18 2049	16	70	40	994	2	94	27	229	1	92 4012

]	ГАСК	LES	- -SACKS-	-FUMBLE	-		Pass Blke	ł]	Kicks	-XPTS	5		
	Solo	Ast	Total	TFL-Yds	No-Yds	FF	FR-Yds	Int-Yds	QBH	Brk	Kick	Att-Mad	Run	Rcv	Saf	Pts
Totals	464	270	734	60.0-206	20-130	11	8-12	18-219	4	33	0	20-18	0	1	1	181
Opponent	506	319	825	79.0-295	26-182	11	11-100	14-292	12	35	2	36-35	0	0	0	299

		P	FIELD (GOA	LS	F	CICKO	FFS								
	No	Yds Avg	Long	Blkd	TB	FC	50+	I20	Att-Made	Lg	Blkd	No	Yds	Avg	TB	OB
Totals	64	2399 37.5	53	0	2	16	3	15	14-9	41	1	43	2605	60.6	3	0
Opponent	44	1764 40.1	70	0	5	7	5	8	22-14	45	0	63	3860	61.3	13	4

FAU Historically

2007 RUSHING RECEIVING
TACKLES -SACKS- -FUMBLE- Pass Blkd KicksXPTS -Total Solo Ast Total TFL-Yds No-Yds FF FR-Yds Int-Yds QBH Brk Kick Att-Mad Run Rcv Saf Pts Totals 607 380 987 66.0-210 19-94 15 14-6 19-184 8 39 5 46-44 0 2 0 405 Opponent 539 396 935 83.0-274 14-129 5 4-18 11-155 5 49 5 48-47 0 2 0 432 Opponent 607
RUSHING RECEIVING
Totals 66 2373 36.0 55 3 6 14 3 20 14-11 37 0 64 3893 60.8 5 1 Opponent 61 2460 40.3 64 0 6 5 12 13 18-13 43 0 70 4352 62.2 8 4 2009 RUSHING
Totals Opponent TACKLES -SACKS- -FUMBLE- Totals Opponent Tackles -Sacks- -Fumble- Total Solo Ast Total TFL-Yds No-Yds FF FR-Yds Int-Yds QBH Brk Kick Att-Mad Run Rev Saf Pts Totals Opponent

FC 50+ I20

|-----PUNTING-----

Totals Opponent

No Yds Avg Long Blkd TB

|--FIELD GOALS--| |-----KICKOFFS-----|

Att-Made Lg Blkd No Yds Avg TB OB

The 2009 Owls

1 22 33 4 4 55 66 7 7 88 9 110 111 112 113 114 115 116 117	Player Avery Holley Avionne Rolle Lester Jean Conshario Johnson Tavious Polo Darian Thomas Chris Bonner Xavier Stinson Tarvoris Hill Rod Huggins Rusty Smith	Pos. WR RB WR WR DB DB WR	CI R-Jr R-So Jr R-Sr R-Jr R-So	Ht. 6-0 5-9 6-3 6-1	Wt. 165 180 195 190	Hometown (Previous School) Pompano Beach, FL (Ely) Miami, FL (Central) Miami, FL (Miami Norland)
2 3 3 4 5 6 7 8 9 10 11 12 13 14 15 16 17	Avionne Rolle Lester Jean Conshario Johnson Tavious Polo Darian Thomas Chris Bonner Xavier Stinson Tarvoris Hill Rod Huggins Rusty Smith	RB WR WR DB DB	R-So Jr R-Sr R-Jr	5-9 6-3 6-1	180 195	Miami, FL (Central) Miami, FL (Miami Norland)
3 4 5 7 7 8 8 9 110 111 12 13 14 15 16 17	Lester Jean Conshario Johnson Tavious Polo Darian Thomas Chris Bonner Xavier Stinson Tarvoris Hill Rod Huggins Rusty Smith	WR WR DB DB WR	Jr R-Sr R-Jr	6-3 6-1	195	Miami, FL (Miami Norland)
5 6 7 8 10 11 12 13 14 15 16 17	Tavious Polo Darian Thomas Chris Bonner Xavier Stinson Tarvoris Hill Rod Huggins Rusty Smith	DB DB WR	R-Jr		190	T EL (M:141-4)
56 77 88 99 110 111 122 133 144 155 166 177	Darian Thomas Chris Bonner Xavier Stinson Tarvoris Hill Rod Huggins Rusty Smith	DB WR				Tampa, FL (Middleton)
77 33 39) 110 111 122 133 144 155 166 177	Chris Bonner Xavier Stinson Tarvoris Hill Rod Huggins Rusty Smith	WR	K-50	5-11 5-10	175Fc	ort Lauderdale, FL (South Plantation) Jacksonville, FL (First Coast)
0 1 2 3 4 5 6 7 8W 8B	Tarvoris Hill Rod Huggins Rusty Smith	DЪ	R-Sr	6-3	195	Tampa, FL (Gaither)
0 1 2 3 4 5 6 7 8W 8B	Rod Huggins Rusty Smith	RB	R-Fr	5-9	228	Miami, FL (Chaminade-Madonna)
1 2 3 4 5 6 7 8W 8B	Rusty Smith	CB S	R-Jr R-Jr	6-0 6-1	170 185	Miami, FL (Central) Moore Haven, FL (HS)
3 4 5 6 7 8W 8B		QB	R-Sr	6-5	230	Jacksonville, FL (Sandalwood)
4 5 6 7 8W 8B	Jeff Van Camp	QB	R-Jr	6-5	222	Gulf Breeze, FL (Navarre)
5 6 7 8W 8B	Grant Glover	WR	R-Jr	5-9	170	Lakeland, FL (Bartow)
6 7 8W 8B	Graham Wilbert David Kooi	QB QB	R-Fr R-Fr	6-6 6-7	225 210	Valencia, CA (HS) Pensacola, FL (Pensacola Catholic)
8W 8B	Cortez Gent	WR	R-Sr	6-2	185	Chiefland, FL (HS)
8B	Mickey Groody	P	R-So	5-11	170	Pompano Beach, FL (St. Thomas Aquinas)
	Antonio Rodriguez	DB	R-Fr	5-11	209	Coral Springs, FL (Coral Gables)
	Alex Pecorella Treon Howard	WR DB	R-Sr Fr	5-11 5-10	189 150	Orlando, FL (Olympia) Fort Meade, FL (HS)
	Alex Fick	TE	R-So	6-3	210	Sugar Land, TX (Elkins)
0	Ross Gornall	K	R-Jr	5-11	190	Jupiter, FL (Palm Beach Gardens)
2	Erick McIntosh Keegan Peterson	DB K	R-Sr R-Sr	6-0 6-0	180Fc	ort Myers, FL (LeHigh High School) Riverview, FL (HS)
3	Winfred Strickland	DB	Fr	6-0	170	Cocoa, FL (HS)
	DeAndre Richardson	WR	Fr	6-2	180	Panama City, FL (Bay)
	Brentley Harstad	DB	Fr	6-1	189	Weston, FL (Cypress Bay
	Terrell Bradley Jeff Blanchard	DB RB	Fr R-Jr	5-10 5-9	185 195 I	Gainesville, FL (Eastside) Delray Beach, FL (Olympic Heights)
6	Curtis Cross	CB	R-So	5-10	170	Belle Glades, FL (Glades Central)
7	Marcus Bartels	DB	R-So	5-9	161	Hollywood, FL (Charles Flanagan)
	Willie Floyd David Haugabrook	RB LB	R-Jr Fr	5-9 6-0	185H	ollywood, FL (Chaminade-Madonna) Orlando, FL (Stratford)
9	Demetrius Williamson	DB	R-Fr	6-0	180	Daytona Beach, FL (Spruce Creek)
0	Mike Barasch	RB	R-Fr	5-9	200	Fort Lauderdale, FL (Univ. School)
1	Tyrie Allen	RB	Fr R-So	5-9	185	Davie, FL (Western)
2	Alfred Morris Kyle Watkins	RB RB	R-So R-Sr	5-11 6-2	222 230	Pensacola, FL (Pine Forest) Merritt Island, FL (HS)
	Keith Reaser	RB	Fr	5-10	165	Miami, FL (Killian)
	Alain Beauzil	WR	R-So	6-0	185	West Orange, NJ (Bayside)
5 6	Damian Fortner David Muniz	RB RB	Fr Jr	5-10 5-10	171 221	Miami, FL (Everglades) Fern Park, FL (Lyman)
6	David Terrell	SS	So	5-10	195	Boca Raton, FL (West Boca Raton)
7	Austin Jensen	S	Jr	6-1	200	Bradenton, FL (Manatee)
8	Ed Alexander	DB	R-Jr R-Jr	6-1 6-3	172 240	Margate, FL (Coral Springs, FL)
10	Malik Eugene Chris Jackson	LB FB	Fr	6-0	230	Tampa, FL (Freedom) Panama City, FL (Arnold)
1	Tony Walding	LB	Fr	6-1		elbourne, FL (Florida Air Academy)
2	Alex Pattee	LB	R-Fr	6-2	240	Hollywood, FL (Hollywood Hills)
3 4	Travis Jones Mark Soto	RB LB	Fr R-So	5-10 5-8	230	ort Saint Lucie, FL (Treasure Coast) Corpus Christi, TX (Flour Bluff)
5	Michael Lockley	LB	R-Jr	6-2	245	Orlando, FL (Olympia)
6	Willie Rose	RB	R-Sr	6-1	236	Lutz, FL (Gaither)
17 18	Edward Bradwell Yourhighness Morgan	LB LB	R-Sr R-Fr	6-1 6-3	227 245	Fort Lauderdale, FL (Dillard) Webster, FL (South Sumter)
	Brian Sirmans	SS	R-Fr	6-1	160	Jacksonville, FL (Robert E. Lee)
9B	Matthew McLaughlin	P/K	Fr	5-10	190	Tampa, FL (Tampa Catholic)
0	Chris Eterno	LB OL	R-Fr R-Fr	6-1 6-5	192 240	Pompano Beach, FL (St. Thomas)
2	Eric Hansen Chris Newbold	OL	Jr	6-4		Jacksonville, FL (Ed White) ort Lauderdale, FL (Pembroke Pines)
3	Samuel McRoy	OT	Jr	6-4	275 J	acksonville, FL (William M Raines)
4	Jared Pizzuti	OL	R-Fr	6-4	225	Longwood, FL (Lake Brantley)
5 6	Joseph Bailey Toney Moore	OT LB	R-Fr Fr	6-5 6-2	268 210	Kissimmee, FL (Gateway) West Palm Beach, FL (King's
	Toney moore	22		0.2		Academy)
7	David Hinds	LB	Fr	6-2	215	Miami, FL (Miami Edison)
8 9B	Dino Cox Ed Wertepny	DL OL	Jr R-Jr	6-3 6-5	260 235	Tampa, FL (Wharton) Tampa, FL (Sickles) 59W
	idon Hando	LB	Fr	6-3	225	Hollywood, FL (Plantation)
0	Carlton Falconer	OL	Fr	6-5	255	Fort Lauderdale, FL (Dillard)
1	Corey Davis Chris White	LB	So	5-11	215	Davie, FL (Nova)
2	DeAndre Williams	OL OT	R-Sr Fr	6-4 6-5	285 265	Pembroke Pines, FL (Everglades) Orlando, FL (Oak Ridge)
4	Max Karrick	OT	R-So	6-6	280	Palm City, FL (South Fork)
5	Mike Nweze	OL	Fr	6-4	283	Daytona Beach, FL (Mainland)
6 6	Randell Johnson Pierre Boisrond	LB LB	Fr Sr	6-3 6-1	210 240	Miami, FL (North Miami Senior) West Palm Beach, FL (Palm Beach
,			р т			Lakes)
7 8	Ryan Houston Jimmie Colley	OL OL	R-Jr Fr	6-3 6-3	260	elray Beach, FL (American Heritage Pace, FL (Pace)
9	Morgan Barnett	LS	Jr	6-3	230	Pensacola, FL (Escambia)
0	Lavoris Williams	OL	R-Sr	6-3	285	Fort Lauderdale, FL (Dillard)
1	Christopher Chappell David Matlock	DL OL	Fr R-Sr	6-8 6-2	298 290	Callahan, FL (West Nassau) Lake Wales, FL (Lake Wales)
3	Kevin Miller	OL	R-Sr R-Sr	6-2	330	Oakland Park, FL (Northeast)
4	Carl Spitale	OL	Sr	6-8	340	Royal Palm Beach, FL (HS)
5	Ryan Klopfer	DL	Fr	6-3	240	Sarasota, FL (Riverview)
6 7	Ryan Wischnefski David Huntt	OL DL	R-Jr Fr	6-2 6-1	317 225	Palm Bay, FL (Melbourne HS) Marathon, FL (HS)
8	Troy Niblack	OL	R-Fr	6-6	280	Orlando, FL (Edgewater)
9	Jordan Sessa	OL	R-Fr	6-5	280 F	ort Lauderdale, FL (South Broward)
	Amos Wood, Jr	WR	R-Fr	6-0	170	Davie, FL (Hollywood Hills)
	Rob Housler Paul Muse	TE TE	Sr R-Sr	6-5 6-2	230 250	Converse, TX (Judson) Jacksonville, FL (First Coast)
31		11.	17.01			Juckson vine, 1 L (1 not Coast)
30 31 32 33	Jamal Davis	WR	Fr	6-2	185	Fort Lauderdale, FL (Coral Springs

84	James Oboh	TE	Fr	6-4	210
85	Darian Williams	TE	R-So	6-3	210
86	Nexon Dorvilus	TE	Fr	6-4	225
87	Jamari Grant	TE	R-Sr	6-5	215
88	Jason Harmon	TE	R-Sr	6-3	215
89	Nick Osborne	DL	R-Fr	6-3	210
90	Mauricio Riquer	DT	R-Jr	6-4	285
91	Andy Czuprynski	DL	R-Fr	6-5	255
92	Kevin Cyrille	DL	R-So	6-4	275
93	Jarvis Givens	DT	R-So	6-3	305
94	Andrew Stryffeler	DE	Fr	6-5	235
95	Josh Savidge	DT	R-Sr	6-2	280
96	Jimmy Jean	DL	R-Fr	6-2	290
97	Jarred Williams	DE	Fr	6-3	215
98	Jamere Johnson	DE	R-So	6-4	240
99	Daniel Joseph	DL	Jr	6-0	250
	*				


Head Coach	oward Schnellenberger
Assist. Head Coach/LB	
Defensive Coordinator	
Offensive Coordinator	
Quarterbacks	
Tight Ends	
Defensive Ends	
Defensive Tackles	
Running Backs	
Offensive Line	
Graduate Assistant (O)	
Graduate Assistant (D)	
Head Trainer	
Video Coordinator	Steve Cutcher
Equipment Manager	Mike Short
Assistant Director Operations	
<u>*</u>	

Brookeville, MD (Sherwood)
North Lauderdale, FL (Northeast)
Miami, FL (North Miami Senior)
Jacksonville, FL (First Coast)
Tampa, FL (Riverview)
Fort Lauderdale, FL (Calvary
Christian)
Plantation, FL (South Plantation)
Venice, FL (North Port)
Miami, FL (North Miami Beach)
Miami, FL (Columbus)
Sanford, NC (Lee County)
Naples, FL (HS)
Fort Lauderdale, FL (Northeast)
Fort Walton Beach, FL (HS)
Wesley Chapel, FL (Wharton)
Lake Worth, FL (HS)



Offensive Two-Deep Notables

Quarterback



Rusty Smith, R-Sr, 6-5, 230 #11 Leader of the Owls...two time bowl game MVP..program record holder in nearly every category

#12

#28

#36

#80


#4

#87

#88

Jeff Van Camp, R-So, 6-5, 222 Received the bulk of the snaps in the spring...ran summer 7-on-7 drills

Left Tackle



Lavoris Williams, R-Sr, 6-4, 285 Will move into a line leadership role...started first 5 games and the final game of the '08 season at LT

Troy Niblack, R-Fr, 6-6, 280

Redshirt that will look for his first collegiate playing experience.

Running Back



Alfred Morris, R-So, 5-11, 222 Emerged as the team's running back midway through the spring as injuries provided an opportunity to move from FB to RB.

Willie Floyd, R-Jr, 5-9, 185

Has been an instrumental part of the return game...has the opportunity to step up at RB.

Left Guard



David Matlock, R-Sr. 6-3, 290 #72 Returns for his fourth season as a starter...played both '07 and '08 despite a torn ACL..most experienced lineman.

#53 Samuel McRoy, R-So, 6-4, 275 Will look to become a game time contributor.

Fullback



William Rose, R-Sr, 6-1, 227 #46 Leading returning rusher...has been among team rushing and passing leaders the last two seasons.

> David Muniz, Jr, 5-10, 221 Primary member of special teams...has chance to step up as Morris moved to RB.

Center



Ryan Wischnefski, R-Jr, 6-2, 317 #76 Earned the majority of the spirng snaps to

prepare to replace a four-year starter.

Jordan Sessa, R-Fr, 6-5, 280

#79 Redshirt that will look for his first collegiate experience

X Wide Receiver



Cortez Gent, R-Sr, 6-2, 185 #16 Returns as the team's leading receiver...program record holder...led all receivers the last two sea

Lester Jean, Jr, 6-3, 195

Worked tremendously hard throughout the summer...member of 2 deep as a true FR

Right Guard



Kevin Miller, , R-Sr, 6-3, 320 #73 Versatile lineman who returns with a new purpose...expect leadership...started 12 games in '08.

Jared Pizzuti, R-Fr, 6-4, 225 Redshirt who will look for his first collegiate experience.

Z Wide Receiver



Chris Bonner, R-Sr, 6-3, 195 Three-year starter...had a strong outing in the final game of 2008 at the Motor City Bowl.

Conshario Johnson, R-Sr, 6-1, 190 Will work to make an impact as a senior.

Right Tackle



Max Karrick, R-So, 6-6, 280 Step up during preseason to fill shoes of

> Spitale who was held out with an injury. Carl Spitale, R-Sr, 6-8, 330

Held a reserve role in '08 but stepped up for a big game in the Motor City Bowl.

Tight End



Jamari Grant, R-Sr, 6-5, 215 Standout performance in '08...expected to see quality time and complete a 2 TE duo.

Jason Harmon, R-Sr, 6-3, 215 Excited to return after a year away from the

game due to an injury...was instrumental in '07's success.

Special Teams Kicking

#22 - Keegan Peterson, R-So, 6-1, 180 #40 - Mickey Groody, R-So, 5-11, 170

#64

#20 - Ross Gornall, R-So, 6-1, 180

#69 - Morgan Barnett, JR, 6-3, 230

Defensive Two-Deep Notables

Left End



#92 Kevin Cyrille, R-So, 6-4, 275
Posted a strong spring after working on

Posted a strong spring after working on scout team fulfilling transfer requirements.

#82 Will play his 3rd pos. at FAU...contributed on ST in '08 after a back injury held him out.

Weak Side Linebacker



#47 Edward Bradwell, R-Sr, 6-1, 227
Has contributed the last two seasons, primarily on special teams...will move into '09 starting role.

#41 Tony Walding, Fr, 6-1, 210
Worked with the team beginning in January...will look for first collegiate action.

Left Tackle



#93

#89

#48

#58 Dino Cox, Jr, 6-3, 280
Has gained valuable experience behind
Jervonte Jackson...talent has been praised...will step up

Jarvis Givens, R-So, 6-3, 260 Saw action in '08...will push for a starting spot.

Left Cornerback



#5 Tavious Polo, R-Jr, 5-11, 175
Big play maker that has two seasons of playing experience under his belt, including All-American
FR campaign.

#21 Erick McIntosh, R-Sr, 6-0, 180
Injuries have hampered career...'09 will define his career.


Right Tackle



#95 Josh Savidge, R-Sr, 6-2, 285
Accepted the role of leader with confidence
and enthusiasm...enters year as a four-year starter...lone
lineman to return as a starter.
Chris Newbold, Jr, 6-4, 265

#52 Will look for his first collegiate playing experience

Strong Safety



#37

#18 Antonio Rodriguez, R-Fr, 5-11, 209
Will look for his first game experience

Austen Jensen, Jr, 6-2, 200 Contributed as a true freshman, has a strong sophomore campaign, especially late '09.

Right End



#99 Daniel Joseph, Jr, 6-1, 250
Mature walk-on who has contributed the last two seasons...expected to move to the right side.

Nick Osborne, R-Fr, 6-3, 210 Will look for his first collegiate experience.

Free Safety



#38 Ed Alexander, R-Jr, 6-1, 181
Leader of the moved into a starting spot in
'08...uses intellect to help his game...experience will be
key to young defense...one of three starters to return to

#10 Rod Huggins, R-Jr, 6-1, 205
Played in '08...part of the '07 "N" package.

Sam Linebacker



#39 Malik Eugene, R-Jr, 6-3, 230
Has seen action each of the last two seasons, primarily on ST...will step into starting role in '09.

Yourhighness Morgan, R-Fr, 6-3, 245 Redshirt who will seek his first collegiate game action in '09.

Right Cornerback



#9 Tarvoris Hill, R-Jr, 6-0, 169
One of three every day starters that return...
gained experience on a young '08 DB unit, will provide
experience in '09.

#26 Curtis Cross, R-So, 5-10, 170
Gained valuable experience in '08.

Middle Linebacker



#45 Michael Lockley, R-Jr, 6-3, 245
Has seen action on ST the last two seasons...will step into MLB starting spot in '09...has tremendous athletic tools.

#42 Alex Pattee, R-Fr, 6-2, 240 Redshirt who will seek first collegiate action

Special Teams Return

PR

#5 - Tavious Polo, R-Jr, 5-11, 175

KR

#2 - Avionne Rolle, R-So, 5-10, 180 #1 - Avery Holley, R-Jr, 6-0, 165

Florida Atlantic Two-Deep

September 1, 2009

LOT #70 - Lavoris Williams, R-Sr, 6-4, 285 #78 - Troy Niblack, R-Fr, 6-6, 280	LE #92 - Kevin Cyrille, R-So, 6-4, 275 #82 - Paul Muse, R-Sr, 6-4, 240
LOG	LT
#72 - David Matlock, R-Sr, 6-3, 290	#58 - Dino Cox, Jr, 6-3, 280
#53 - Samuel McRoy, R-So, 6-4, 275	#93 - Jarvis Givens, R-So, 6-3, 260
C	RT
#76 - Ryan Wischnefski, R-Jr, 6-2, 317	#95 - Josh Savidge, R-Sr, 6-2, 285
#79 - Jordan Sessa, R-Fr, 6-5, 280	#52 - Chris Newbold, Jr, 6-4, 265
RG	RE
#73 - Kevin Miller, R-Sr, 6-3, 330	#99 - Daniel Joseph, Jr, 6-1, 250
#54 - Jared Pizzuti, R-Fr, 6-4, 225	#89 - Nick Osborne, R-Fr, 6-3, 210
RT #64 - Max Karrick, R-So, 6-6, 280 #74 - Carl Spitale, R-Sr, 6-8, 330	SLB #39 - Malik Eugene, R-Jr, 6-3, 230 #48 - Yourhighness Morgan, R-Fr, 6-3, 245
TE	MLB
#87 - Jamari Grant, R-Sr, 6-5, 215	#45 - Michael Lockley, R-Jr, 6-3, 245
#88 - Jason Harmon, R-Sr, 6-3, 215	#42 - Alex Pattee, R-Fr, 6-2, 240
X #16 - Cortez Gent, R-Sr, 6-2, 185 #80 - Lester Jean, Jr, 6-3, 195	WLB #47 - Edward Bradwell, R-Sr, 6-1, 227 #41 - Tony Walding, Fr, 6-1, 210
RB #32 - Alfred Morris, R-So, 5-11, 222 #30 - Michael Barasch, R-Fr, 5-9, 200	CB #5 - Tavious Polo, R-Jr, 5-11, 175 #21 - Erick McIntosh, R-Sr, 6-0, 180
QB	SS
#11 - Rusty Smith, R-Sr, 6-5, 230	#18 - Antonio Rodriguez, R-Fr, 5-11, 209
#12 - Jeff VanCamp, R-Jr, 6-5, 210	#37 - Austen Jensen, Jr, 6-2, 200
FB	FS
#46 - William Rose, R-Sr, 6-1, 227	#38 - Ed Alexander, R-Jr, 6-1, 181
#8 - Xavier Stinson, R-Fr, 5-9, 228	#10 - Rod Huggins, R-Jr, 6-1, 205
Z #7 - Chris Bonner, R-Sr, 6-3, 195 #84 - Conshario Johnson, R-Sr, 6-1, 190	CB #9 - Tarvoris Hill, R-Jr, 6-0, 169 #26 - Curtis Cross, R-So, 5-10, 170
P	PR

#22 – Keegan Peterson, R-So, 6-1, 180 #40 – Mickey Groody, R-So, 5-11, 170

#20 - Ross Gornall, R-So, 6-1, 180

LS

#69 – Morgan Barnett, Jr, 6-3, 230

#5 - Tavious Polo, R-Jr, 5-11, 175

KR

#2 - Avionne Rolle, R-So, 5-10, 180 #21 - Erick McIntosh, R-Sr, 6-0, 180

FAU - the last time.

A kickoff was returned for a TD

FAU: none

Opponent: Jay Thomas (Minnesota), 91-yards 9/15/07

A punt was returned for a TD

FAU: none

Opponent: Damon Nickson (MTSU) 11/04/06

An interception was returned for a TD

FAU: Corey Small vs. FIU, 25 yards, 11/29/08

Opponent: Micah Johnson (Kentucky), 21 yards, 09/29/07

A safety was scored

FAU: Arkansas State 10/28/06 (29-0)

Opponent: Kansas, 9/3/05

A shutout was recorded

FAU: Arkansas State, 10/28/06 (29-0) Opponent: at Michigan State, (09/13/08)

A fumble was recovered for a TD

FAU: Quentin Swain vs. FIU 11/22/03, 3 yards Opponent: Scooter Rogers (ULL), 30 yards, 11/15/08

Player passed for five TDs

FAU:Rusty Smith, vs. Minnesota, 9/15/07 (42-39) Rusty Smith, vs. Memphis 12/21/07 (44-27 NO Bowl) Rusty Smith, vs. FIU, 11/29/08 (50-25-1)

Opponent: Andre' Woodson (Kentucky), 09/29/07

50 pass attempts

FAU: Rusty Smith, 50 (FIU 11/29/08)

Opponent: Daniel Meager 61 (North Texas) 09/22/07

40 pass attempts

FAU: Rusty Smith, 41 attempts (Troy) 10/07/08 **Opponent:** Dan LeFevour (CMU, 40 (28-40-1), 12/26/08

40 pass completions

FAU: none
Opponent: none

30 pass completions

FAU: Rusty Smith, 35 (ULM) 10/27/07 **Opponent:** Omar Haugabook, 35 (Troy) 12/1/07

500 yards passing

FAU: none
Opponent: none

 $400\;yards\;passing$

FAU: Rusty Smith, 463 yards, vs. Minnesota, 9/15/07 **Opponent:** Paul McCall (FIU), 400 (27-47-1), 11/29/08

300 yards passing

FAU: Rusty Smith, 306 yards, vs. CMU, (12/26/08) **Opponent:** Joe Webb 326 yards (UAB), (09/06/08)

75-yard touchdown reception

FAU: Thomas Parker, vs. Albany, 88 yards 11/17/01 **Opponent:** Adarius Bowman (Oklahoma State), 77 yards,

70-yard non-scoring reception

FAU: Rob Housler, at Michigan State, 71 yards, 09/13/08 Opponent: none

Team gained 500 yards passing

FAU: none
Opponent: none

Player rushed for five touchdowns

FAU: none
Opponent: none

Player rushed for four touchdowns

FAU: Doug Parker, vs. Jacksonville, 110 yards, 4 TDs

11/13/01

Opponent: Eugene Gross (MTSU), 131 yards, 4 TDs

10/15/05

Player rushed for three touchdowns

FAU: Doug Parker vs. Jacksonville, 110 yards, 4 TDs

11/13/01

Opponent: J.R. Taylor (Eastern Illinois), 308 yards 4 TD's

11/16/02

30 rushing attempts

FAU: none

Opponent: Javon Ringer (Michigan State), 43, 09/13/08

150 yards rushing

FAU: Charles Pierre vs WKU, 194, 10/18/2008

Opponent: Javon Ringer (Michigan State), 282, 09/13/08

Two players rushed for over 100 yards

FAU: none

Opponent: Benja Williams (25-186) and Matt Grothe (14-

120), USF, 10/06/07

75-yard touchdown run

FAU: none

Opponent: J.R. Taylor (Eastern Illinois) 79 yards, 11/10/01

50-yard touchdown run

FAU: Charles Pierre (WKU), 74 yards, 10/18/08 Opponent: Benja Williams (USF), 54 yards, 10/06/07

Team gained 300 yards rushing

FAU: none

Opponent: Lafayette, 317, 10/20/07

Four touchdown receptions

FAU: none Opponent: none

Five touchdown receptions

AU: none

Opponent: Sidney Rice (South Carolina), 9/23/06

Three touchdown receptions

FAU: Cortez Gent, vs. FIU (7-108, 3 TDs), 11/29/08

Opponent: none

15 receptions

FAU: 15, Anthony Crissinger-Hill (186), 9/4/04

Opponent: none

10 receptions

FAU: 11, Cortez Gent (142 yards) ULM, 10/27/07

Opponent: 11, Frantrell Forest, UAB (149 yards), 09/06/08

200 yards receiving

FAU: none Opponent: none

100 yards receiving

FAU: Cortez Gent (7-108), FIU, 11/29/08

Chris Bonner (6-139), FIU, 11/29/08

Opponent: Greg Ellingson (7-138), FIU, 11/29/08

Two players with 100 yards receiving

FAU: Cortez Gent (7-108) and Chris Bonner (6-139), vs.

FIU 11/29/08

Opponent: Brandon Marshall, 5-104; Mike Walker 4-104,

UCF, 9/13/03

50-yard field goal

FAU: Mark Myers, vs. Northern AZ (12-6-03) 53 yards

Opponent: none

45-vard field goal

FAU: Warley Leroy vs Arkansas State, 46 yards, 11/10/07

Opponent: Nick Bazaldua, NT, 49 yards, 9/11/04

Four field goals

FAU: none

Opponent: Greg Whibbs, 4 (Troy), 12/1/2007

Team scored 50 points

FAU: FAU vs FIU, 57, 11/29/08 **Opponent:** FIU, 50, 11/29/08

Team gained 500 yards total offense

FAU: FAU vs FIU, 524 11/29/08 **Opponent:** FIU, 513, 11/29/08

Team scored 28 points or more in a quarter

FAU: FIU, 28 in 2nd Q, 11/24/07, 28 FIU 4th Q, 11/29/08

Opponent: FIU, 28 in 4th Q, 11/29/08

Team scored 50 points in a half

FAU: none Opponent: none

Team played an overtime game

FAU, vs. FIU (11/29/08 57-50 ot)

Played on both sides of the ball

FAU: Stetson Wilson, (Edward Waters 11/27/04)

Arrived day of game

FAU 10/6/05 vs Louisiana-Lafayette

0-0 after regulation time

FAU vs. Arkansas State (10/22/05), ASU won 3-0 *Only time in NCAA history a game was tied at 0-0 at

game's end

FAU wins on a last minute field goal

FAU vs North Texas (11/12/05) 26-23.

FAU won its home season opener

FAU captured its season home opener against UAB

09/06/08

Quickest to be scored upon

Oklahoma State, interception for a score, 00:13, Andre

Sexton, 14 yard TD, 09/08/07

Blocked FG for a score

FAU: None

Opponent: Louisiana-Lafayette (10/20/07)

Blocked Punt for a Score

FAU: Todd Poitier versus Slippery Rock, 09/01/01

Opponent: Mankus Manson, Florida 11/17/07

Blocked extra point returned for a score

FAU: Darian Thomas vs UNT (11/08/08) **Opponent:** none

This is Florida Atlantic University

ith comprehensive academic programs and seven campuses along Florida's southeast coastline, Florida Atlantic University has earned its reputation as a center of excellence in higher education. FAU is home to approximately 27,000 students from the Treasure Coast through Broward County and the alma mater of more than 100,000 proud alumni worldwide.

As a meeting place designed for both traditional and nontraditional students, FAU offers more than 170 bachelor's, master's, specialist's and doctoral degrees through its 10 colleges.

"Regardless if you are an undergrad looking for the full university experience or a researcher seeking the next big discovery, FAU provides an environment that breeds success," says Frank T. Brogan, FAU alumnus and president.

Building on its rich tradition as a teaching university, FAU continues to develop as an active research institution dedicated to seeding Florida's economy with high tech enterprise. FAU's own Harbor Branch Oceanographic Institute as well as collaborations with organizations such as the Scripps Research Institute, the Max Planck Society and Torrey Pines Institute for Molecular Studies offer FAU students and faculty unique research opportunities.

FAU by the Numbers

- A world-class faculty boasting more than 1,000 professors and instructors offers career expertise and personal attention to students
- Hundreds of student organizations, fraternities and sororities enrich life on and off campus
- 18 NCAA Division I athletic teams provide student-athletes with opportunities to excel in class and in sport
- More than \$100 million in financial aid each year for students to learn more about FAU, visit www.fau.edu.

